

NLESD - Eastern Region

#247 - Roncalli Central High, Avondale

Grades: 7-12

Number of Students: 47

Multiple Choice

Non-Fiction School Region Province

Closed Responses*

Demand Writing

School Region Province

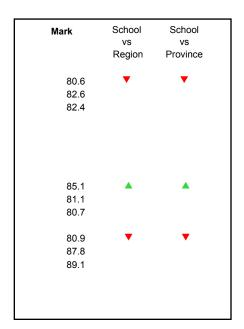
School

Region

Province

Non-Fiction Reading

On the Demand Writing (Creative) section, the students in Roncalli Central High scored 85.1%. This means 85.1% of the students met or exceeded the cut score for this section.



^{*} How to interpret the results for Closed Responses



NLESD - Eastern Region

#248 - Amalgamated Academy, Bay Roberts

Grades: 4-9

Number of Students: 143

Multiple Choice

Non-Fiction School Region

Province

School

Region


Province

Closed Responses*

Demand Writing

Non-Fiction Reading School
Region
Province

On the Demand Writing (Creative) section, the students in Amalgamated Academy scored 74.8%. This means 74.8% of the students met or exceeded the cut score for this section.



^{*} How to interpret the results for Closed Responses



NLESD - Eastern Region

#253 - Carbonear Collegiate, Carbonear

Grades: 9-12

Number of Students: 125

Multiple Choice

Non-Fiction School Region Province

Closed Responses*


Demand Writing

School Region Province

School Region Province

Non-Fiction Reading

On the Demand Writing (Creative) section, the students in Carbonear Collegiate scored 71.2%. This means 71.2% of the students met or exceeded the cut score for this section.



^{*} How to interpret the results for Closed Responses



NLESD - Eastern Region

#274 - St. Catherine's Academy, Mount Carmel

Grades: K-5,7-12

Number of Students :	9

Multiple Choice

Non-Fiction School Region Province

Closed Responses*

Demand Writing

Province
School
Region
Province

School

Region

Non-Fiction Reading

On the Demand Writing (Creative) section, the students in St. Catherine's Academy scored 77.8%. This means 77.8% of the students met or exceeded the cut score for this section.

Mark	School	School
	VS	VS
	Region	Province
83.3	A	A
82.6		
82.4		
77.8	▼	▼
81.1		
80.7		
00.7		
77.8	_	~
87.8	•	•
89.1		

^{*} How to interpret the results for Closed Responses



NLESD - Eastern Region

#280 - Laval High School, Placentia

Grades: 7-12

Number of Students: 27

Multiple Choice

Non-Fiction School Region Province

Closed Responses*

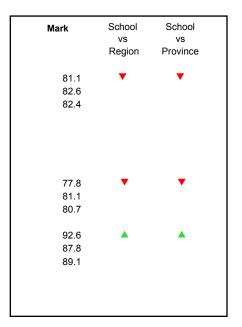
Demand Writing

School Region Province

School Region Province

Non-Fiction Reading

On the Demand Writing (Creative) section, the students in Laval High School scored 77.8%. This means 77.8% of the students met or exceeded the cut score for this section.



^{*} How to interpret the results for Closed Responses



School

Region Province

NLESD - Eastern Region

#285 - Holy Redeemer Elementary, Spaniard's Bay

Grades: K-9

Ν	lum	ber	of	Stuc	lent	S:	24
---	-----	-----	----	------	------	----	----

Multiple Choice

Non-Fiction School Region Province

Closed Responses*

Demand Writing

Non-Fiction Reading School
Region
Province

On the Demand Writing (Creative) section, the students in Holy Redeemer Elementary scored 70.8%. This means 70.8% of the students met or exceeded the cut score for this section.

Mark	School vs Region	School vs Province
87.9 82.6 82.4	A	A
70.8 81.1 80.7	•	•
91.7 87.8 89.1	A	A

^{*} How to interpret the results for Closed Responses



School

Region Province

NLESD - Eastern Region

#286 - Fatima Academy, St. Bride's

Grades: K-12

Number	of Students:	7

Multiple Choice

Non-Fiction School Region Province

Closed Responses*

Demand Writing

Non-Fiction Reading School
Region
Province

On the Demand Writing (Creative) section, the students in Fatima Academy scored 85.7%. This means 85.7% of the students met or exceeded the cut score for this section.

Mark	School vs Region	School vs Province
85.7 82.6 82.4	A	A
85.7 81.1 80.7	A	A
100.0 87.8 89.1	A	A

^{*} How to interpret the results for Closed Responses



NLESD - Eastern Region

#287 - Dunne Memorial Academy, St. Mary's

Grades: K-12

Number of Students: 11

Multiple Choice

Non-Fiction School Region Province

Closed Responses*

Demand Writing

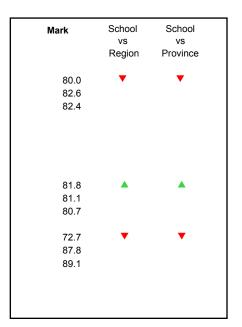
Region Province

School

School Region Province

Non-Fiction Reading

On the Demand Writing (Creative) section, the students in Dunne Memorial Academy scored 81.8%. This means 81.8% of the students met or exceeded the cut score for this section.



^{*} How to interpret the results for Closed Responses



NLESD - Eastern Region

#289 - St. Peter's Elementary, Upper Island Cove

Grades: K-9

Ν	lum	ber	of	Stuc	lent	s:	25
---	-----	-----	----	------	------	----	----

Multiple Choice

Non-Fiction School Region Province

Closed Responses*

Demand Writing

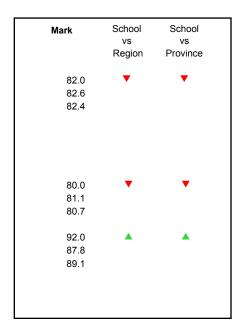
Region Province School

School

School Region Province

Non-Fiction Reading

On the Demand Writing (Creative) section, the students in St. Peter's Elementary scored 80.0%. This means 80.0% of the students met or exceeded the cut score for this section.



^{*} How to interpret the results for Closed Responses



NLESD - Eastern Region

#296 - St. Michael's High, Bell Island

Grades: 7-12

Number of Students: 25

Multiple Choice

Non-Fiction School Region

Province

School

Region

Closed Responses*

Demand Writing

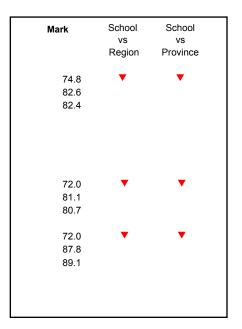
Province School Region

Province

Non-Fiction Reading

* How to interpret the results for Closed Responses

On the Demand Writing (Creative) section, the students in St. Michael's High scored 72.0%. This means 72.0% of the students met or exceeded the cut score for this section.





School

Region Province

NLESD - Eastern Region

#300 - Frank Roberts Junior High, Conception Bay South (Foxtrap)

Grades: 7-9

Number of Students: 198

Multiple Choice

Non-Fiction School Region Province

Closed Responses*

Demand Writing

Non-Fiction Reading School
Region
Province

On the Demand Writing (Creative) section, the students in Frank Roberts Junior High scored 77.2%. This means 77.2% of the students met or exceeded the cut score for this section.

Mark	School vs Region	School vs Province
83.7 82.6 82.4	A	•
77.2 81.1 80.7	•	•
91.8 87.8 89.1	A	A

^{*} How to interpret the results for Closed Responses



NLESD - Eastern Region

#304 - Holy Spirit High, Conception Bay South (Manuels)

Grades: 9-12

Number of Students: 227

Multiple Choice

School Non-Fiction Region Province

Closed Responses*

Demand Writing

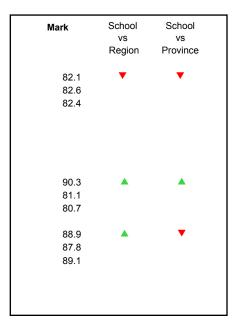
Region Province

School

School Region Province

Non-Fiction Reading

On the Demand Writing (Creative) section, the students in Holy Spirit High scored 90.3%. This means 90.3% of the students met or exceeded the cut score for this section.



^{*} How to interpret the results for Closed Responses



School

Region

Province

NLESD - Eastern Region

#307 - Mobile Central High, Mobile Grades: 7-12

Number of Students: 32

Multiple Choice

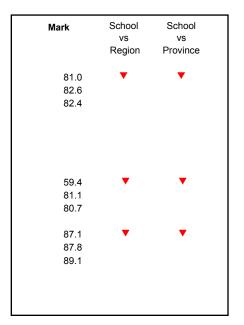
Non-Fiction School Region Province

Closed Responses*

Demand Writing

Non-Fiction Reading School
Region
Province

On the Demand Writing (Creative) section, the students in Mobile Central High scored 59.4%. This means 59.4% of the students met or exceeded the cut score for this section.



^{*} How to interpret the results for Closed Responses



School

Region Province

NLESD - Eastern Region

#311 - Mount Pearl Senior High, Mount Pearl

Grades: 9-12

Ν	lum	ber	of	Stuc	lent	S:	2	1	8	,
---	-----	-----	----	------	------	----	---	---	---	---

Multiple Choice

Non-Fiction School Region Province

Closed Responses*

Demand Writing

Non-Fiction Reading School
Region
Province

On the Demand Writing (Creative) section, the students in Mount Pearl Senior High scored 87.2%. This means 87.2% of the students met or exceeded the cut score for this section.

Mark	School vs Region	School vs Province
86.1 82.6 82.4	A	A
87.2 81.1 80.7	A	•
89.3 87.8 89.1	A	A

^{*} How to interpret the results for Closed Responses



NLESD - Eastern Region

#315 - St. Peter's Junior High, Mount Pearl

Grades: 7-9

Number of Students: 182

Multiple Choice

Non-Fiction School Region

Province

Closed Responses*

Demand Writing

Region Province School

Region Province

School

Non-Fiction Reading

On the Demand Writing (Creative) section, the students in St. Peter's Junior High scored 81.7%. This means 81.7% of the students met or exceeded the cut score for this section.

Mark	School vs Region	School vs Province
82.6 82.6 82.4	•	•
81.7 81.1 80.7	A	A
89.0 87.8 89.1	A	•

^{*} How to interpret the results for Closed Responses



NLESD - Eastern Region

#324 - Beaconsfield Junior High, St. John's

Grades: 7-9

Number of Students: 177

Multiple Choice

Non-Fiction School Region Province

Closed Responses*

Demand Writing

School Region Province

School Region Province

Non-Fiction Reading

On the Demand Writing (Creative) section, the students in Beaconsfield Junior High scored 84.6%. This means 84.6% of the students met or exceeded the cut score for this section.

Mark	School	School	
	VS	VS	
	Region	Province	
	ū		
82.5	▼	A	
82.6			
82.4			
02.4			
84.6	A	A	
81.1			
80.7			
00.7			
	_	_	
86.4	•	▼	
87.8			
89.1			

^{*} How to interpret the results for Closed Responses



NLESD - Eastern Region

#330 - Brother Rice Junior High, St. John's

Grades: 7-9

Number of Students: 137

Multiple Choice

Non-Fiction School Region Province

Closed Responses*

Demand Writing

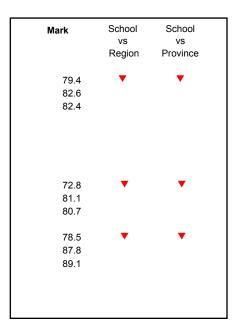
Region Province

School

School Region Province

Non-Fiction Reading

On the Demand Writing (Creative) section, the students in Brother Rice Junior High scored 72.8%. This means 72.8% of the students met or exceeded the cut score for this section.



^{*} How to interpret the results for Closed Responses



School

Region

Province

NLESD - Eastern Region

#335 - Leary's Brook Junior High, St. John's

Grades: 7-9

Number of Students: 160

Multiple Choice

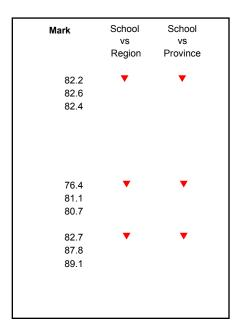
Non-Fiction School Region Province

Closed Responses*

Demand Writing

Non-Fiction Reading School
Region
Province

On the Demand Writing (Creative) section, the students in Leary's Brook Junior High scored 76.4%. This means 76.4% of the students met or exceeded the cut score for this section.



^{*} How to interpret the results for Closed Responses



School

Region Province

NLESD - Eastern Region

#343 - MacDonald Drive Junior High, St. John's

Grades: 7-9

Number of Students: 213

Multiple Choice

Non-Fiction School Region Province

Closed Responses*

Demand Writing

Non-Fiction Reading School
Region
Province

On the Demand Writing (Creative) section, the students in MacDonald Drive Junior High scored 83.6%. This means 83.6% of the students met or exceeded the cut score for this section.

Mark	School vs Region	School vs Province
84.6	A	A
82.6		
82.4		
83.6	A	A
81.1		
80.7		
91.5	A	A
87.8		
89.1		

^{*} How to interpret the results for Closed Responses



NLESD - Eastern Region

#350 - St. John Bosco School, St. John's

Grades: K-9

Number of Students: 21

Multiple Choice

Non-Fiction School Region Province

Closed Responses*

Demand Writing

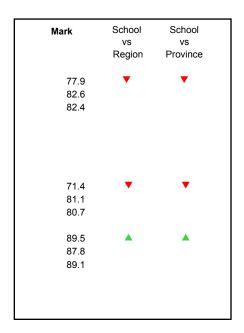
Non-Fiction Reading

Region Province School Region

Province

School

On the Demand Writing (Creative) section, the students in St. John Bosco School scored 71.4%. This means 71.4% of the students met or exceeded the cut score for this section.



^{*} How to interpret the results for Closed Responses



School

Region Province

NLESD - Eastern Region

#354 - St. Kevin's High, St. John's (Goulds)

Grades: 9-12

Number	of Students:	85
--------	--------------	----

Multiple Choice

Non-Fiction School Region Province

Closed Responses*

Demand Writing

Non-Fiction Reading School
Region
Province

On the Demand Writing (Creative) section, the students in St. Kevin's High scored 78.6%. This means 78.6% of the students met or exceeded the cut score for this section.

Mark	School vs Region	School vs Province
83.6 82.6 82.4	A	A
78.6 81.1 80.7	•	•
89.0 87.8 89.1	A	•

^{*} How to interpret the results for Closed Responses



NLESD - Eastern Region

#359 - St. Paul's Junior High, St. John's

Grades: 7-9

Nu	mber	of	Stuc	lents	3 :	128
----	------	----	------	-------	-----	-----

	hoice

Non-Fiction School Region Province

Closed Responses*

Demand Writing School Region Province

Non-Fiction Reading School
Region
Province

On the Demand Writing (Creative) section, the students in St. Paul's Junior High scored 91.4%. This means 91.4% of the students met or exceeded the cut score for this section.

Mark	School vs Region	School vs Province
84.5 82.6 82.4	A	A
91.4 81.1 80.7	A	A
95.3 87.8 89.1	A	A

^{*} How to interpret the results for Closed Responses



NLESD - Eastern Region

#368 - Holy Trinity High, Torbay Grades: 7-12

Number of Students: 120

Multiple Choice

Non-Fiction School Region

Province

Closed Responses*

Demand Writing School Region Province

Non-Fiction Reading School
Region
Province

On the Demand Writing (Creative) section, the students in Holy Trinity High scored 86.6%. This means 86.6% of the students met or exceeded the cut score for this section.

Mark	School vs Region	School vs Province
82.7 82.6 82.4	A	A
86.6 81.1 80.7	A	•
90.0 87.8 89.1	A	A

^{*} How to interpret the results for Closed Responses



NLESD - Eastern Region

#370 - Stella Maris Academy, Trepassey

Grades: K,2-12

Number of Students: 3

Multiple Choice

Non-Fiction School Region Province

Provinc

School

Closed Responses*

Demand Writing Region Province

Non-Fiction Reading School
Region
Province

* How to interpret the results for Closed Responses

On the Demand Writing (Creative) section, the students in Stella Maris Academy scored 33.3%. This means 33.3% of the students met or exceeded the cut score for this section.

Mark School School
vs vs
Region Province

School data with 5 or fewer students withheld for reasons of confidentiality.



NLESD - Eastern Region

#447 - Baltimore School Complex, Ferryland

Grades: K-12

Number of Students: 16

Multiple Choice

Non-Fiction School Region Province

Closed Responses*

Demand Writing

Region Province School

School

Non-Fiction Reading School
Province

On the Demand Writing (Creative) section, the students in Baltimore School Complex scored 68.8%. This means 68.8% of the students met or exceeded the cut score for this section.

Mark	School vs Region	School vs Province
	region	Trovince
83.1	A	A
82.6		
82.4		
68.8	•	~
81.1		
80.7		
]		
93.8	A	A
87.8		
89.1		

^{*} How to interpret the results for Closed Responses



School

Region

Province

NLESD - Eastern Region

#464 - Crescent Collegiate, Blaketown

Grades: 7-12

Number of Students: 75

Multiple Choice

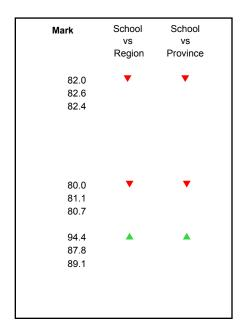
Non-Fiction School Region Province

Closed Responses*

Demand Writing

Non-Fiction Reading School
Region
Province

On the Demand Writing (Creative) section, the students in Crescent Collegiate scored 80.0%. This means 80.0% of the students met or exceeded the cut score for this section.



^{*} How to interpret the results for Closed Responses



NLESD - Eastern Region

#476 - Baccalieu Collegiate, Old Perlican

Grades: 7-12

Number of Students: 19

Multiple Choice

School Region Non-Fiction

Province

School

Region

Closed Responses*

Demand Writing Province

> School Region Province

Non-Fiction Reading

On the Demand Writing (Creative) section, the students in Baccalieu Collegiate scored 89.5%. This means 89.5% of the students met or exceeded the cut score for this section.

Mark	School vs Region	School vs Province
82.6 82.6 82.4	A	A
89.5 81.1 80.7	A	•
94.7 87.8 89.1	A	A

^{*} How to interpret the results for Closed Responses