

NLESD - Central Region

#132 - Botwood Collegiate, Botwood

Grades: 7-12

Number of Students: 55

Multiple Choice

Non-Fiction School Region Province

Closed Responses*


Demand Writing

Non-Fiction Reading

School Region Province

School Region Province

On the Demand Writing (Creative) section, the students in Botwood Collegiate scored 66.0%. This means 66.0% of the students met or exceeded the cut score for this section.



^{*} How to interpret the results for Closed Responses



NLESD - Central Region

#138 - Victoria Academy, Gaultois Grades: K,2,4,7-10,12

Number of Students: 4

Multiple Choice

Non-Fiction School Region Province

Closed Responses*

Demand Writing School Region Province

Non-Fiction Reading School
Region
Province

* How to interpret the results for Closed Responses

On the Demand Writing (Creative) section, the students in Victoria Academy scored 75.0%. This means 75.0% of the students met or exceeded the cut score for this section.

Mark School School
vs vs
Region Province



NLESD - Central Region

#149 - King Academy, Harbour Breton

Grades: 7-12

Number of Students: 11

Multiple Choice

Non-Fiction School Region Province

Closed Responses*

Demand Writing

Province
School
Region
Province

School

Region

Non-Fiction Reading

On the Demand Writing (Creative) section, the students in King Academy scored 100.0%. This means 100.0% of the students met or exceeded the cut score for this section.

Mark	School vs Region	School vs Province
86.4 82.3 82.4	A	A
100.0 79.4 80.7	•	•
90.9 91.4 89.1	•	A

^{*} How to interpret the results for Closed Responses



School

Region Province

NLESD - Central Region

#151 - John Watkins Academy, Hermitage

Grades: K-12

Ν	umbe	er of	Stud	ents	:	6
---	------	-------	------	------	---	---

Multiple Choice

Non-Fiction School Region Province

Closed Responses*

Demand Writing

Non-Fiction Reading School
Region
Province

On the Demand Writing (Creative) section, the students in John Watkins Academy scored 100.0%. This means 100.0% of the students met or exceeded the cut score for this section.

Mark	School vs Region	School vs Province	
88.3 82.3 82.4	A	A	
100.0 79.4 80.7	A	A	
100.0 91.4 89.1	A	A	

^{*} How to interpret the results for Closed Responses



NLESD - Central Region

#163 - Point Leamington Academy, Point Leamington

Grades: K-12

Ν	lum	ber o	f Stud	dents	:	7
---	-----	-------	--------	-------	---	---

Multiple Choice

Non-Fiction School Region Province

Closed Responses*

Demand Writing School Region Province

Non-Fiction Reading School
Region
Province

On the Demand Writing (Creative) section, the students in Point Learnington Academy scored 100.0%. This means 100.0% of the students met or exceeded the cut score for this section.

School vs Region	School vs Province
A	•
A	A
A	A
	VS

^{*} How to interpret the results for Closed Responses



School

NLESD - Central Region

#165 - St. Stephen's AG, Rencontre East

Grades: K-1,3-12

Number of Students :

Multiple Choice

Non-Fiction School Region Province

Closed Responses*

Demand Writing Region Province

Non-Fiction Reading School
Region
Province

* How to interpret the results for Closed Responses

On the Demand Writing (Creative) section, the students in St. Stephen's AG scored 100.0%. This means 100.0% of the students met or exceeded the cut score for this section.

Mark School School
vs vs
Region Province



School

Region Province

NLESD - Central Region

#177 - Greenwood Academy, Campbellton

Grades: K-9

Number of Students: 8

Multiple Choice

Non-Fiction School Region Province

Closed Responses*

Demand Writing

Non-Fiction Reading School
Region
Province

* How to interpret the results for Closed Responses

On the Demand Writing (Creative) section, the students in Greenwood Academy scored 87.5%. This means 87.5% of the students met or exceeded the cut score for this section.

Mark	School vs Region	School vs Province	
90.0 82.3 82.4	A	A	
87.5 79.4 80.7	A	A	
100.0 91.4 89.1	A	A	



School

Region

Province

NLESD - Central Region

#178 - Phoenix Academy, Carmanville

Grades: K-12

Number of Students: 15

Multiple Choice

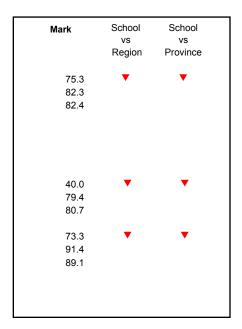
Non-Fiction School Region Province

Closed Responses*

Demand Writing

Non-Fiction Reading School
Region
Province

On the Demand Writing (Creative) section, the students in Phoenix Academy scored 40.0%. This means 40.0% of the students met or exceeded the cut score for this section.



^{*} How to interpret the results for Closed Responses



School

Region

Province

NLESD - Central Region

#179 - Centreville Academy, Centreville-Wareham

Grades: K-9

Number of Students: 11

Multiple Choice

Closed Responses*

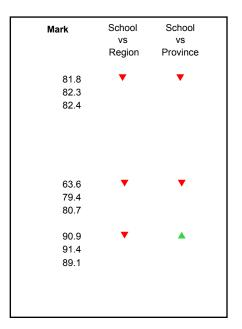
Non-Fiction School Region Province

Demand Writing

Non-Fiction Reading School
Region
Province

* How to interpret the results for Closed Responses

On the Demand Writing (Creative) section, the students in Centreville Academy scored 63.6%. This means 63.6% of the students met or exceeded the cut score for this section.



60



NLESD - Central Region

#180 - A. R. Scammell Academy, Change Islands

Number of Students: 2

Multiple Choice

Non-Fiction School Region

Province

School

Closed Responses*

Demand Writing Region Province

Non-Fiction Reading School
Region
Province

* How to interpret the results for Closed Responses

On the Demand Writing (Creative) section, the students in A. R. Scammell Academy scored 50.0%. This means 50.0% of the students met or exceeded the cut score for this section.

Mark School School
vs vs
Region Province

Grades: 1-3,6-9,11



NLESD - Central Region

#183 - William Mercer Academy, Dover

Grades: K-9

Number of Students: 16

Multiple Choice

Non-Fiction School Region

Province

School

Region

Province


Closed Responses*

Demand Writing

School Region Province

Non-Fiction Reading

On the Demand Writing (Creative) section, the students in William Mercer Academy scored 68.8%. This means 68.8% of the students met or exceeded the cut score for this section.



^{*} How to interpret the results for Closed Responses



NLESD - Central Region

#192 - Lumsden Academy, Lumsden

Grades: K-9

Number of Students: 12

Multiple Choice

Non-Fiction School Region Province

Closed Responses*


Demand Writing

School Region Province

School Region Province

Non-Fiction Reading

On the Demand Writing (Creative) section, the students in Lumsden Academy scored 58.3%. This means 58.3% of the students met or exceeded the cut score for this section.



^{*} How to interpret the results for Closed Responses



NLESD - Central Region

#196 - St. Gabriel's AG, St. Brendan's

Number of Students: 1

Multiple Choice

Non-Fiction School Region

Province

School

Closed Responses*

Demand Writing Region Province

Non-Fiction Reading School
Region
Province

* How to interpret the results for Closed Responses

On the Demand Writing (Creative) section, the students in St. Gabriel's AG scored 100.0%. This means 100.0% of the students met or exceeded the cut score for this section.

Mark School School
vs vs
Region Province

Grades: 1-3,5-6,9-12



NLESD - Central Region

#201 - J.M. Olds Collegiate, Twillingate

Grades: 7-12

Number of Students: 14

Multiple Choice

Non-Fiction School Region Province

Closed Responses*

Demand Writing

School Region Province

School Region Province

Non-Fiction Reading

On the Demand Writing (Creative) section, the students in J.M. Olds Collegiate scored 85.7%. This means 85.7% of the students met or exceeded the cut score for this section.

Mark	School vs Region	School vs Province
82.1 82.3 82.4	•	▼
85.7 79.4 80.7	A	A
92.9 91.4 89.1	A	A

^{*} How to interpret the results for Closed Responses



NLESD - Central Region

#204 - Pearson Academy, Wesleyville

Grades: K-12

Number of Students: 14

Multiple Choice

Non-Fiction School Region Province

Closed Responses*

Demand Writing


Region Province

School

School Region Province

Non-Fiction Reading

On the Demand Writing (Creative) section, the students in Pearson Academy scored 71.4%. This means 71.4% of the students met or exceeded the cut score for this section.



66

^{*} How to interpret the results for Closed Responses



NLESD - Central Region

#206 - Riverwood Academy, Wing's Point

Grades: K-12

Number of Students: 14

Multiple Choice

Non-Fiction School Region Province

Closed Responses*

Demand Writing

Province School Region

Province

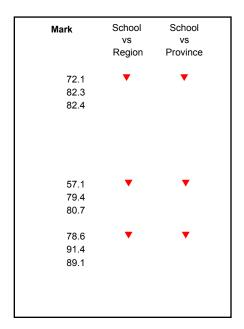
School

Region

Non-Fiction Reading

* How to interpret the results for Closed Responses

On the Demand Writing (Creative) section, the students in Riverwood Academy scored 57.1%. This means 57.1% of the students met or exceeded the cut score for this section.





School

Region Province

NLESD - Central Region

#209 - Pearce Junior High School, Salt Pond

Grades: 8-9

Number of Students: 107

Multiple Choice

Non-Fiction School Region Province

Closed Responses*

Demand Writing

Non-Fiction Reading School
Region
Province

On the Demand Writing (Creative) section, the students in Pearce Junior High School scored 78.5%. This means 78.5% of the students met or exceeded the cut score for this section.

Mark	School vs Region	School vs Province
82.5	A	A
82.3		
82.4		
78.5 79.4 80.7	•	•
89.5	•	A
91.4		
89.1		

^{*} How to interpret the results for Closed Responses



NLESD - Central Region

#214 - John Burke High School, Grand Bank

Grades: 8-12

Number of Students: 32

Multiple Choice

Non-Fiction School Region

Province

Closed Responses*

Demand Writing School Region Province

Non-Fiction Reading School
Region
Province

On the Demand Writing (Creative) section, the students in John Burke High School scored 87.1%. This means 87.1% of the students met or exceeded the cut score for this section.

Mark	School vs Region	School vs Province
83.8 82.3 82.4	A	A
87.1 79.4 80.7	A	A
93.8 91.4 89.1	•	•

^{*} How to interpret the results for Closed Responses



NLESD - Central Region

#218 - St. Joseph's Academy, Lamaline

Grades: K-12

Number of Students: 3

Multiple Choice

Non-Fiction School Region Province

Closed Responses*

Demand Writing School Region Province

Non-Fiction Reading School
Region
Province

* How to interpret the results for Closed Responses

On the Demand Writing (Creative) section, the students in St. Joseph's Academy scored 66.7%. This means 66.7% of the students met or exceeded the cut score for this section.

Mark School School
vs vs
Region Province



NLESD - Central Region

#223 - Christ the King School, Rushoon

Grades: K-12

Number of Students: 9

Multiple Choice

Non-Fiction School Region Province

Closed Responses*


Demand Writing

School Region Province

School Region Province

Non-Fiction Reading

On the Demand Writing (Creative) section, the students in Christ the King School scored 100.0%. This means 100.0% of the students met or exceeded the cut score for this section.



^{*} How to interpret the results for Closed Responses



School

NLESD - Central Region

#225 - St. Anne's School, South East Bight

Grades: K-4,7-10

Number of Students :

Multiple Choice

Non-Fiction School Region Province

Closed Responses*

Demand Writing Region Province

Non-Fiction Reading School
Region
Province

* How to interpret the results for Closed Responses

On the Demand Writing (Creative) section, the students in St. Anne's School scored 0.0%. This means 0.0% of the students met or exceeded the cut score for this section.

Mark School School vs vs Region Province



NLESD - Central Region

#226 - Fortune Bay Academy, St. Bernard's - Jacques Fontaine

Grades: K-12

Number of Students: 7

Multiple Choice

Non-Fiction School Region Province

Closed Responses*

Demand Writing

Region Province

School

School Region Province

Non-Fiction Reading

On the Demand Writing (Creative) section, the students in Fortune Bay Academy scored 57.1%. This means 57.1% of the students met or exceeded the cut score for this section.

Mark	School vs Region	School vs Province
75.7 82.3 82.4	•	•
57.1 79.4 80.7	•	•
85.7 91.4 89.1	•	•

^{*} How to interpret the results for Closed Responses



NLESD - Central Region

#228 - St. Lawrence Academy, St. Lawrence

Grades: K-12

Number of Students: 12

Multiple Choice

Non-Fiction School Region Province

Closed Responses*

Demand Writing

School Region Province

School


Region

Province

* How to interpret the results for Closed Responses

On the Demand Writing (Creative) section, the students in St. Lawrence Academy scored 58.3%. This means 58.3% of the students met or exceeded the cut score for this section.

Non-Fiction Reading





NLESD - Central Region

#229 - St. Joseph's All Grade, Terrenceville

Grades: K-12

Number of Students	: 7
--------------------	-----

Multiple Choice

Non-Fiction School Region Province

Closed Responses*

Demand Writing

Province School Region

Province

School

Region

Non-Fiction Reading

On the Demand Writing (Creative) section, the students in St. Joseph's All Grade scored 57.1%. This means 57.1% of the students met or exceeded the cut score for this section.

School vs Region	School vs Province	
•	•	
•	•	
A	A	
	vs	vs vs

^{*} How to interpret the results for Closed Responses



NLESD - Central Region

#231 - Discovery Collegiate, Bonavista

Grades: 7-12

Number of Students: 62

Multiple Choice

School Region Non-Fiction Province

Closed Responses*

Demand Writing

School Region Province

School

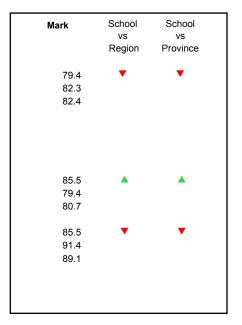
Region

Province

Non-Fiction Reading

Collegiate scored 85.5%. This means 85.5% of the students met or exceeded

the cut score for this section.



^{*} How to interpret the results for Closed Responses On the Demand Writing (Creative) section, the students in Discovery



School

NLESD - Central Region

#240 - Bishop White School, Port Rexton

Grades: K-12

School

Number of Students: 5

Multiple Choice

Non-Fiction School Region Province

Closed Responses*

Demand Writing Region Province

Non-Fiction Reading School
Region
Province

* How to interpret the results for Closed Responses

On the Demand Writing (Creative) section, the students in Bishop White School scored 60.0%. This means 60.0% of the students met or exceeded the cut score for this section.

vs vs
Region Province

School data with 5 or fewer
students withheld for reasons of
confidentiality.

School

Mark



School

Region Province

NLESD - Central Region

#242 - Random Island Academy, Hickman's Harbour

Grades: K-1,3-12

Number of Students: 9

Multiple Choice

Non-Fiction School Region Province

Closed Responses*

Demand Writing

Non-Fiction Reading School
Region
Province

* How to interpret the results for Closed Responses

On the Demand Writing (Creative) section, the students in Random Island Academy scored 55.6%. This means 55.6% of the students met or exceeded the cut score for this section.

Mark	School vs Region	School vs Province
83.3 82.3 82.4	A	A
55.6 79.4 80.7	•	•
100.0 91.4 89.1	A	•
91.4	•	•



NLESD - Central Region

#246 - Swift Current Academy, Swift Current

Number of Students: 2

Multiple Choice

Non-Fiction School Region Province

Closed Responses*

Demand Writing School Region Province

Non-Fiction Reading School
Region
Province

* How to interpret the results for Closed Responses

On the Demand Writing (Creative) section, the students in Swift Current Academy scored 100.0%. This means 100.0% of the students met or exceeded the cut score for this section.

Mark School School vs vs Region Province

Grades: K-1,3,6,8-9,11



NLESD - Central Region

#398 - Avoca Collegiate, Badger

Grades: K-9

١	Num	ber c	f Stu	dents	:	9
---	-----	-------	-------	-------	---	---

Multiple Choice

School Region Non-Fiction

Province

Closed Responses*

Demand Writing

School Region Province

School Region Province

Non-Fiction Reading

On the Demand Writing (Creative) section, the students in Avoca Collegiate scored 100.0%. This means 100.0% of the students met or exceeded the cut score for this section.

Mark	School vs Region	School vs Province
82.2 82.3 82.4	•	•
100.0 79.4 80.7	A	A
100.0 91.4 89.1	A	•

^{*} How to interpret the results for Closed Responses



NLESD - Central Region

#402 - Leo Burke Academy, Bishop's Falls

Grades: 7-12

Number of Students: 28

Multiple Choice

Non-Fiction School Region Province

Closed Responses*

Demand Writing

School Region Province

School

Region Province

Non-Fiction Reading

On the Demand Writing (Creative) section, the students in Leo Burke Academy scored 75.0%. This means 75.0% of the students met or exceeded the cut score for this section.

Mark	School vs Region	School vs Province
77.1 82.3 82.4	•	•
75.0 79.4 80.7	•	•
115.8 91.4 89.1	A	A

^{*} How to interpret the results for Closed Responses



School

Region Province

NLESD - Central Region

#403 - Lakeside Academy, Buchans

Grades: K-12

Number	of Students:	6

Multiple Choice

Non-Fiction School Region Province

Closed Responses*

Demand Writing

Non-Fiction Reading School
Region
Province

On the Demand Writing (Creative) section, the students in Lakeside Academy scored 83.3%. This means 83.3% of the students met or exceeded the cut score for this section.

Mark	School vs Region	School vs Province
85.0 82.3 82.4	A	A
83.3 79.4 80.7	A	A
83.3 91.4 89.1	V	•

^{*} How to interpret the results for Closed Responses



NLESD - Central Region

#405 - Cottrell's Cove Academy, Cottrell's Cove

Grades: 1-2,4,6-12

Number of Students :

Multiple Choice

Non-Fiction School Region Province

Closed Responses*

Demand Writing School Region Province

Non-Fiction Reading School
Region
Province

* How to interpret the results for Closed Responses

On the Demand Writing (Creative) section, the students in Cottrell's Cove Academy scored 100.0%. This means 100.0% of the students met or exceeded the cut score for this section.

Mark School School
vs vs
Region Province



NLESD - Central Region

#406 - Fitzgerald Academy, English Harbour West

Grades: K-12

Number of Students: 7

Multiple Choice

Non-Fiction School Region Province

Closed Responses*

Demand Writing

Region Province

School

School Region Province

Non-Fiction Reading

On the Demand Writing (Creative) section, the students in Fitzgerald Academy scored 71.4%. This means 71.4% of the students met or exceeded the cut score for this section.

Mark	School vs Region	School vs Province
75.7 82.3 82.4	•	•
71.4 79.4 80.7	•	•
100.0 91.4 89.1	A	A

^{*} How to interpret the results for Closed Responses



NLESD - Central Region

#407 - Bay d'Espoir Academy, Milltown

Grades: K-12

Number of Students: 24

Multiple Choice

School Region Non-Fiction Province

Closed Responses*

Demand Writing

Province School Region Province

School

Region

Non-Fiction Reading

On the Demand Writing (Creative) section, the students in Bay d'Espoir Academy scored 72.7%. This means 72.7% of the students met or exceeded the cut score for this section.

Mark	School vs Region	School vs Province
78.3 82.3 82.4	•	•
72.7 79.4 80.7	•	•
79.2 91.4 89.1	•	▼

^{*} How to interpret the results for Closed Responses



NLESD - Central Region

#413 - Holy Cross School Complex, Eastport

Grades: K-12

Number of Students: 9

Multiple Choice

Non-Fiction School Region Province

Closed Responses*

Demand Writing

Province School Region

School

Region

Province

Non-Fiction Reading

On the Demand Writing (Creative) section, the students in Holy Cross School Complex scored 44.4%. This means 44.4% of the students met or exceeded the cut score for this section.

Mark	School vs Region	School vs Province
84.4	A	A
82.3		
82.4		
44.4	•	•
79.4		
80.7		
77.8	▼	▼
91.4		
89.1		

^{*} How to interpret the results for Closed Responses



NLESD - Central Region

#414 - Fogo Island Central Academy, Fogo Island

Grades: K-12

Number of Students: 21

Multiple Choice

Non-Fiction School Region Province

Closed Responses*

Demand Writing

Region Province

School Region Province

School

Non-Fiction Reading

On the Demand Writing (Creative) section, the students in Fogo Island Central Academy scored 85.7%. This means 85.7% of the students met or exceeded the cut score for this section.

Mark	School vs Region	School vs Province	
83.3 82.3 82.4	•	A	
85.7 79.4 80.7	A	A	
100.0 91.4 89.1	A	A	

^{*} How to interpret the results for Closed Responses



NLESD - Central Region

#416 - Smallwood Academy, Gambo

Grades: K-12

Number of Students: 16

Multiple Choice

Non-Fiction School Region Province

Closed Responses*

Demand Writing

Province School Region

Province

School

Region

Non-Fiction Reading

* How to interpret the results for Closed Responses

On the Demand Writing (Creative) section, the students in Smallwood Academy scored 87.5%. This means 87.5% of the students met or exceeded the cut score for this section.

Mark	School vs Region	School vs Province
80.0	~	V
82.3		
82.4		
87.5	A	A
79.4		
80.7		
100.0	A	A
91.4		
89.1		



NLESD - Central Region

#420 - St. Paul's Intermediate School, Gander

Grades: 7-9

Number of Students: 133

Multiple Choice

Non-Fiction School Region

Province

School

Region Province

Closed Responses*

Demand Writing

Non-Fiction Reading School
Region
Province

On the Demand Writing (Creative) section, the students in St. Paul's Intermediate School scored 92.2%. This means 92.2% of the students met or exceeded the cut score for this section.

Mark	School vs Region	School vs Province
84.8 82.3 82.4	A	A
92.2 79.4 80.7	A	A
96.9 91.4 89.1	A	A

^{*} How to interpret the results for Closed Responses



NLESD - Central Region

#421 - Lakewood Academy, Glenwood

Grades: K-12

Number of Students: 19

Multiple Choice

Non-Fiction School Region Province

Closed Responses*

Demand Writing

Province School Region

School

Region

Province

Non-Fiction Reading

On the Demand Writing (Creative) section, the students in Lakewood Academy scored 36.8%. This means 36.8% of the students met or exceeded the cut score for this section.

Mark	School vs Region	School vs Province
86.7	A	A
82.3		
82.4		
36.8 79.4 80.7	•	•
100.0	•	A
91.4	_	_
89.1		

^{*} How to interpret the results for Closed Responses



NLESD - Central Region

#422 - Glovertown Academy, Glovertown

Grades: K-12

Number of Students: 25

Multiple Choice

Non-Fiction School Region

Province

School

Region Province

Closed Responses*

Demand Writing

School Region Province

Non-Fiction Reading

On the Demand Writing (Creative) section, the students in Glovertown Academy scored 72.0%. This means 72.0% of the students met or exceeded the cut score for this section.

Mark	School vs Region	School vs Province
82.4 82.3 82.4	A	•
72.0 79.4 80.7	•	•
80.0 91.4 89.1	•	•

^{*} How to interpret the results for Closed Responses



NLESD - Central Region

#426 - Hillview Academy, Norris Arm

Grades: K-9

Number of Students: 10

Multiple Choice

Non-Fiction School Region

Province

Closed Responses*

Demand Writing

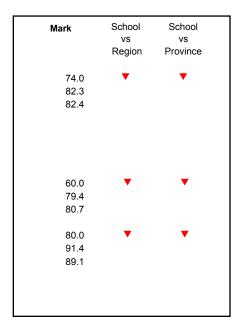
Region Province

School

Non-Fiction Reading

School Region Province

On the Demand Writing (Creative) section, the students in Hillview Academy scored 60.0%. This means 60.0% of the students met or exceeded the cut score for this section.



92

^{*} How to interpret the results for Closed Responses



NLESD - Central Region

#427 - Holy Name of Mary Academy, Lawn

Grades: K-12

Number of Students: 7

Multiple Choice

Non-Fiction School Region Province

Closed Responses*

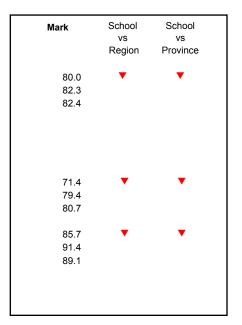
Demand Writing

School Region Province

School Region Province

Non-Fiction Reading

On the Demand Writing (Creative) section, the students in Holy Name of Mary Academy scored 71.4%. This means 71.4% of the students met or exceeded the cut score for this section.



^{*} How to interpret the results for Closed Responses



NLESD - Central Region

#428 - Clarenville Middle School, Clarenville

Grades: 7-9

Number of Students: 110

Multiple Choice

Non-Fiction School Region

Province

School

Region Province

Closed Responses*

Demand Writing

School Region Province

Non-Fiction Reading

On the Demand Writing (Creative) section, the students in Clarenville Middle School scored 82.7%. This means 82.7% of the students met or exceeded the cut score for this section.

Mark	School vs Region	School vs Province
83.3 82.3 82.4	A	A
82.7 79.4 80.7	A	A
90.9 91.4 89.1	•	A

^{*} How to interpret the results for Closed Responses



NLESD - Central Region

#430 - St. Mark's School, King's Cove

Grades: K-12

Number of Students: 4

Multiple Choice

Non-Fiction School Region

Province

School

Closed Responses*

Demand Writing Region Province

Non-Fiction Reading School
Region
Province

* How to interpret the results for Closed Responses

On the Demand Writing (Creative) section, the students in St. Mark's School scored 100.0%. This means 100.0% of the students met or exceeded the cut score for this section.

Mark School School
vs vs
Region Province

School data with 5 or fewer students withheld for reasons of confidentiality.



NLESD - Central Region

#431 - Southwest Arm Academy, Little Heart's Ease

Grades: K-12

Number of Students: 10

Multiple Choice

School Region Non-Fiction Province

Closed Responses*

Demand Writing

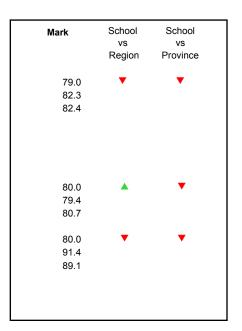
Region Province School

School

Region

Non-Fiction Reading Province

On the Demand Writing (Creative) section, the students in Southwest Arm Academy scored 80.0%. This means 80.0% of the students met or exceeded the cut score for this section.



^{*} How to interpret the results for Closed Responses



NLESD - Central Region

#471 - Heritage Collegiate, Lethbridge

Grades: 7-12

Number of Students: 24

Multiple Choice

Non-Fiction School Region

Province

School

Region Province

Closed Responses*

Demand Writing

School Region Province

Non-Fiction Reading

On the Demand Writing (Creative) section, the students in Heritage Collegiate scored 100.0%. This means 100.0% of the students met or exceeded the cut score for this section.

Mark	School vs Region	School vs Province
82.9 82.3 82.4	A	A
100.0 79.4 80.7	A	A
100.0 91.4 89.1	A	A

^{*} How to interpret the results for Closed Responses



NLESD - Central Region

#478 - New World Island Academy, Summerford

Grades: K-12

Number of Students: 25

Multiple Choice

Non-Fiction School Region Province

Closed Responses*

Demand Writing

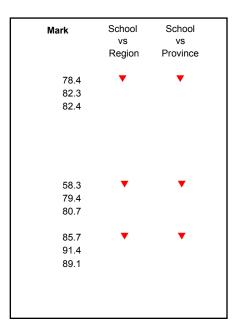
Non-Fiction Reading

Region Province School

School

School Region Province

On the Demand Writing (Creative) section, the students in New World Island Academy scored 58.3%. This means 58.3% of the students met or exceeded the cut score for this section.



^{*} How to interpret the results for Closed Responses



School

Region Province

NLESD - Central Region

#481 - Exploits Valley Intermediate, Grand Falls-Windsor

Grades: 7-9

Number of Students: 129

Multiple Choice

Non-Fiction School Region Province

Closed Responses*

Demand Writing

Non-Fiction Reading School
Region
Province

On the Demand Writing (Creative) section, the students in Exploits Valley Intermediate scored 85.2%. This means 85.2% of the students met or exceeded the cut score for this section.

Mark	School vs Region	School vs Province
87.9 82.3 82.4	A	A
85.2 79.4 80.7	A	•
97.7 91.4 89.1	A	A

^{*} How to interpret the results for Closed Responses



School

Region Province

NLESD - Central Region

#486 - Lewisporte Intermediate, Lewisporte

Grades: 7-9

Number	of Students:	48
--------	--------------	----

Multiple Choice

Non-Fiction School Region Province

Closed Responses*

Demand Writing

Non-Fiction Reading School
Region
Province

On the Demand Writing (Creative) section, the students in Lewisporte Intermediate scored 89.6%. This means 89.6% of the students met or exceeded the cut score for this section.

Mark	School vs Region	School vs Province
83.5	A	A
82.3		
82.4		
89.6 79.4	A	A
79.4 80.7		
80.7		
97.8		A
91.4		
89.1		

100

^{*} How to interpret the results for Closed Responses



NLESD - Central Region

#924 - Tricentia Academy, Arnold's Cove

Grades: K-12

Number of Students: 13

Multiple Choice

Non-Fiction School Region Province

Closed Responses*

Demand Writing

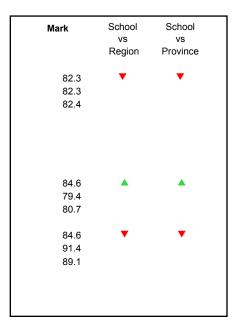
Region Province

School

School Region Province

Non-Fiction Reading

On the Demand Writing (Creative) section, the students in Tricentia Academy scored 84.6%. This means 84.6% of the students met or exceeded the cut score for this section.



^{*} How to interpret the results for Closed Responses