

School

NLESD - Labrador Region

#002 - Henry Gordon Academy, Cartwright

Grades: K-12

Number of Students: 4

**Multiple Choice** 

Non-Fiction School Region Province

Closed Responses\*

Demand Writing Region Province

Non-Fiction Reading School
Region
Province

\* How to interpret the results for Closed Responses

On the Demand Writing (Creative) section, the students in Henry Gordon Academy scored 75.0%. This means 75.0% of the students met or exceeded the cut score for this section.

Mark School School
vs vs
Region Province



School

Region

Province

NLESD - Labrador Region

#007 - Amos Comenius Memorial School, Hopedale

Grades: K-12

Number of Students: 8

**Multiple Choice** 


Non-Fiction School Region Province

Closed Responses\*

Demand Writing

Non-Fiction Reading School
Region
Province

On the Demand Writing (Creative) section, the students in Amos Comenius Memorial School scored 62.5%. This means 62.5% of the students met or exceeded the cut score for this section.



<sup>\*</sup> How to interpret the results for Closed Responses



NLESD - Labrador Region

#010 - Menihek High School, Labrador City

Grades: 8-12

Number of Students: 97

**Multiple Choice** 

Non-Fiction School Region

Province

School

Region Province

**Closed Responses\*** 

Demand Writing

School Region Province

**Non-Fiction Reading** 

On the Demand Writing (Creative) section, the students in Menihek High School scored 82.5%. This means 82.5% of the students met or exceeded the cut score for this section.

Mark	School vs Region	School vs Province
81.1 79.5 82.4	<b>A</b>	•
82.5 79.1 80.7	<b>A</b>	<b>A</b>
88.7 85.7 89.1	<b>A</b>	•

<sup>\*</sup> How to interpret the results for Closed Responses



NLESD - Labrador Region

#012 - J.C. Erhardt Memorial School, Makkovik

Grades: K-12

Number of Students :	9
----------------------	---

#### **Multiple Choice**


Non-Fiction School Region Province

# **Closed Responses\***

Demand Writing School Region Province

Non-Fiction Reading School
Region
Province

On the Demand Writing (Creative) section, the students in J.C. Erhardt Memorial School scored 33.3%. This means 33.3% of the students met or exceeded the cut score for this section.



<sup>\*</sup> How to interpret the results for Closed Responses



School

Region

Province

NLESD - Labrador Region

#014 - Jens Haven Memorial, Nain Grades: K-12

Number of Students: 13

**Multiple Choice** 

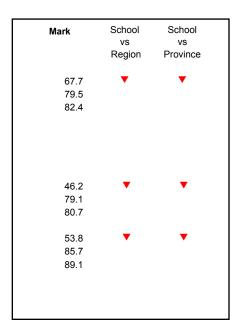
Non-Fiction School Region Province

**Closed Responses\*** 

Demand Writing

Non-Fiction Reading School
Region
Province

On the Demand Writing (Creative) section, the students in Jens Haven Memorial scored 46.2%. This means 46.2% of the students met or exceeded the cut score for this section.



<sup>\*</sup> How to interpret the results for Closed Responses



NLESD - Labrador Region

#015 - Lake Melville School, North West River

Grades: K-12

Number of Students: 5

**Multiple Choice** 

Non-Fiction School Region Province

**Closed Responses\*** 

Demand Writing School Region Province

Non-Fiction Reading School
Region
Province

\* How to interpret the results for Closed Responses

On the Demand Writing (Creative) section, the students in Lake Melville School scored 60.0%. This means 60.0% of the students met or exceeded the cut score for this section.

Mark School School
vs vs
Region Province



School

NLESD - Labrador Region

#016 - B.L. Morrison, Postville Grades: K-10,12

Number of Students: 4

**Multiple Choice** 

Non-Fiction School Region Province

Closed Responses\*

Demand Writing Region Province

Non-Fiction Reading School
Region
Province

\* How to interpret the results for Closed Responses

On the Demand Writing (Creative) section, the students in B.L. Morrison scored 100.0%. This means 100.0% of the students met or exceeded the cut score for this section.

Mark School School
vs vs
Region Province



NLESD - Labrador Region

#017 - Northern Lights Academy, Rigolet

Grades: K-12

Number of Students: 3

**Multiple Choice** 

School Region Non-Fiction

Province

**Closed Responses\*** 

School **Demand Writing** Region Province

School **Non-Fiction Reading** Region Province

\* How to interpret the results for Closed Responses

On the Demand Writing (Creative) section, the students in Northern Lights Academy scored 100.0%. This means 100.0% of the students met or exceeded the cut score for this section.

School School Mark Region Province



School

Region Province

NLESD - Labrador Region

#022 - William Gillett Academy, Charlottetown, LAB

Grades: K-12

Number of	Students:	6
-----------	-----------	---

**Multiple Choice** 

Non-Fiction School Region Province

Closed Responses\*

Demand Writing

Non-Fiction Reading School
Region
Province

On the Demand Writing (Creative) section, the students in William Gillett Academy scored 100.0%. This means 100.0% of the students met or exceeded the cut score for this section.

Mark	School vs Region	School vs Province
86.7 79.5 82.4	<b>A</b>	•
100.0 79.1 80.7	<b>A</b>	•
100.0 85.7 89.1	<b>A</b>	<b>A</b>

<sup>\*</sup> How to interpret the results for Closed Responses



NLESD - Labrador Region

#040 - St. Mary's AG, Mary's Harbour

Grades: K-12

Number of Students: 5

**Multiple Choice** 

Non-Fiction School Region Province

Closed Responses\*

Demand Writing School Region Province

Non-Fiction Reading School
Region
Province

 $^{\star}$  How to interpret the results for Closed Responses

On the Demand Writing (Creative) section, the students in St. Mary's AG scored 100.0%. This means 100.0% of the students met or exceeded the cut score for this section.

Mark School School
vs vs
Region Province



NLESD - Labrador Region

#046 - Bayside Academy, Port Hope Simpson

Grades: K-12

Number of Students: 4

**Multiple Choice** 

Non-Fiction School Region Province

Closed Responses\*

Demand Writing School Region Province

Non-Fiction Reading School
Region
Province

\* How to interpret the results for Closed Responses

On the Demand Writing (Creative) section, the students in Bayside Academy scored 100.0%. This means 100.0% of the students met or exceeded the cut score for this section.

Mark School School
vs vs
Region Province



NLESD - Labrador Region

#054 - St. Lewis Academy, St. Lewis

Grades: K-12

Number of Students: 3

**Multiple Choice** 

Non-Fiction School Region Province

Closed Responses\*

Demand Writing School Region Province

Non-Fiction Reading School
Region
Province

\* How to interpret the results for Closed Responses

On the Demand Writing (Creative) section, the students in St. Lewis Academy scored 100.0%. This means 100.0% of the students met or exceeded the cut score for this section.

Mark School School
vs vs
Region Province
School data with 5 or fewer
students withheld for reasons of
confidentiality.



School

Region Province

NLESD - Labrador Region

#477 - Mealy Mountain Collegiate, Happy Valley-Goose Bay

Grades: 8-12

Number of Students: 82

**Multiple Choice** 

Non-Fiction School Region Province

**Closed Responses\*** 

Demand Writing

Non-Fiction Reading School
Region
Province

On the Demand Writing (Creative) section, the students in Mealy Mountain Collegiate scored 80.2%. This means 80.2% of the students met or exceeded the cut score for this section.

Mark	School vs Region	School vs Province
80.1 79.5 82.4	<b>A</b>	•
80.2 79.1 80.7	<b>A</b>	•
85.0 85.7 89.1	•	•

<sup>\*</sup> How to interpret the results for Closed Responses



School

Region Province

NLESD - Labrador Region

#487 - Labrador Straits Academy, L'Anse au Loup

Grades: K-12

Number of Students: 11

**Multiple Choice** 

Non-Fiction School Region Province

**Closed Responses\*** 

Demand Writing

Non-Fiction Reading School
Region
Province

On the Demand Writing (Creative) section, the students in Labrador Straits Academy scored 90.9%. This means 90.9% of the students met or exceeded the cut score for this section.

School vs Region	School vs Province	
<b>A</b>	•	
<b>A</b>	<b>A</b>	
<b>A</b>	<b>A</b>	
	vs	vs vs

<sup>\*</sup> How to interpret the results for Closed Responses