

(average scores)

NLESD - Labrador Region

School #: 001

St. Peter's School

Demand Writing Region **School Province** Creative Persuasive Creative Persuasive Creative Persuasive Writing Writing Writing Writing Writing Writing <u> 2017</u> School data with 5 or fewer students withheld for reasons of Apr 30, confidentiality. 2017 (4) **79**% 83% **2015** Apr 30, 2015 (1) 18% 22% 2013 Apr 30, 2013 (4) 23% 19% <u>2012</u> 24% 36% AGR (1) **59**% 72% Exemption Not Yet Meeting Unknown Meeting or Exceeding

^{*} In some cases, Provincial Assessment numbers may exceed AGR numbers based on late enrolments. Pie chart is based on the number of students who wrote the Provincial Assessment.

^{*} Mushuau Innu Natuashish School and Sheshatshiu Innu School are excluded from region and provincial results. Source: Division of Evaluation and Research, Department of Education and Early Childhood Development

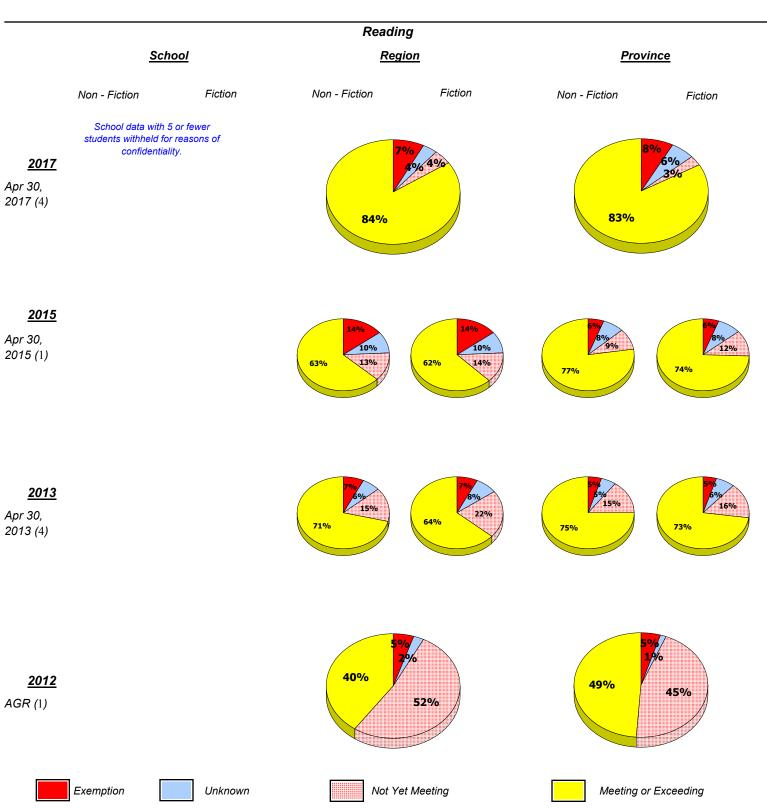


(average scores)

NLESD - Labrador Region

School #: 001

St. Peter's School



^{*} In some cases, Provincial Assessment numbers may exceed AGR numbers based on late enrolments. Pie chart is based on the number of students who wrote the Provincial Assessment.

^{*} Mushuau Innu Natuashish School and Sheshatshiu Innu School are excluded from region and provincial results. Source: Division of Evaluation and Research, Department of Education and Early Childhood Development

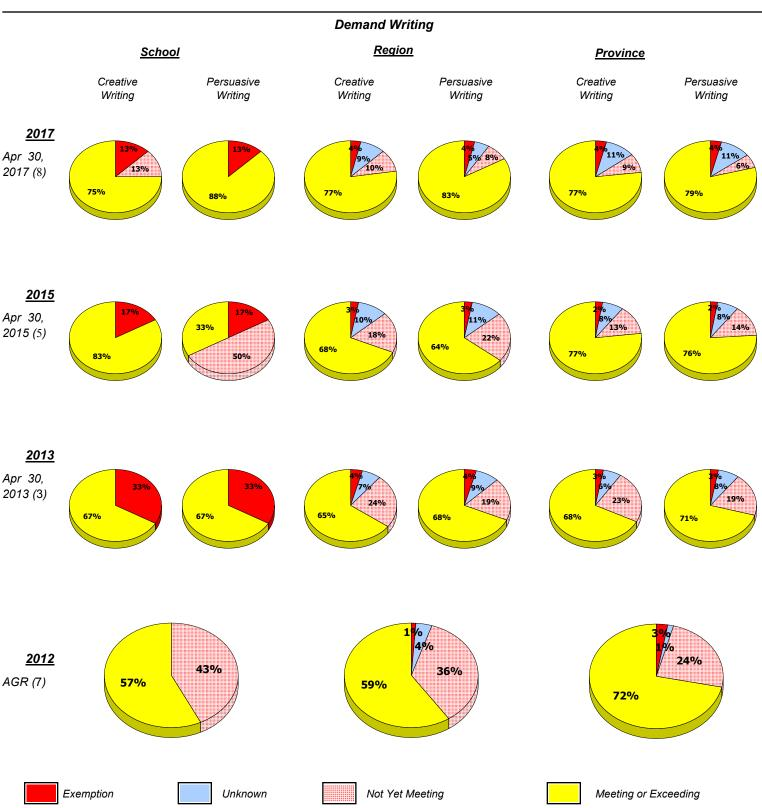


(average scores)

NLESD - Labrador Region

School #: 002 He

Henry Gordon Academy



^{*} In some cases, Provincial Assessment numbers may exceed AGR numbers based on late enrolments. Pie chart is based on the number of students who wrote the Provincial Assessment.

^{*} Mushuau Innu Natuashish School and Sheshatshiu Innu School are excluded from region and provincial results. Source: Division of Evaluation and Research, Department of Education and Early Childhood Development

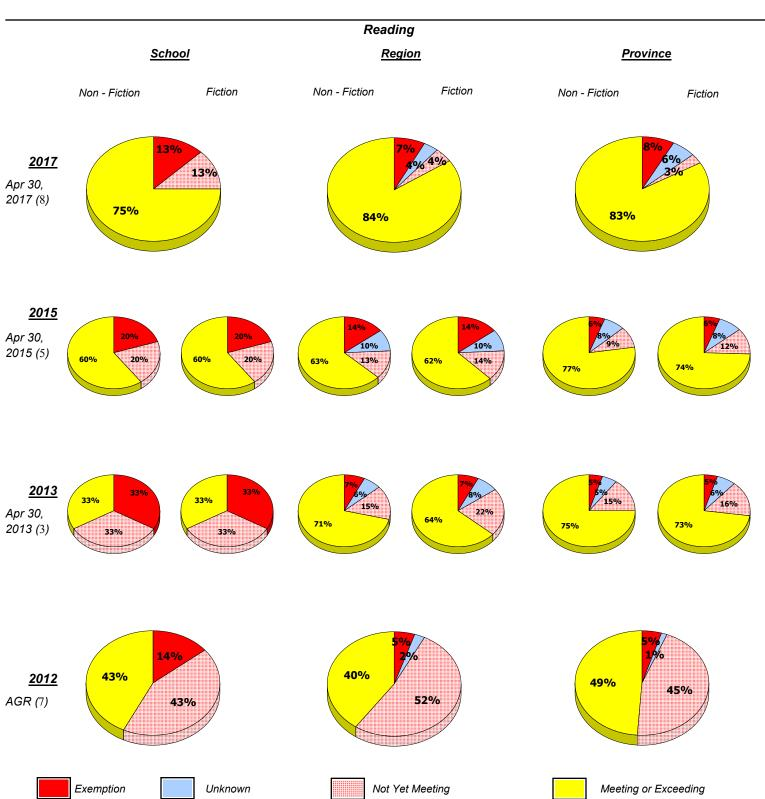


(average scores)

NLESD - Labrador Region

School #: 002

Henry Gordon Academy



^{*} In some cases, Provincial Assessment numbers may exceed AGR numbers based on late enrolments. Pie chart is based on the number of students who wrote the Provincial Assessment.

^{*} Mushuau Innu Natuashish School and Sheshatshiu Innu School are excluded from region and provincial results. Source: Division of Evaluation and Research, Department of Education and Early Childhood Development

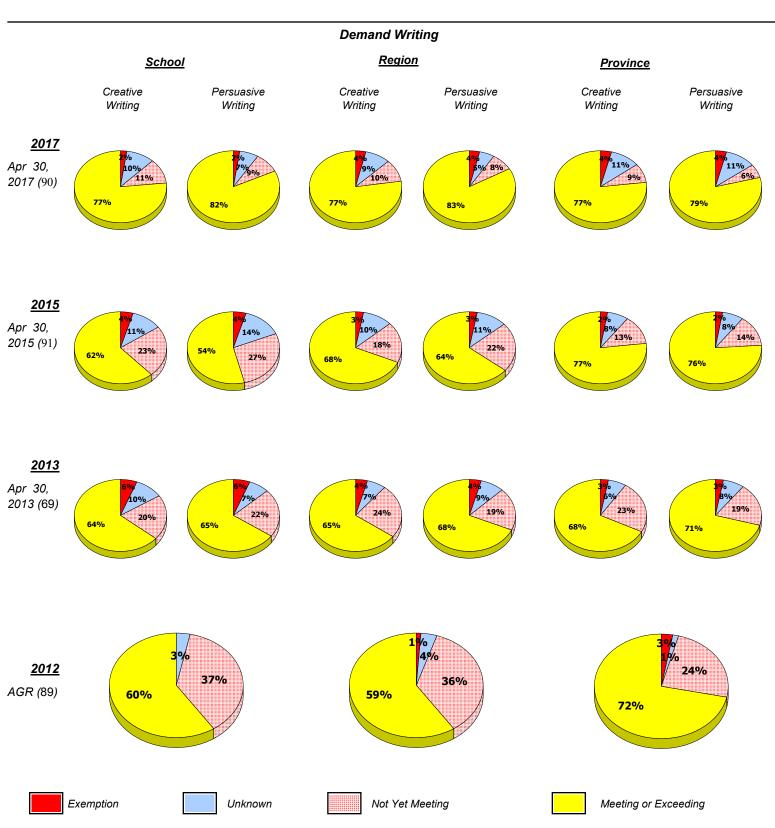


(average scores)

NLESD - Labrador Region

School #: 004

Queen of Peace Middle School



^{*} In some cases, Provincial Assessment numbers may exceed AGR numbers based on late enrolments. Pie chart is based on the number of students who wrote the Provincial Assessment.

^{*} Mushuau Innu Natuashish School and Sheshatshiu Innu School are excluded from region and provincial results. Source: Division of Evaluation and Research, Department of Education and Early Childhood Development

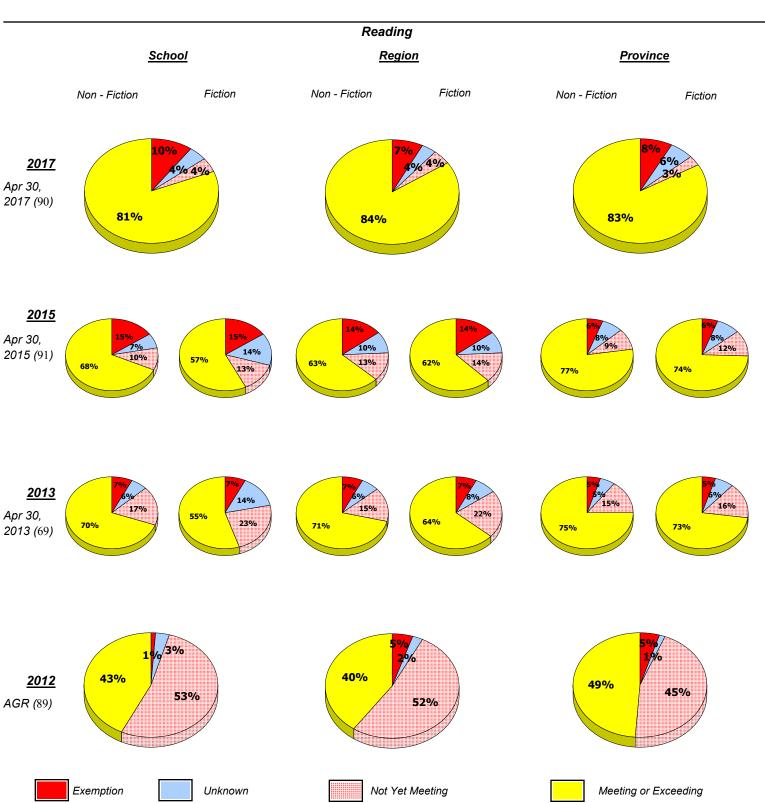


(average scores)

NLESD - Labrador Region

School #: 004

Queen of Peace Middle School



^{*} In some cases, Provincial Assessment numbers may exceed AGR numbers based on late enrolments. Pie chart is based on the number of students who wrote the Provincial Assessment.

^{*} Mushuau Innu Natuashish School and Sheshatshiu Innu School are excluded from region and provincial results. Source: Division of Evaluation and Research, Department of Education and Early Childhood Development



(average scores)

NLESD - Labrador Region

School #: 007

Amos Comenius Memorial School

Demand Writing Region **School Province** Creative Persuasive Creative Persuasive Creative Persuasive Writing Writing Writing Writing Writing Writing <u> 2017</u> School data with 5 or fewer students withheld for reasons of Apr 30, confidentiality. 2017 (5) 83% **2015** Apr 30, 2015 (7) 18% 22% 2013 Apr 30, 2013 (11) 19% 23% <u>2012</u> 24% 36% AGR (10) **59**% 72% Exemption Not Yet Meeting Unknown Meeting or Exceeding

^{*} In some cases, Provincial Assessment numbers may exceed AGR numbers based on late enrolments. Pie chart is based on the number of students who wrote the Provincial Assessment.

^{*} Mushuau Innu Natuashish School and Sheshatshiu Innu School are excluded from region and provincial results.

Source: Division of Evaluation and Research, Department of Education and Early Childhood Development

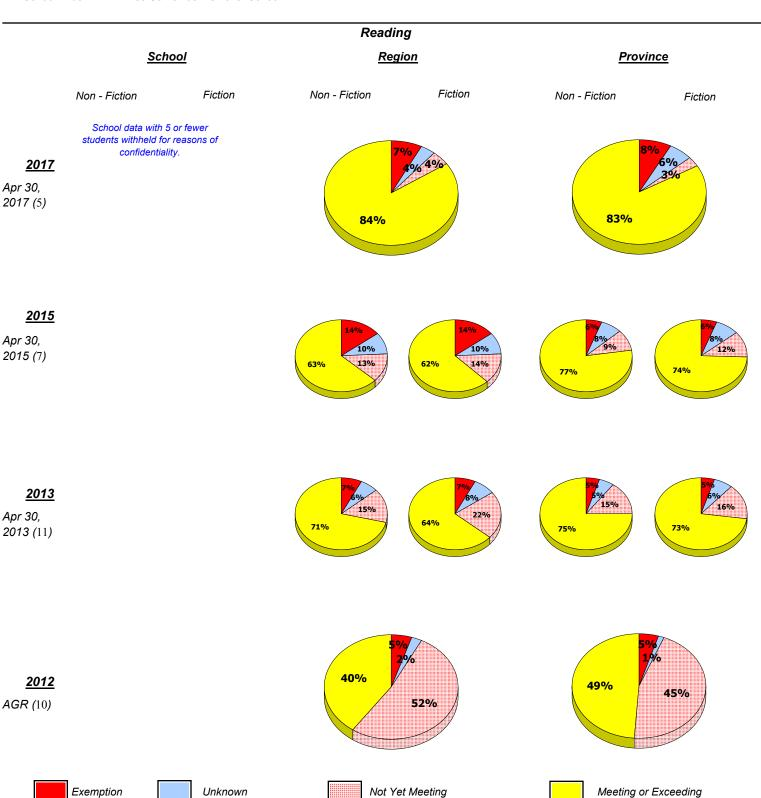


(average scores)

NLESD - Labrador Region

School #: 007

Amos Comenius Memorial School



^{*} In some cases, Provincial Assessment numbers may exceed AGR numbers based on late enrolments. Pie chart is based on the number of students who wrote the Provincial Assessment.

^{*} Mushuau Innu Natuashish School and Sheshatshiu Innu School are excluded from region and provincial results.

Source: Division of Evaluation and Research, Department of Education and Early Childhood Development



(average scores)

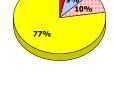
NLESD - Labrador Region

School #: 012 J.C. Erhardt Memorial School

Demand Writing Region **School Province** Creative Persuasive Creative Persuasive Creative Persuasive Writing Writing Writing Writing Writing Writing School data with 5 or fewer

<u> 2017</u> Apr 30, 2017 (4)

students withheld for reasons of confidentiality.



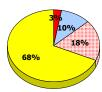




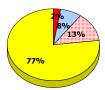


2015

Apr 30, 2015 (4)





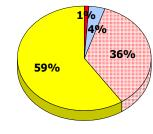


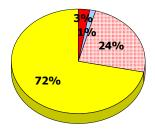


2013

Apr 30, 2013 (0)

<u>2012</u> AGR (7)





Exemption



Unknown



Not Yet Meeting



Meeting or Exceeding

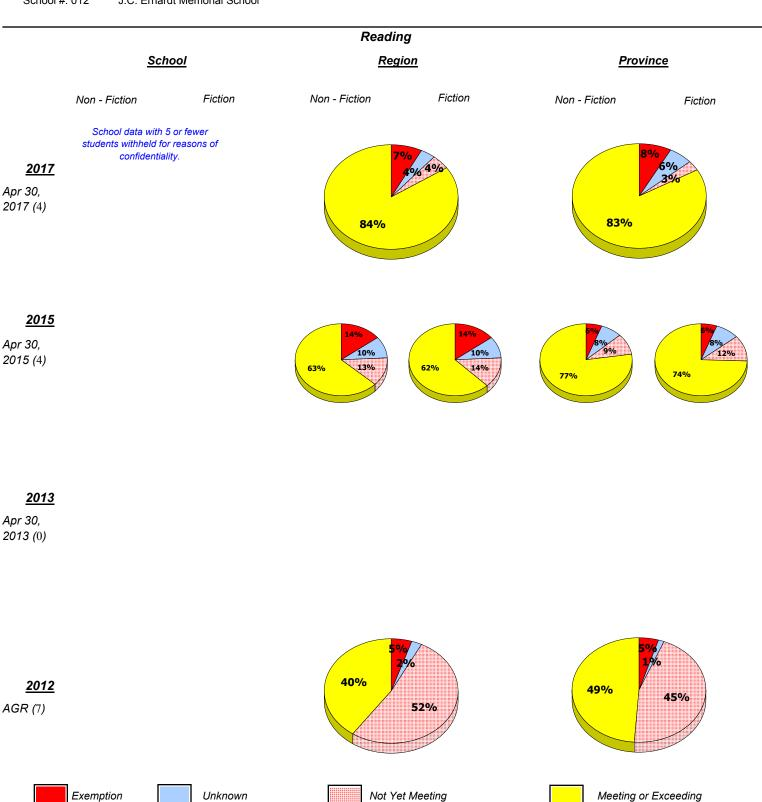
^{*} In some cases, Provincial Assessment numbers may exceed AGR numbers based on late enrolments. Pie chart is based on the number of students who wrote the Provincial Assessment.



(average scores)

NLESD - Labrador Region

School #: 012 J.C. Erhardt Memorial School



^{*} In some cases, Provincial Assessment numbers may exceed AGR numbers based on late enrolments. Pie chart is based on the number of students who wrote the Provincial Assessment.

^{*} Mushuau Innu Natuashish School and Sheshatshiu Innu School are excluded from region and provincial results.

Source: Division of Evaluation and Research, Department of Education and Early Childhood Development

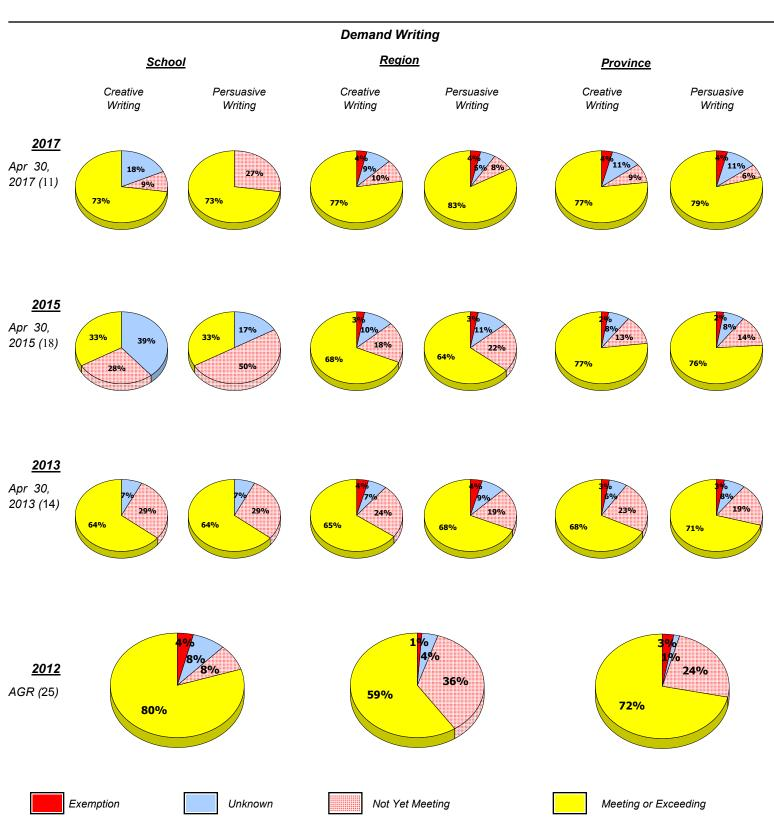


(average scores)

NLESD - Labrador Region

School #: 014

Jens Haven Memorial



^{*} In some cases, Provincial Assessment numbers may exceed AGR numbers based on late enrolments. Pie chart is based on the number of students who wrote the Provincial Assessment.

^{*} Mushuau Innu Natuashish School and Sheshatshiu Innu School are excluded from region and provincial results. Source: Division of Evaluation and Research, Department of Education and Early Childhood Development

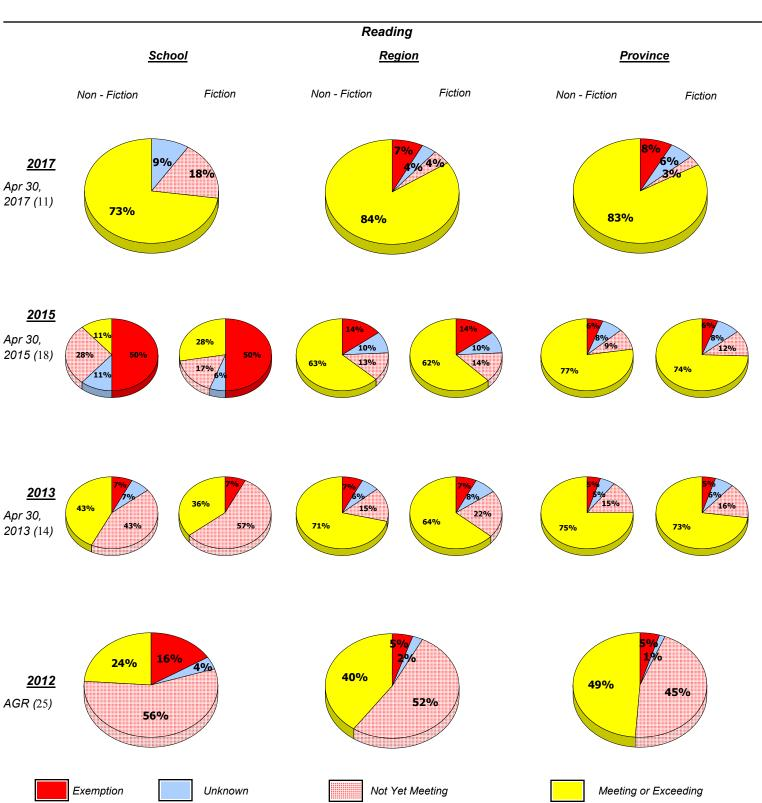


(average scores)

NLESD - Labrador Region

School #: 014

Jens Haven Memorial



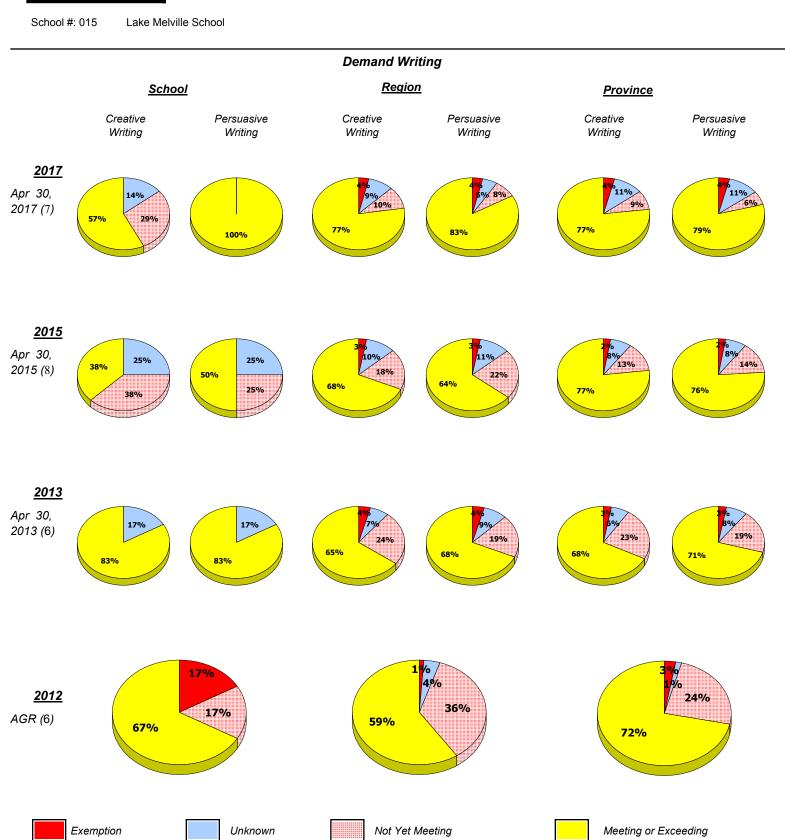
^{*} In some cases, Provincial Assessment numbers may exceed AGR numbers based on late enrolments. Pie chart is based on the number of students who wrote the Provincial Assessment.

^{*} Mushuau Innu Natuashish School and Sheshatshiu Innu School are excluded from region and provincial results. Source: Division of Evaluation and Research, Department of Education and Early Childhood Development



(average scores)

NLESD - Labrador Region



^{*} In some cases, Provincial Assessment numbers may exceed AGR numbers based on late enrolments. Pie chart is based on the number of students who wrote the Provincial Assessment.

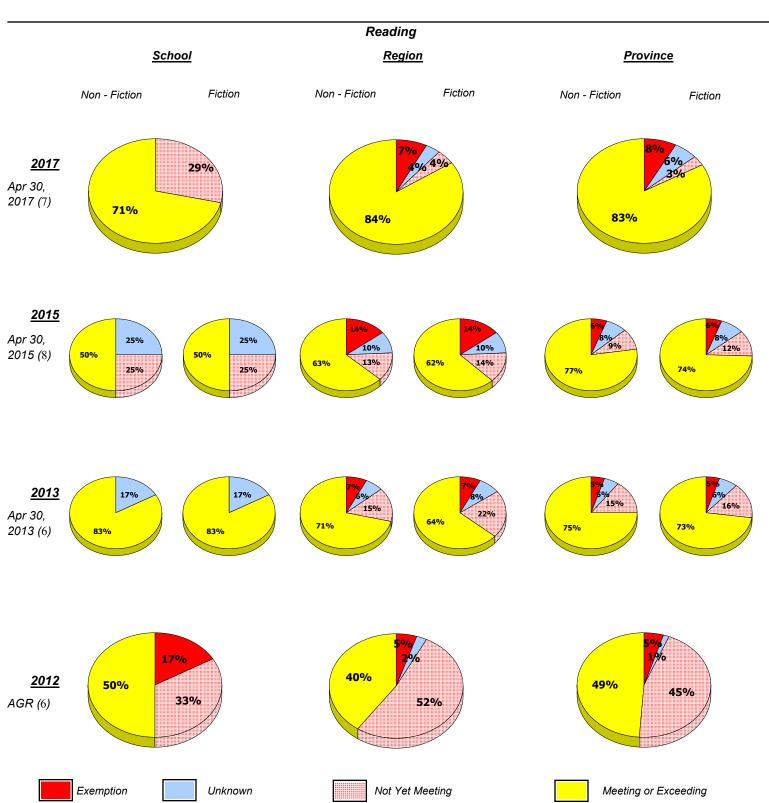
^{*} Mushuau Innu Natuashish School and Sheshatshiu Innu School are excluded from region and provincial results. Source: Division of Evaluation and Research, Department of Education and Early Childhood Development



(average scores)

NLESD - Labrador Region

School #: 015 Lake Melville School



^{*} In some cases, Provincial Assessment numbers may exceed AGR numbers based on late enrolments. Pie chart is based on the number of students who wrote the Provincial Assessment.

^{*} Mushuau Innu Natuashish School and Sheshatshiu Innu School are excluded from region and provincial results. Source: Division of Evaluation and Research, Department of Education and Early Childhood Development



(average scores)

NLESD - Labrador Region

School #: 016 B.L. Morrison

Demand Writing Region **School Province** Creative Persuasive Creative Persuasive Creative Persuasive Writing Writing Writing Writing Writing Writing <u> 2017</u> School data with 5 or fewer students withheld for reasons of Apr 30, confidentiality. 2017 (1) 83% **2015** Apr 30, 2015 (1) 18% 22% 2013 Apr 30, 2013 (4) 23% 19% <u>2012</u> 24% 36% AGR (2) **59**% 72% Exemption Not Yet Meeting Unknown Meeting or Exceeding

^{*} In some cases, Provincial Assessment numbers may exceed AGR numbers based on late enrolments. Pie chart is based on the number of students who wrote the Provincial Assessment.

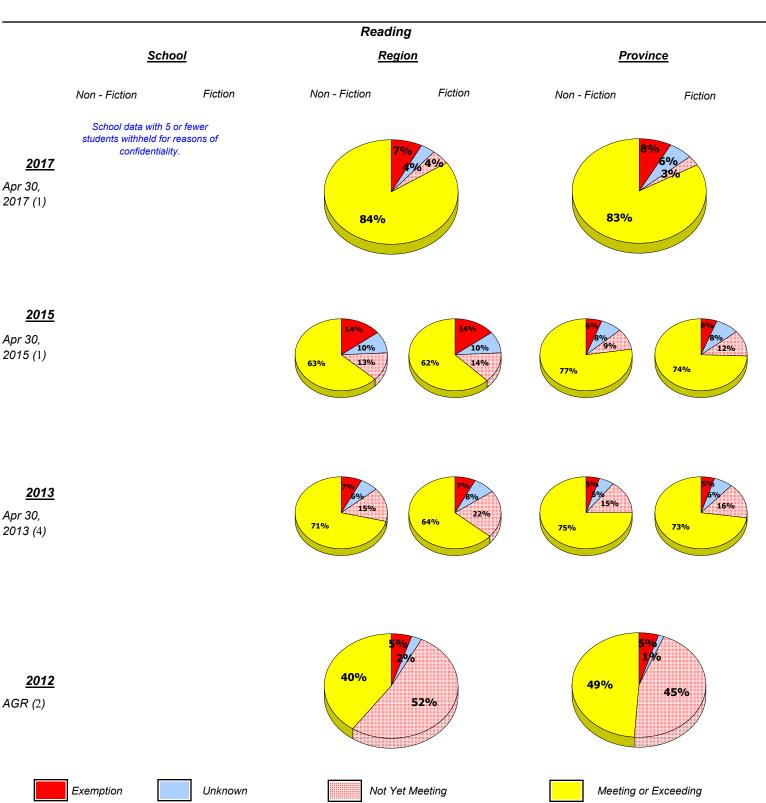
^{*} Mushuau Innu Natuashish School and Sheshatshiu Innu School are excluded from region and provincial results. Source: Division of Evaluation and Research, Department of Education and Early Childhood Development



(average scores)

NLESD - Labrador Region

School #: 016 B.L. Morrison



^{*} In some cases, Provincial Assessment numbers may exceed AGR numbers based on late enrolments. Pie chart is based on the number of students who wrote the Provincial Assessment.

^{*} Mushuau Innu Natuashish School and Sheshatshiu Innu School are excluded from region and provincial results.

Source: Division of Evaluation and Research, Department of Education and Early Childhood Development



(average scores)

NLESD - Labrador Region

School #: 017

Northern Lights Academy

Demand Writing Region **School Province** Creative Persuasive Creative Persuasive Creative Persuasive Writing Writing Writing Writing Writing Writing <u> 2017</u> School data with 5 or fewer students withheld for reasons of Apr 30, confidentiality. 2017 (5) 83% **2015** Apr 30, 2015 (6) 18% 22% 2013 Apr 30, 2013 (3) 23% 19% <u>2012</u> 24% 36% AGR (3) **59**% 72% Exemption Not Yet Meeting Unknown Meeting or Exceeding

^{*} In some cases, Provincial Assessment numbers may exceed AGR numbers based on late enrolments. Pie chart is based on the number of students who wrote the Provincial Assessment.

^{*} Mushuau Innu Natuashish School and Sheshatshiu Innu School are excluded from region and provincial results.

Source: Division of Evaluation and Research, Department of Education and Early Childhood Development

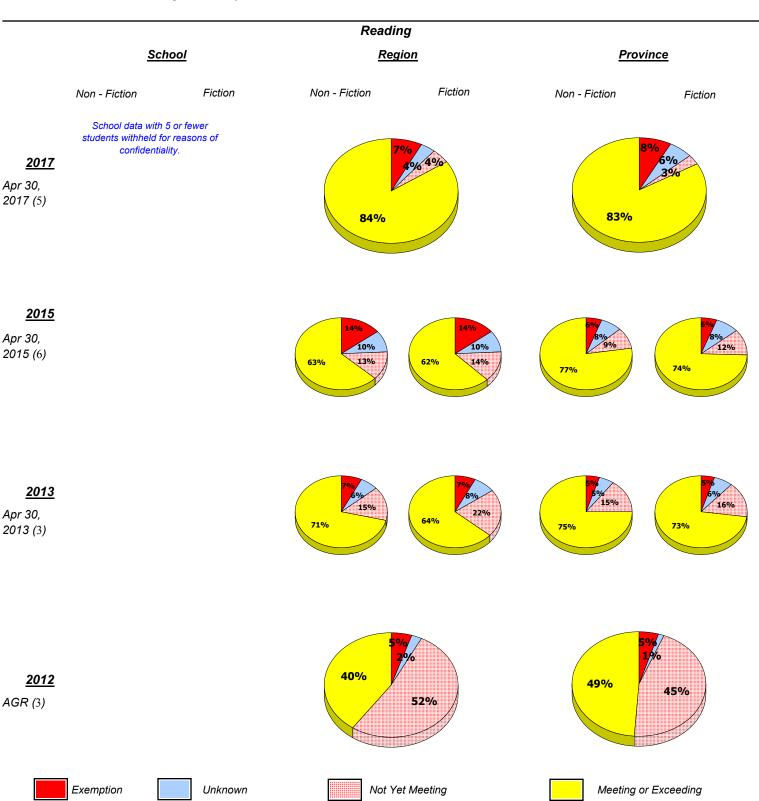


(average scores)

NLESD - Labrador Region

School #: 017

Northern Lights Academy



^{*} In some cases, Provincial Assessment numbers may exceed AGR numbers based on late enrolments. Pie chart is based on the number of students who wrote the Provincial Assessment.

^{*} Mushuau Innu Natuashish School and Sheshatshiu Innu School are excluded from region and provincial results.

Source: Division of Evaluation and Research, Department of Education and Early Childhood Development



(average scores)

NLESD - Labrador Region

School #: 022 William Gillett Academy

Exemption

Demand Writing Region **School Province** Creative Persuasive Creative Persuasive Creative Persuasive Writing Writing Writing Writing Writing Writing <u> 2017</u> School data with 5 or fewer students withheld for reasons of Apr 30, confidentiality. 2017 (3) **79**% 83% **2015** Apr 30, 2015 (1) 2013 Apr 30, 2013 (2) 23% 23% 19% <u>2012</u> 24% 25% AGR (3) 70% 72%

Not Yet Meeting

Unknown

Meeting or Exceeding

^{*} In some cases, Provincial Assessment numbers may exceed AGR numbers based on late enrolments. Pie chart is based on the number of students who wrote the Provincial Assessment.

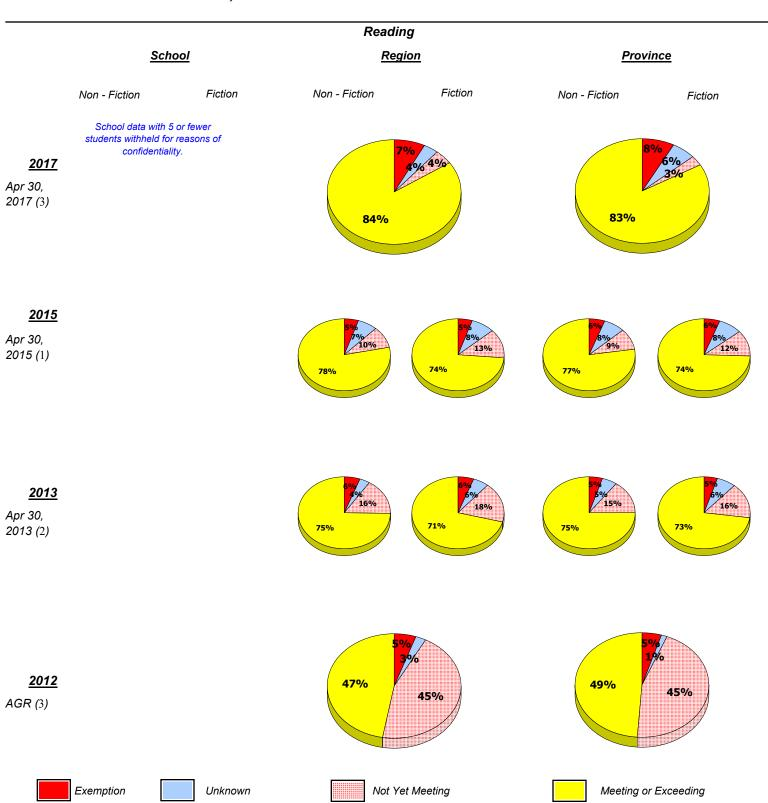
^{*} Mushuau Innu Natuashish School and Sheshatshiu Innu School are excluded from region and provincial results. Source: Division of Evaluation and Research, Department of Education and Early Childhood Development



(average scores)

NLESD - Labrador Region

School #: 022 William Gillett Academy



^{*} In some cases, Provincial Assessment numbers may exceed AGR numbers based on late enrolments. Pie chart is based on the number of students who wrote the Provincial Assessment.

^{*} Mushuau Innu Natuashish School and Sheshatshiu Innu School are excluded from region and provincial results.

Source: Division of Evaluation and Research, Department of Education and Early Childhood Development



(average scores)

NLESD - Labrador Region

School #: 040

St. Mary's AG

Demand Writing Region **School Province** Creative Persuasive Creative Persuasive Creative Persuasive Writing Writing Writing Writing Writing Writing <u> 2017</u> School data with 5 or fewer students withheld for reasons of Apr 30, confidentiality. 2017 (1) **79**% 83% **2015** Apr 30, 2015 (3) 2013 Apr 30, 2013 (5) 23% 23% 19% <u>2012</u> 24% 25% AGR (7) 70% 72% Exemption Not Yet Meeting Unknown Meeting or Exceeding

^{*} In some cases, Provincial Assessment numbers may exceed AGR numbers based on late enrolments. Pie chart is based on the number of students who wrote the Provincial Assessment.

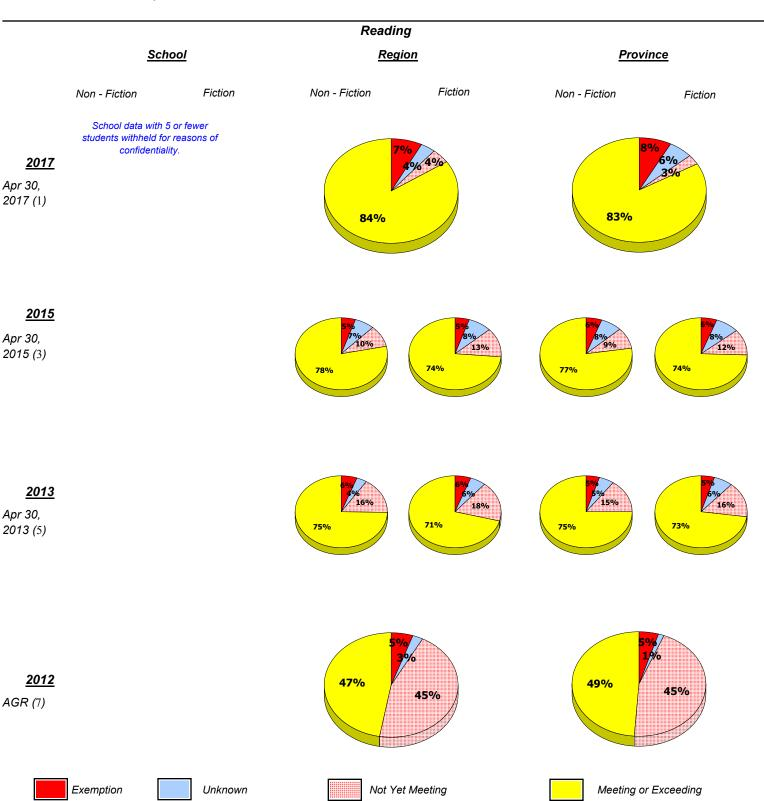
^{*} Mushuau Innu Natuashish School and Sheshatshiu Innu School are excluded from region and provincial results. Source: Division of Evaluation and Research, Department of Education and Early Childhood Development



(average scores)

NLESD - Labrador Region

School #: 040 St. Mary's AG



^{*} In some cases, Provincial Assessment numbers may exceed AGR numbers based on late enrolments. Pie chart is based on the number of students who wrote the Provincial Assessment.

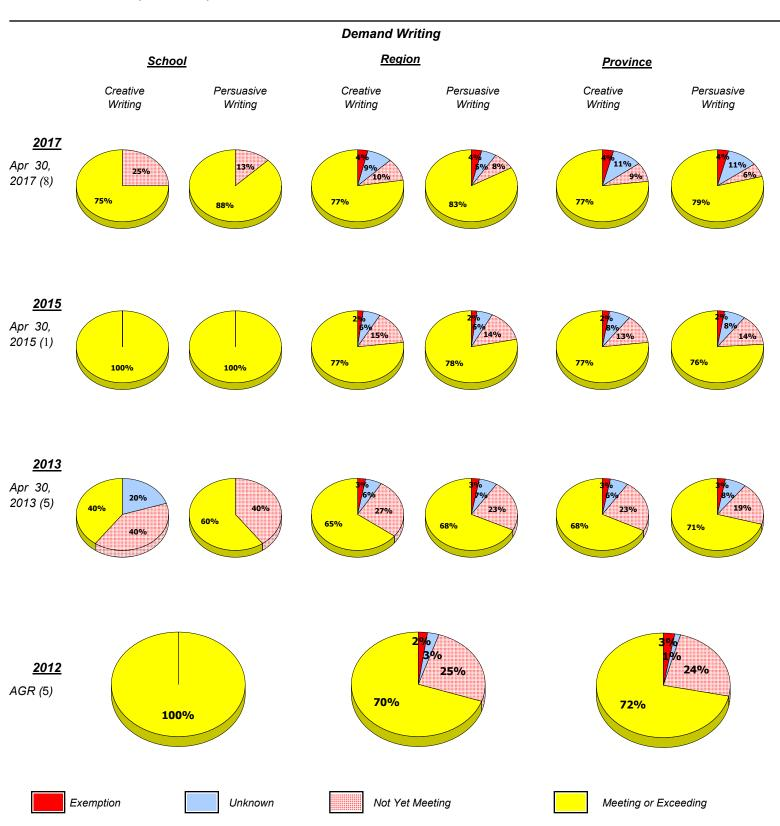
^{*} Mushuau Innu Natuashish School and Sheshatshiu Innu School are excluded from region and provincial results. Source: Division of Evaluation and Research, Department of Education and Early Childhood Development



(average scores)

NLESD - Labrador Region

School #: 046 Bayside Academy



^{*} In some cases, Provincial Assessment numbers may exceed AGR numbers based on late enrolments. Pie chart is based on the number of students who wrote the Provincial Assessment.

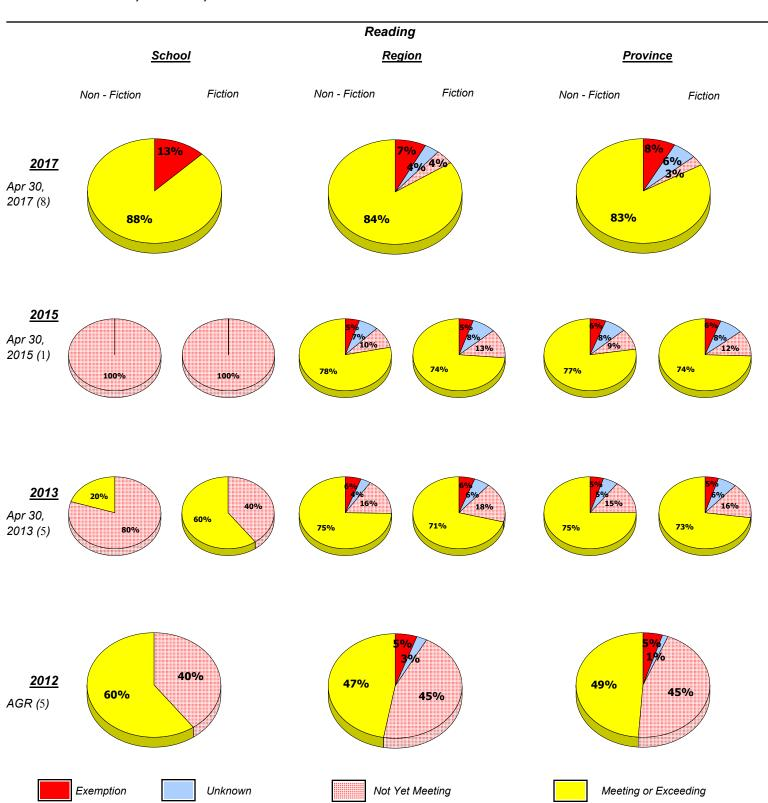
^{*} Mushuau Innu Natuashish School and Sheshatshiu Innu School are excluded from region and provincial results. Source: Division of Evaluation and Research, Department of Education and Early Childhood Development



(average scores)

NLESD - Labrador Region

School #: 046 Bayside Academy



^{*} In some cases, Provincial Assessment numbers may exceed AGR numbers based on late enrolments. Pie chart is based on the number of students who wrote the Provincial Assessment.

^{*} Mushuau Innu Natuashish School and Sheshatshiu Innu School are excluded from region and provincial results. Source: Division of Evaluation and Research, Department of Education and Early Childhood Development



(average scores)

NLESD - Labrador Region

School #: 050

Basque Memorial

Demand Writing

Region **School Province** Creative Persuasive Creative Persuasive Creative Persuasive Writing Writing Writing Writing Writing Writing School data with 5 or fewer students withheld for reasons of confidentiality. 83%

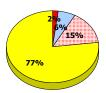
<u>2015</u>

<u> 2017</u>


Apr 30,

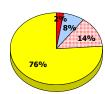
2017 (1)

Apr 30, 2015 (1)



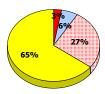




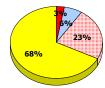


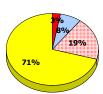
2013

Apr 30, 2013 (2)









<u>2012</u>

AGR (0)





Unknown



Not Yet Meeting



Meeting or Exceeding

^{*} In some cases, Provincial Assessment numbers may exceed AGR numbers based on late enrolments. Pie chart is based on the number of students who wrote the Provincial Assessment.



(average scores)

NLESD - Labrador Region

School #: 050

Basque Memorial

Reading **School** Region **Province** Non - Fiction **Fiction** Non - Fiction **Fiction** Non - Fiction **Fiction** School data with 5 or fewer students withheld for reasons of confidentiality. <u>2017</u> Apr 30, 2017 (1) 83% 84% 2015 Apr 30. 2015 (1) 74% 74% 78% **2013** Apr 30, 2013 (2) 2012 AGR (0) Exemption Unknown Not Yet Meeting Meeting or Exceeding

^{*} In some cases, Provincial Assessment numbers may exceed AGR numbers based on late enrolments. Pie chart is based on the number of students who wrote the Provincial Assessment.

^{*} Mushuau Innu Natuashish School and Sheshatshiu Innu School are excluded from region and provincial results. Source: Division of Evaluation and Research, Department of Education and Early Childhood Development



(average scores)

NLESD - Labrador Region

School #: 054

Exemption

St. Lewis Academy **Demand Writing** Region **School Province** Creative Persuasive Creative Persuasive Creative Persuasive Writing Writing Writing Writing Writing Writing <u> 2017</u> School data with 5 or fewer students withheld for reasons of Apr 30, confidentiality. 2017 (2) **79**% 83% **2015** Apr 30, 2015 (1) 2013 Apr 30, 2013 (2) 23% 23% 19% <u>2012</u> 24% 25% AGR (2) 70% 72%

Not Yet Meeting

Unknown

Meeting or Exceeding

^{*} In some cases, Provincial Assessment numbers may exceed AGR numbers based on late enrolments. Pie chart is based on the number of students who wrote the Provincial Assessment.

^{*} Mushuau Innu Natuashish School and Sheshatshiu Innu School are excluded from region and provincial results. Source: Division of Evaluation and Research, Department of Education and Early Childhood Development

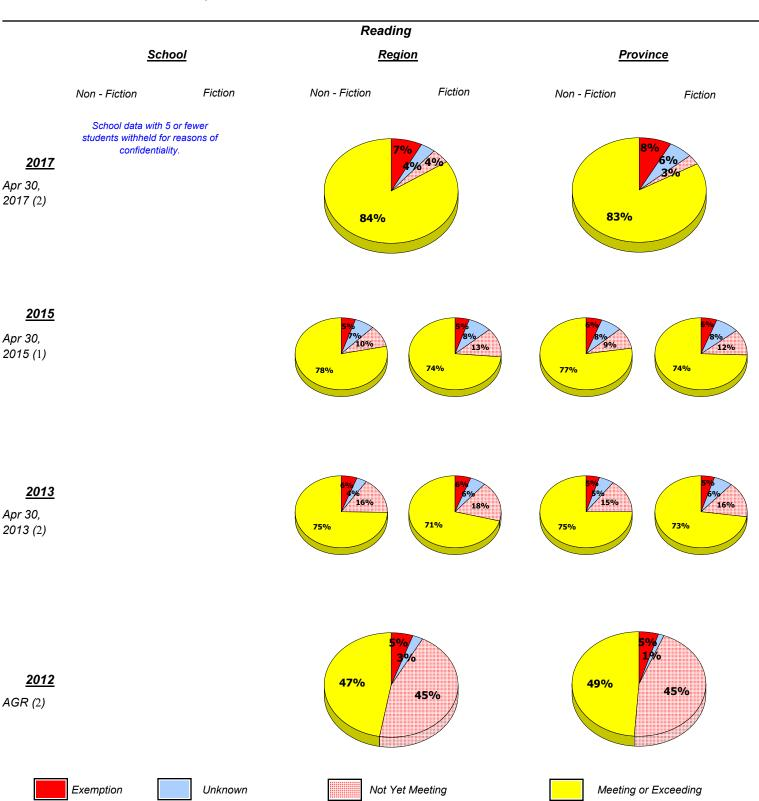


(average scores)

NLESD - Labrador Region

School #: 054

St. Lewis Academy



^{*} In some cases, Provincial Assessment numbers may exceed AGR numbers based on late enrolments. Pie chart is based on the number of students who wrote the Provincial Assessment.

^{*} Mushuau Innu Natuashish School and Sheshatshiu Innu School are excluded from region and provincial results.

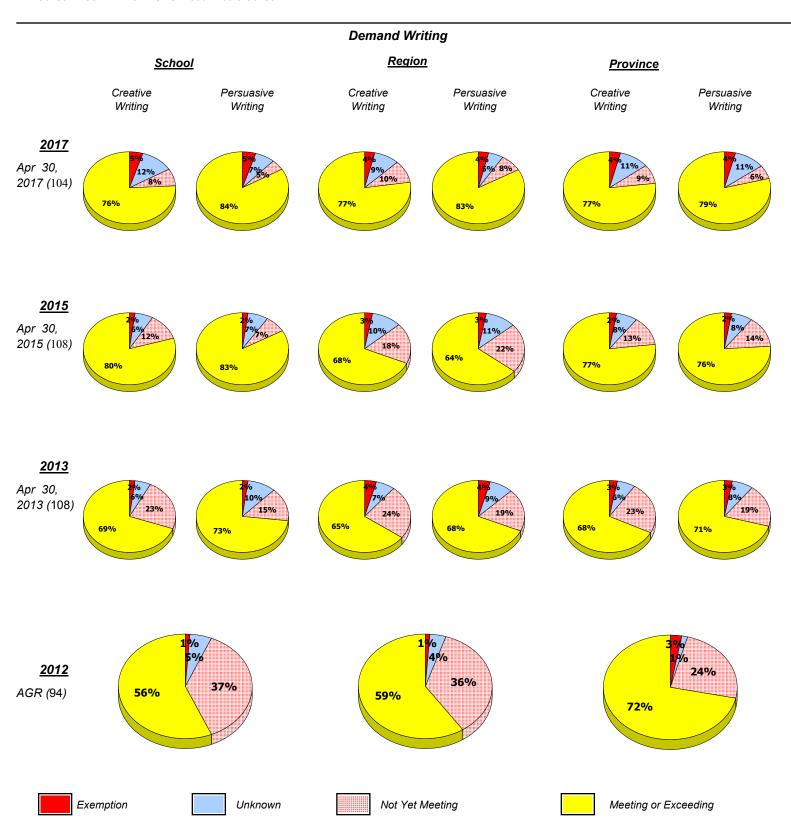
Source: Division of Evaluation and Research, Department of Education and Early Childhood Development



(average scores)

NLESD - Labrador Region

School #: 381 J.R. Smallwood Middle School



^{*} In some cases, Provincial Assessment numbers may exceed AGR numbers based on late enrolments. Pie chart is based on the number of students who wrote the Provincial Assessment.

^{*} Mushuau Innu Natuashish School and Sheshatshiu Innu School are excluded from region and provincial results. Source: Division of Evaluation and Research, Department of Education and Early Childhood Development

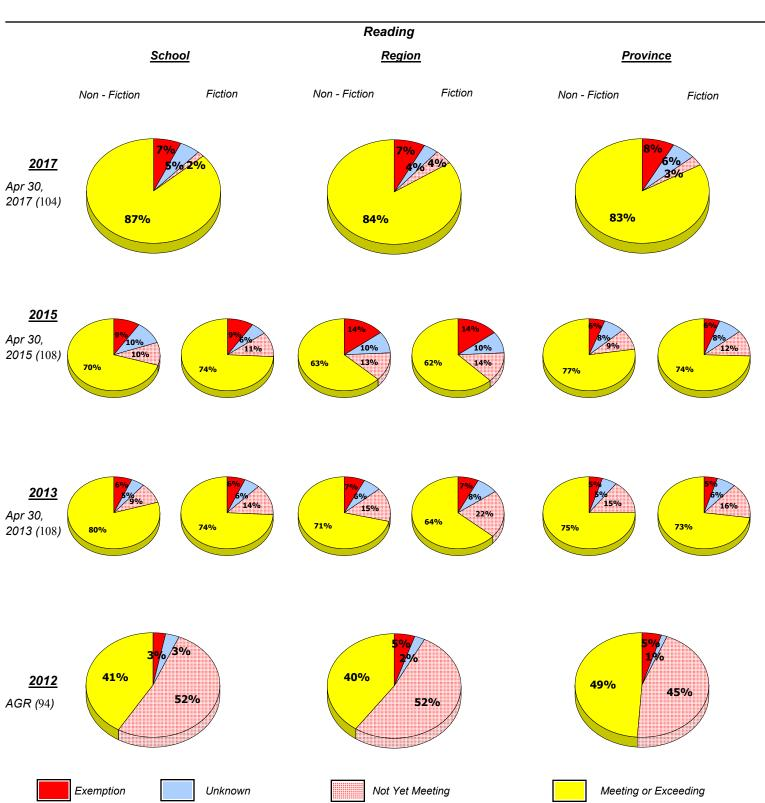


(average scores)

NLESD - Labrador Region

School #: 381

J.R. Smallwood Middle School



^{*} In some cases, Provincial Assessment numbers may exceed AGR numbers based on late enrolments. Pie chart is based on the number of students who wrote the Provincial Assessment.

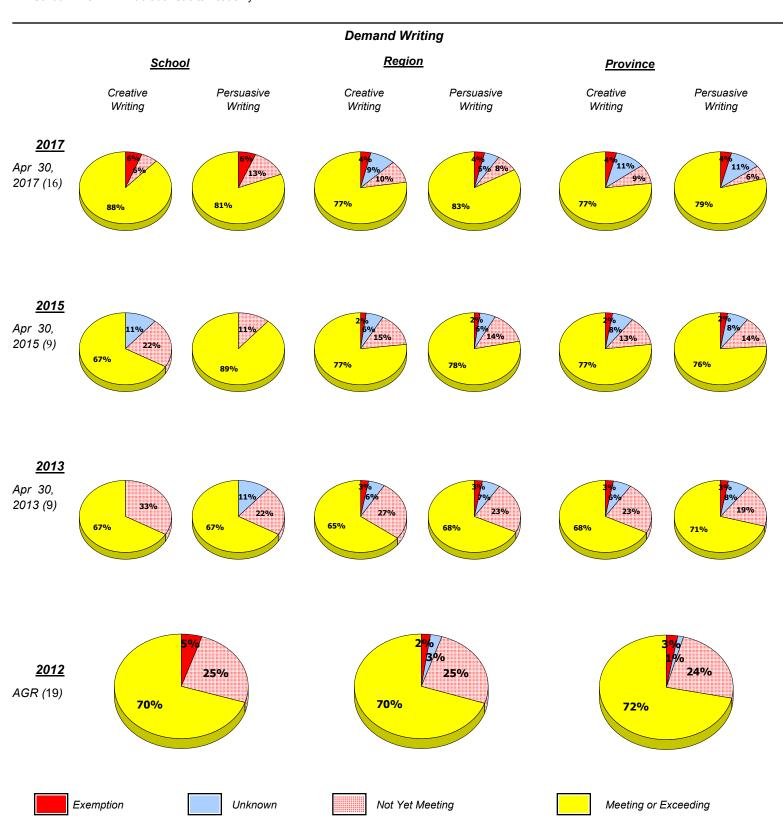
^{*} Mushuau Innu Natuashish School and Sheshatshiu Innu School are excluded from region and provincial results. Source: Division of Evaluation and Research, Department of Education and Early Childhood Development



(average scores)

NLESD - Labrador Region

School #: 487 Labrador Straits Academy



^{*} In some cases, Provincial Assessment numbers may exceed AGR numbers based on late enrolments. Pie chart is based on the number of students who wrote the Provincial Assessment.

^{*} Mushuau Innu Natuashish School and Sheshatshiu Innu School are excluded from region and provincial results. Source: Division of Evaluation and Research, Department of Education and Early Childhood Development

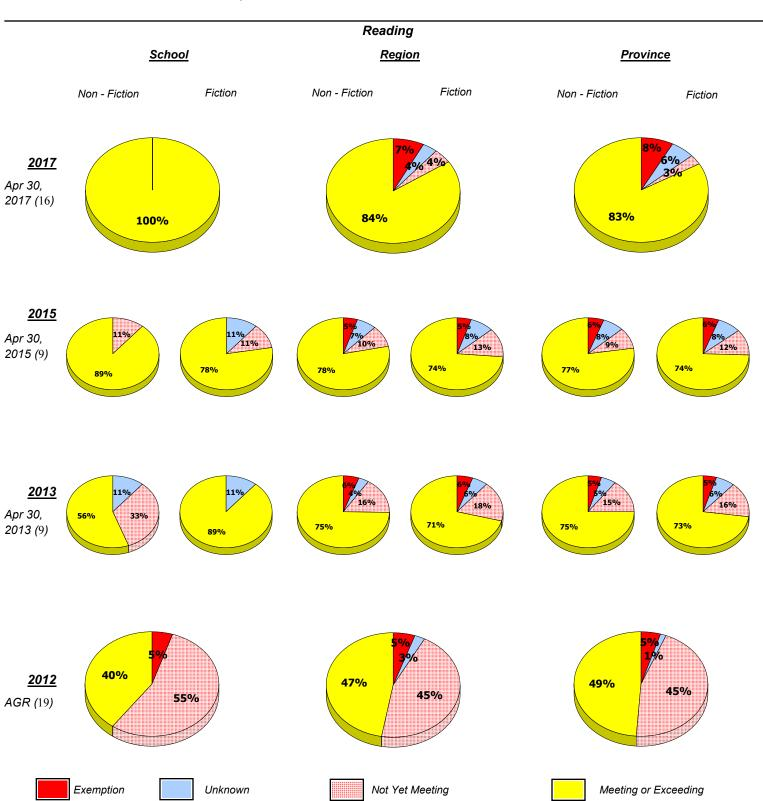


(average scores)

NLESD - Labrador Region

School #: 487

Labrador Straits Academy



^{*} In some cases, Provincial Assessment numbers may exceed AGR numbers based on late enrolments. Pie chart is based on the number of students who wrote the Provincial Assessment.

^{*} Mushuau Innu Natuashish School and Sheshatshiu Innu School are excluded from region and provincial results. Source: Division of Evaluation and Research, Department of Education and Early Childhood Development