

(average scores)

District 803 - Private

School #: 373

First Baptist Academy

Demand Writing Region <u>School</u> **Province** Creative Persuasive Creative Persuasive Creative Persuasive Writing Writing Writing Writing Writing Writing School data with 5 or fewer <u> 2017</u> students withheld for reasons of confidentiality. Apr 30, 2017 (3) 21% 83% **2015** Apr 30, 2015 (2) 2013 Apr 30, 10% 2013 (1) 19% <u>2012</u> AGR (3) 77% Exemption Not Yet Meeting Unknown Meeting or Exceeding

^{*} In some cases, Provincial Assessment numbers may exceed AGR numbers based on late enrolments. Pie chart is based on the number of students who wrote the Provincial Assessment.

^{*} Mushuau Innu Natuashish School and Sheshatshiu Innu School are excluded from region and provincial results. Source: Division of Evaluation and Research, Department of Education and Early Childhood Development

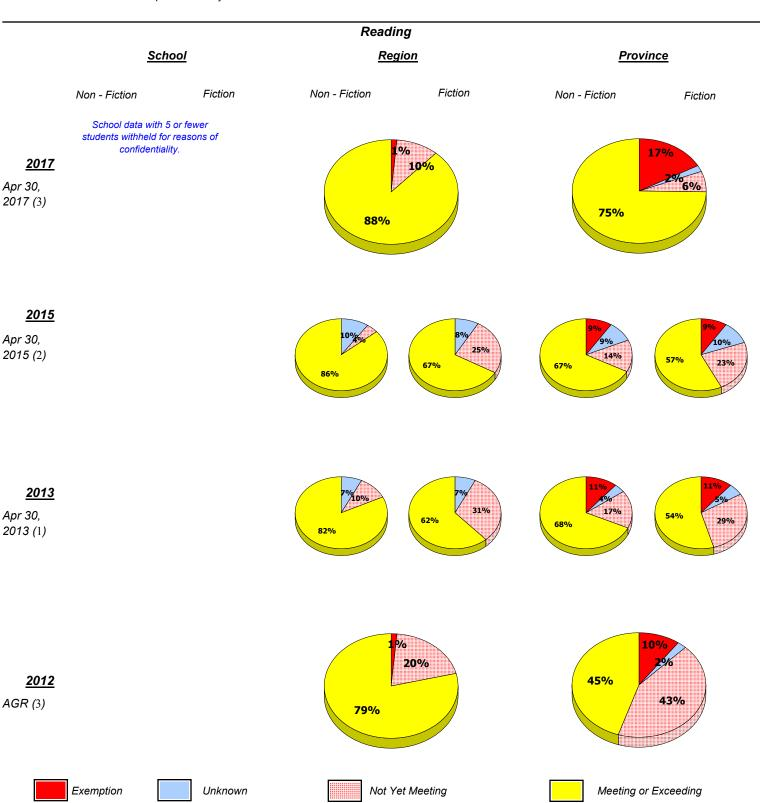


(average scores)

District 803 - Private

School #: 373 First

First Baptist Academy



^{*} In some cases, Provincial Assessment numbers may exceed AGR numbers based on late enrolments. Pie chart is based on the number of students who wrote the Provincial Assessment.

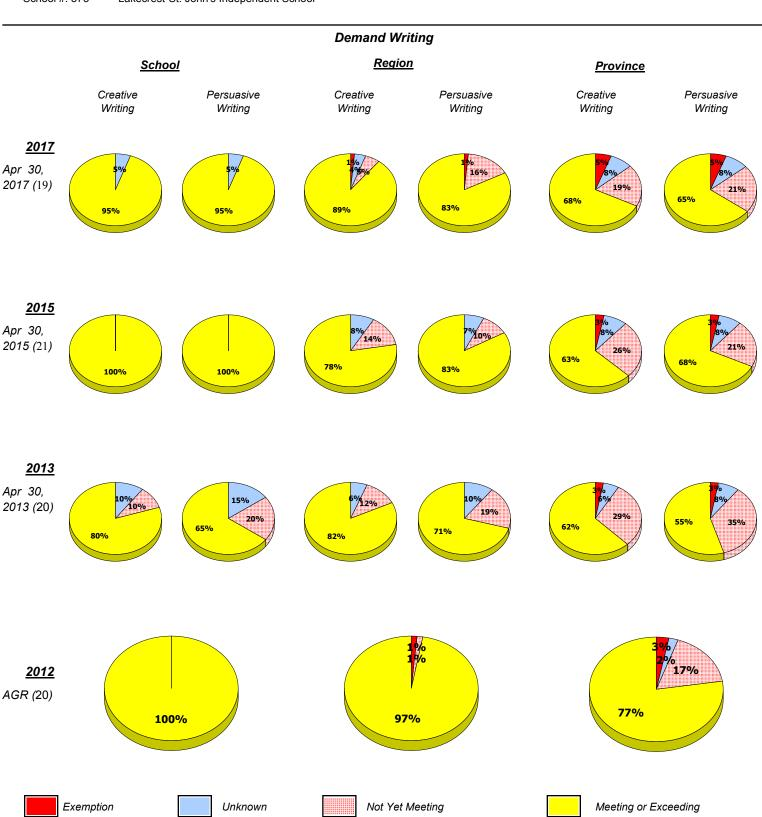
^{*} Mushuau Innu Natuashish School and Sheshatshiu Innu School are excluded from region and provincial results. Source: Division of Evaluation and Research, Department of Education and Early Childhood Development



(average scores)

District 803 - Private

School #: 375 Lakecrest-St. John's Independent School



^{*} In some cases, Provincial Assessment numbers may exceed AGR numbers based on late enrolments. Pie chart is based on the number of students who wrote the Provincial Assessment.

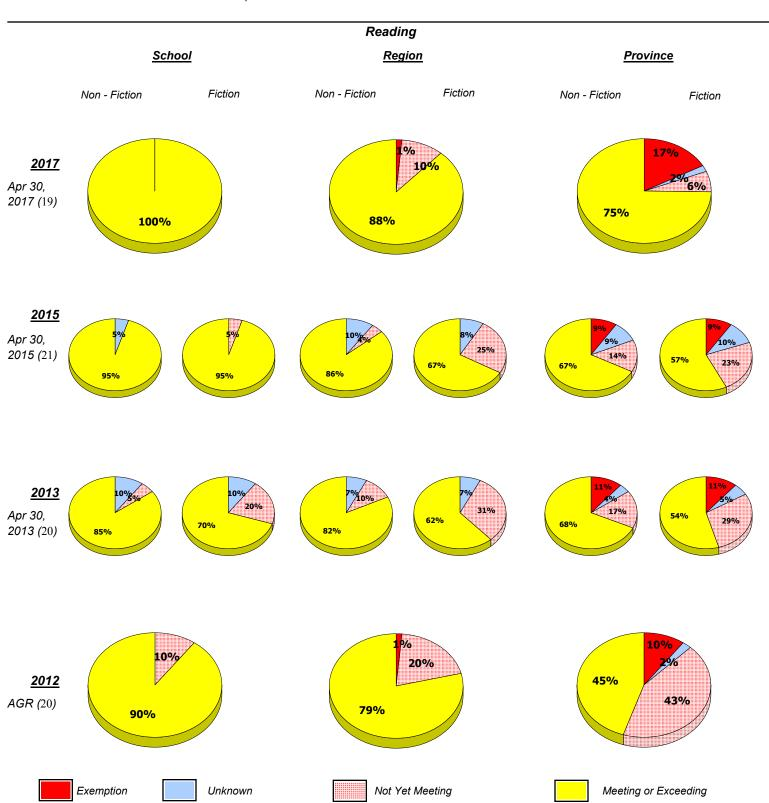
^{*} Mushuau Innu Natuashish School and Sheshatshiu Innu School are excluded from region and provincial results. Source: Division of Evaluation and Research, Department of Education and Early Childhood Development



(average scores)

District 803 - Private

School #: 375 Lakecrest-St. John's Independent School



^{*} In some cases, Provincial Assessment numbers may exceed AGR numbers based on late enrolments. Pie chart is based on the number of students who wrote the Provincial Assessment.

^{*} Mushuau Innu Natuashish School and Sheshatshiu Innu School are excluded from region and provincial results. Source: Division of Evaluation and Research, Department of Education and Early Childhood Development

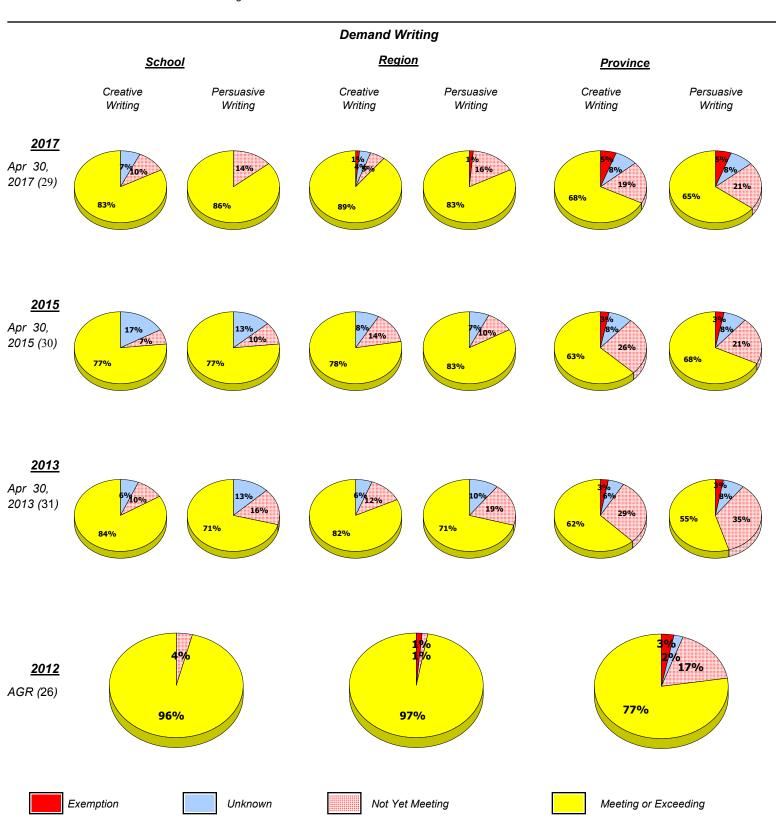


(average scores)

District 803 - Private

School #: 450

St. Bonaventure's College



^{*} In some cases, Provincial Assessment numbers may exceed AGR numbers based on late enrolments. Pie chart is based on the number of students who wrote the Provincial Assessment.

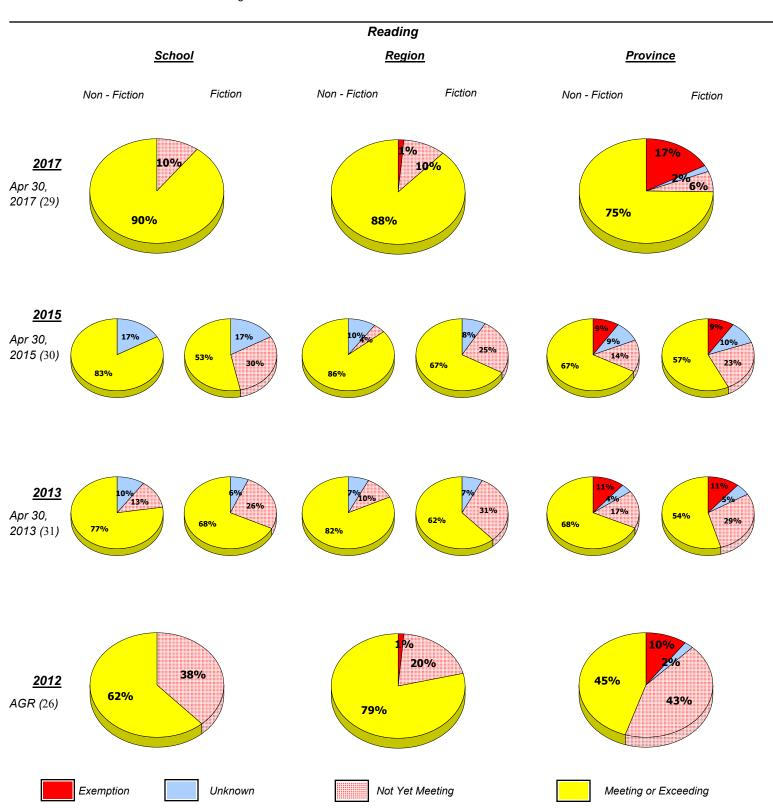
^{*} Mushuau Innu Natuashish School and Sheshatshiu Innu School are excluded from region and provincial results. Source: Division of Evaluation and Research, Department of Education and Early Childhood Development



(average scores)

District 803 - Private

School #: 450 St. Bonaventure's College



^{*} In some cases, Provincial Assessment numbers may exceed AGR numbers based on late enrolments. Pie chart is based on the number of students who wrote the Provincial Assessment.

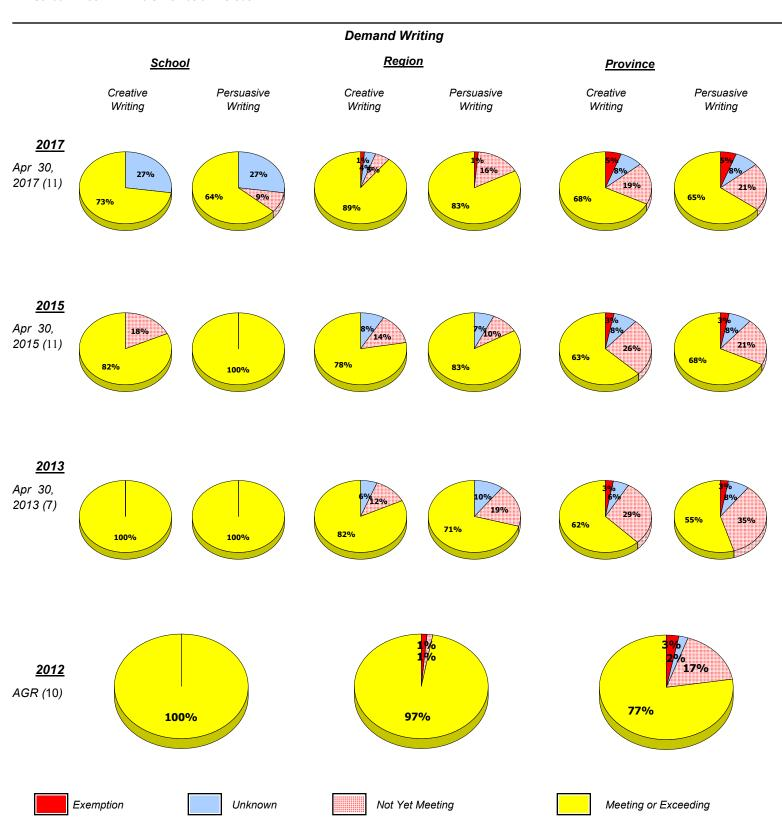
^{*} Mushuau Innu Natuashish School and Sheshatshiu Innu School are excluded from region and provincial results. Source: Division of Evaluation and Research, Department of Education and Early Childhood Development



(average scores)

District 803 - Private

School #: 453 Eric G. Lambert All-Grade



^{*} In some cases, Provincial Assessment numbers may exceed AGR numbers based on late enrolments. Pie chart is based on the number of students who wrote the Provincial Assessment.

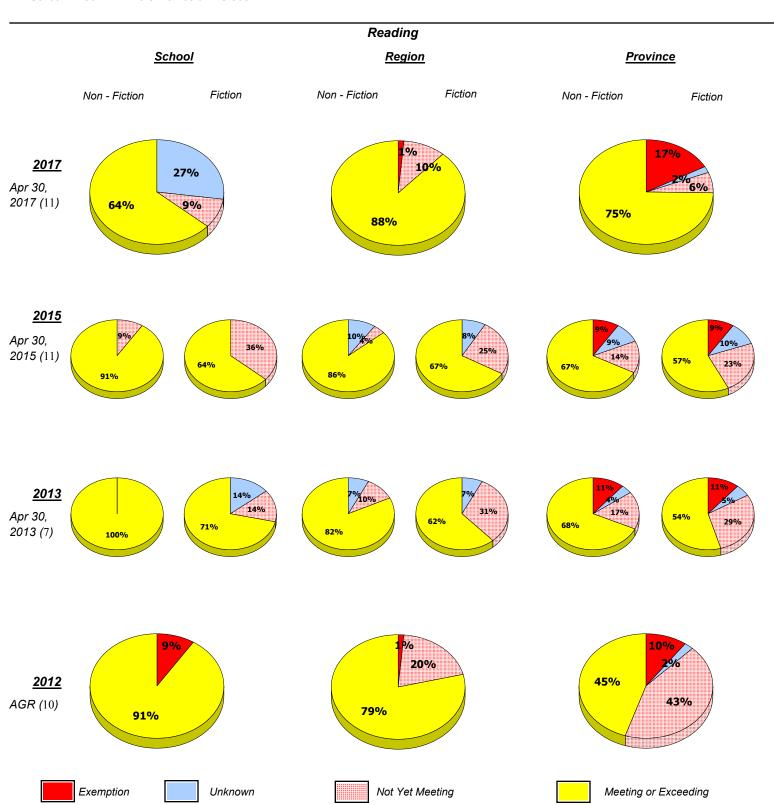
^{*} Mushuau Innu Natuashish School and Sheshatshiu Innu School are excluded from region and provincial results. Source: Division of Evaluation and Research, Department of Education and Early Childhood Development



(average scores)

District 803 - Private

School #: 453 Eric G. Lambert All-Grade



^{*} In some cases, Provincial Assessment numbers may exceed AGR numbers based on late enrolments. Pie chart is based on the number of students who wrote the Provincial Assessment.

^{*} Mushuau Innu Natuashish School and Sheshatshiu Innu School are excluded from region and provincial results. Source: Division of Evaluation and Research, Department of Education and Early Childhood Development

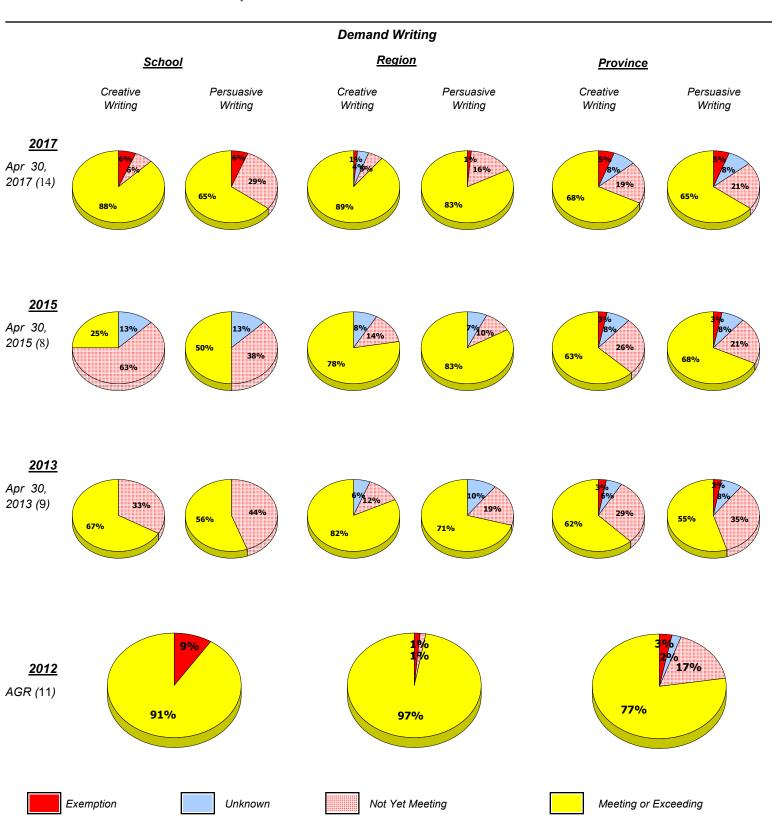


(average scores)

District 803 - Private

School #: 469

Immaculate Heart of Mary School



^{*} In some cases, Provincial Assessment numbers may exceed AGR numbers based on late enrolments. Pie chart is based on the number of students who wrote the Provincial Assessment.

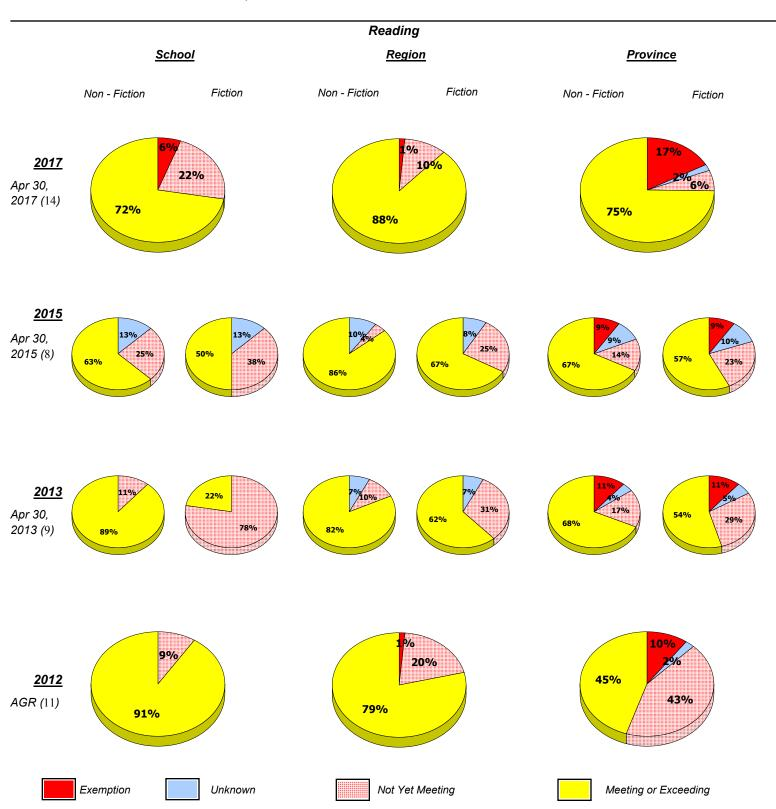
^{*} Mushuau Innu Natuashish School and Sheshatshiu Innu School are excluded from region and provincial results. Source: Division of Evaluation and Research, Department of Education and Early Childhood Development



(average scores)

District 803 - Private

School #: 469 Immaculate Heart of Mary School



^{*} In some cases, Provincial Assessment numbers may exceed AGR numbers based on late enrolments. Pie chart is based on the number of students who wrote the Provincial Assessment.

^{*} Mushuau Innu Natuashish School and Sheshatshiu Innu School are excluded from region and provincial results. Source: Division of Evaluation and Research, Department of Education and Early Childhood Development



(average scores)

District 804 - Native Federal

School #: 018

Sheshatshiu Innu School

Demand Writing Region **School Province** Creative Persuasive Creative Persuasive Creative Persuasive Writing Writing Writing Writing Writing Writing School data with 5 or fewer <u> 2017</u> students withheld for reasons of confidentiality. Apr 30, 2017 (39) 21% **2015** Apr 30, 2015 (28) 2013 Apr 30, 2013 (15) <u>2012</u> AGR (27) 77% 100% Exemption Not Yet Meeting Unknown Meeting or Exceeding

^{*} In some cases, Provincial Assessment numbers may exceed AGR numbers based on late enrolments. Pie chart is based on the number of students who wrote the Provincial Assessment.

^{*} Mushuau Innu Natuashish School and Sheshatshiu Innu School are excluded from region and provincial results. Source: Division of Evaluation and Research, Department of Education and Early Childhood Development

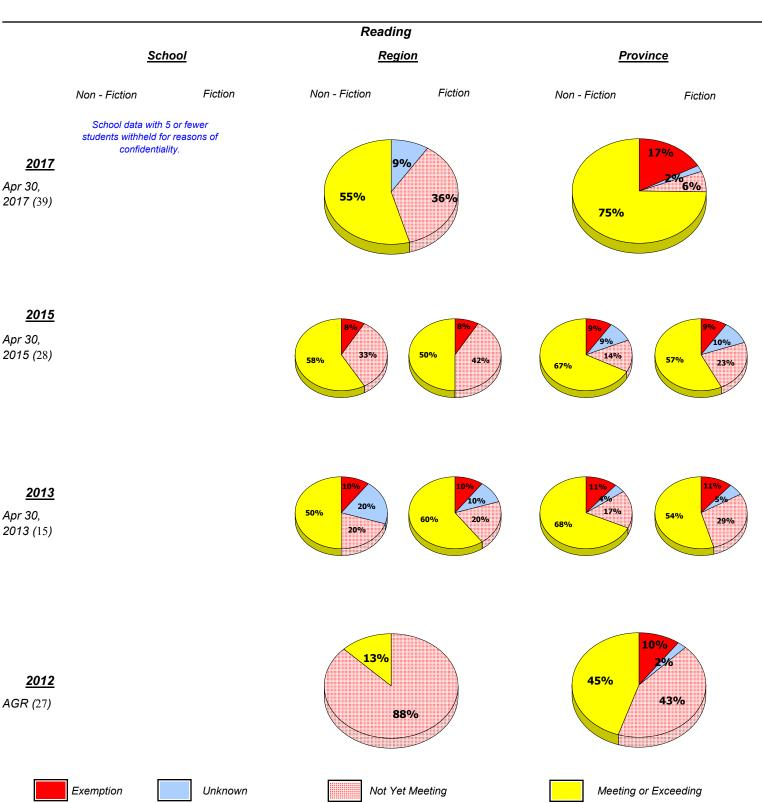


(average scores)

District 804 - Native Federal

School #: 018

Sheshatshiu Innu School



^{*} In some cases, Provincial Assessment numbers may exceed AGR numbers based on late enrolments. Pie chart is based on the number of students who wrote the Provincial Assessment.

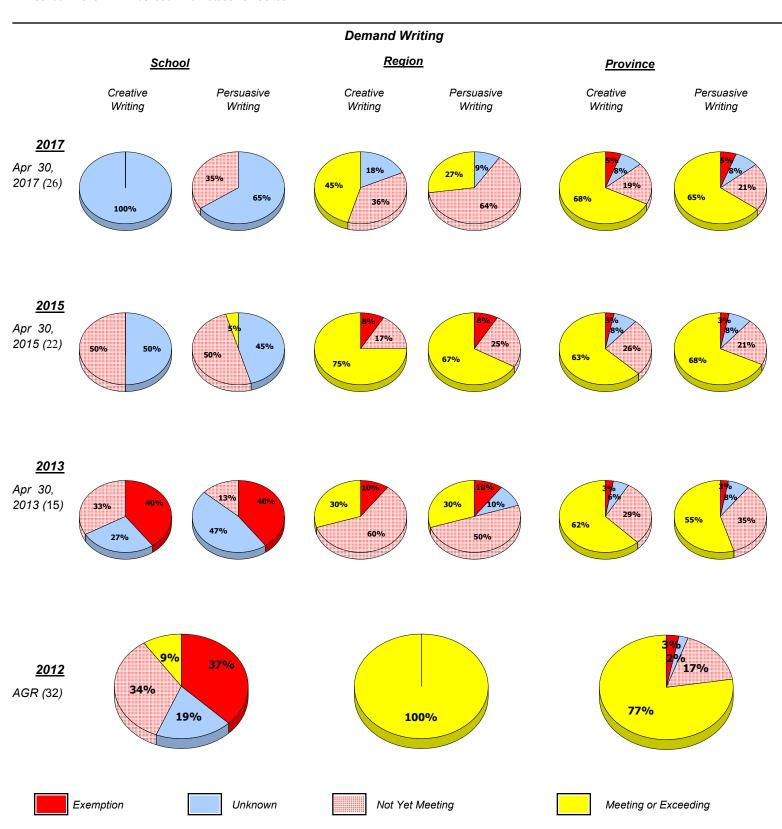
^{*} Mushuau Innu Natuashish School and Sheshatshiu Innu School are excluded from region and provincial results. Source: Division of Evaluation and Research, Department of Education and Early Childhood Development



(average scores)

District 804 - Native Federal

School #: 019 Mushuau Innu Natuashish School



^{*} In some cases, Provincial Assessment numbers may exceed AGR numbers based on late enrolments. Pie chart is based on the number of students who wrote the Provincial Assessment.

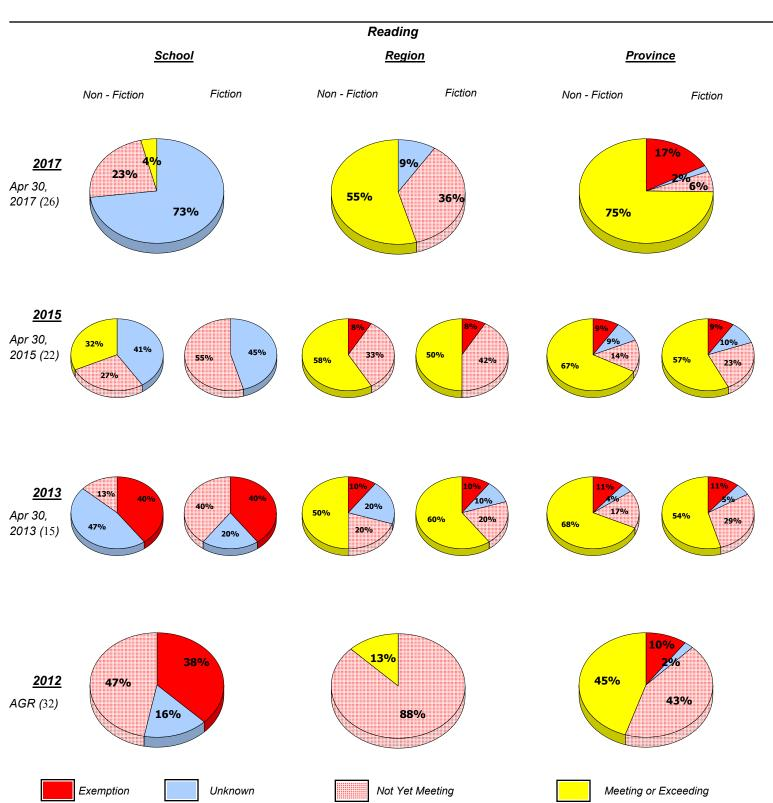
^{*} Mushuau Innu Natuashish School and Sheshatshiu Innu School are excluded from region and provincial results. Source: Division of Evaluation and Research, Department of Education and Early Childhood Development



(average scores)

District 804 - Native Federal

School #: 019 Mushuau Innu Natuashish School



^{*} In some cases, Provincial Assessment numbers may exceed AGR numbers based on late enrolments. Pie chart is based on the number of students who wrote the Provincial Assessment.

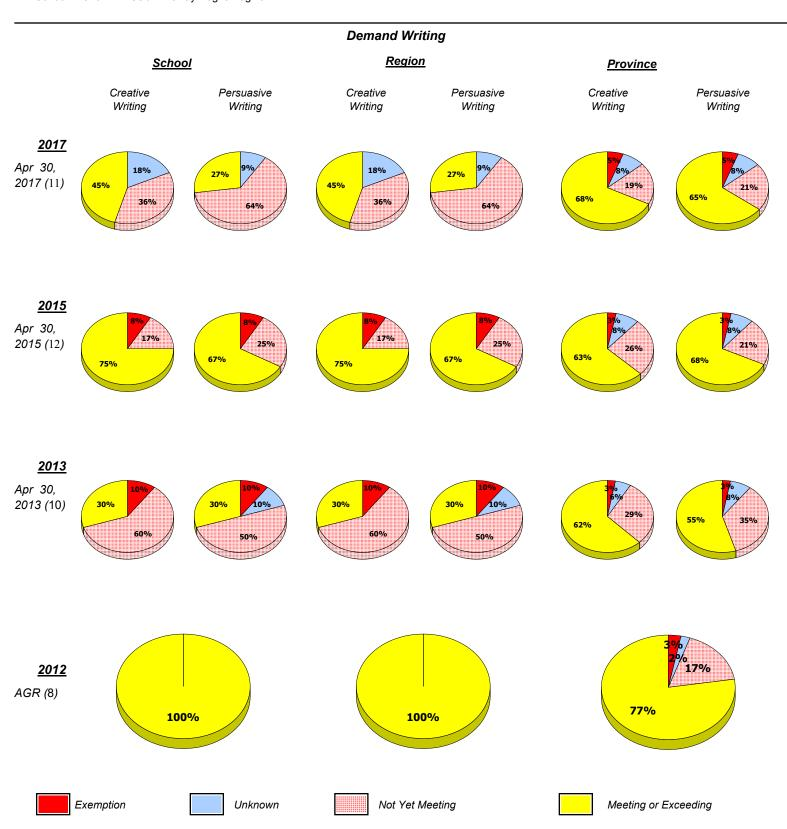
^{*} Mushuau Innu Natuashish School and Sheshatshiu Innu School are excluded from region and provincial results. Source: Division of Evaluation and Research, Department of Education and Early Childhood Development



(average scores)

District 804 - Native Federal

School #: 376 Se't Anneway Kegnamogwom



^{*} In some cases, Provincial Assessment numbers may exceed AGR numbers based on late enrolments. Pie chart is based on the number of students who wrote the Provincial Assessment.

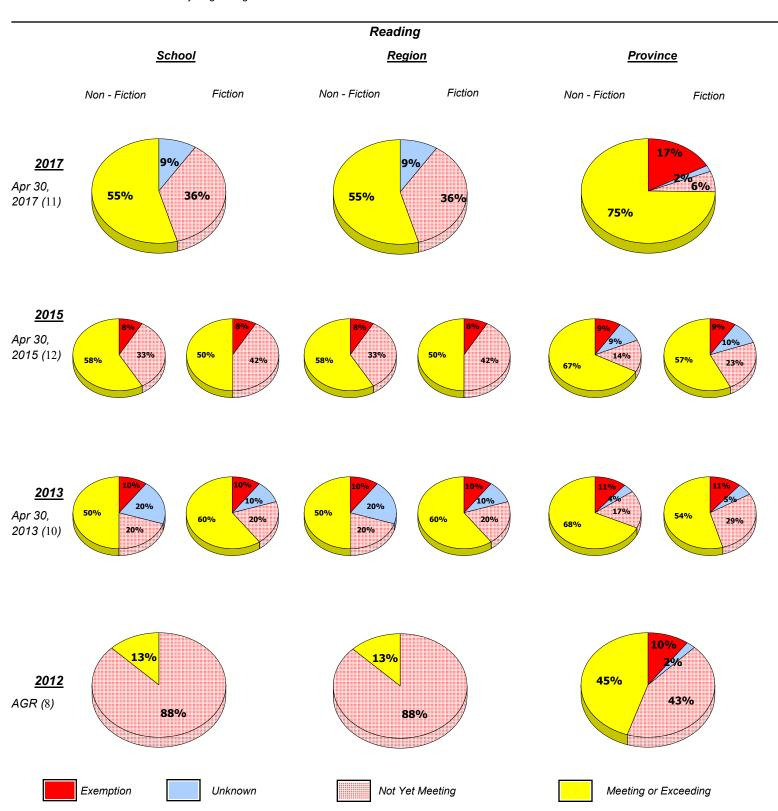
^{*} Mushuau Innu Natuashish School and Sheshatshiu Innu School are excluded from region and provincial results. Source: Division of Evaluation and Research, Department of Education and Early Childhood Development



(average scores)

District 804 - Native Federal

School #: 376 Se't Anneway Kegnamogwom



^{*} In some cases, Provincial Assessment numbers may exceed AGR numbers based on late enrolments. Pie chart is based on the number of students who wrote the Provincial Assessment.

^{*} Mushuau Innu Natuashish School and Sheshatshiu Innu School are excluded from region and provincial results. Source: Division of Evaluation and Research, Department of Education and Early Childhood Development