

#001 - St. Peter's School, Black Tickle

Grades: 2-4,6-12

Longitudinal Cohort of students Difference from Provincial Mean 2010 - 2013

Reading

School data with 5 or fewer students withheld for reasons of confidentiality.

Grade 3 2010

Prov Mean 76% Level 3 and above Grade 6 2013

Prov Mean 79% Level 3 and above

Demand Writing

School data with 5 or fewer students withheld for reasons of confidentiality.

Grade 3 2010 Prov Mean 74% Level 3 and above Grade 6 2013 Prov Mean 73% Level 3 and above



#002 - Henry Gordon Academy, Cartwright

Grades: K-12

Longitudinal Cohort of students Difference from Provincial Mean 2010 - 2013

Reading

School data with 5 or fewer students withheld for reasons of confidentiality.

Grade 3 2010

Prov Mean 76% Level 3 and above Grade 6 2013

Prov Mean 79% Level 3 and above

Demand Writing

School data with 5 or fewer students withheld for reasons of confidentiality.

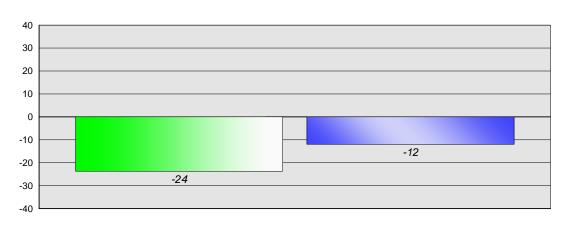
Grade 3 2010 Prov Mean 74% Level 3 and above Grade 6 2013 Prov Mean 73% Level 3 and above

#004 - Queen of Peace Middle School, Happy Valley-Goose Bay

Grades: 4-7

Longitudinal Cohort of students Difference from Provincial Mean 2010 - 2013

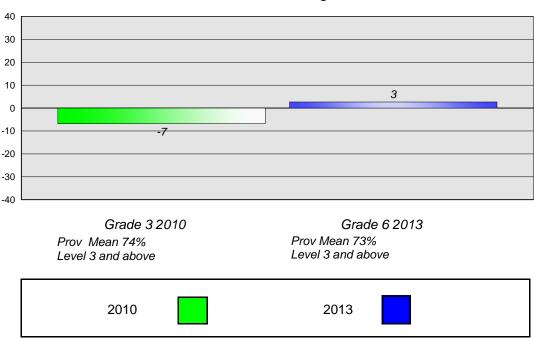
Reading



Grade 3 2010

Prov Mean 76% Level 3 and above Grade 6 2013 Prov Mean 79%

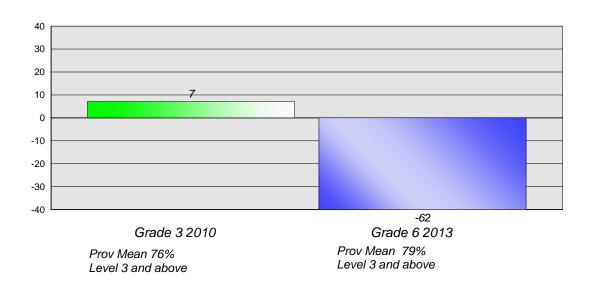
Level 3 and above

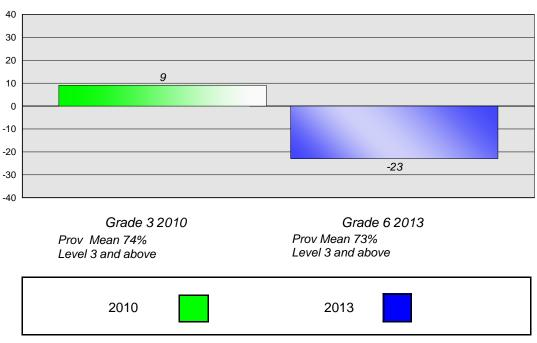


Grades: K-12

Longitudinal **Cohort of students** Difference from Provincial Mean 2010 - 2013

Reading

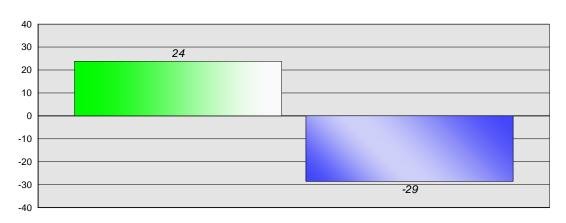




#014 - Jens Haven Memorial, Nain Grades: K-12

Longitudinal Cohort of students Difference from Provincial Mean 2010 - 2013

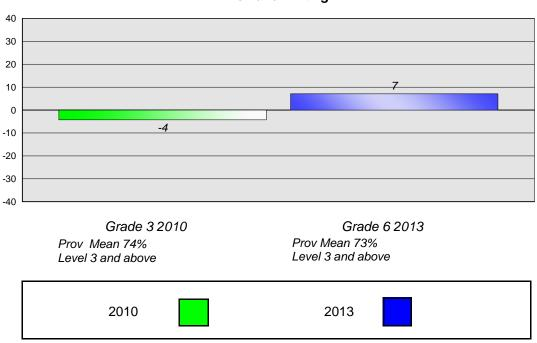
Reading



Grade 3 2010

Prov Mean 76% Level 3 and above Grade 6 2013 Prov Mean 79%

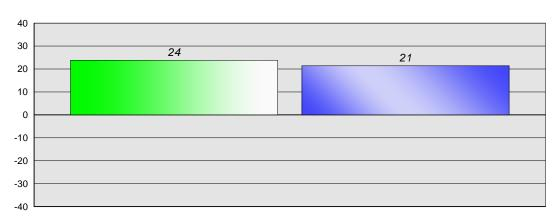
Level 3 and above



#015 - Lake Melville School, North West River

Longitudinal Cohort of students Difference from Provincial Mean 2010 - 2013

Reading

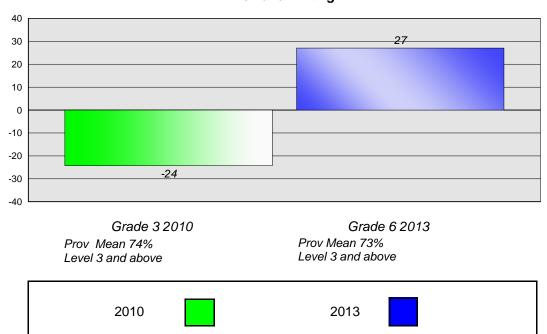


Grade 3 2010

Prov Mean 76% Level 3 and above Grade 6 2013

Grades: K-12

Prov Mean 79% Level 3 and above





#016 - B.L. Morrison, Postville

Grades: K-12

Longitudinal Cohort of students Difference from Provincial Mean 2010 - 2013

Reading

School data with 5 or fewer students withheld for reasons of confidentiality.

Grade 3 2010

Prov Mean 76% Level 3 and above Grade 6 2013

Prov Mean 79% Level 3 and above

Demand Writing

School data with 5 or fewer students withheld for reasons of confidentiality.

Grade 3 2010 Prov Mean 74% Level 3 and above Grade 6 2013 Prov Mean 73% Level 3 and above



#017 - Northern Lights Academy, Rigolet

Grades: K-12

Longitudinal Cohort of students Difference from Provincial Mean 2010 - 2013

Reading

School data with 5 or fewer students withheld for reasons of confidentiality.

Grade 3 2010

Prov Mean 76% Level 3 and above Grade 6 2013

Prov Mean 79% Level 3 and above

Demand Writing

School data with 5 or fewer students withheld for reasons of confidentiality.

Grade 3 2010
Prov Mean 74%
Level 3 and above

Grade 6 2013 Prov Mean 73% Level 3 and above

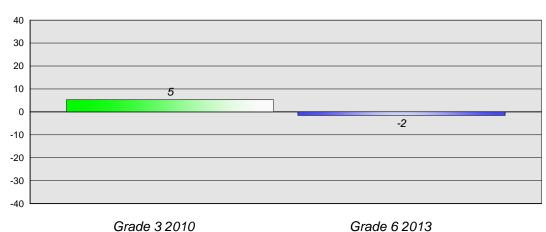
2010

#381 - J.R. Smallwood Middle School, Wabush

Longitudinal **Cohort of students** Difference from Provincial Mean 2010 - 2013

Grades: 4-7

Reading



Prov Mean 76%

Level 3 and above

Prov Mean 79% Level 3 and above

