

#213 - Lake Academy, Fortune

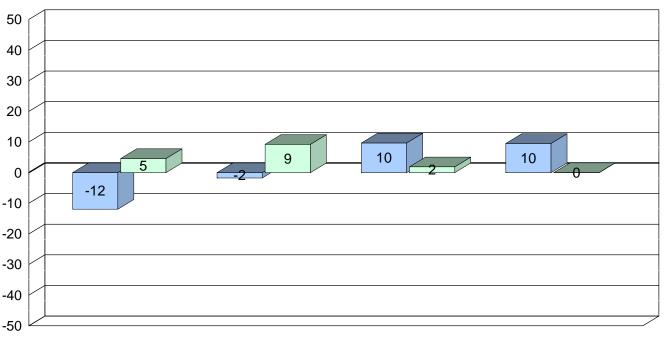
Grades: K-7

Total Grade 6 (2012) students: 39

Longitudinal Cohort of Students

Rubric Results - Percentage of Students Performing at Level 3 and Above

Number Operations







#218 - St. Joseph's Academy, Lamaline

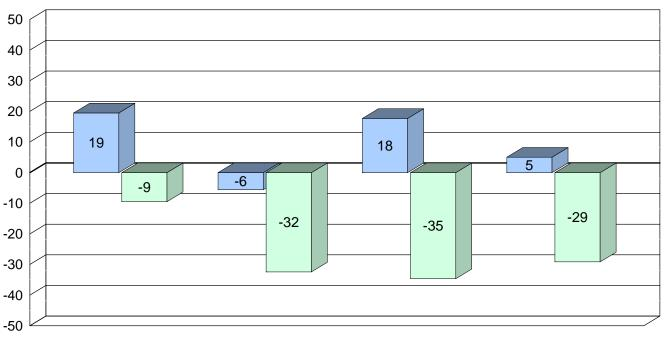
Grades: K-12

Total Grade 6 (2012) students: 8

Longitudinal Cohort of Students

Rubric Results - Percentage of Students Performing at Level 3 and Above

Number Operations



Reasoning Communication Connections and Problem Solving Representations



#220 - Sacred Heart Academy, Marystown

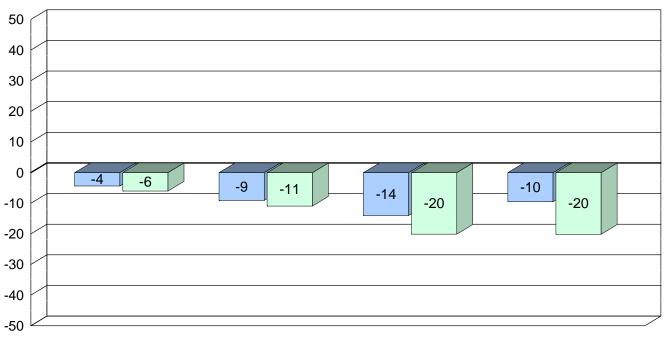
Grades: K-7

Total Grade 6 (2012) students: 43

Longitudinal Cohort of Students

Rubric Results - Percentage of Students Performing at Level 3 and Above

Number Operations



Reasoning Communication Connections and Problem Solving Representations



#223 - Christ the King School, Rushoon

Grades: K-12

Total Grade 6 (2012) students: 5

Longitudinal Cohort of Students

Rubric Results - Percentage of Students Performing at Level 3 and Above

Number Operations

School data with 5 or fewer students withheld for reasons of confidentiality.



#224 - Donald C. Jamieson Academy, Burin Bay Arm

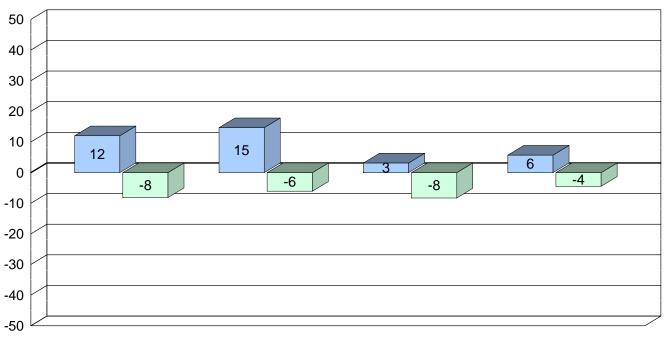
Grades: K-7

Total Grade 6 (2012) students: 37

Longitudinal Cohort of Students

Rubric Results - Percentage of Students Performing at Level 3 and Above

Number Operations



Reasoning Communication Connections and Problem Solving Representations



#226 - Fortune Bay Academy, St. Bernard's - Jacques Fontain

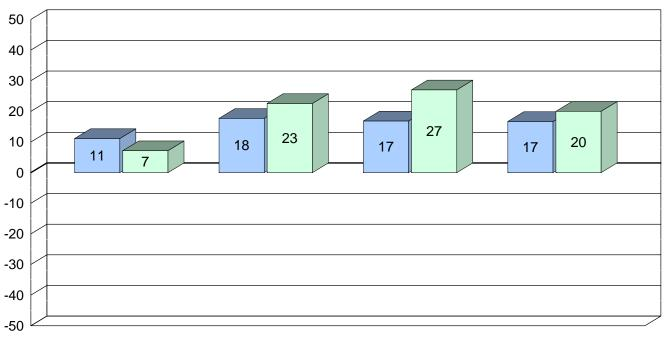
Grades: K-12

Total Grade 6 (2012) students: 15

Longitudinal Cohort of Students

Rubric Results - Percentage of Students Performing at Level 3 and Above

Number Operations



Reasoning Communication Connections and Problem Solving Representations



#228 - St. Lawrence Academy, St. Lawrence

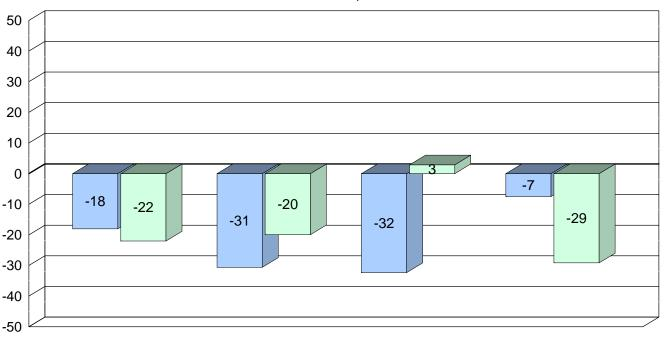
Grades: K-12

Total Grade 6 (2012) students: 8

Longitudinal Cohort of Students

Rubric Results - Percentage of Students Performing at Level 3 and Above

Number Operations



Reasoning Communication Connections and Problem Solving Representations



#229 - St. Joseph's All Grade, Terrenceville

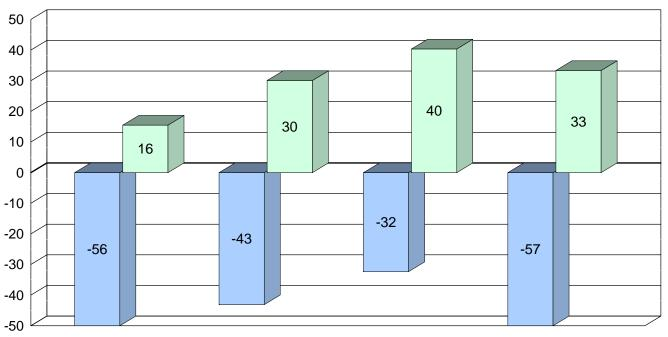
Grades: K-12

Total Grade 6 (2012) students: 8

Longitudinal Cohort of Students

Rubric Results - Percentage of Students Performing at Level 3 and Above

Number Operations



Reasoning Communication Connections and Problem Solving Representations



#232 - Matthew Elementary School, Bonavista

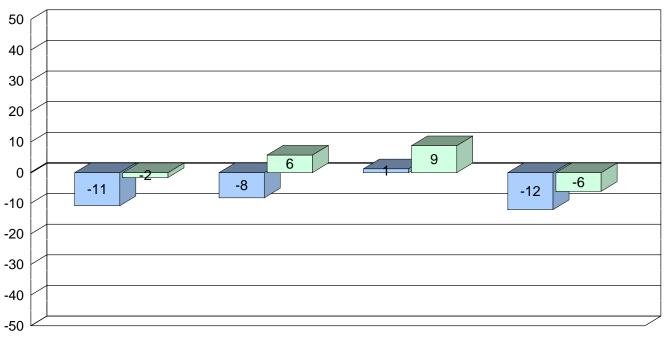
Grades: K-8

Total Grade 6 (2012) students: 38

Longitudinal Cohort of Students

Rubric Results - Percentage of Students Performing at Level 3 and Above

Number Operations



Reasoning Communication Connections and Problem Solving Representations



#234 - Catalina Elementary School, Catalina

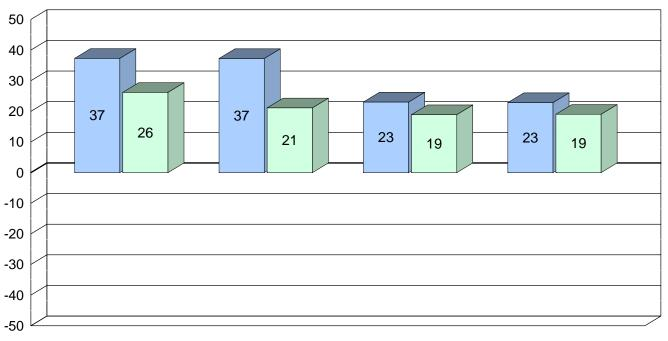
Grades: K-8

Total Grade 6 (2012) students: 14

Longitudinal Cohort of Students

Rubric Results - Percentage of Students Performing at Level 3 and Above

Number Operations



Reasoning Communication Connections and Problem Solving Representations



#237 - Anthony Paddon Elementary, Musgravetown

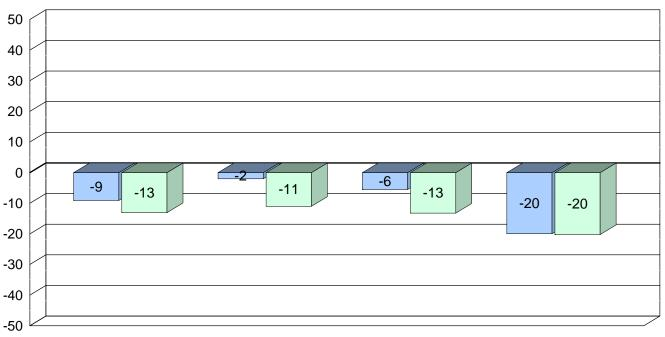
Grades: K-6

Total Grade 6 (2012) students: 28

Longitudinal Cohort of Students

Rubric Results - Percentage of Students Performing at Level 3 and Above

Number Operations



Reasoning Communication Connections and Problem Solving Representations



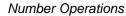
#240 - Bishop White School, Port Rexton

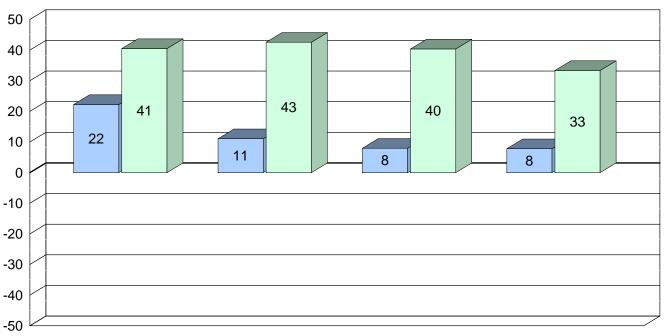
Grades: K-12

Total Grade 6 (2012) students: 9

Longitudinal Cohort of Students

Rubric Results - Percentage of Students Performing at Level 3 and Above









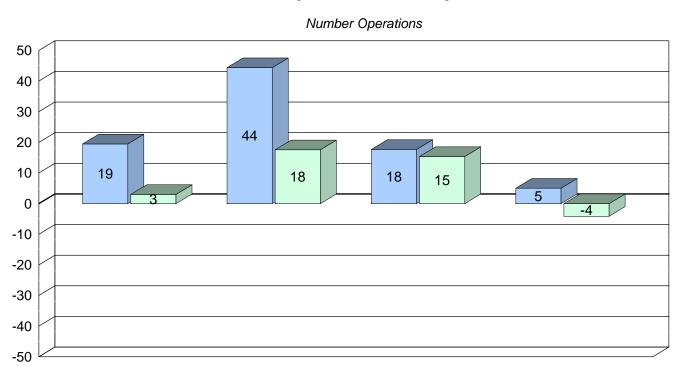
#242 - Random Island Academy, Hickman's Harbour

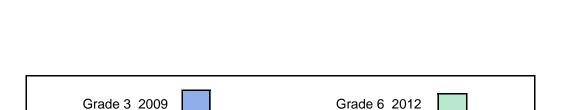
Grades: K-12

Total Grade 6 (2012) students: 8

Longitudinal Cohort of Students

Rubric Results - Percentage of Students Performing at Level 3 and Above





Communication

Connections and

Representations

Problem Solving

Reasoning



#243 - Riverside Elementary, Shoal Harbour

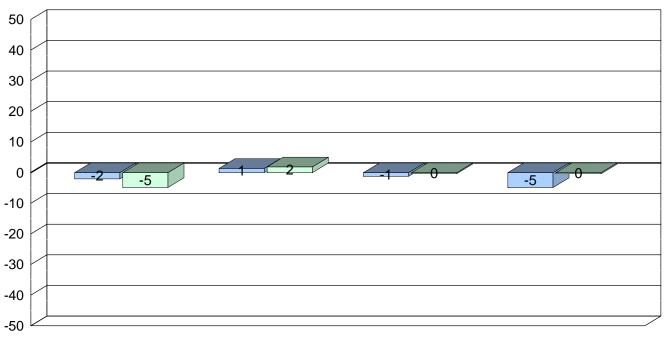
Grades: K-6

Total Grade 6 (2012) students: 86

Longitudinal Cohort of Students

Rubric Results - Percentage of Students Performing at Level 3 and Above

Number Operations



Reasoning Communication Connections and Problem Solving Representations



#246 - Swift Current Academy, Swift Current

Grades: K-12

Total Grade 6 (2012) students: 5

Longitudinal Cohort of Students

Rubric Results - Percentage of Students Performing at Level 3 and Above

Number Operations

School data with 5 or fewer students withheld for reasons of confidentiality.



#248 - Amalgamated Academy, Bay Roberts

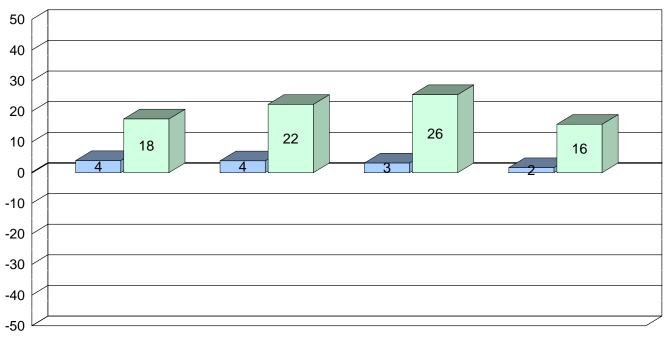
Grades: 4-9

Total Grade 6 (2012) students: 74

Longitudinal Cohort of Students

Rubric Results - Percentage of Students Performing at Level 3 and Above

Number Operations







#258 - Holy Family Elementary, Chapel Arm

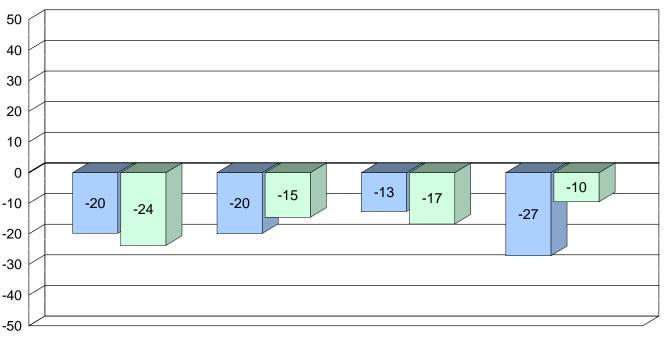
Grades: K-6

Total Grade 6 (2012) students: 14

Longitudinal Cohort of Students

Rubric Results - Percentage of Students Performing at Level 3 and Above

Number Operations



Reasoning Communication Connections and Problem Solving Representations



#260 - Immaculate Conception Elementary, Colliers

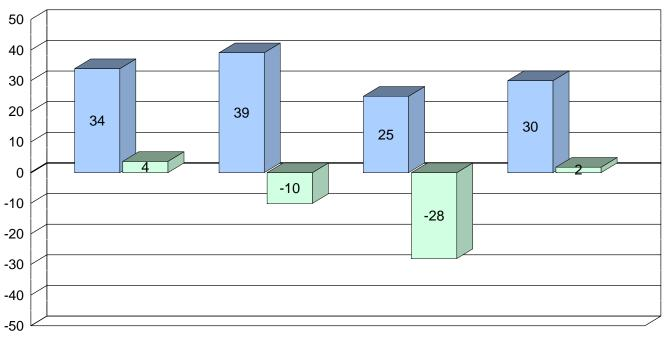
Grades: K-6

Total Grade 6 (2012) students: 19

Longitudinal Cohort of Students

Rubric Results - Percentage of Students Performing at Level 3 and Above

Number Operations



Reasoning Communication Connections and Problem Solving Representations



#262 - Woodland Elementary, Dildo

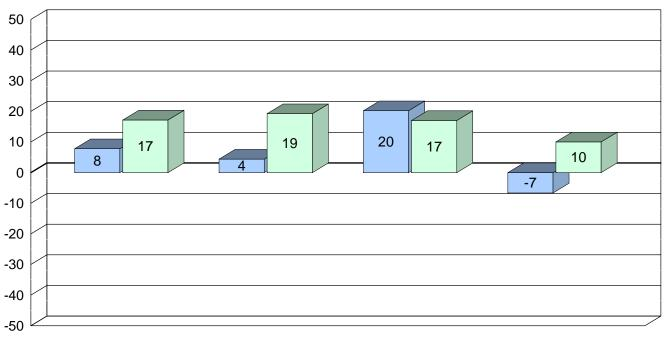
Grades: K-6

Total Grade 6 (2012) students: 30

Longitudinal Cohort of Students

Rubric Results - Percentage of Students Performing at Level 3 and Above

Number Operations



Reasoning Communication Connections and Problem Solving Representations

Grade 3 2009 Grade 6 2012

115



#265 - Acreman Elementary, Green's Harbour

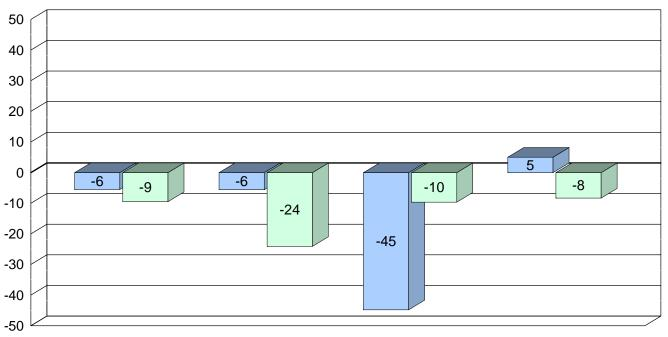
Grades: K-6

Total Grade 6 (2012) students: 12

Longitudinal Cohort of Students

Rubric Results - Percentage of Students Performing at Level 3 and Above

Number Operations







#269 - St. Francis School, Harbour Grace

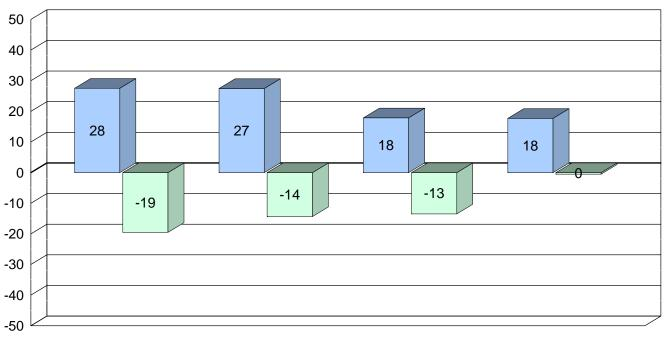
Grades: 6-9

Total Grade 6 (2012) students: 65

Longitudinal Cohort of Students

Rubric Results - Percentage of Students Performing at Level 3 and Above

Number Operations



Reasoning Communication Connections and Problem Solving Representations



#272 - Holy Cross Elementary, Holyrood

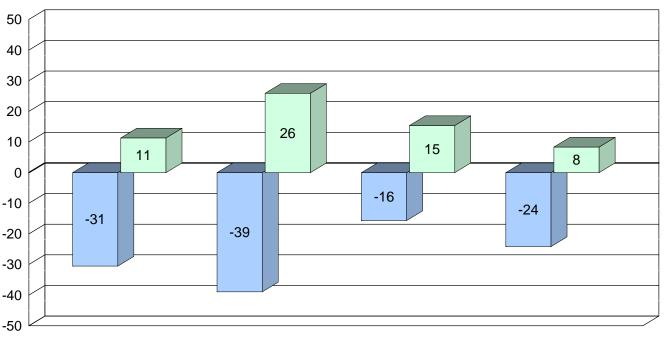
Grades: K-6

Total Grade 6 (2012) students: 24

Longitudinal Cohort of Students

Rubric Results - Percentage of Students Performing at Level 3 and Above

Number Operations



Reasoning Communication Connections and Problem Solving Representations



#274 - St. Catherine's Academy, Mount Carmel

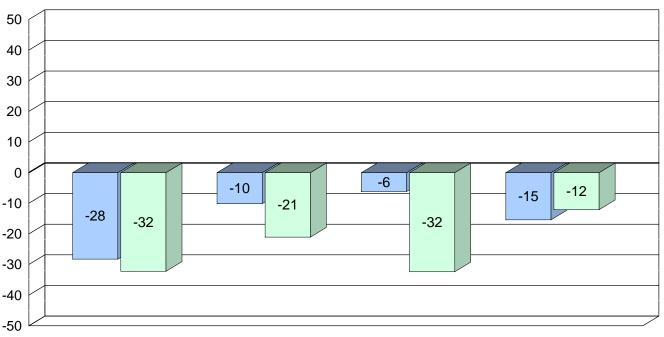
Grades: K-12

Total Grade 6 (2012) students: 11

Longitudinal Cohort of Students

Rubric Results - Percentage of Students Performing at Level 3 and Above

Number Operations



Reasoning Communication Connections and Problem Solving Representations



#278 - All Hallows Elementary, North River

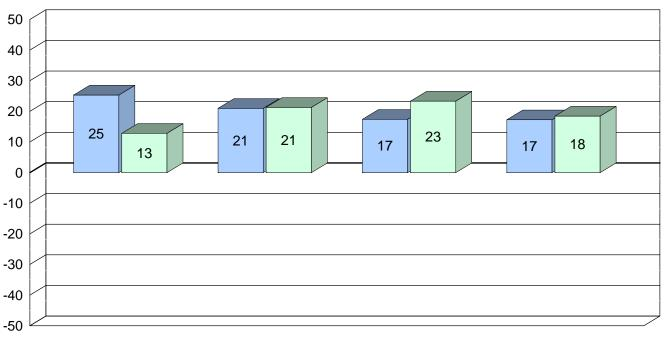
Grades: K-6

Total Grade 6 (2012) students: 47

Longitudinal Cohort of Students

Rubric Results - Percentage of Students Performing at Level 3 and Above

Number Operations



Reasoning Communication Connections and Problem Solving Representations



#285 - Holy Redeemer Elementary, Spaniard's Bay

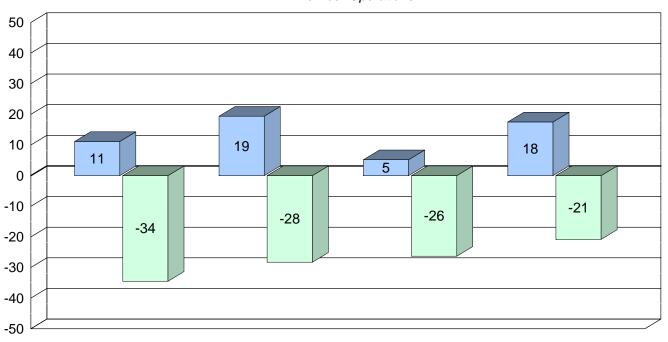
Grades: K-9

Total Grade 6 (2012) students: 24

Longitudinal Cohort of Students

Rubric Results - Percentage of Students Performing at Level 3 and Above

Number Operations



Reasoning Communication Connections and Problem Solving Representations



#286 - Fatima Academy, St. Bride's

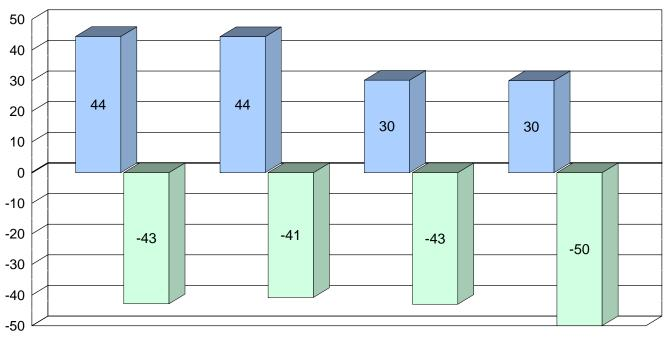
Grades: K-12

Total Grade 6 (2012) students: 6

Longitudinal **Cohort of Students**

Rubric Results - Percentage of Students Performing at Level 3 and Above

Number Operations



Connections and Communication Problem Solving Reasoning Representations



#287 - Dunne Memorial Academy, St. Mary's

Grades: K-12

Total Grade 6 (2012) students: 5

Longitudinal Cohort of Students

Rubric Results - Percentage of Students Performing at Level 3 and Above

Number Operations

School data with 5 or fewer students withheld for reasons of confidentiality.



#289 - St. Peter's Elementary, Upper Island Cove

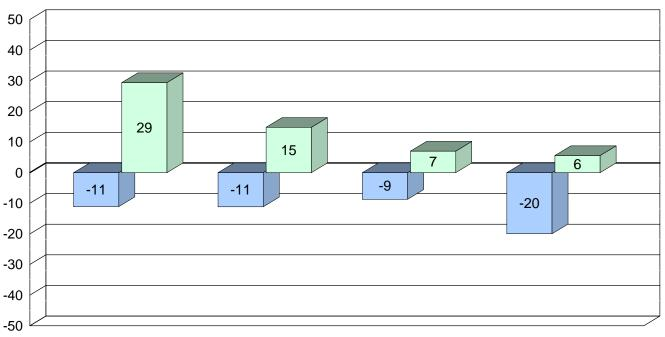
Grades: K-9

Total Grade 6 (2012) students: 18

Longitudinal Cohort of Students

Rubric Results - Percentage of Students Performing at Level 3 and Above

Number Operations



Reasoning Communication Connections and Problem Solving Representations



#291 - Perlwin Elementary, Winterton

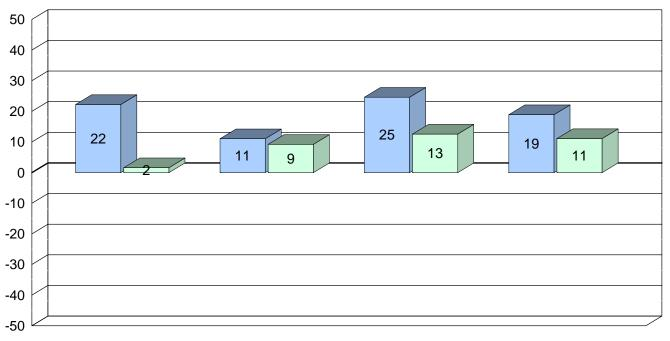
Grades: K-6

Total Grade 6 (2012) students: 18

Longitudinal **Cohort of Students**

Rubric Results - Percentage of Students Performing at Level 3 and Above

Number Operations



Connections and Communication Problem Solving Reasoning Representations



#294 - St. Augustine's Elementary, Bell Island

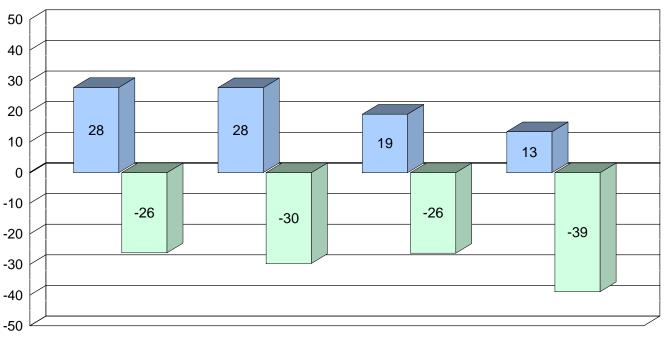
Grades: K-6

Total Grade 6 (2012) students: 18

Longitudinal Cohort of Students

Rubric Results - Percentage of Students Performing at Level 3 and Above

Number Operations



Reasoning Communication Connections and Problem Solving Representations



#303 - St. Edward's Elementary, Conception Bay South (Kellig

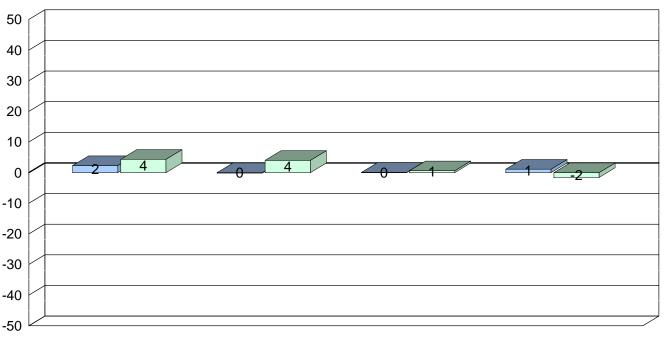
Grades: K-6

Total Grade 6 (2012) students: 83

Longitudinal Cohort of Students

Rubric Results - Percentage of Students Performing at Level 3 and Above

Number Operations



Reasoning Communication Connections and Problem Solving Representations



#305 - Villanova Junior High, Conception Bay South (Manuels)

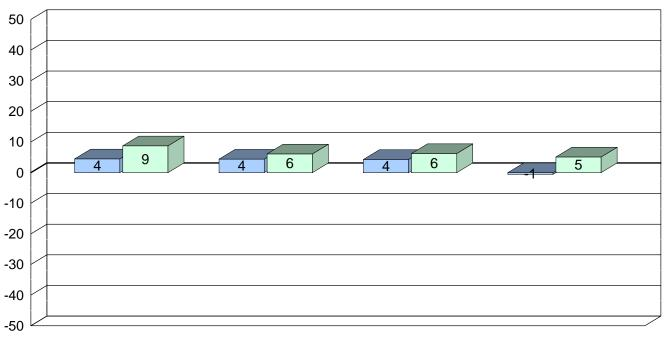
Grades: 5-8

Total Grade 6 (2012) students: 85

Longitudinal Cohort of Students

Rubric Results - Percentage of Students Performing at Level 3 and Above

Number Operations



Reasoning Communication Connections and Problem Solving Representations



#306 - St. George's Elementary, Conception Bay South (Manue

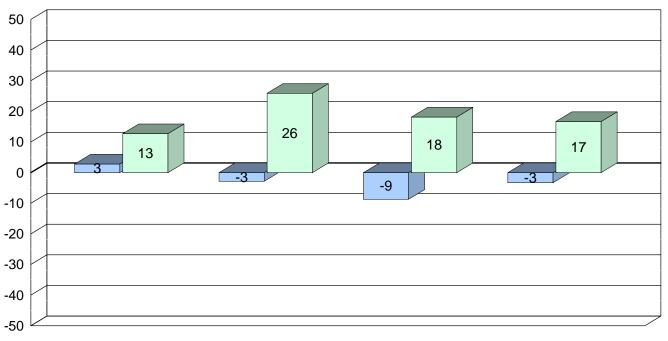
Grades: K-6

Total Grade 6 (2012) students: 36

Longitudinal Cohort of Students

Rubric Results - Percentage of Students Performing at Level 3 and Above

Number Operations



Reasoning Communication Connections and Problem Solving Representations



#308 - Mary Queen of the World Elementary, Mount Pearl

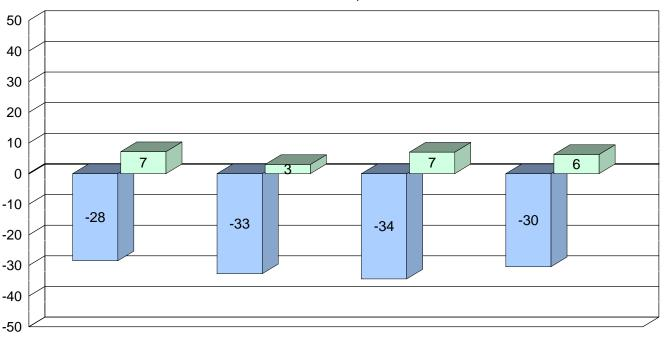
Grades: K-6

Total Grade 6 (2012) students: 48

Longitudinal Cohort of Students

Rubric Results - Percentage of Students Performing at Level 3 and Above

Number Operations



Reasoning Communication Connections and Problem Solving Representations



#310 - Mount Pearl Intermediate, Mount Pearl

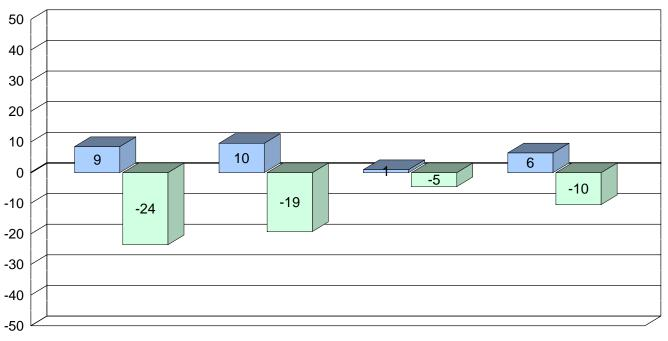
Grades: 5-9

Total Grade 6 (2012) students: 89

Longitudinal Cohort of Students

Rubric Results - Percentage of Students Performing at Level 3 and Above

Number Operations



Reasoning Communication Connections and Problem Solving Representations



#312 - Newtown Elementary, Mount Pearl

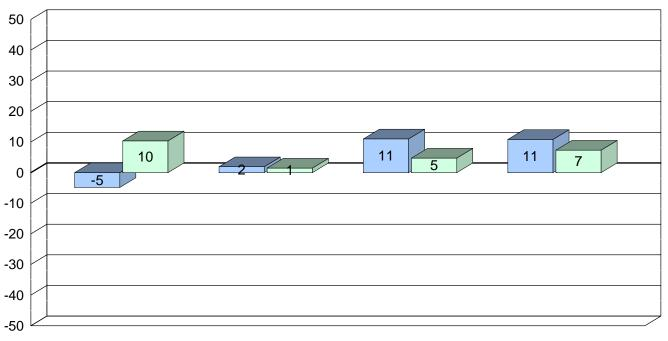
Grades: K-6

Total Grade 6 (2012) students: 73

Longitudinal Cohort of Students

Rubric Results - Percentage of Students Performing at Level 3 and Above

Number Operations



Reasoning Communication Connections and Problem Solving Representations



#316 - St. Peter's Elementary, Mount Pearl

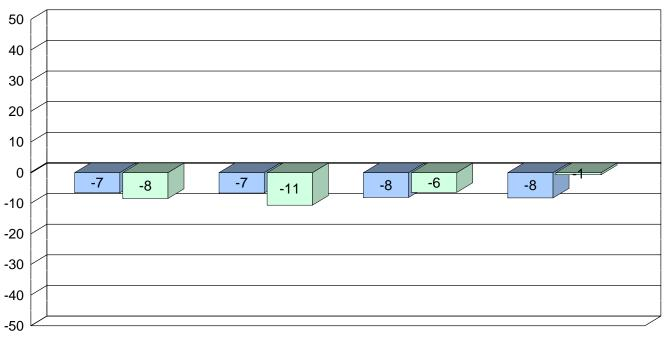
Grades: K-6

Total Grade 6 (2012) students: 47

Longitudinal Cohort of Students

Rubric Results - Percentage of Students Performing at Level 3 and Above

Number Operations



Reasoning Communication Connections and Problem Solving Representations



#317 - St. Francis of Assisi Elementary, Logy Bay/Middle Cove/

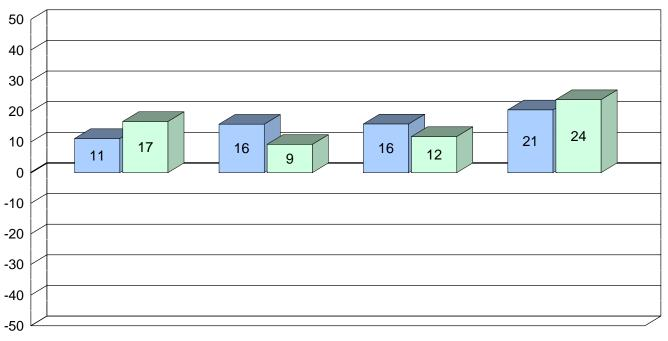
Grades: K-6

Total Grade 6 (2012) students: 21

Longitudinal Cohort of Students

Rubric Results - Percentage of Students Performing at Level 3 and Above

Number Operations



Reasoning Communication Connections and Problem Solving Representations



#318 - Holy Family Elementary, Paradise

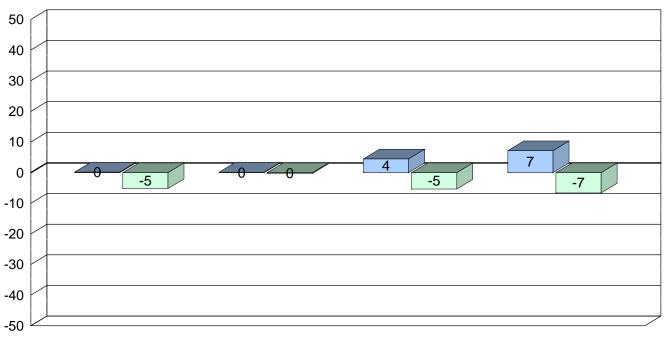
Grades: K-6

Total Grade 6 (2012) students: 70

Longitudinal Cohort of Students

Rubric Results - Percentage of Students Performing at Level 3 and Above

Number Operations



Reasoning Communication Connections and Problem Solving Representations



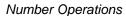
#320 - Beachy Cove Elementary, Portugal Cove - St. Philip's

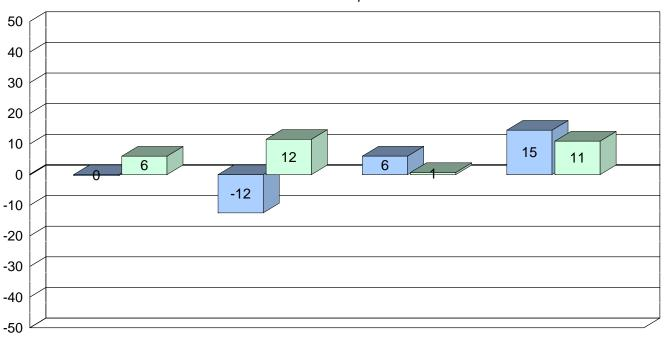
Grades: K-6

Total Grade 6 (2012) students: 58

Longitudinal Cohort of Students

Rubric Results - Percentage of Students Performing at Level 3 and Above





Reasoning Communication Connections and Problem Solving Representations



#325 - Bishop Abraham Elementary, St. John's

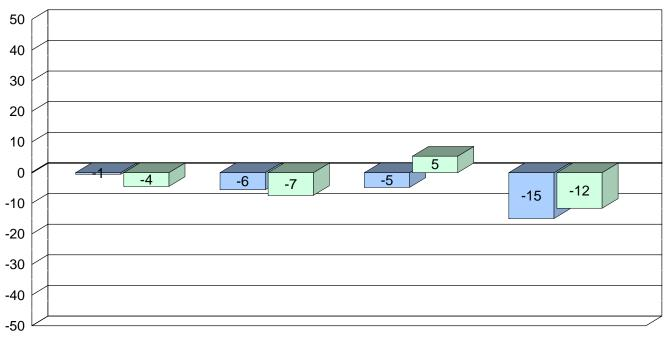
Grades: K-6

Total Grade 6 (2012) students: 20


Longitudinal Cohort of Students

Rubric Results - Percentage of Students Performing at Level 3 and Above

Number Operations









#326 - Bishop Feild Elementary, St. John's

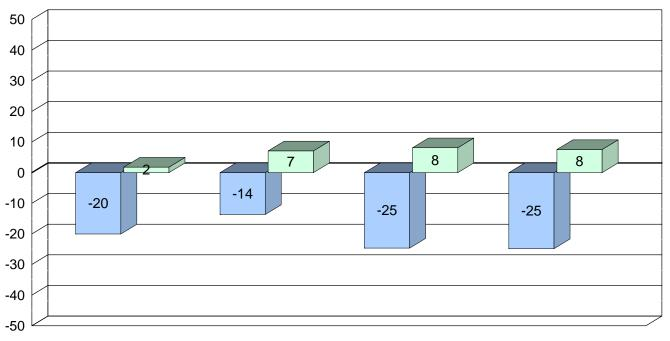
Grades: K-6

Total Grade 6 (2012) students: 31

Longitudinal Cohort of Students

Rubric Results - Percentage of Students Performing at Level 3 and Above

Number Operations









#331 - Cowan Heights Elementary, St. John's

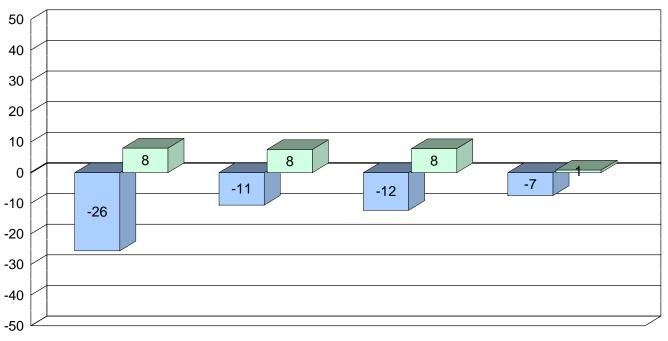
Grades: K-7

Total Grade 6 (2012) students: 40

Longitudinal Cohort of Students

Rubric Results - Percentage of Students Performing at Level 3 and Above

Number Operations



Reasoning Communication Connections and Problem Solving Representations



#334 - Larkhall Academy, St. John's

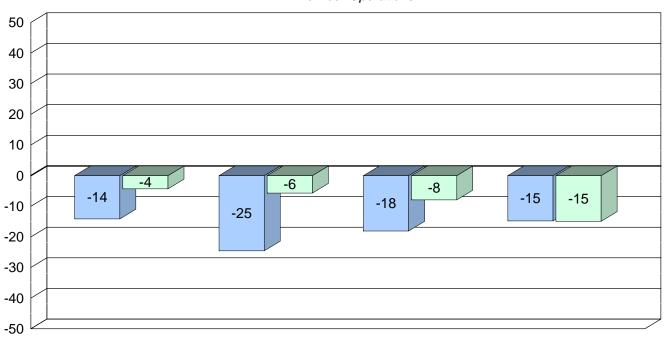
Grades: K-6

Total Grade 6 (2012) students: 29

Longitudinal Cohort of Students

Rubric Results - Percentage of Students Performing at Level 3 and Above

Number Operations



Reasoning Communication Connections and Problem Solving Representations



#337 - Goulds Elementary, St. John's (Goulds)

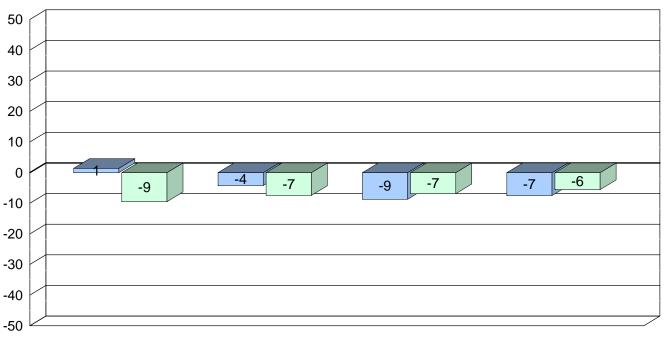
Grades: K-6

Total Grade 6 (2012) students: 72

Longitudinal Cohort of Students

Rubric Results - Percentage of Students Performing at Level 3 and Above

Number Operations







#339 - Holy Cross Elementary, St. John's

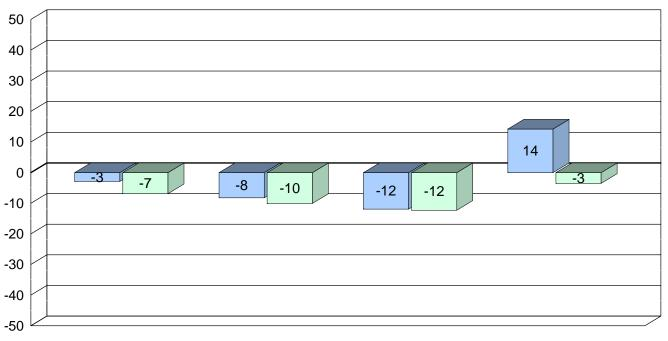
Grades: K-6

Total Grade 6 (2012) students: 19

Longitudinal Cohort of Students

Rubric Results - Percentage of Students Performing at Level 3 and Above

Number Operations



Reasoning Communication Connections and Problem Solving Representations



#342 - MacDonald Drive Elementary, St. John's

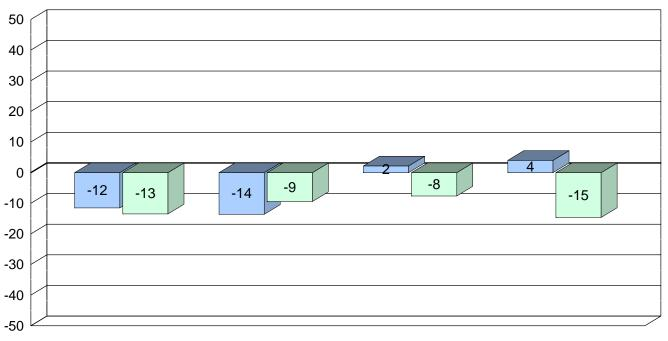
Grades: K-6

Total Grade 6 (2012) students: 50

Longitudinal Cohort of Students

Rubric Results - Percentage of Students Performing at Level 3 and Above

Number Operations



Reasoning Communication Connections and Problem Solving Representations



#345 - Mary Queen of Peace Elementary, St. John's

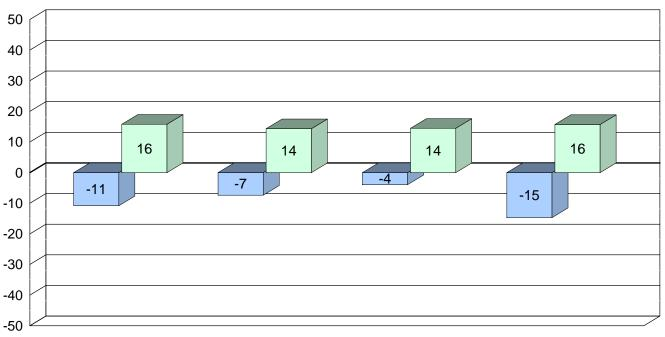
Grades: K-6

Total Grade 6 (2012) students: 85

Longitudinal Cohort of Students

Rubric Results - Percentage of Students Performing at Level 3 and Above

Number Operations



Reasoning Communication Connections and Problem Solving Representations



#348 - Roncalli Elementary, St. John's

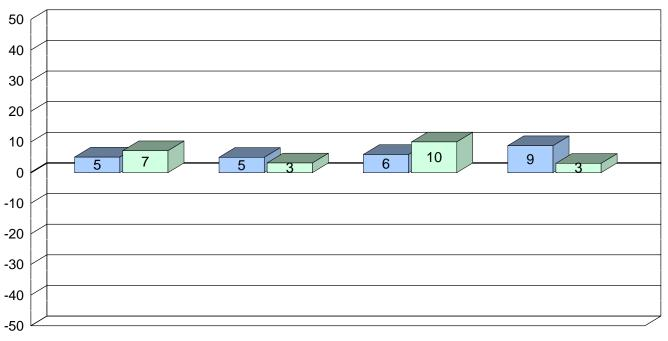
Grades: K-6

Total Grade 6 (2012) students: 33

Longitudinal Cohort of Students

Rubric Results - Percentage of Students Performing at Level 3 and Above

Number Operations



Reasoning Communication Connections and Problem Solving Representations



#349 - St. Andrew's Elementary, St. John's

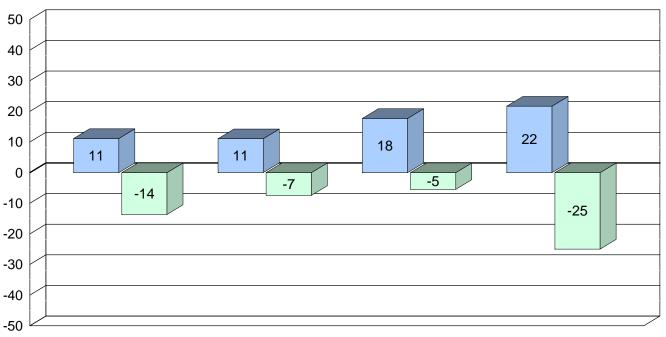
Grades: K-6

Total Grade 6 (2012) students: 24

Longitudinal Cohort of Students

Rubric Results - Percentage of Students Performing at Level 3 and Above

Number Operations



Reasoning Communication Connections and Problem Solving Representations



#350 - St. John Bosco School, St. John's

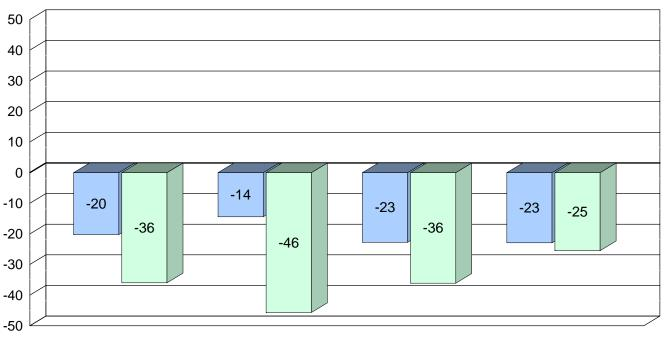
Grades: K-9

Total Grade 6 (2012) students: 17

Longitudinal Cohort of Students

Rubric Results - Percentage of Students Performing at Level 3 and Above

Number Operations



Reasoning Communication Connections and Problem Solving Representations



#355 - St. Mary's Elementary, St. John's

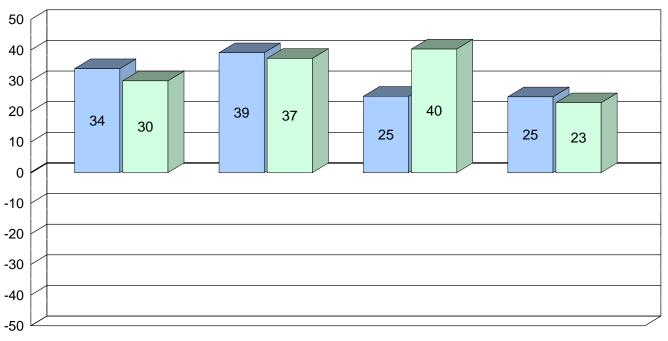
Grades: K-6

Total Grade 6 (2012) students: 19

Longitudinal Cohort of Students

Rubric Results - Percentage of Students Performing at Level 3 and Above

Number Operations



Reasoning Communication Connections and Problem Solving Representations



#356 - St. Matthews Elementary, St. John's

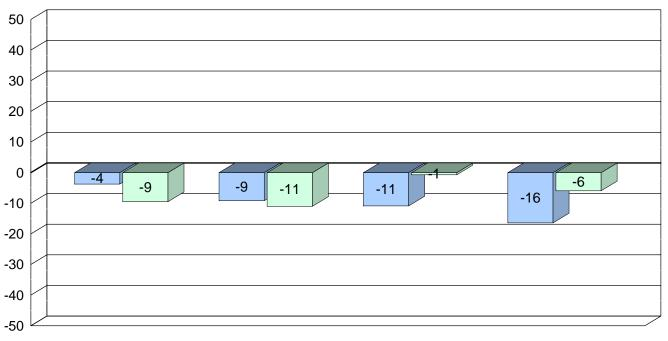
Grades: K-7

Total Grade 6 (2012) students: 56

Longitudinal Cohort of Students

Rubric Results - Percentage of Students Performing at Level 3 and Above

Number Operations



Reasoning Communication Connections and Problem Solving Representations



#360 - Rennie's River Elementary School, St. John's

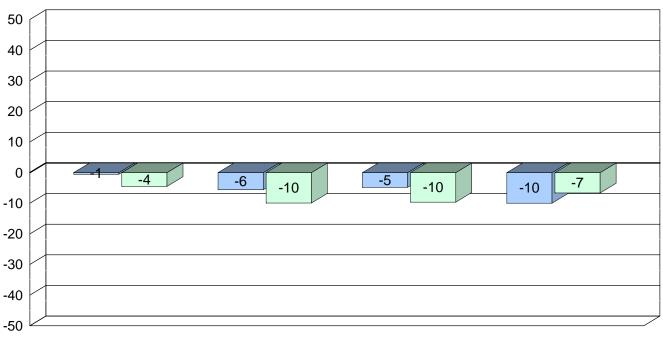
Grades: K-6

Total Grade 6 (2012) students: 40

Longitudinal Cohort of Students

Rubric Results - Percentage of Students Performing at Level 3 and Above

Number Operations







#362 - St. Teresa's School/Ecole Ste-Thérèse, St. John's

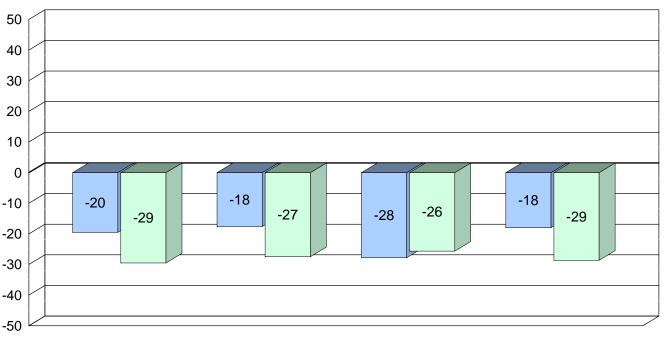
Grades: K-6

Total Grade 6 (2012) students: 50

Longitudinal Cohort of Students

Rubric Results - Percentage of Students Performing at Level 3 and Above

Number Operations



Reasoning Communication Connections and Problem Solving Representations



#363 - Vanier Elementary, St. John's

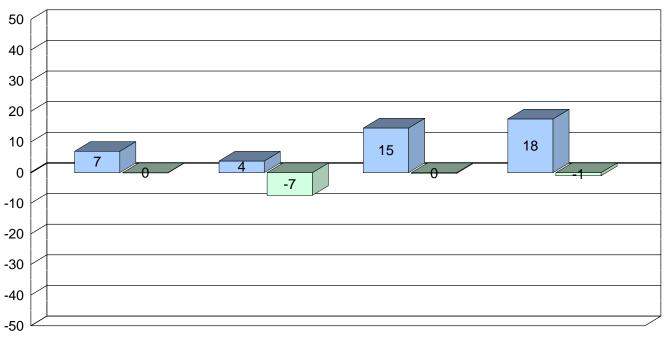
Grades: K-6

Total Grade 6 (2012) students: 32

Longitudinal Cohort of Students

Rubric Results - Percentage of Students Performing at Level 3 and Above

Number Operations



Reasoning Communication Connections and Problem Solving Representations



#364 - Virginia Park Elementary, St. John's

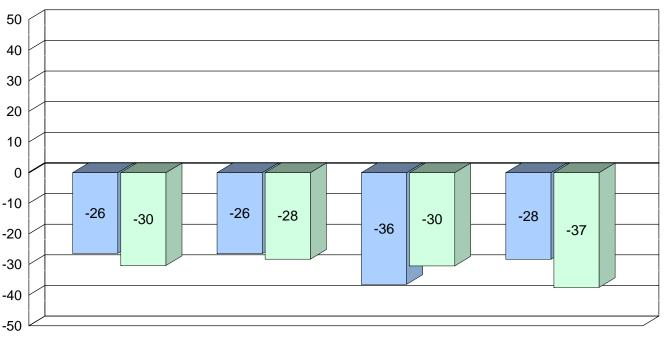
Grades: K-6

Total Grade 6 (2012) students: 24

Longitudinal Cohort of Students

Rubric Results - Percentage of Students Performing at Level 3 and Above

Number Operations



Reasoning Communication Connections and Problem Solving Representations



#367 - Holy Trinity Elementary, Torbay

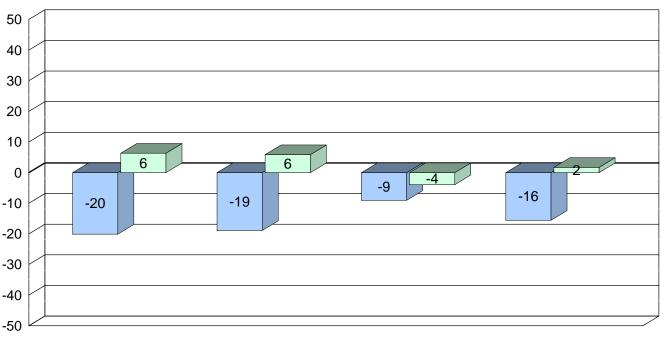
Grades: K-6

Total Grade 6 (2012) students: 79

Longitudinal Cohort of Students

Rubric Results - Percentage of Students Performing at Level 3 and Above

Number Operations



Reasoning Communication Connections and Problem Solving Representations



#370 - Stella Maris Academy, Trepassey

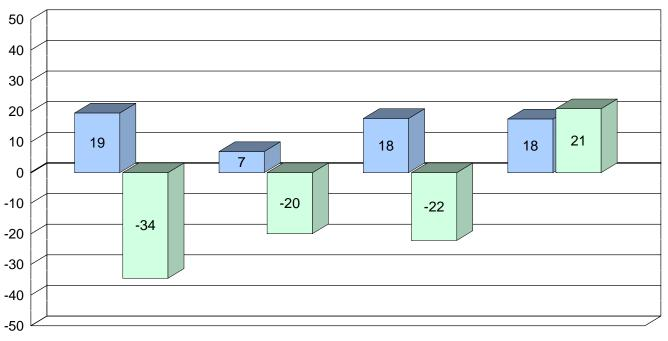
Grades: K-6,8-12

Total Grade 6 (2012) students: 8

Longitudinal Cohort of Students

Rubric Results - Percentage of Students Performing at Level 3 and Above

Number Operations



Reasoning Communication Connections and Problem Solving Representations



#371 - Upper Gullies Elementary, Conception Bay South (Uppe

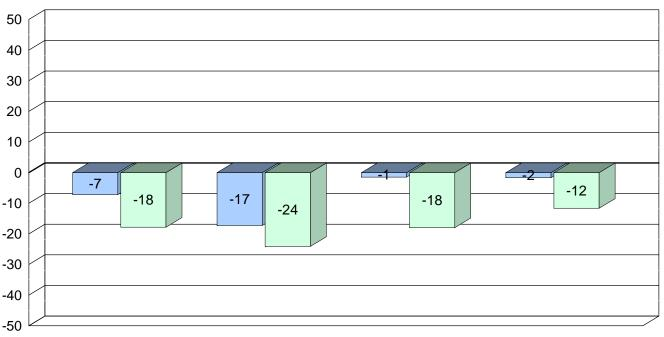
Grades: K-6

Total Grade 6 (2012) students: 60

Longitudinal Cohort of Students

Rubric Results - Percentage of Students Performing at Level 3 and Above

Number Operations



Reasoning Communication Connections and Problem Solving Representations



#372 - St. Bernard's Elementary, Witless Bay

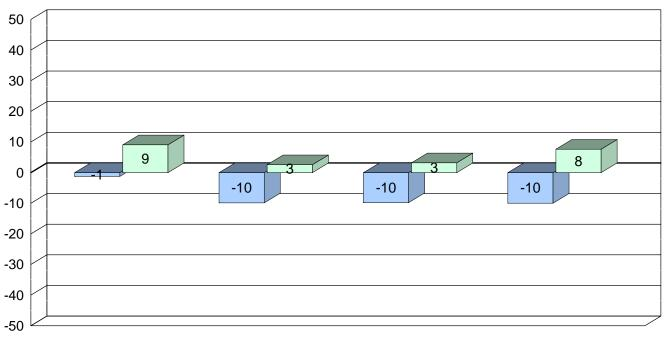
Grades: K-6

Total Grade 6 (2012) students: 35

Longitudinal Cohort of Students

Rubric Results - Percentage of Students Performing at Level 3 and Above

Number Operations



Reasoning Communication Connections and Problem Solving Representations



#427 - Holy Name of Mary Academy, Lawn

Grades: K-12

Total Grade 6 (2012) students: 3

Longitudinal Cohort of Students

Rubric Results - Percentage of Students Performing at Level 3 and Above

Number Operations

School data with 5 or fewer students withheld for reasons of confidentiality.



#430 - St. Mark's School, King's Cove

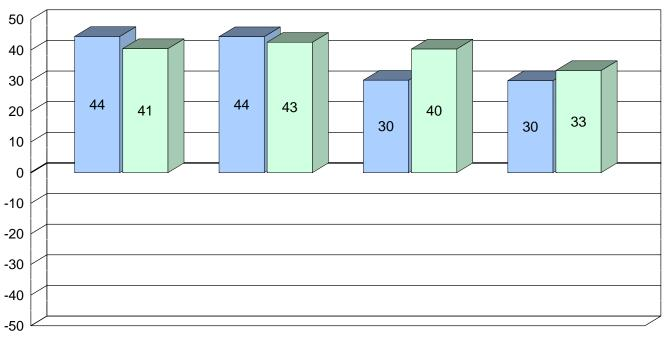
Grades: K-12

Total Grade 6 (2012) students: 10

Longitudinal Cohort of Students

Rubric Results - Percentage of Students Performing at Level 3 and Above

Number Operations



Reasoning Communication Connections and Problem Solving Representations



#431 - Southwest Arm Academy, Little Heart's Ease

Grades: K-12

Total Grade 6 (2012) students: 5

Longitudinal Cohort of Students

Rubric Results - Percentage of Students Performing at Level 3 and Above

Number Operations

School data with 5 or fewer students withheld for reasons of confidentiality.



#433 - Tricon Elementary, Bay de Verde

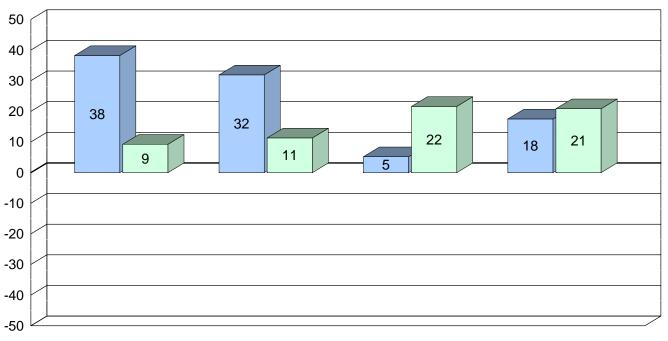
Grades: K-6

Total Grade 6 (2012) students: 16

Longitudinal Cohort of Students

Rubric Results - Percentage of Students Performing at Level 3 and Above

Number Operations



Reasoning Communication Connections and Problem Solving Representations

Grade 3 2009 Grade 6 2012

161



#435 - St. Anne's Academy, Dunville

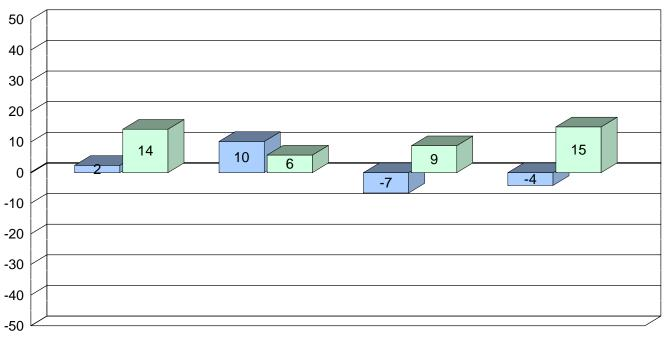
Grades: K-6

Total Grade 6 (2012) students: 38

Longitudinal Cohort of Students

Rubric Results - Percentage of Students Performing at Level 3 and Above

Number Operations



Reasoning Communication Connections and Problem Solving Representations



#438 - Epiphany Elementary, Heart's Delight

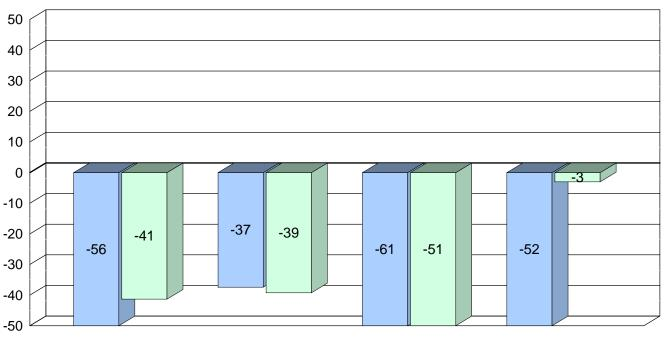
Grades: K-6

Total Grade 6 (2012) students: 11

Longitudinal Cohort of Students

Rubric Results - Percentage of Students Performing at Level 3 and Above

Number Operations



Reasoning Communication Connections and Problem Solving Representations



#442 - Persalvic Elementary, Victoria

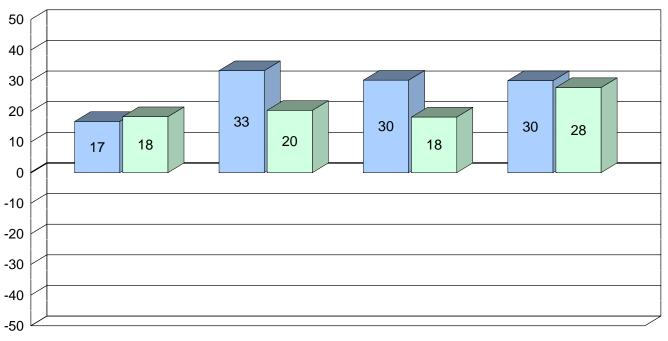
Grades: K-9

Total Grade 6 (2012) students: 18

Longitudinal Cohort of Students

Rubric Results - Percentage of Students Performing at Level 3 and Above

Number Operations



Reasoning Communication Connections and Problem Solving Representations



#444 - Cabot Academy, Western Bay

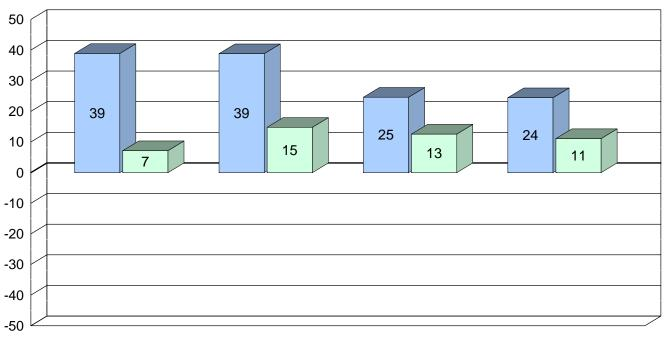
Grades: K-6

Total Grade 6 (2012) students: 18

Longitudinal Cohort of Students

Rubric Results - Percentage of Students Performing at Level 3 and Above

Number Operations



Reasoning Communication Connections and Problem Solving Representations



#446 - Whitbourne Elementary, Whitbourne

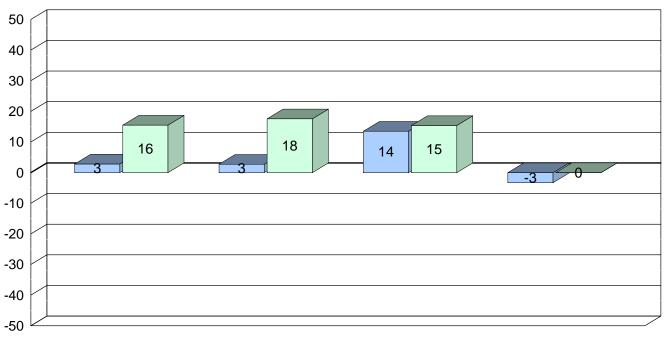
Grades: K-6

Total Grade 6 (2012) students: 12

Longitudinal Cohort of Students

Rubric Results - Percentage of Students Performing at Level 3 and Above

Number Operations



Reasoning Communication Connections and Problem Solving Representations



#447 - Baltimore School Complex, Ferryland

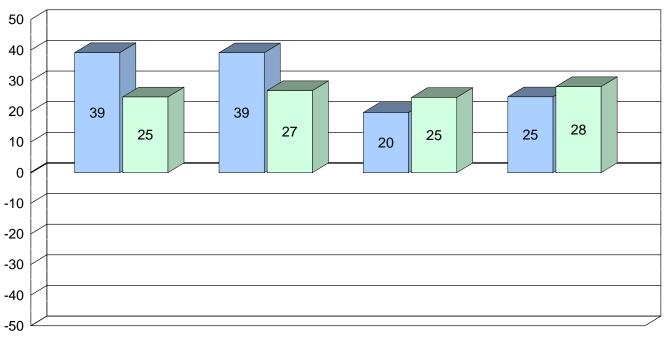
Grades: K-12

Total Grade 6 (2012) students: 19

Longitudinal Cohort of Students

Rubric Results - Percentage of Students Performing at Level 3 and Above

Number Operations



Reasoning Communication Connections and Problem Solving Representations



#468 - Hazelwood Elementary, St. John's

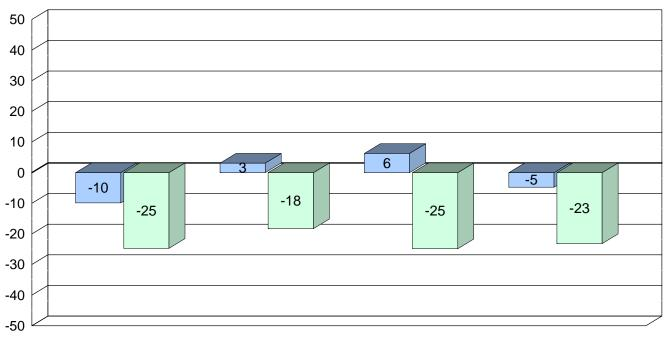
Grades: K-6

Total Grade 6 (2012) students: 46

Longitudinal Cohort of Students

Rubric Results - Percentage of Students Performing at Level 3 and Above

Number Operations



Reasoning Communication Connections and Problem Solving Representations



#473 - Cape St. Francis Elementary, Pouch Cove

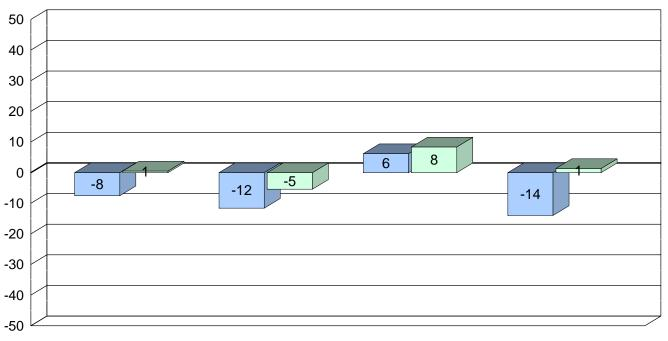
Grades: K-6

Total Grade 6 (2012) students: 25

Longitudinal Cohort of Students

Rubric Results - Percentage of Students Performing at Level 3 and Above

Number Operations



Reasoning Communication Connections and Problem Solving Representations



#924 - Tricentia Academy, Arnold's Cove

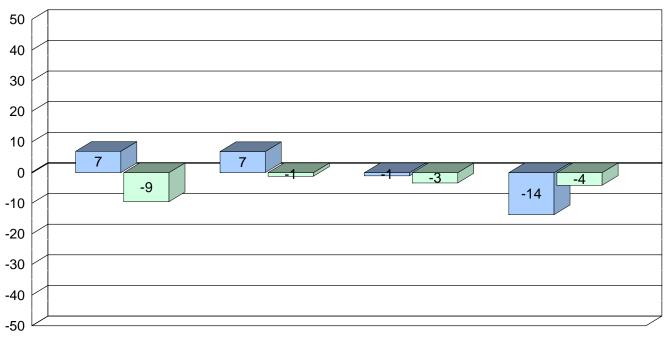
Grades: K-12

Total Grade 6 (2012) students: 16

Longitudinal Cohort of Students

Rubric Results - Percentage of Students Performing at Level 3 and Above

Number Operations









#951 - Paradise Elementary, Paradise

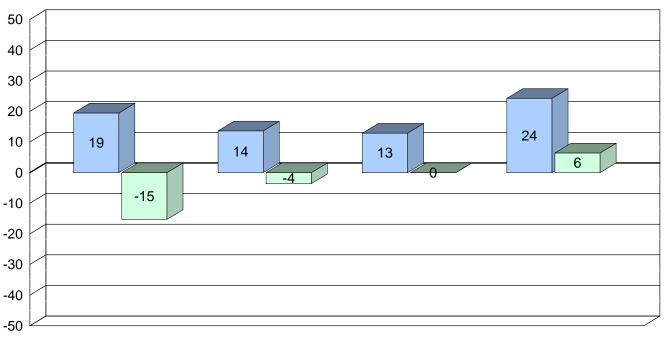
Grades: K-6

Total Grade 6 (2012) students: 52

Longitudinal Cohort of Students

Rubric Results - Percentage of Students Performing at Level 3 and Above

Number Operations



Reasoning Communication Connections and Problem Solving Representations



#952 - Elizabeth Park Elementary School, Paradise

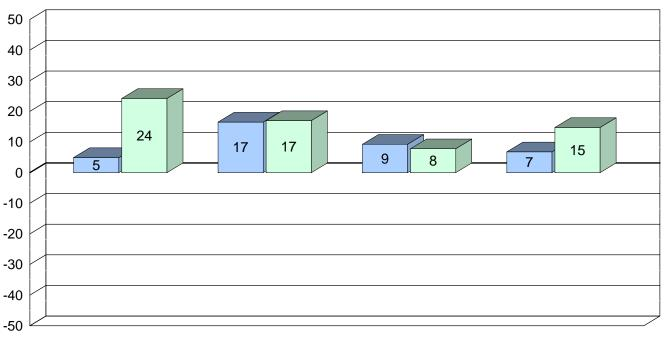
Grades: K-6

Total Grade 6 (2012) students: 43

Longitudinal Cohort of Students

Rubric Results - Percentage of Students Performing at Level 3 and Above

Number Operations



Reasoning Communication Connections and Problem Solving Representations