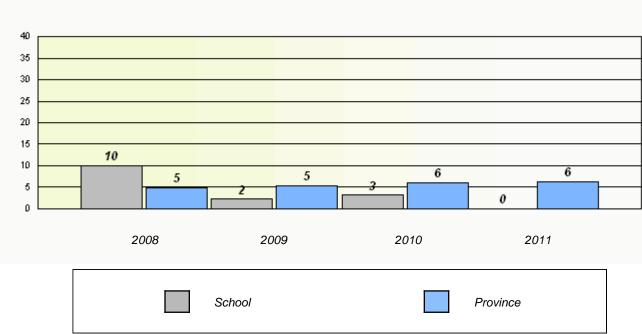


School #: 213 Lake Academy

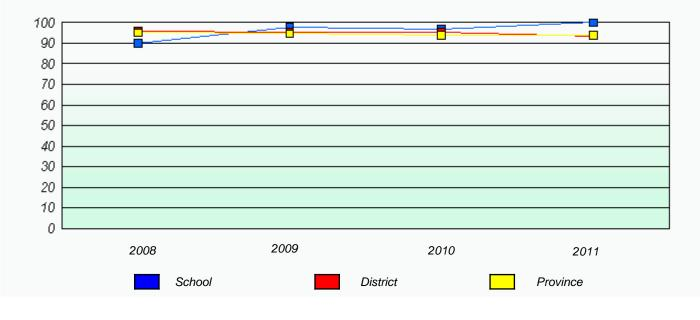


**Exemption Rates** 

**Number Operations** 

**Participation Rates** 

# Number Operations



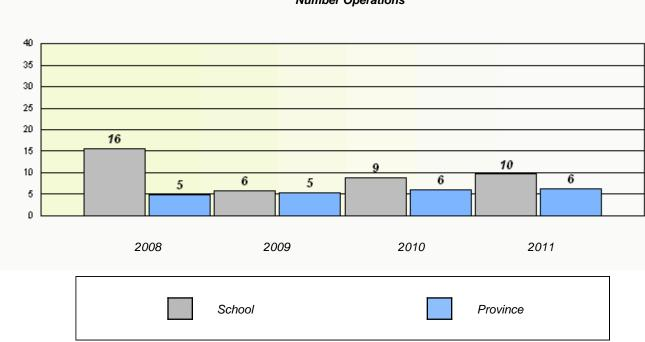


School #: 218 St. Joseph's Academy

		Exemption	n Rates		
		Number Op	perations		
	School data w	vith 5 or fewer students wi	thheld for reasons of co	onfidentiality.	
2	2008	2009	2010	2011	
					]
	Sch	nool		Province	
L					
L		Porticipation	Potoo		
		Participation Number Opera			
	School data wi		ations	nfidentiality.	
	School data wi	Number Opera	ations	nfidentiality.	
	School data wi	Number Opera	ations	nfidentiality.	
	School data wi	Number Opera	ations	nfidentiality.	
	School data wi	Number Opera	ations	nfidentiality.	
	School data wi	Number Opera	ations	nfidentiality.	
	School data wi	Number Opera	ations	nfidentiality.	
2008		Number Opera	ations		
2008		Number Opera ith 5 or fewer students with	ations hheld for reasons of cor	nfidentiality. 2011 Province	



School #: 220 Sacred Heart Academy

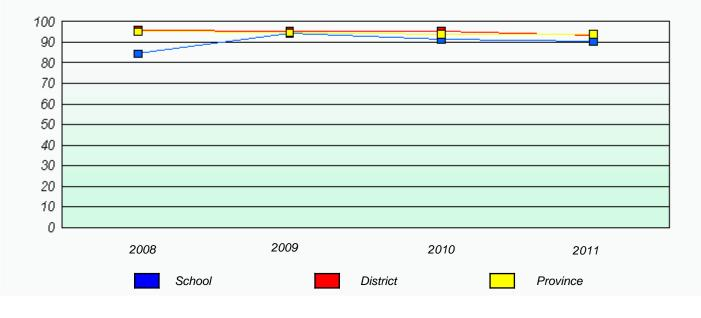


**Exemption Rates** 

Number Operations

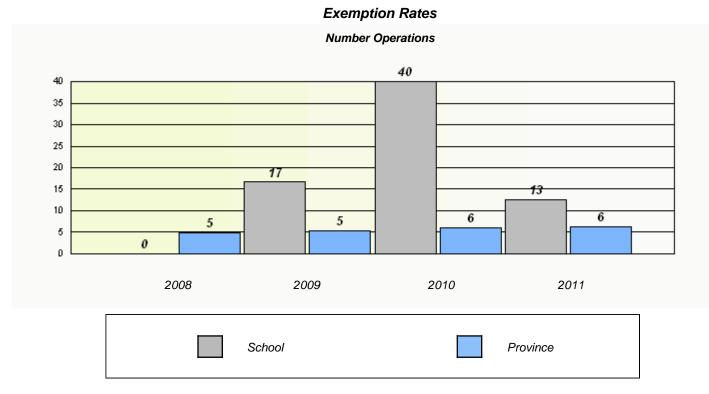
**Participation Rates** 

**Number Operations** 



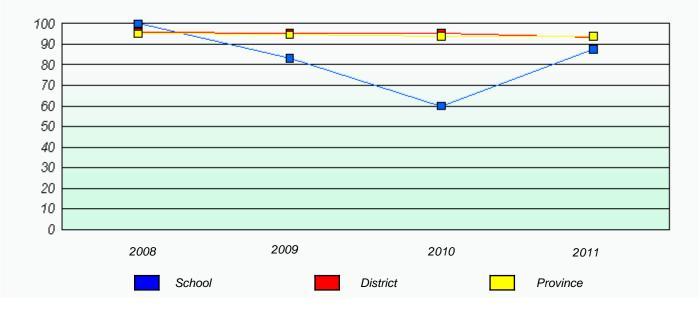


School #: 223 Christ the King School



Participation Rates

Number Operations

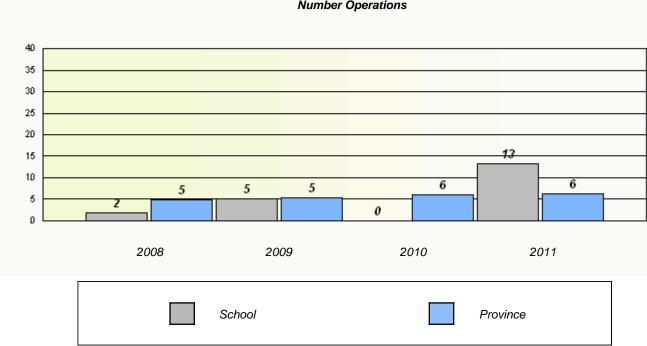


\* Number Operations are composite of Reasoning, Communication, Connection and Representations, and problem Solving.

Source: Division of Evaluation and Research, Department of Education



School #: 224 Donald C. Jamieson Academy

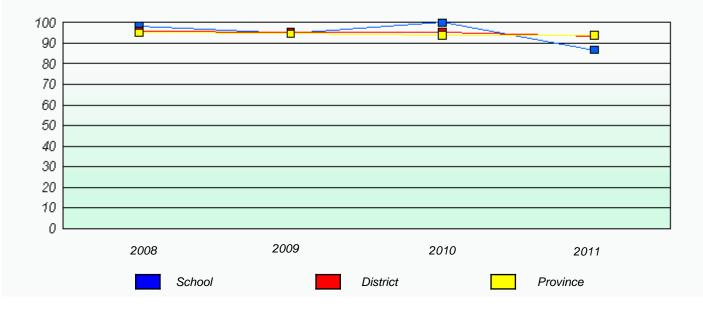


**Exemption Rates** 

Number Operations

**Participation Rates** 

**Number Operations** 



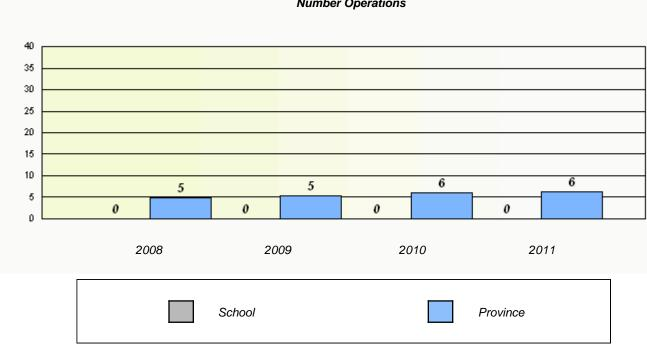


School #: 225 St. Anne's School

		Exempti	on Rates		
		Number C	Operations		
	School	data with 5 or fewer students	withheld for reasons of co	nfidentiality.	
	2008	2009	2010	2011	
[		School		Province	
		301001		FIOVINCE	
L					
L					
L		Participatio	n Rates		
L		Number Ope	erations		
	School		erations	ifidentiality.	
	School	Number Ope	erations	ifidentiality.	
	School	Number Ope	erations	fidentiality.	
	School	Number Ope	erations	fidentiality.	
	School	Number Ope	erations	ifidentiality.	
	School	Number Ope	erations	<i>ifidentiality.</i>	
		Number Ope	erations vithheld for reasons of cor		
	School -	Number Ope data with 5 or fewer students w	erations	fidentiality. 2011 Province	



School #: 226 Fortune Bay Academy

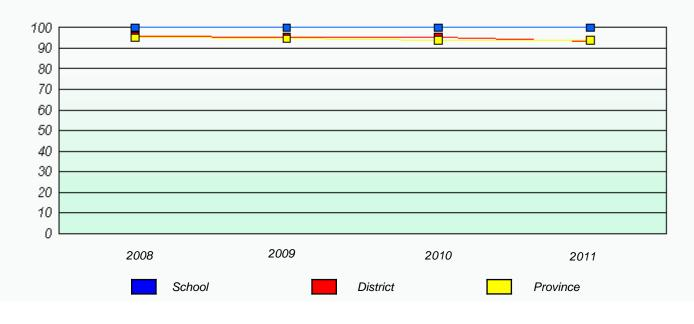


**Exemption Rates** 

Number Operations

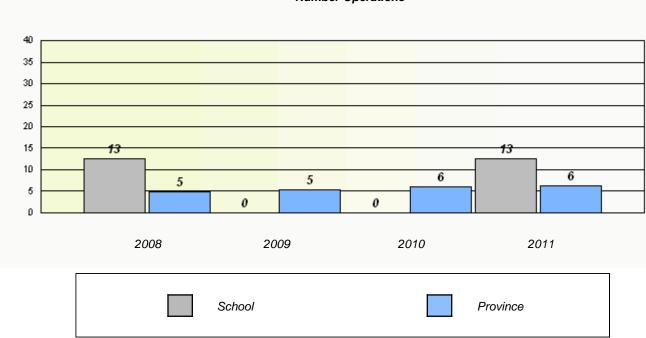
**Participation Rates** 

# **Number Operations**





School #: 228 St. Lawrence Academy

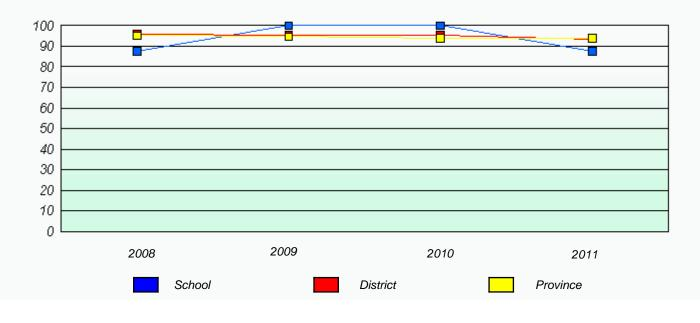


**Exemption Rates** 

**Number Operations** 

**Participation Rates** 

### Number Operations



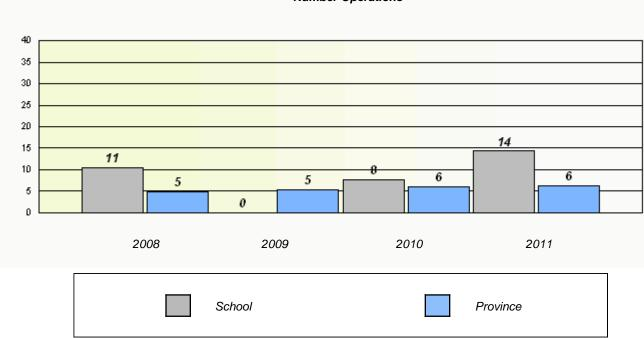


School #: 229 St. Joseph's All Grade

		on Rates		
	Number (	Operations		
School	data with 5 or fewer students	withheld for reasons of cor	nfidentiality.	
2008	2009	2010	2011	
	School		Province	
	Participatio	n Rates		
	Participatio Number Ope			
School		erations	fidentiality.	
School	Number Op	erations	fidentiality.	
School	Number Op	erations	fidentiality.	
School	Number Op	erations	fidentiality.	
School	Number Op	erations	<i>fidentiality.</i>	
School	Number Op	erations	fidentiality.	
School	Number Op	erations	fidentiality.	
School 4	Number Op	erations	<i>fidentiality.</i> 2011	



School #: 232 Matthew Elementary School

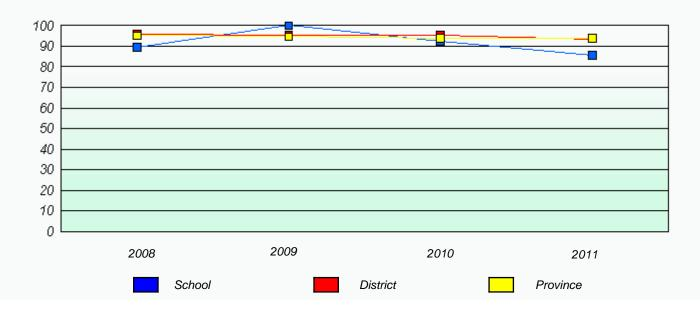


**Exemption Rates** 

**Number Operations** 

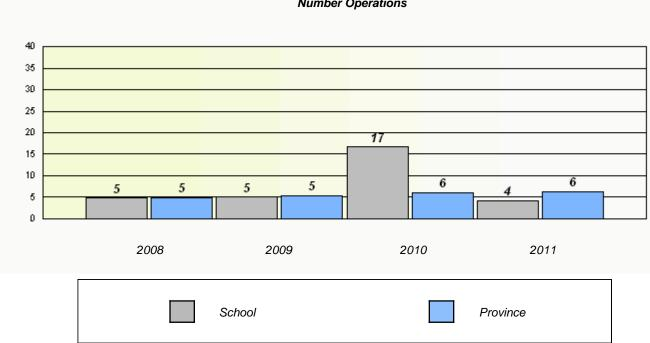
**Participation Rates** 

Number Operations





School #: 234 Catalina Elementary School

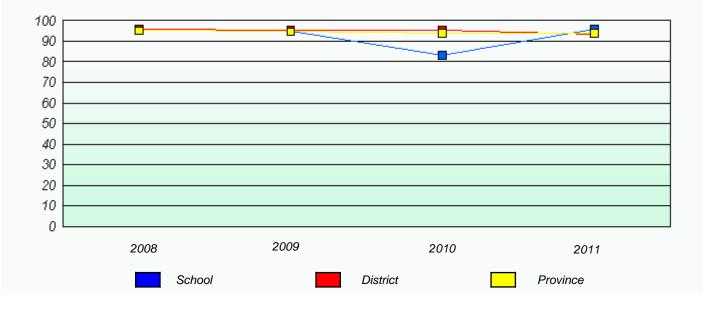


**Exemption Rates** 

Number Operations

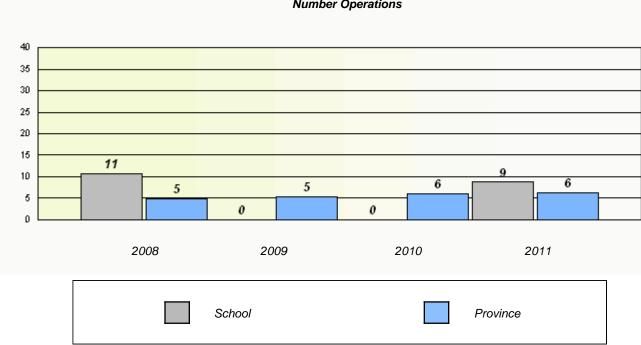
**Participation Rates** 

**Number Operations** 





School #: 237 Anthony Paddon Elementary

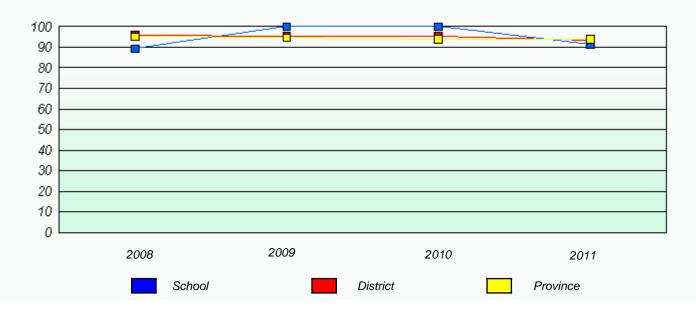


**Exemption Rates** 

Number Operations

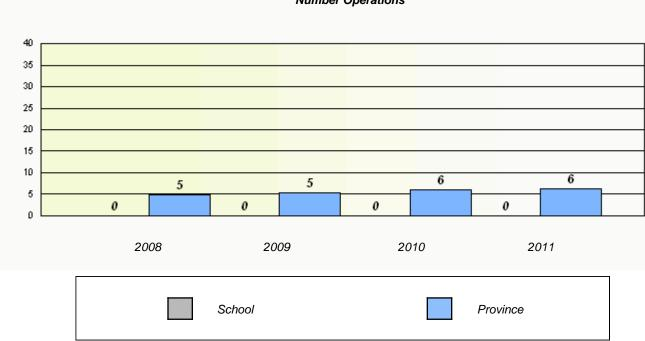
**Participation Rates** 

**Number Operations** 





School #: 240 Bishop White School

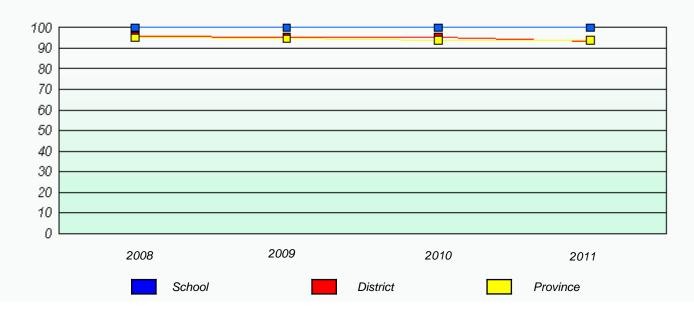


**Exemption Rates** 

**Number Operations** 

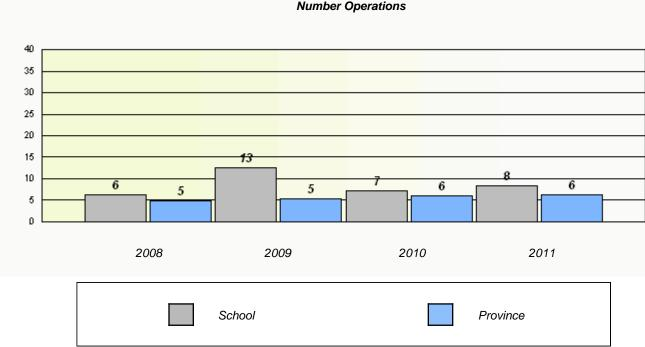
**Participation Rates** 

# Number Operations





School #: 242 Random Island Academy

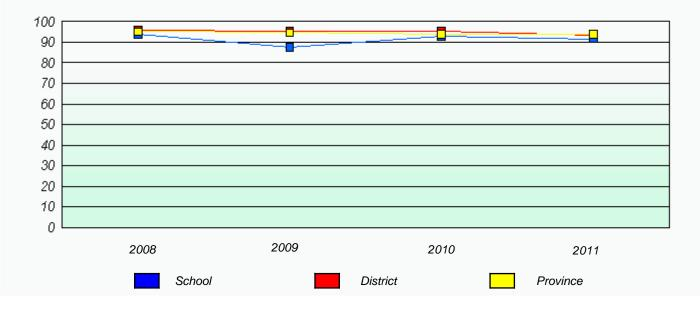


**Exemption Rates** 

Number Operations

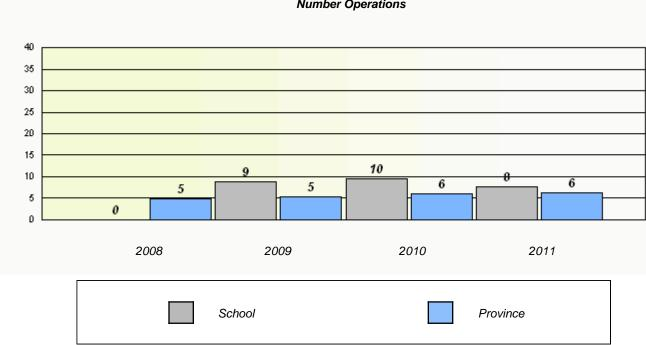
**Participation Rates** 

**Number Operations** 





School #: 243 Balbo Elementary School

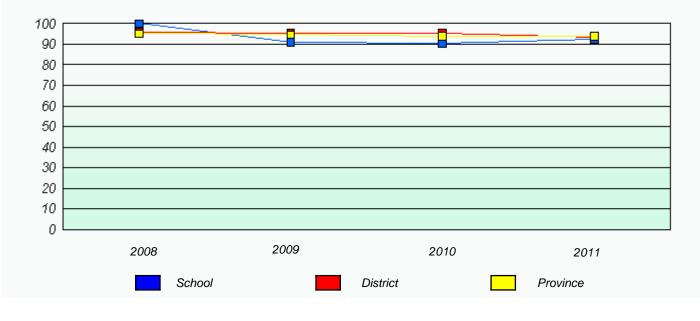


**Exemption Rates** 

Number Operations

**Participation Rates** 

**Number Operations** 



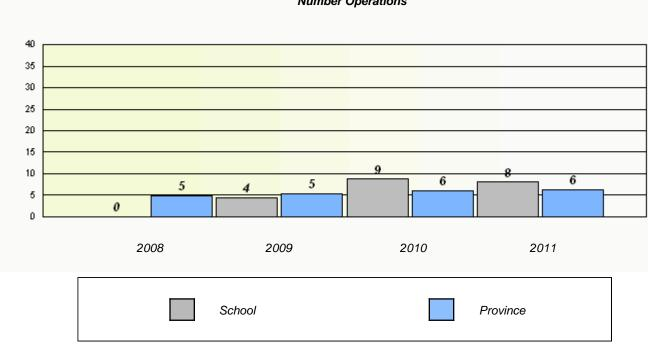


School #: 246 Swift Current Academy

		Exemptic	on Rates		
		Number O	perations		
	School data w	vith 5 or fewer students w	vithheld for reasons of co	nfidentiality.	
20	008	2009	2010	2011	
					1
	Sch	nool		Province	
		Participation	n Ratos		
		Participation Number Ope			
	School data w		rations	ifidentiality.	
	School data w	Number Ope	rations	ıfidentiality.	
	School data wi	Number Ope	rations	ifidentiality.	
	School data w	Number Ope	rations	ıfidentiality.	
	School data wi	Number Ope	rations	ıfidentiality.	
	School data wi	Number Ope	rations	<i>fidentiality.</i>	
	School data w	Number Ope	rations	ıfidentiality.	
2008	School data w	Number Ope	rations		
2008	School data wi	Number Oper ith 5 or fewer students wi	rations	ofidentiality. 2011 Province	



School #: 254 **Davis Elementary** 



**Exemption Rates** 

Number Operations

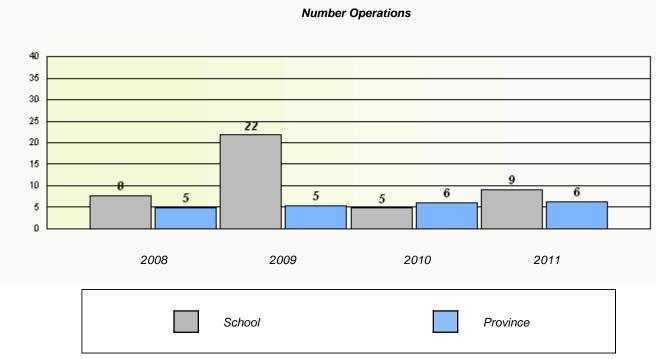
**Participation Rates** 

**Number Operations** 





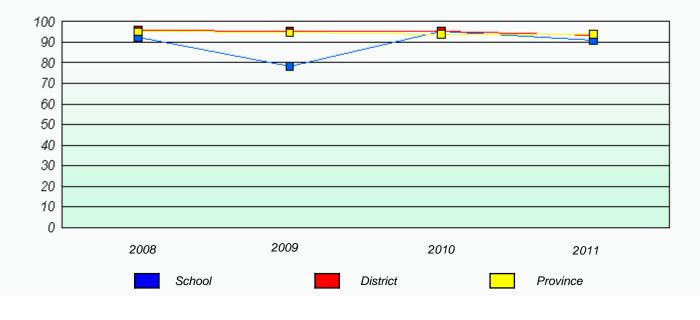
School #: 258 Holy Family Elementary



Exemption Rates

**Participation Rates** 

Number Operations

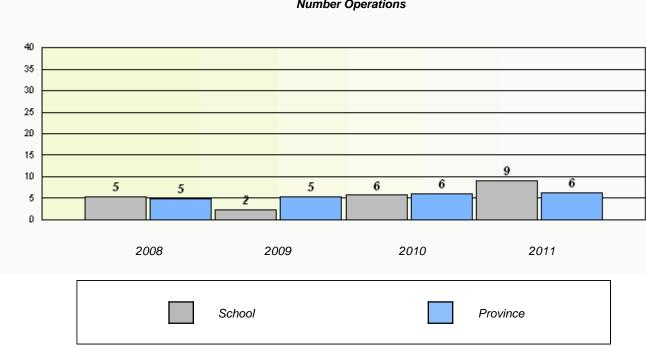


\* Number Operations are composite of Reasoning, Communication, Connection and Representations, and problem Solving.

11/16/2011



School #: 259 **Coley's Point Primary** 

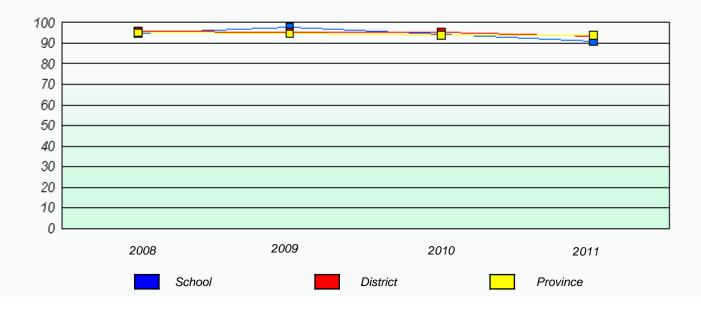


**Exemption Rates** 

Number Operations

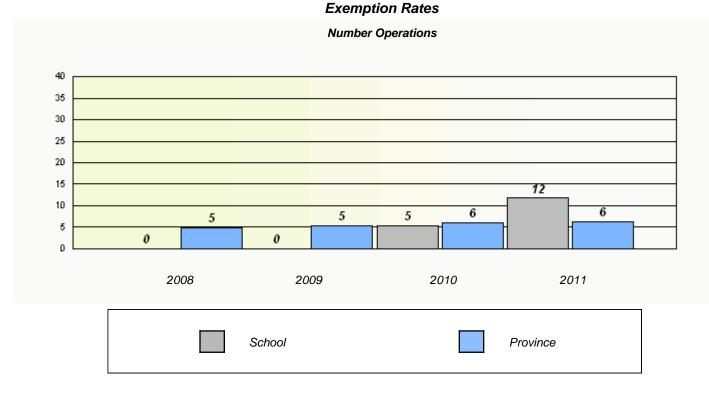
**Participation Rates** 

**Number Operations** 



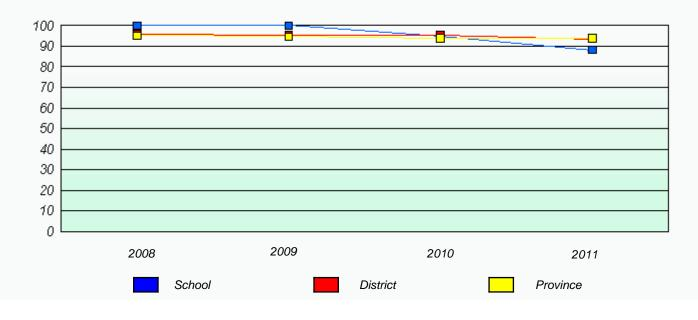


School #: 260 Immaculate Conception Elementary



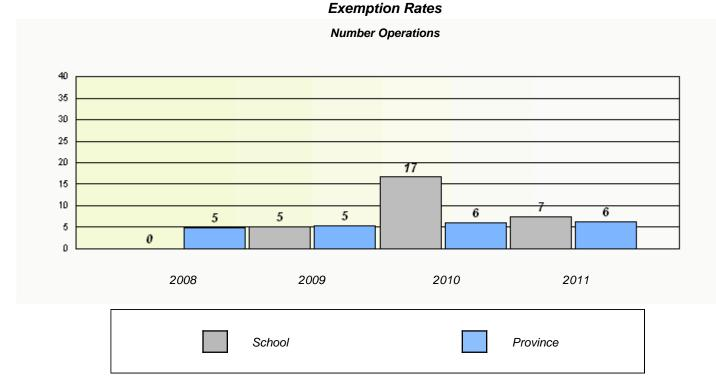
Participation Rates

# Number Operations



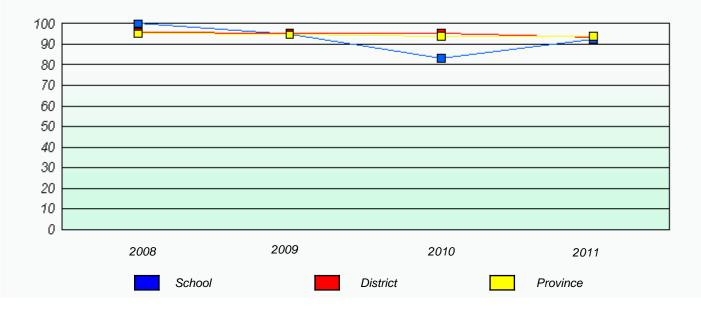


School #: 262 Woodland Elementary



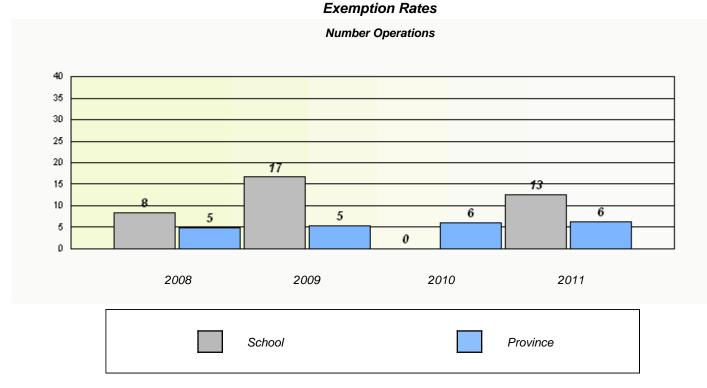
Participation Rates

Number Operations





School #: 265 Acreman Elementary



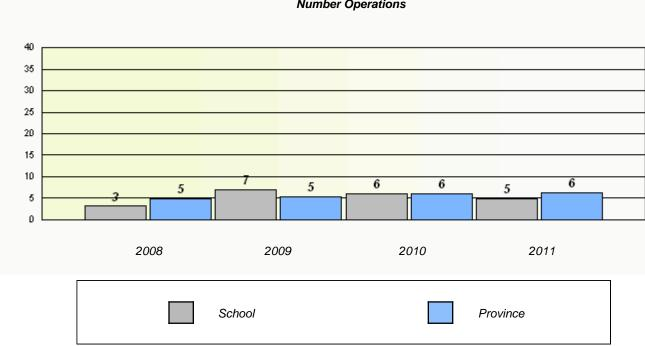
**Participation Rates** 

# Number Operations





School #: 268 Harbour Grace Primary

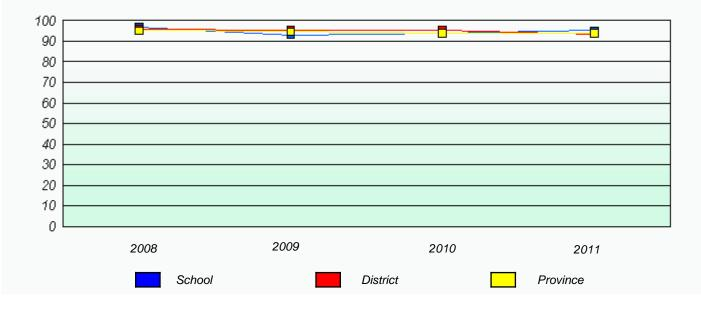


**Exemption Rates** 

Number Operations

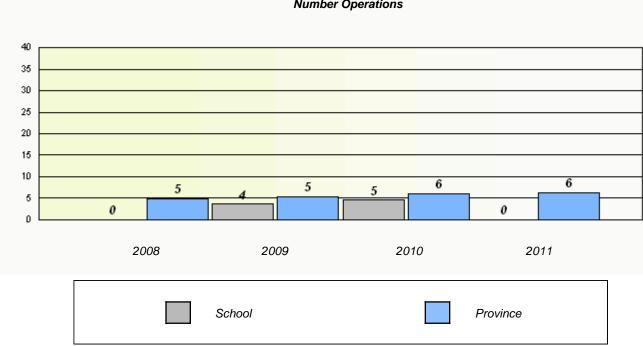
**Participation Rates** 

# **Number Operations**





School #: 272 Holy Cross Elementary

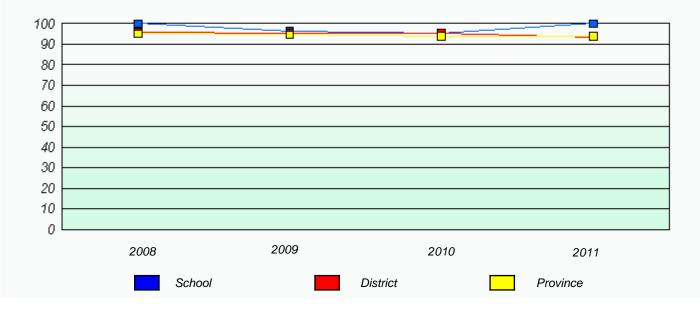


**Exemption Rates** 

Number Operations

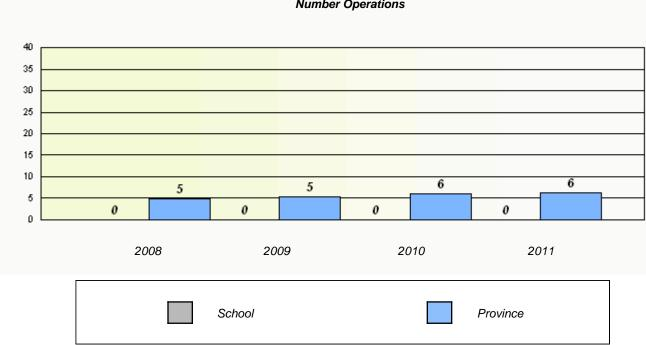
**Participation Rates** 

**Number Operations** 





School #: 274 St. Catherine's Academy




**Exemption Rates** 

Number Operations

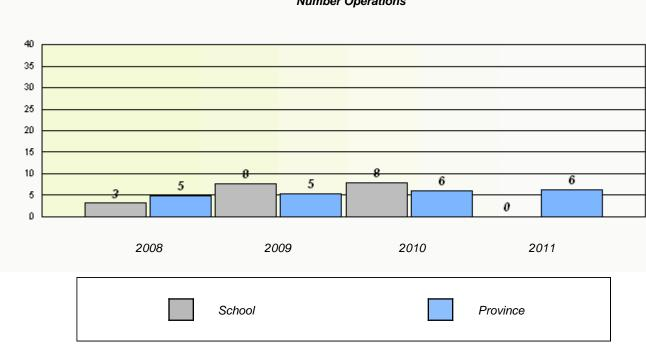
**Participation Rates** 

# **Number Operations**





School #: 278 All Hallows Elementary

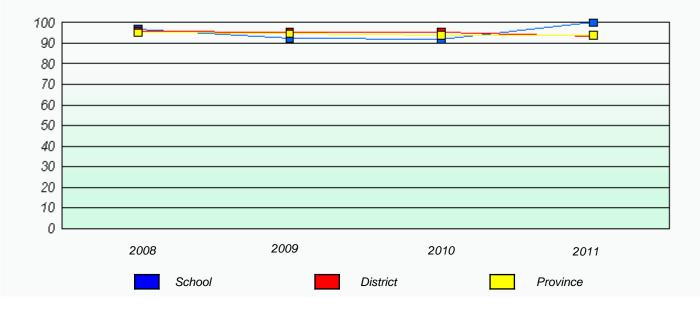


**Exemption Rates** 

Number Operations

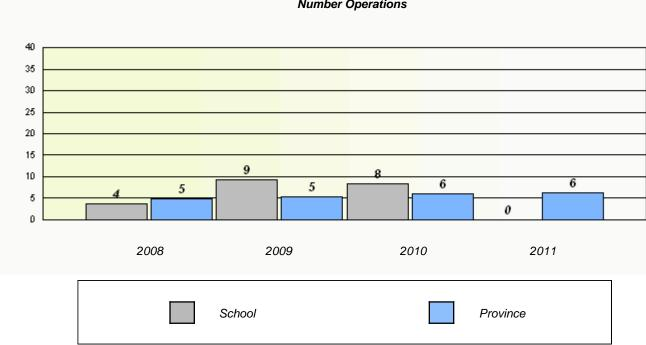
**Participation Rates** 

**Number Operations** 





School #: 285 Holy Redeemer Elementary

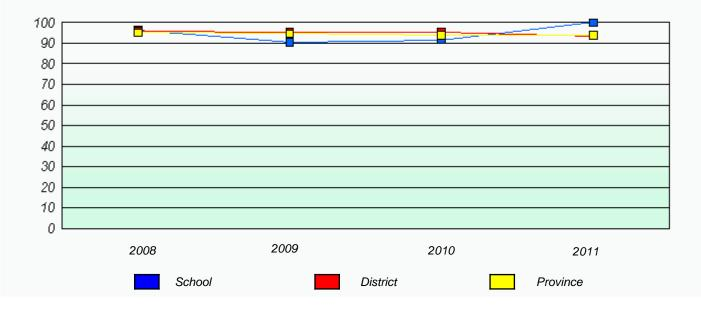


**Exemption Rates** 

Number Operations

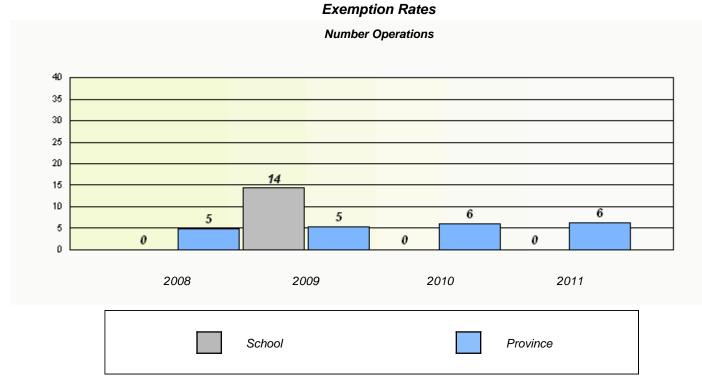
**Participation Rates** 

**Number Operations** 



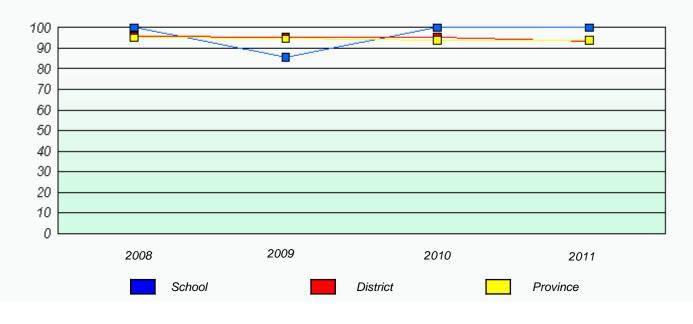


School #: 286 Fatima Academy



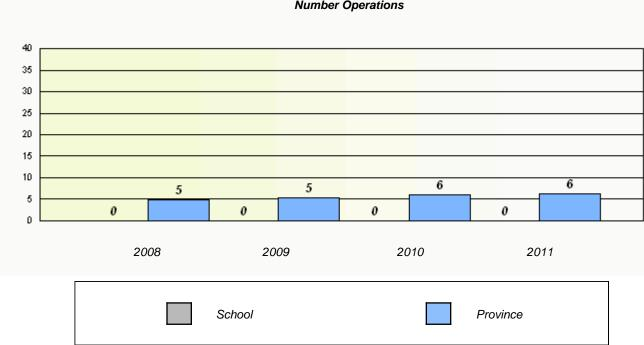
Participation Rates

# Number Operations





School #: 287 **Dunne Memorial Academy** 




**Exemption Rates** 

Number Operations

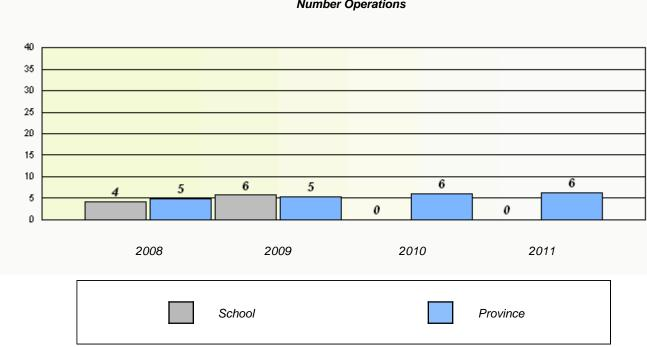
**Participation Rates** 

# **Number Operations**





School #: 289 St. Peter's Elementary

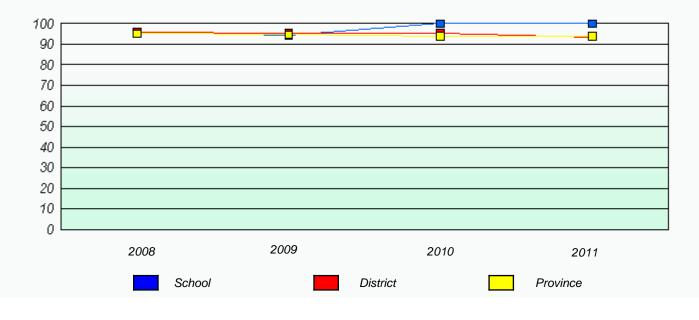


**Exemption Rates** 

Number Operations

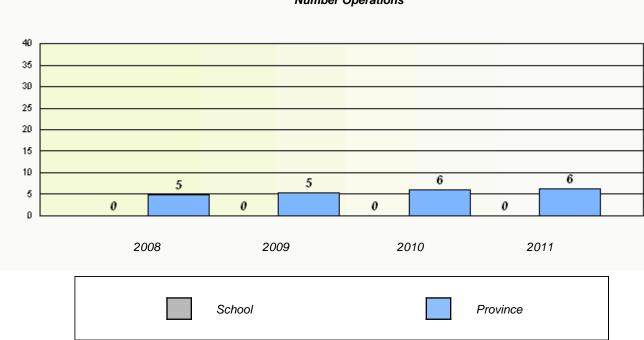
**Participation Rates** 

# **Number Operations**





School #: 291 Perlwin Elementary




**Exemption Rates** 

**Number Operations** 

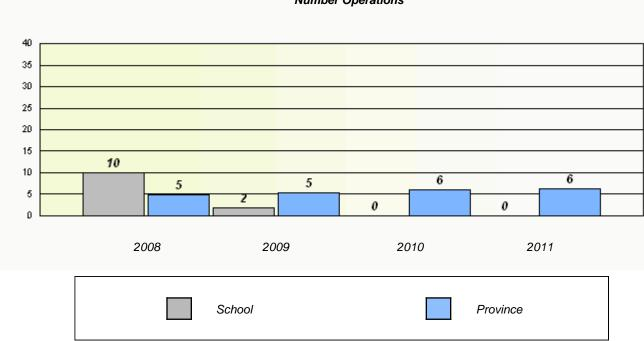
**Participation Rates** 

### Number Operations





School #: 294 St. Augustine's Elementary

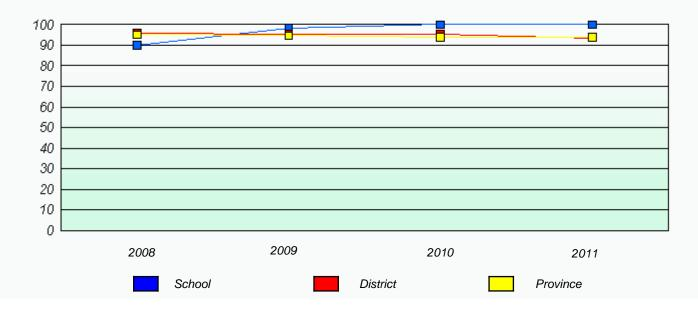


**Exemption Rates** 

**Number Operations** 

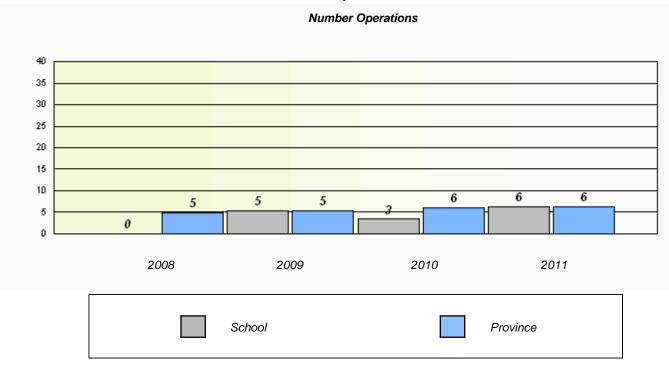
**Participation Rates** 

# Number Operations





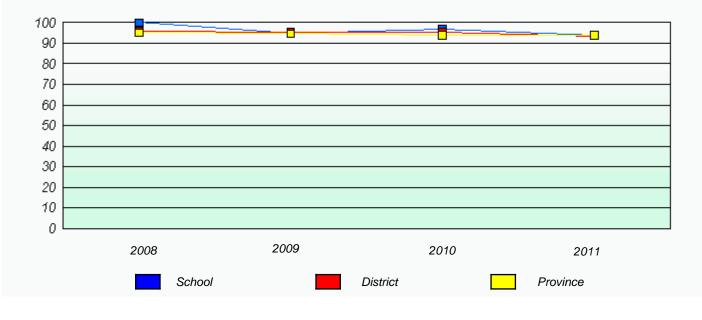
School #: 303 St. Edward's Elementary



**Exemption Rates** 

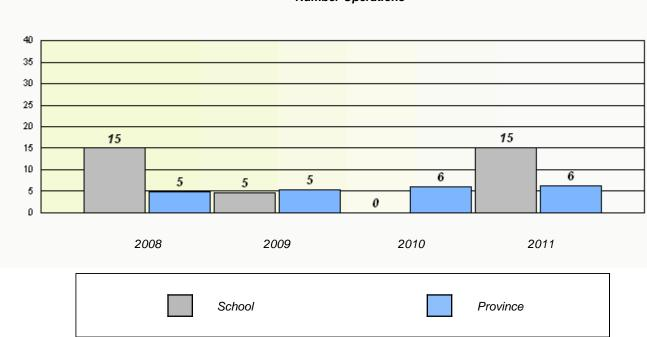
**Participation Rates** 

Number Operations





School #: 306 St. George's Elementary

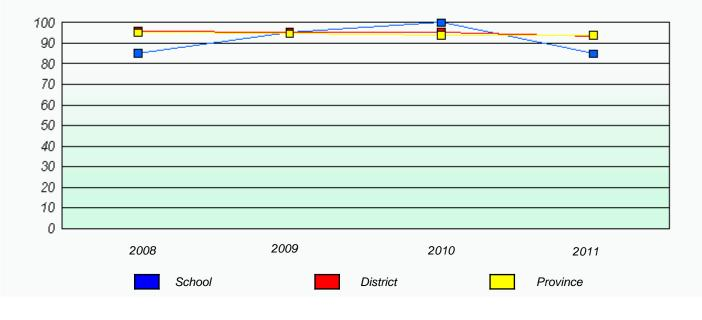


# **Exemption Rates**

**Number Operations** 

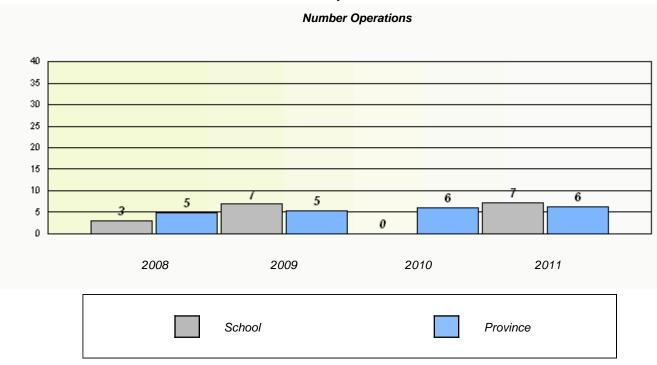
**Participation Rates** 

### Number Operations





School #: 308 Mary Queen of the World Elementary



# **Exemption Rates**

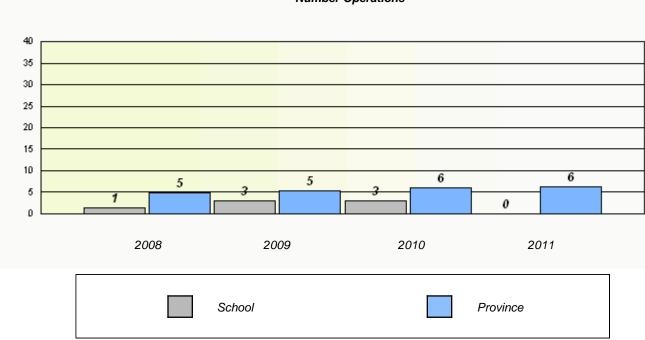
**Participation Rates** 

# Number Operations





School #: 309 Morris Academy

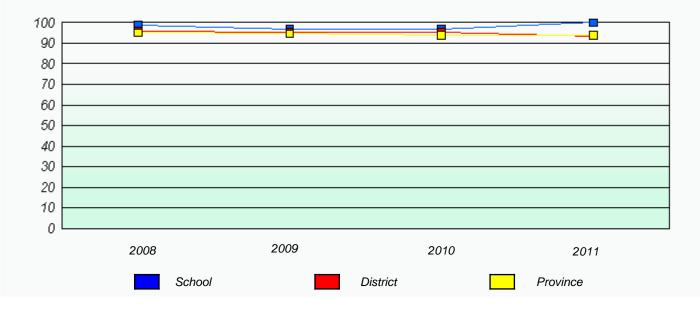


**Exemption Rates** 

**Number Operations** 

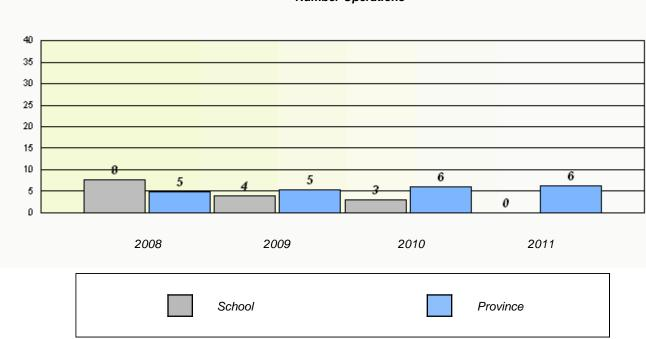
**Participation Rates** 

# Number Operations





School #: 312 Newtown Elementary

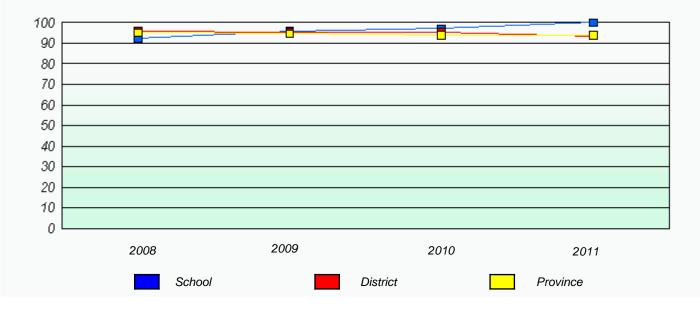


**Exemption Rates** 

**Number Operations** 

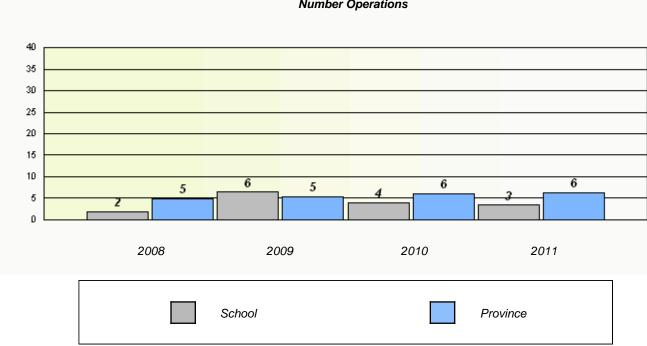
**Participation Rates** 

# Number Operations





School #: 316 St. Peter's Elementary

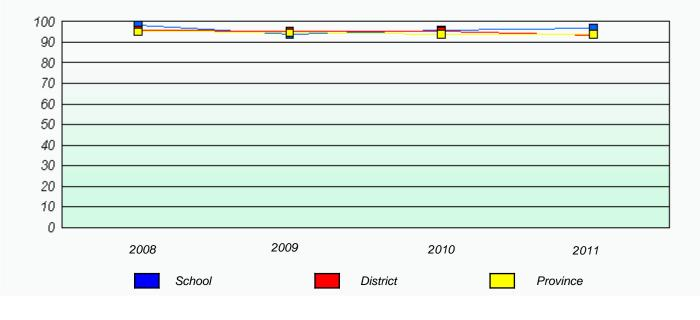


**Exemption Rates** 

Number Operations

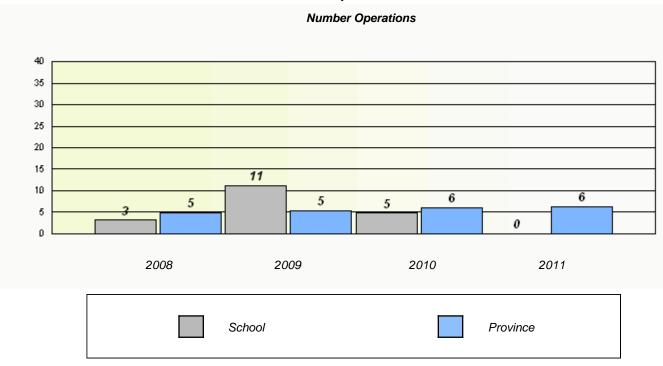
**Participation Rates** 

**Number Operations** 





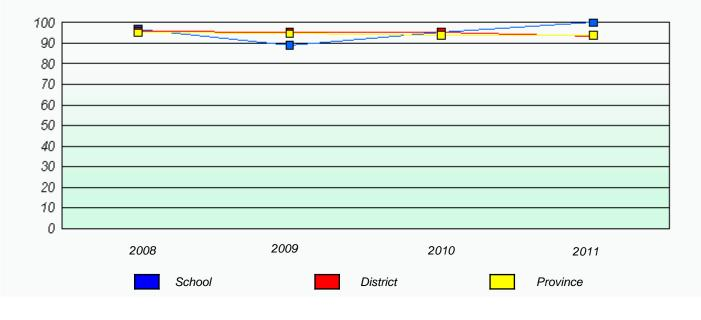
School #: 317 St. Francis of Assisi Elementary



**Exemption Rates** 

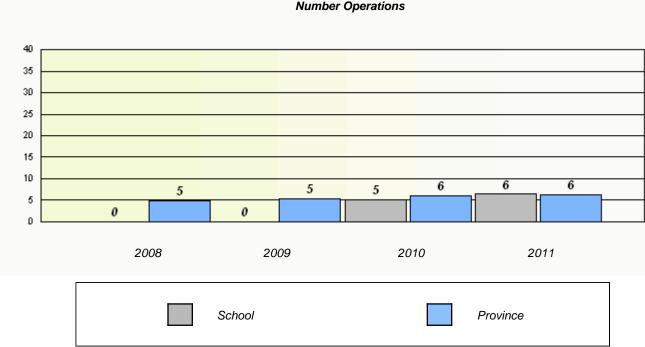
**Participation Rates** 

Number Operations





School #: 318 Holy Family Elementary



**Exemption Rates** 

Number Operations

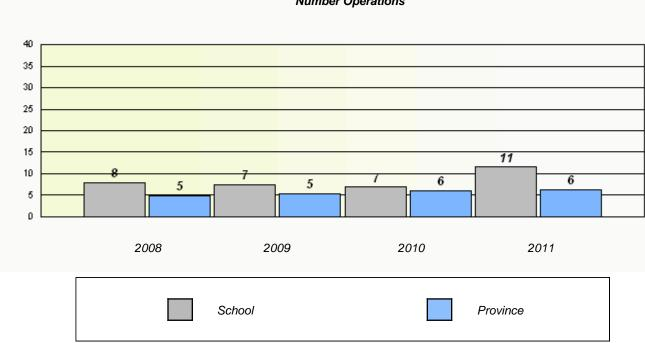
**Participation Rates** 

### **Number Operations**





School #: 320 Beachy Cove Elementary

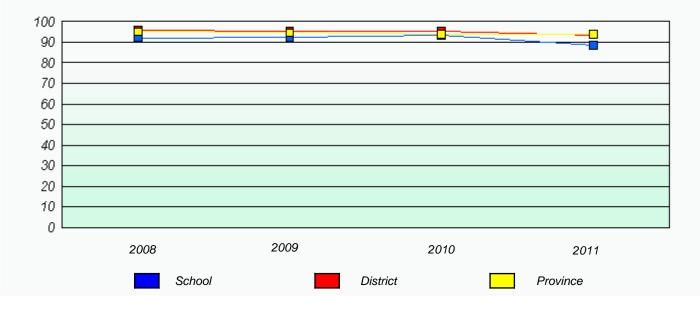


**Exemption Rates** 

Number Operations

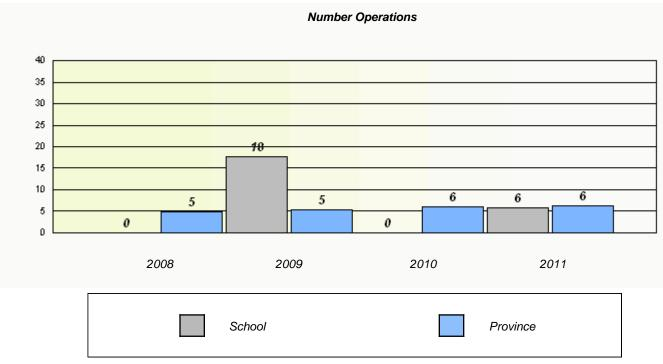
**Participation Rates** 

**Number Operations** 





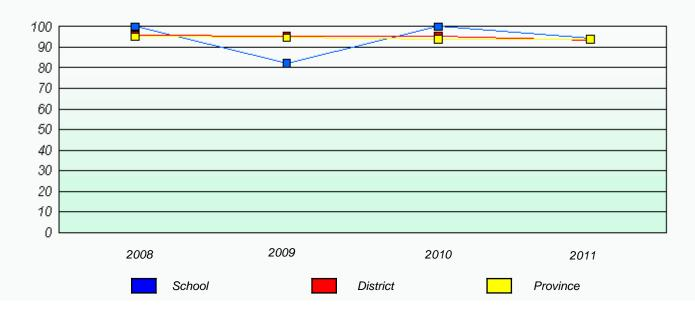
School #: 325 Bishop Abraham Elementary



**Exemption Rates** 

**Participation Rates** 

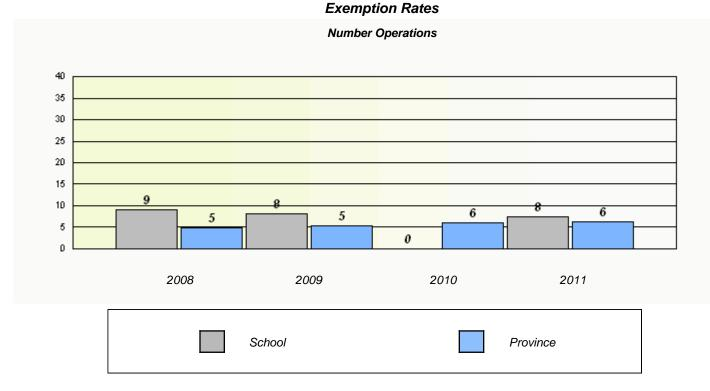
Number Operations



Source: Division of Evaluation and Research, Department of Education

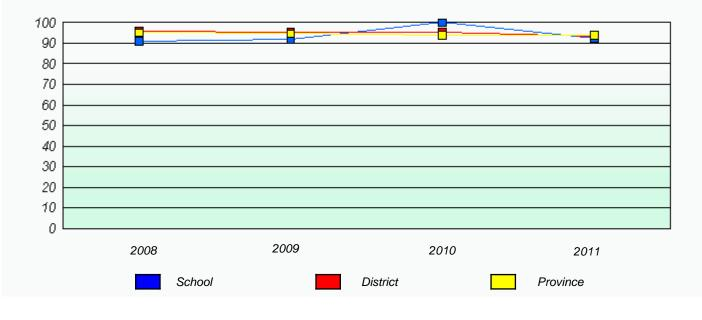


School #: 326 Bishop Feild Elementary



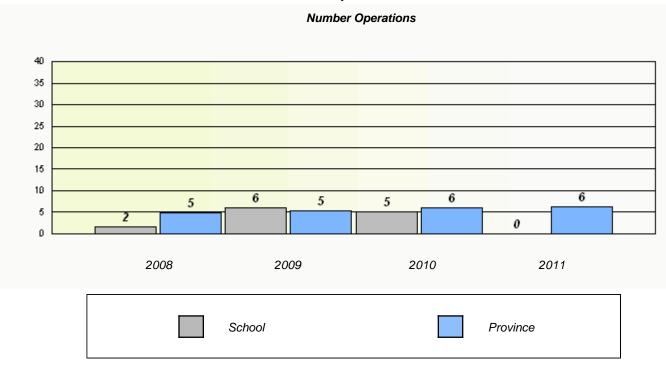
**Participation Rates** 

### Number Operations





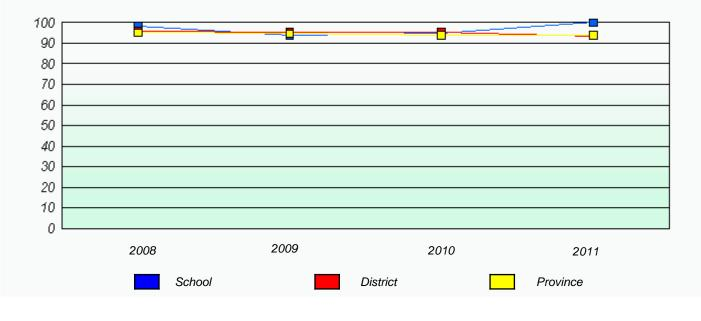
School #: 331 Cowan Heights Elementary



**Exemption Rates** 

**Participation Rates** 

Number Operations

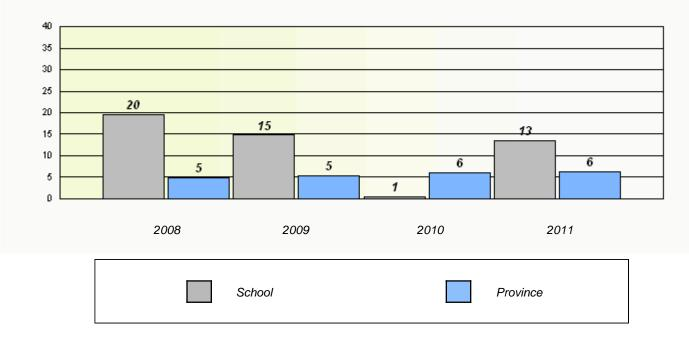




School #: 334 Larkhall Academy

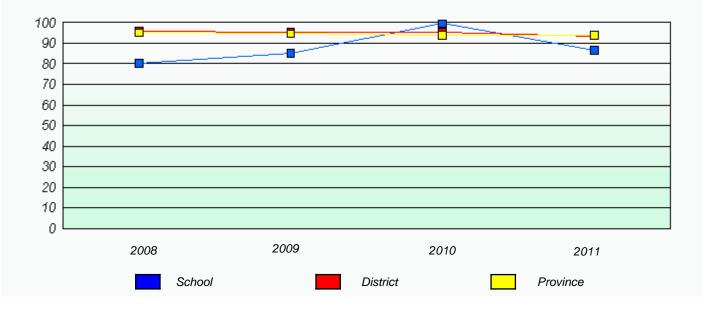
# **Exemption Rates**

Number Operations



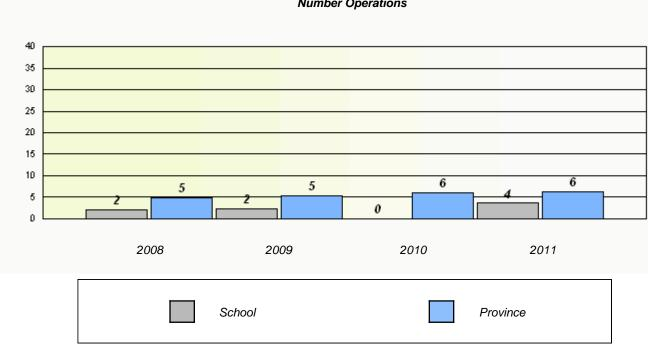
**Participation Rates** 

### Number Operations





School #: 337 **Goulds Elementary** 

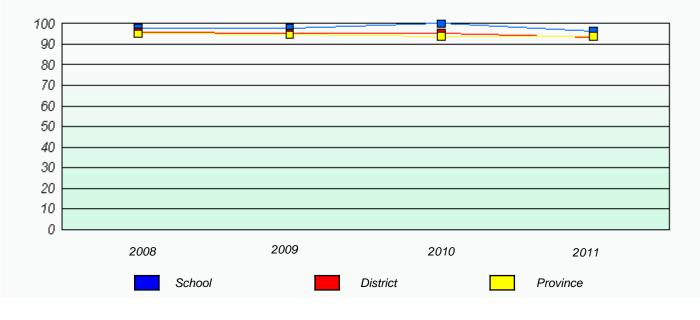


**Exemption Rates** 

Number Operations

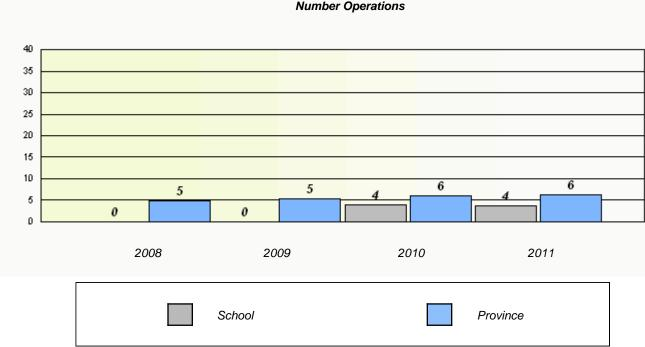
**Participation Rates** 

### **Number Operations**





School #: 339 Holy Cross Elementary

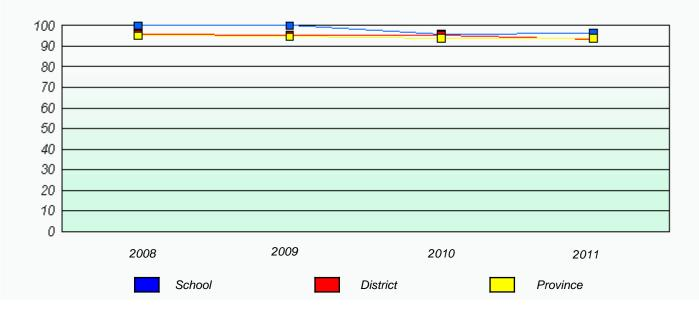


**Exemption Rates** 

Number Operations

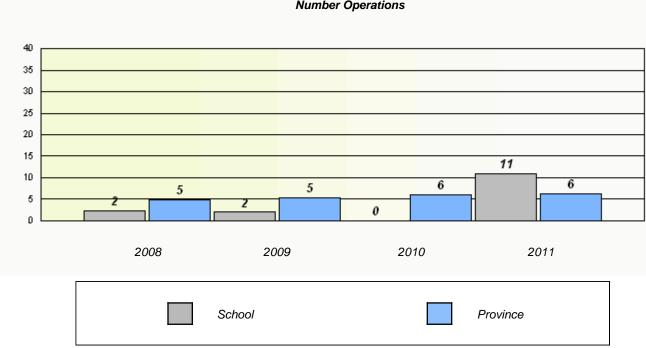
**Participation Rates** 

### **Number Operations**





School #: 342 MacDonald Drive Elementary

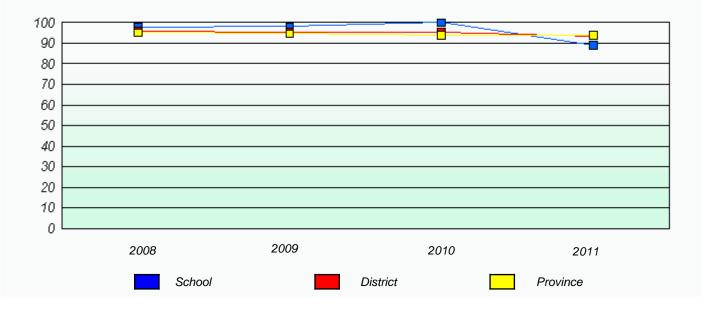


**Exemption Rates** 

Number Operations

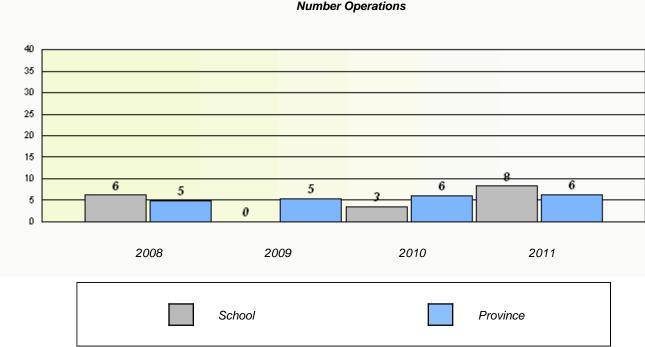
**Participation Rates** 

# **Number Operations**





School #: 345 Mary Queen of Peace Elementary



**Exemption Rates** 

Number Operations

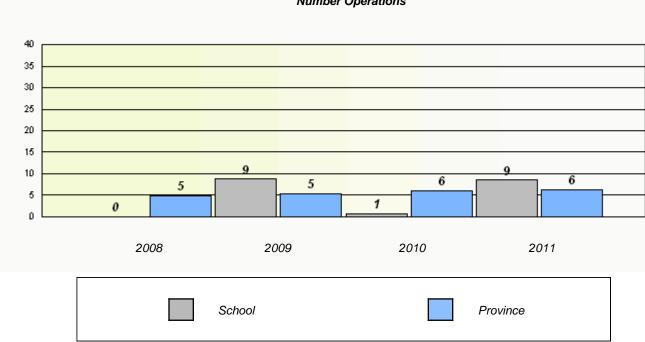
**Participation Rates** 

### **Number Operations**





School #: 348 Roncalli Elementary

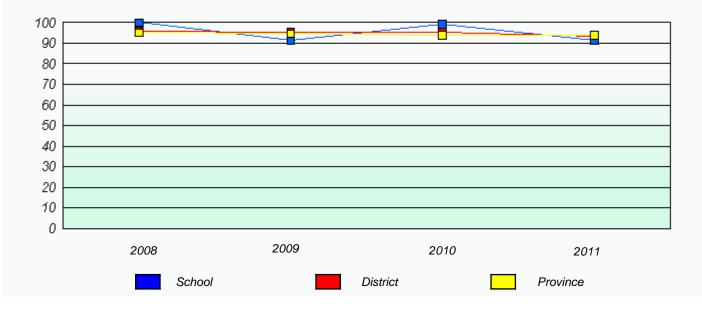


**Exemption Rates** 

Number Operations

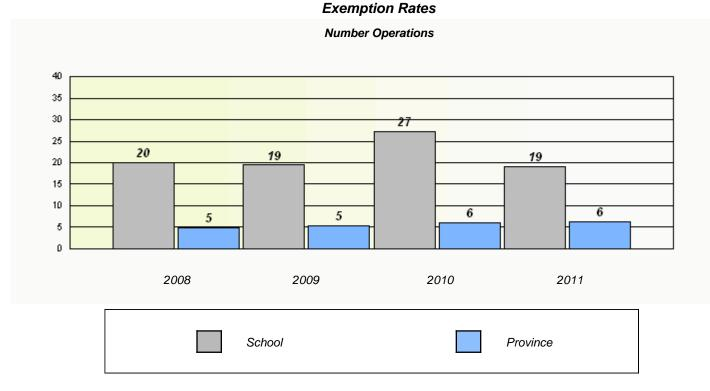
**Participation Rates** 

**Number Operations** 



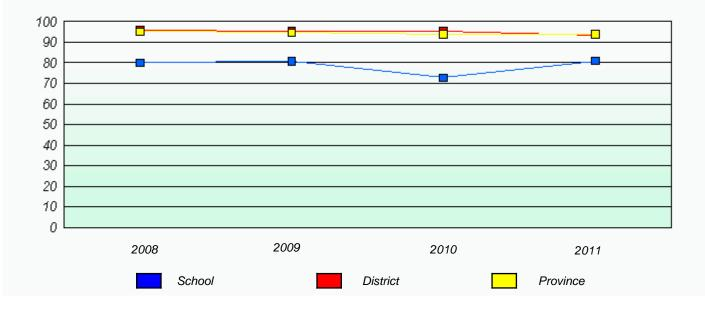


School #: 349 St. Andrew's Elementary



**Participation Rates** 

### Number Operations

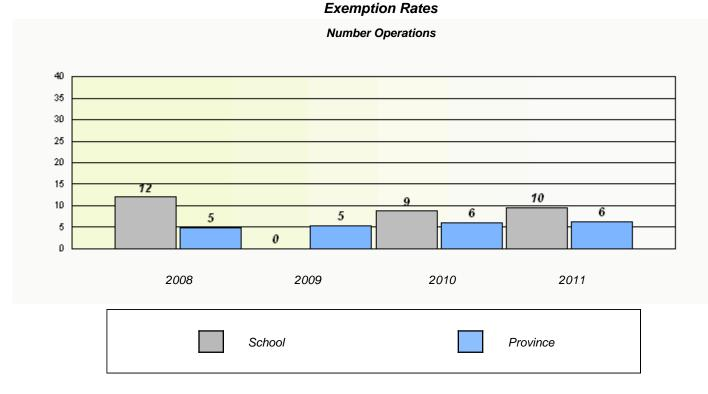




#### Primary Mathematics 4 Year Provincial Assessment, June 2011

District 4 - Eastern

School #: 350 St. John Bosco School



Participation Rates

# Number Operations



\* Number Operations are composite of Reasoning, Communication, Connection and Representations, and problem Solving.

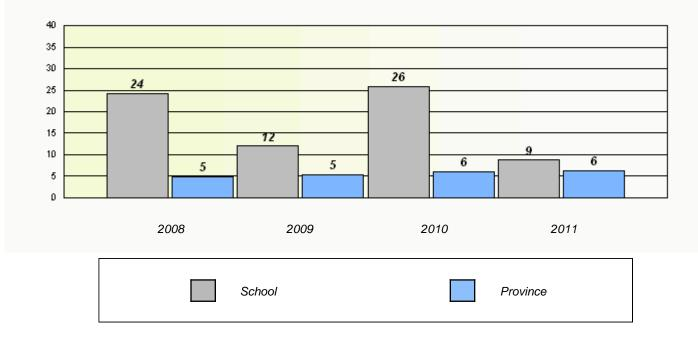
Source: Division of Evaluation and Research, Department of Education



School #: 355 St. Mary's Elementary

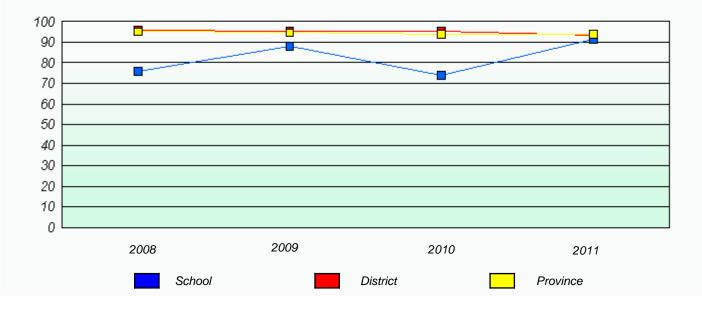
# **Exemption Rates**

Number Operations



**Participation Rates** 

Number Operations

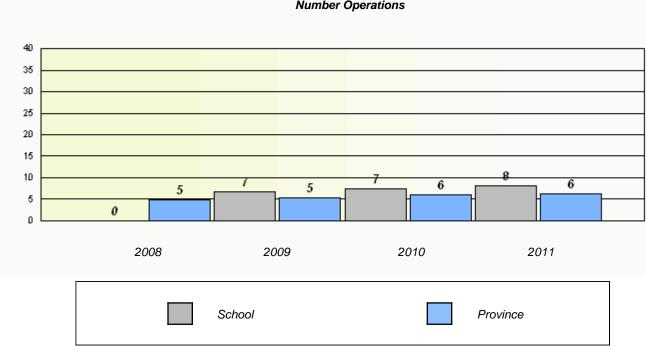


\* Number Operations are composite of Reasoning, Communication, Connection and Representations, and problem Solving.

Source: Division of Evaluation and Research, Department of Education



School #: 356 St. Matthews Elementary

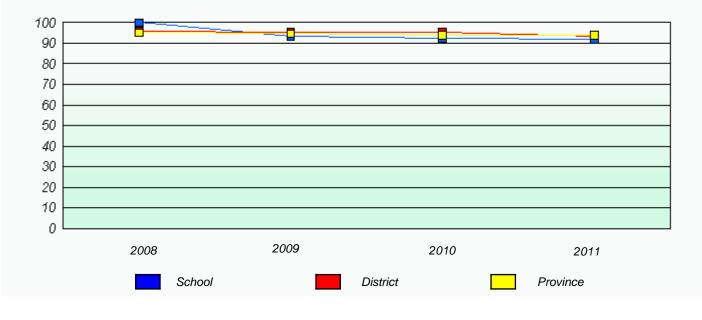


**Exemption Rates** 

Number Operations

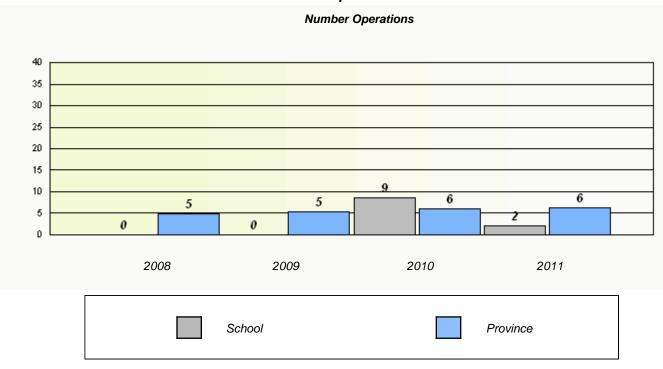
**Participation Rates** 

**Number Operations** 





School #: 360 Rennie's River Elementary School



**Exemption Rates** 

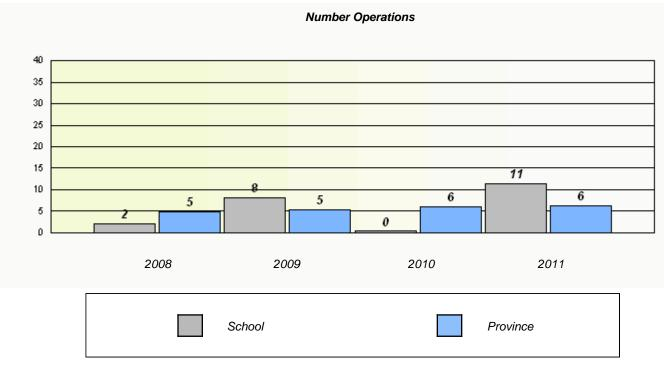
**Participation Rates** 

Number Operations





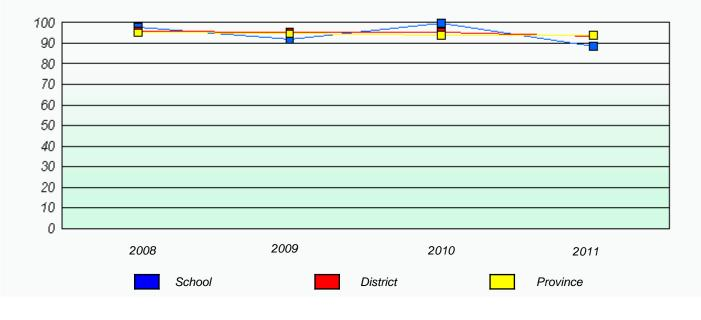
School #: 362 St. Teresa's School/Ecole Ste-Thérès



**Exemption Rates** 

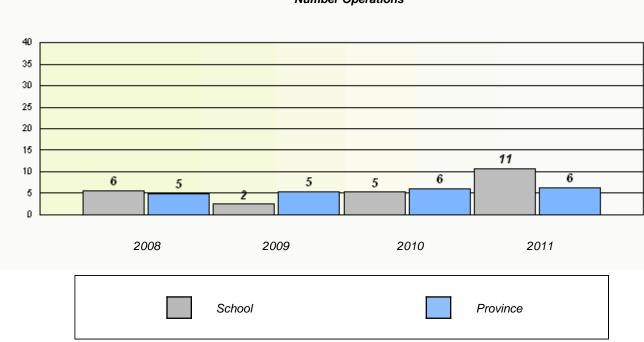
**Participation Rates** 

# Number Operations





School #: 363 Vanier Elementary

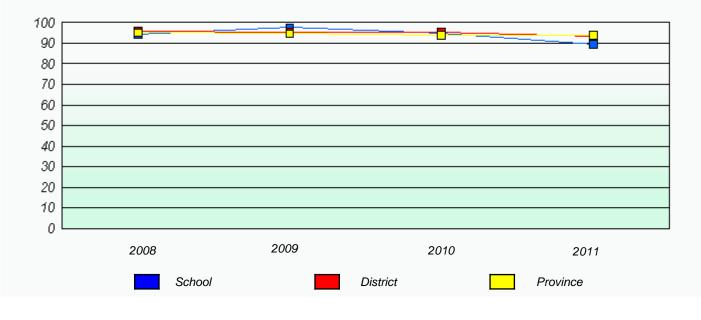


Exemption Rates

**Number Operations** 

**Participation Rates** 

Number Operations

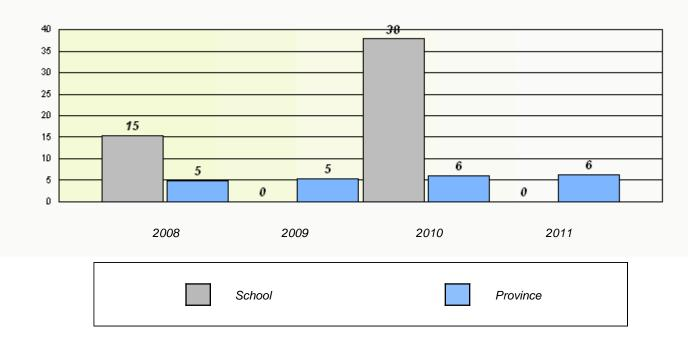




School #: 364 Virginia Park Elementary

# **Exemption Rates**

Number Operations



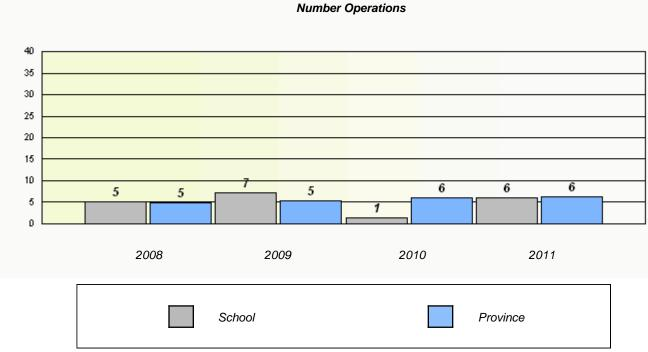
**Participation Rates** 

Number Operations





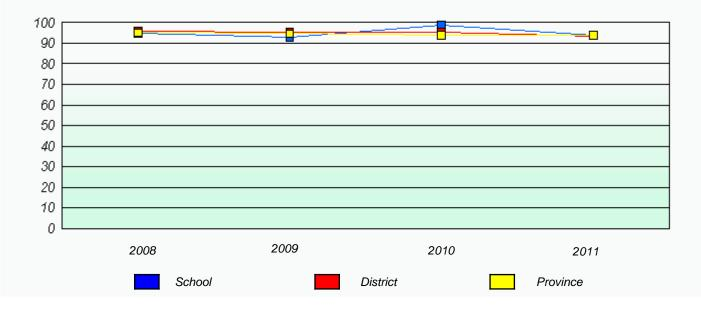
School #: 366 Topsail Elementary



Exemption Rates

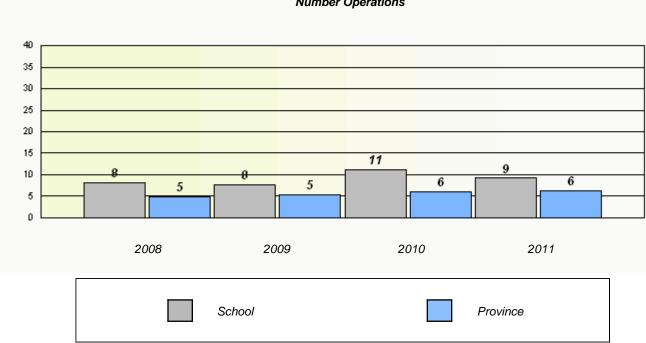
**Participation Rates** 

Number Operations





School #: 367 Holy Trinity Elementary

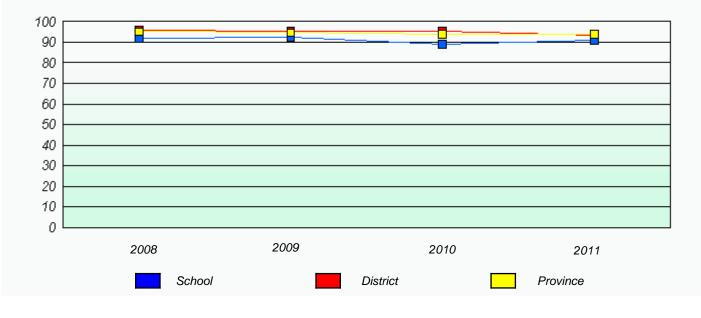


**Exemption Rates** 

Number Operations

**Participation Rates** 

**Number Operations** 



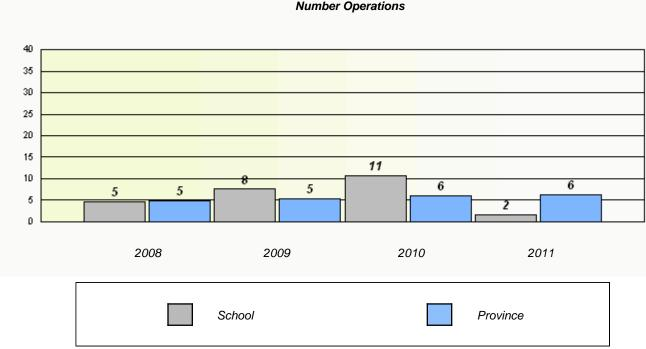


School #: 370 Stella Maris Academy

		Exempti	Un Nales								
			perations								
School data with 5 or fewer students withheld for reasons of confidentiality.											
20	008	2009	2010	2011							
				Province							
	Sch	001		Province							
		Participatio	n Rates	Participation Rates							
Number Operations											
	School data wit		erations rithheld for reasons of cor	nfidentiality.							
	School data wit			nfidentiality.							
	School data wit			nfidentiality.							
	School data wit			nfidentiality.							
	School data wit			nfidentiality.							
	School data wii			nfidentiality.							
2000	School data wit	th 5 or fewer students w	ithheld for reasons of cor								
2008	School data wit	th 5 or fewer students w		nfidentiality. 2011 Province							



School #: 371 Upper Gullies Elementary

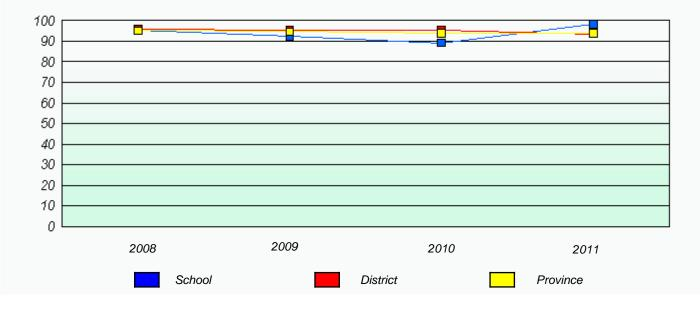


# **Exemption Rates**

Number Operations

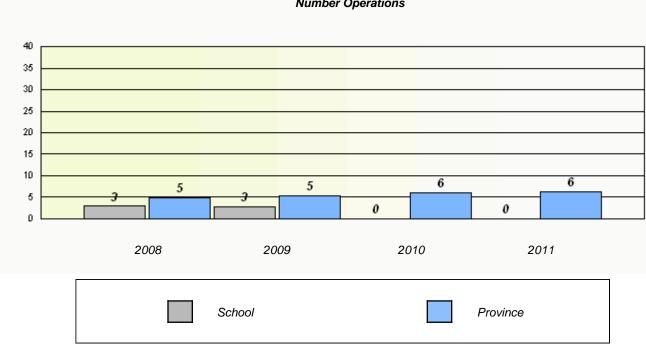
**Participation Rates** 

# **Number Operations**





School #: 372 St. Bernard's Elementary

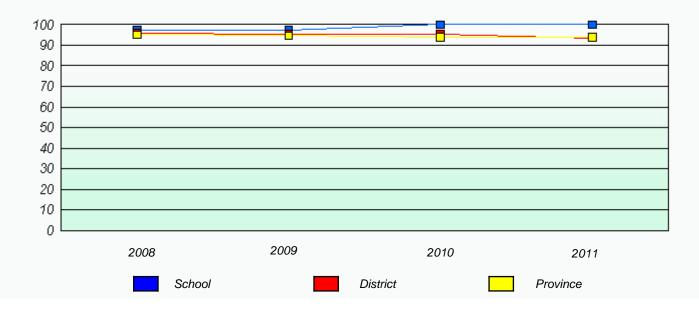


**Exemption Rates** 

Number Operations

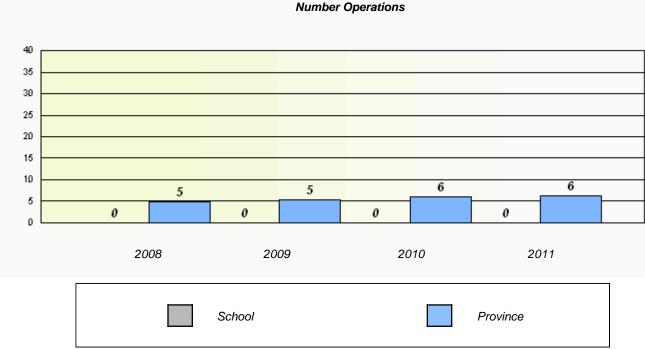
**Participation Rates** 

**Number Operations** 





School #: 427 Holy Name of Mary Academy



**Exemption Rates** 

Number Operations

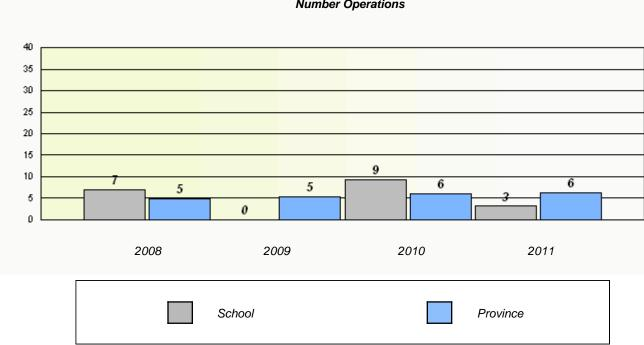
**Participation Rates** 

### **Number Operations**





School #: 429 **Clarenville Primary School** 



**Exemption Rates** 

Number Operations

**Participation Rates** 

**Number Operations** 



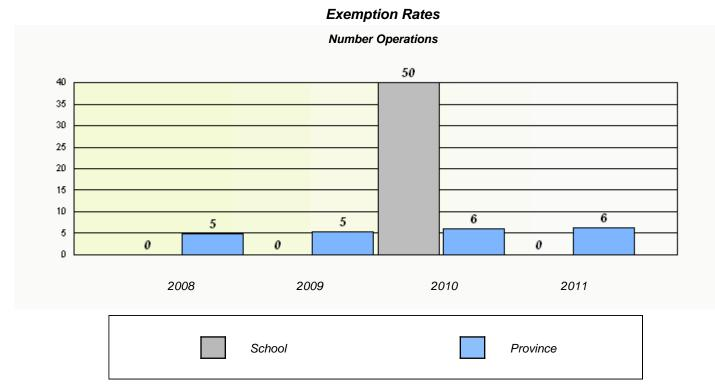


School #: 430 St. Mark's School

		Exemp	otion Rates		
		Numbe	er Operations		
	School data wi	ith 5 or fewer studen	nts withheld for reasons of c	onfidentiality.	
20	008	2009	2010	2011	
20		2009	2010	2011	7
		001		Province	
	Scho	001		11001100	
	Sch				
		Participat	tion Rates		
		Participat Number C	tion Rates Operations ts withheld for reasons of co		
		Participat Number C	Operations		
		Participat Number C	Operations		
		Participat Number C	Operations		
		Participat Number C	Operations		
		Participat Number C	Operations		
		Participat Number C	Operations		
2008		Participat Number C	Operations		

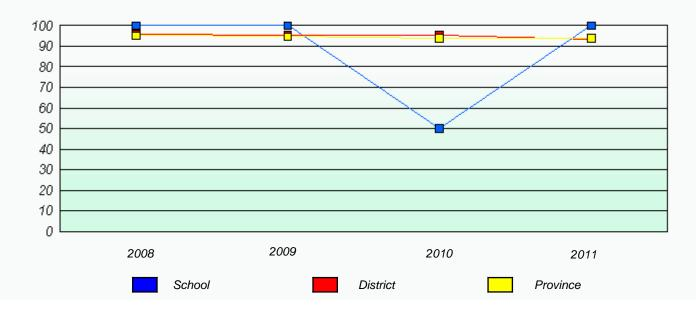


School #: 431 Southwest Arm Academy



**Participation Rates** 

# Number Operations

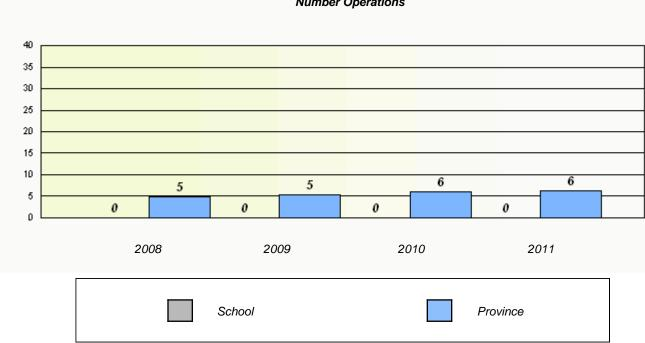


\* Number Operations are composite of Reasoning, Communication, Connection and Representations, and problem Solving.

Source: Division of Evaluation and Research, Department of Education



School #: 433 **Tricon Elementary** 



**Exemption Rates** 

Number Operations

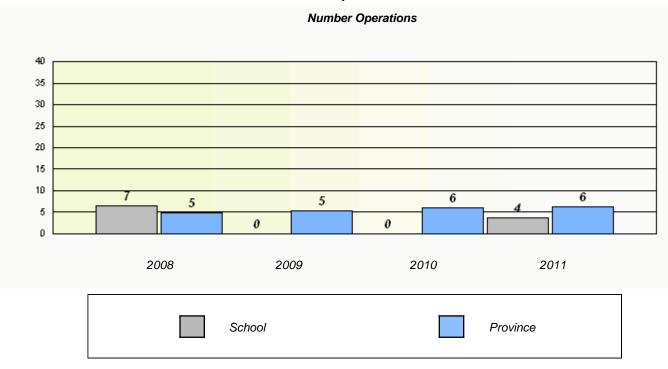
**Participation Rates** 

### **Number Operations**





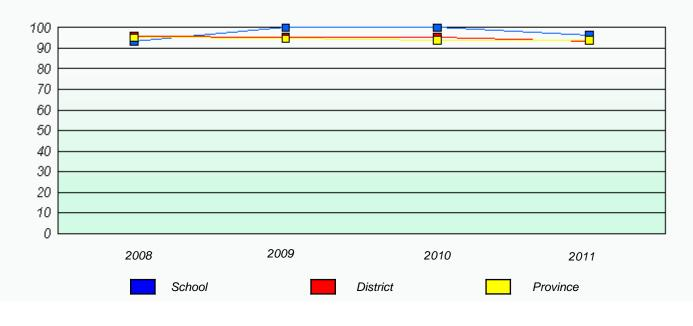
School #: 435 St. Anne's Academy



**Exemption Rates** 

**Participation Rates** 

Number Operations



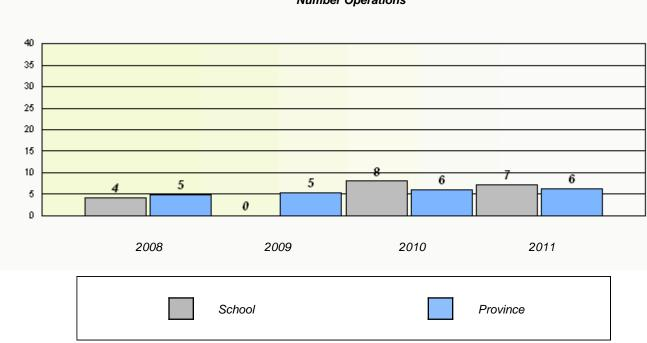


School #: 438 Epiphany Elementary

		Exempti	on Rates				
			operations				
	School data wi	th 5 or fewer students w	withheld for reasons of co.	nfidentiality.			
2(	008	2009	2010	2011			
	Scho	ool		Province			
Participation Rates Number Operations							
	School data with	h 5 or fewer students w	ithheld for reasons of con	fidentiality.			
2008	School	2009	2010	2011 Province			



School #: 442 Persalvic Elementary



**Exemption Rates** 

Number Operations

**Participation Rates** 

### **Number Operations**

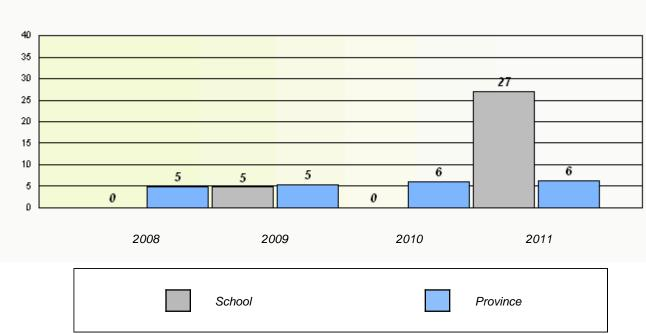




#### Primary Mathematics 4 Year Provincial Assessment, June 2011

## District 4 - Eastern

School #: 444 Cabot Academy

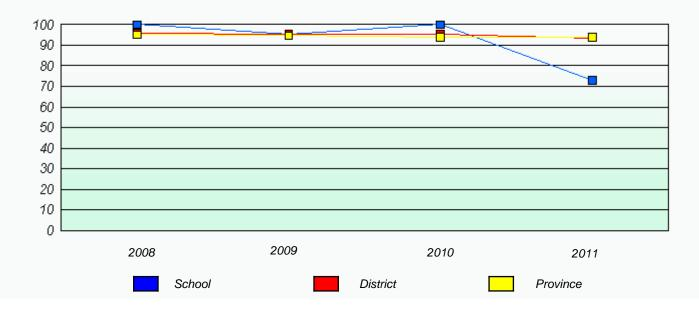


**Exemption Rates** 

**Number Operations** 

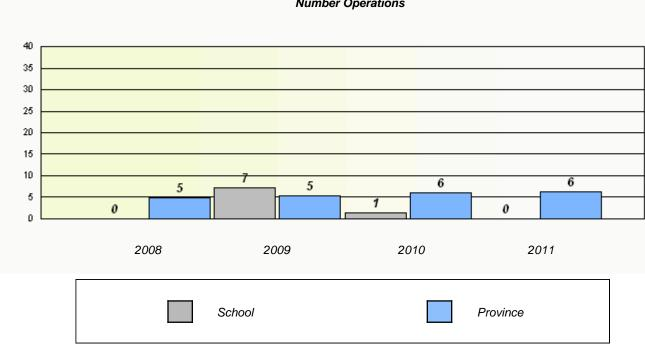
**Participation Rates** 

Number Operations





School #: 446 Whitbourne Elementary

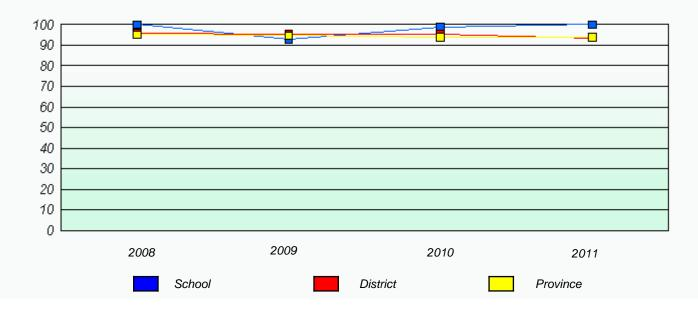


**Exemption Rates** 

Number Operations

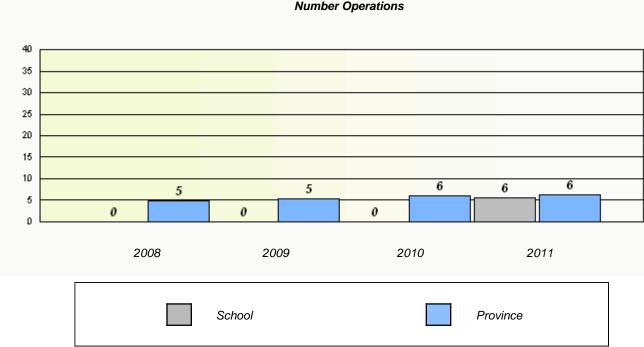
**Participation Rates** 

**Number Operations** 





School #: 447 Baltimore School Complex

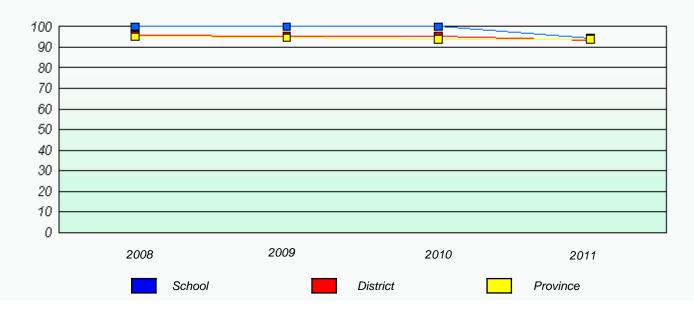


**Exemption Rates** 

Number Operations

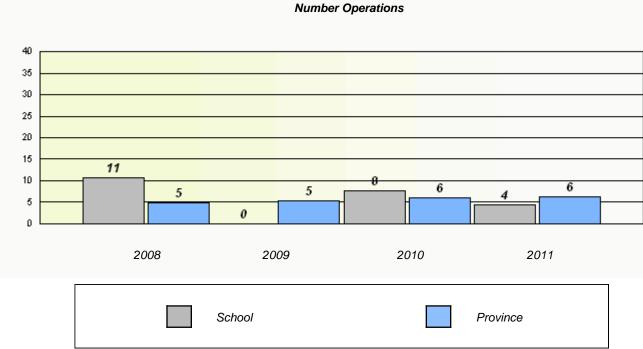
**Participation Rates** 

# **Number Operations**





School #: 466 Macpherson Elementary



Exemption Rates

Participation Rates

Number Operations

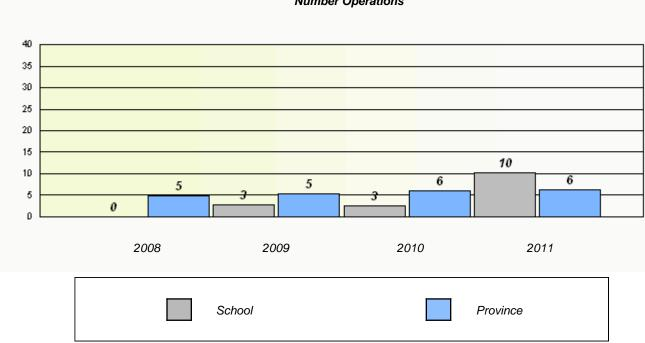


\* Number Operations are composite of Reasoning, Communication, Connection and Representations, and problem Solving.

Source: Division of Evaluation and Research, Department of Education



School #: 468 Hazelwood Elementary

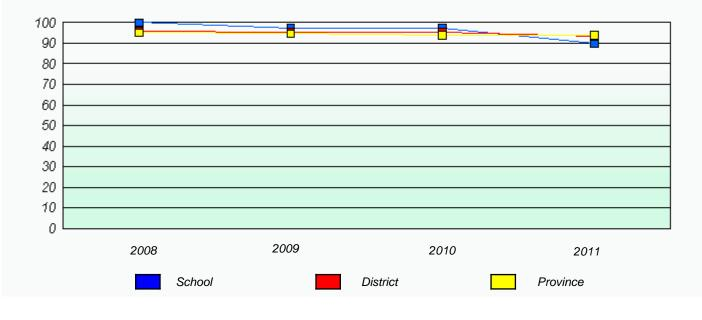


**Exemption Rates** 

Number Operations

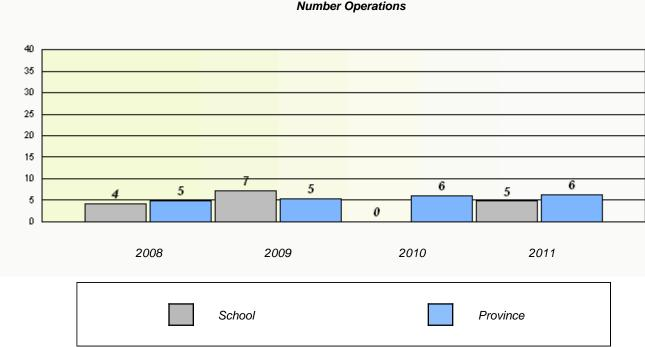
**Participation Rates** 

### **Number Operations**





School #: 473 Cape St. Francis Elementary

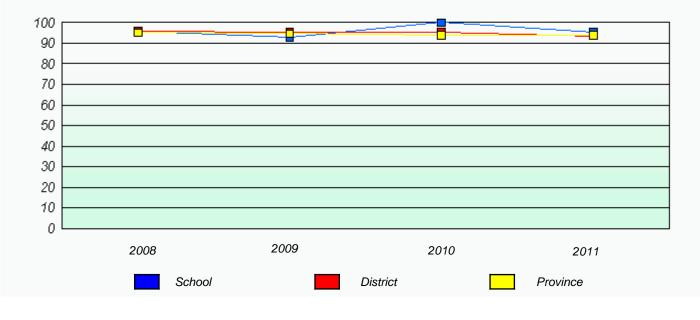


# **Exemption Rates**

Number Operations

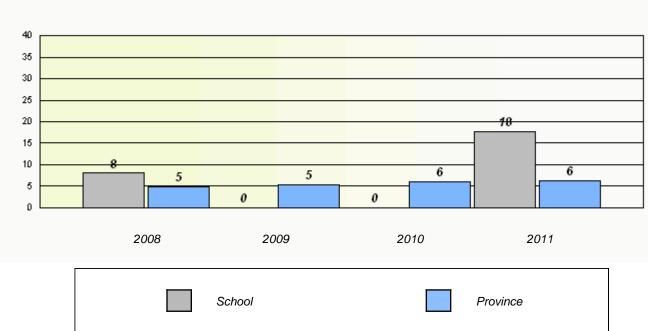
**Participation Rates** 

# **Number Operations**





School #: 924 Tricentia Academy



**Exemption Rates** 

**Number Operations** 

**Participation Rates** 

### Number Operations

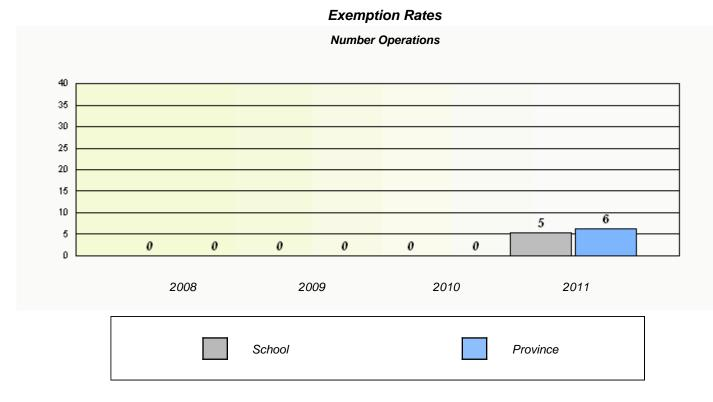


\* Number Operations are composite of Reasoning, Communication, Connection and Representations, and problem Solving.

Source: Division of Evaluation and Research, Department of Education



School #: 951 Paradise Elementary



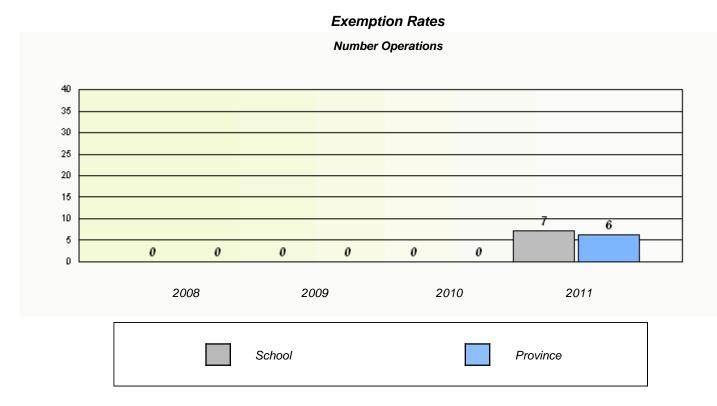
**Participation Rates** 

# Number Operations





School #: 952 Elizabeth Park Elementary School



**Participation Rates** 

#### Number Operations

