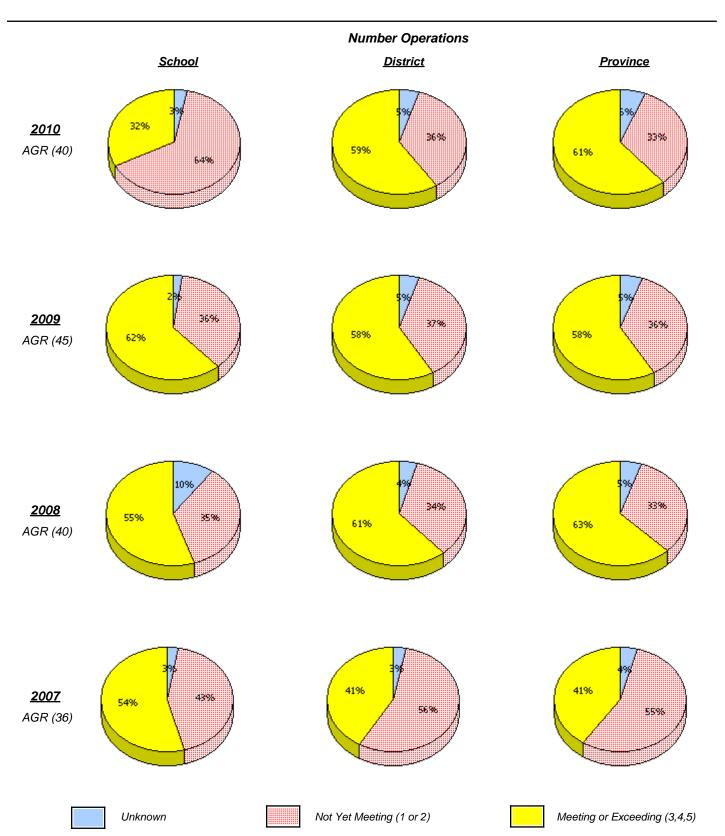


(average scores)

District 4 - Eastern

School #: 213 La

Lake Academy



^{*} In some cases, CRT numbers may exceed AGR numbers based on late enrolments. Pie chart is based on the number of students who wrote the CRT.

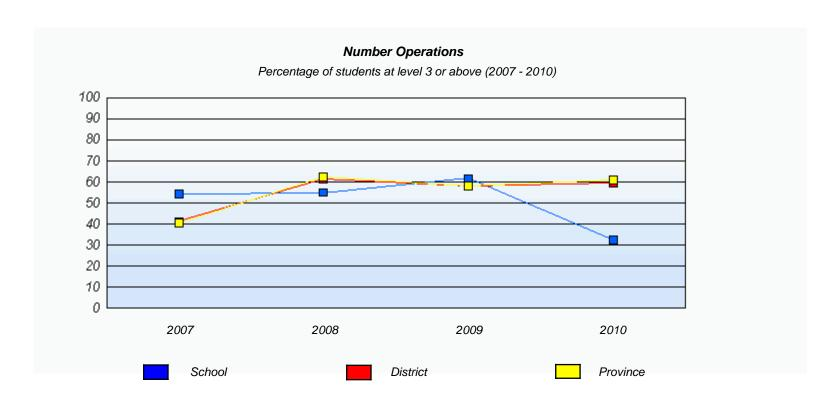
^{*} Number Operations score is composite of Reasoning, Communication, Connections and Representations, and Problem Solving.



(average scores)

District 4 - Eastern

School #: 213 Lake Academy



214

^{*} In some cases, CRT numbers may exceed AGR numbers based on late enrolments. Pie chart is based on the number of students who wrote the CRT.

^{*} Number Operations score is composite of Reasoning, Communication, Connections and Representations, and Problem Solving.

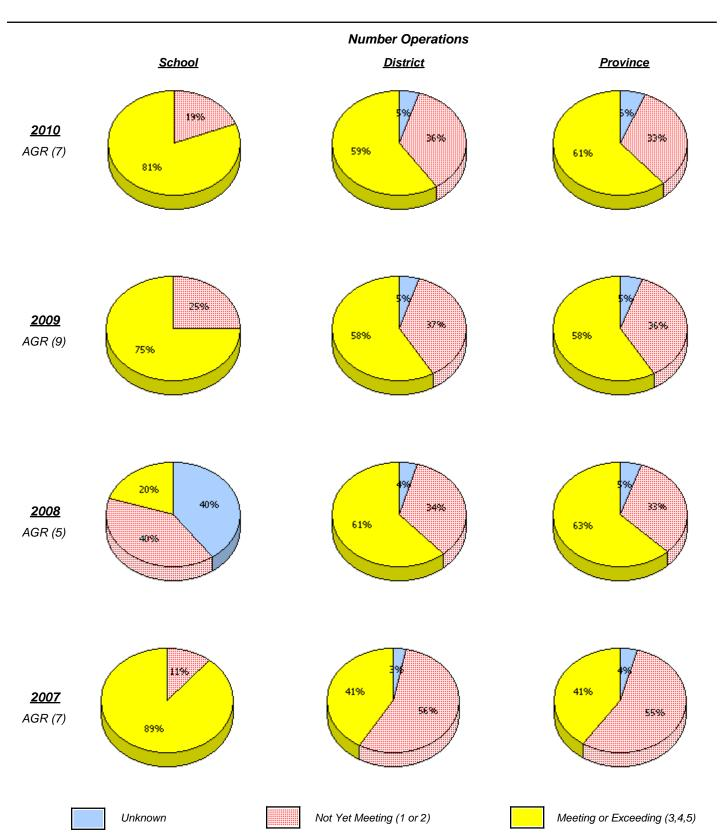


(average scores)

District 4 - Eastern

School #: 218

St. Joseph's Academy



^{*} In some cases, CRT numbers may exceed AGR numbers based on late enrolments. Pie chart is based on the number of students who wrote the CRT.

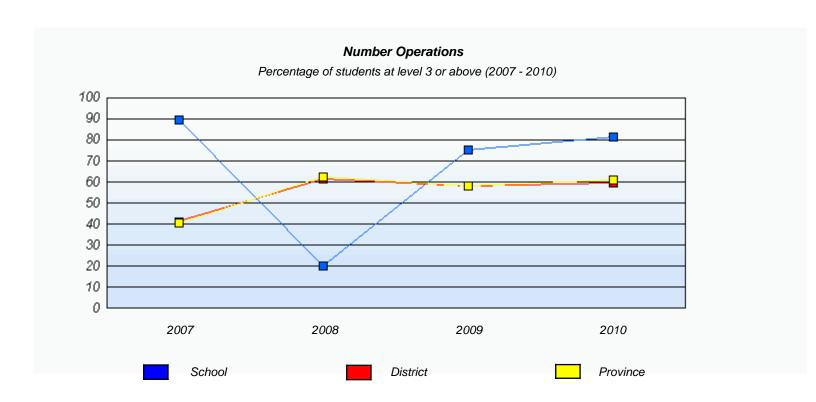
^{*} Number Operations score is composite of Reasoning, Communication, Connections and Representations, and Problem Solving.



(average scores)

District 4 - Eastern

School #: 218 St. Joseph's Academy



^{*} In some cases, CRT numbers may exceed AGR numbers based on late enrolments. Pie chart is based on the number of students who wrote the CRT.

^{*} Number Operations score is composite of Reasoning, Communication, Connections and Representations, and Problem Solving.

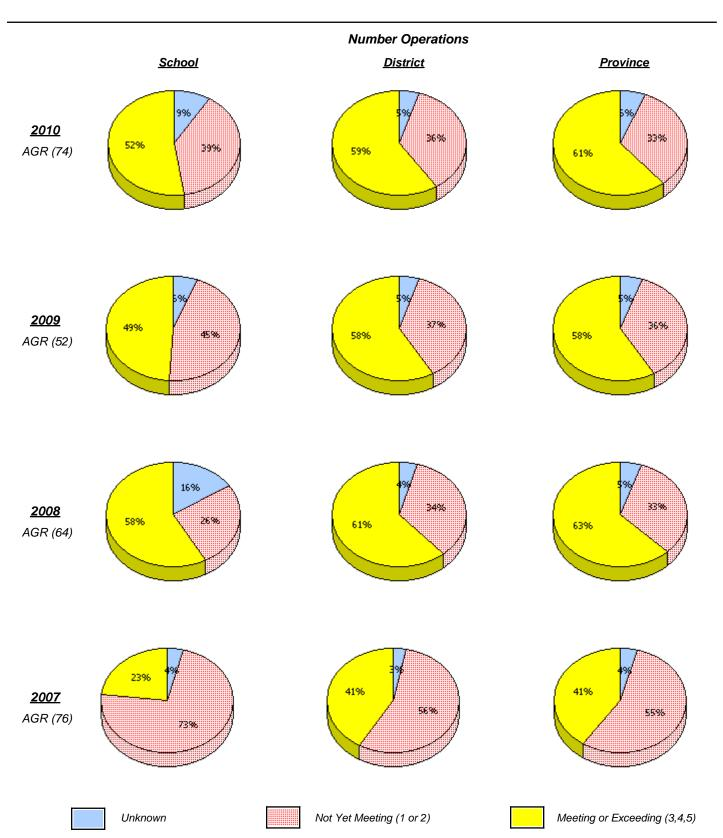


(average scores)

District 4 - Eastern

School #: 220

Sacred Heart Academy



^{*} In some cases, CRT numbers may exceed AGR numbers based on late enrolments. Pie chart is based on the number of students who wrote the CRT.

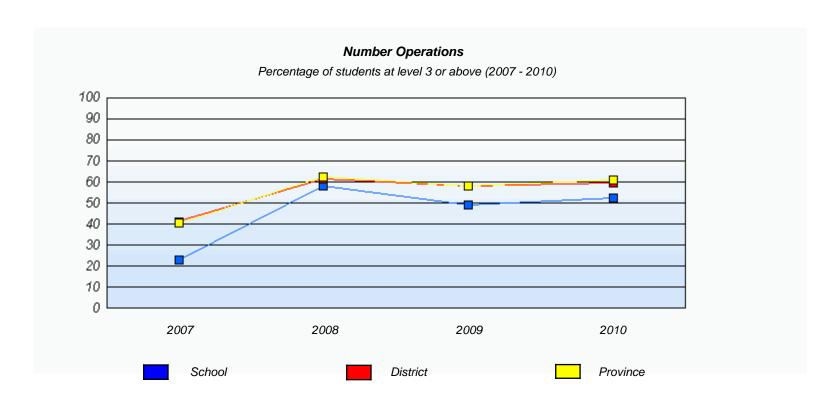
^{*} Number Operations score is composite of Reasoning, Communication, Connections and Representations, and Problem Solving.



(average scores)

District 4 - Eastern

School #: 220 Sacred Heart Academy



^{*} In some cases, CRT numbers may exceed AGR numbers based on late enrolments. Pie chart is based on the number of students who wrote the CRT.

^{*} Number Operations score is composite of Reasoning, Communication, Connections and Representations, and Problem Solving.

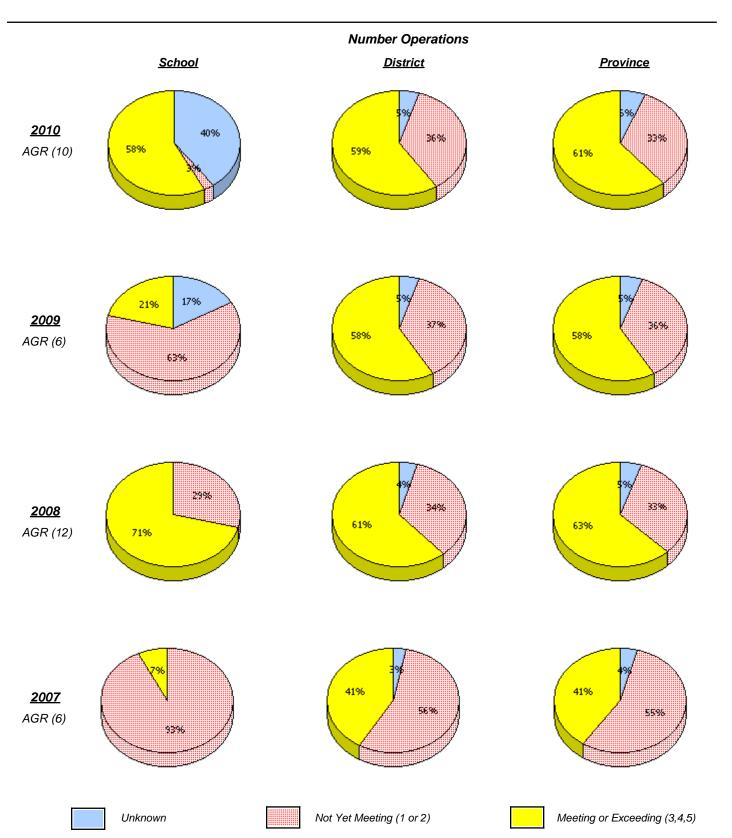


(average scores)

District 4 - Eastern

School #: 223

Christ the King School



^{*} In some cases, CRT numbers may exceed AGR numbers based on late enrolments. Pie chart is based on the number of students who wrote the CRT.

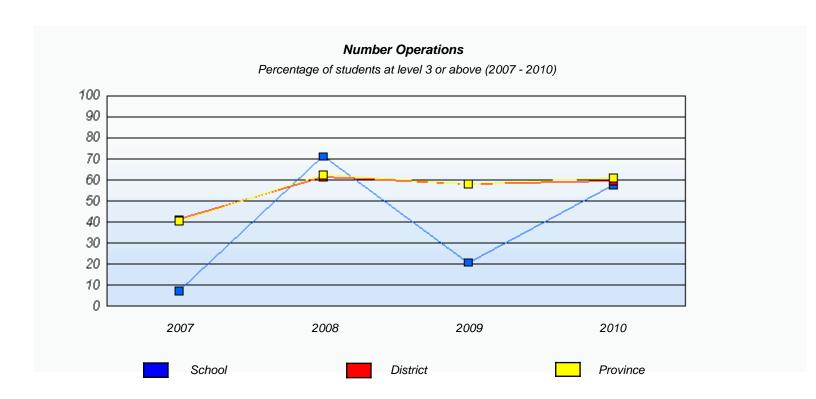
^{*} Number Operations score is composite of Reasoning, Communication, Connections and Representations, and Problem Solving.



(average scores)

District 4 - Eastern

School #: 223 Christ the King School



^{*} In some cases, CRT numbers may exceed AGR numbers based on late enrolments. Pie chart is based on the number of students who wrote the CRT.

^{*} Number Operations score is composite of Reasoning, Communication, Connections and Representations, and Problem Solving.

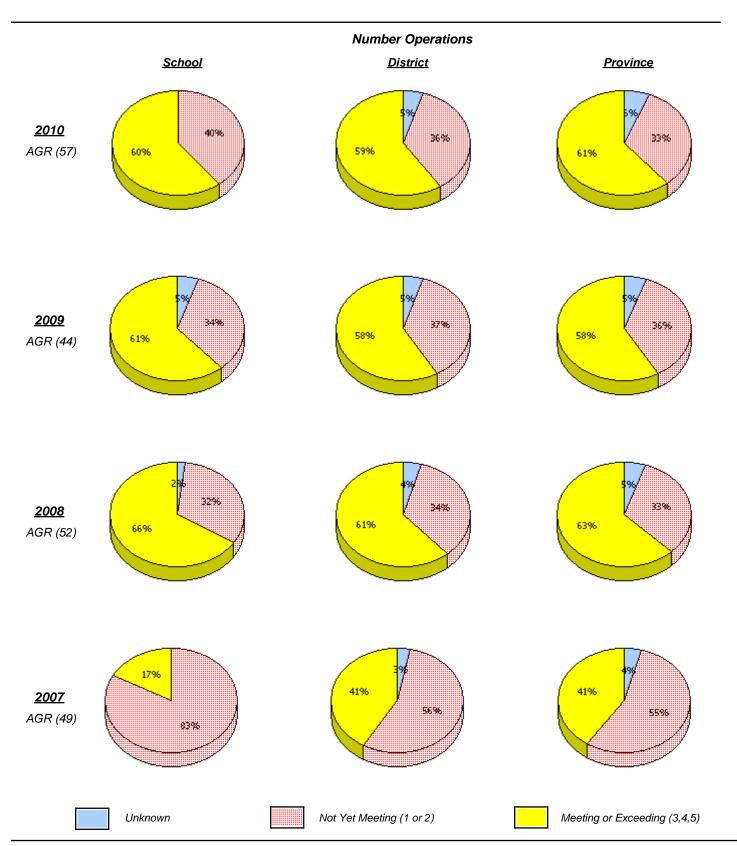


(average scores)

District 4 - Eastern

School #: 224

Donald C. Jamieson Academy



^{*} In some cases, CRT numbers may exceed AGR numbers based on late enrolments. Pie chart is based on the number of students who wrote the CRT.

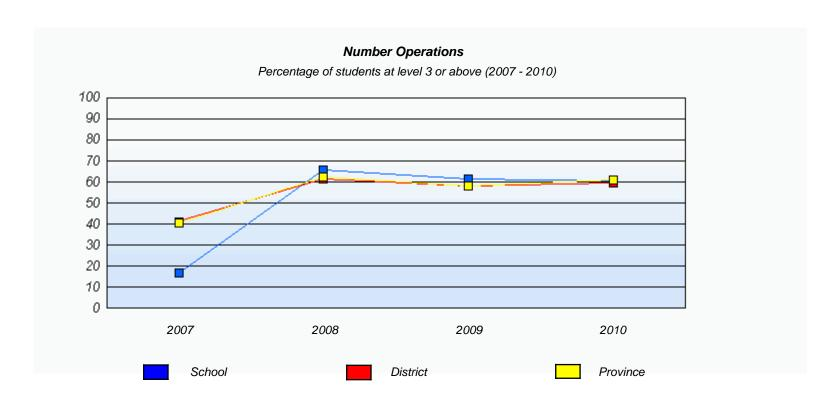
^{*} Number Operations score is composite of Reasoning, Communication, Connections and Representations, and Problem Solving.



(average scores)

District 4 - Eastern

School #: 224 Donald C. Jamieson Academy



^{*} In some cases, CRT numbers may exceed AGR numbers based on late enrolments. Pie chart is based on the number of students who wrote the CRT.

^{*} Number Operations score is composite of Reasoning, Communication, Connections and Representations, and Problem Solving.

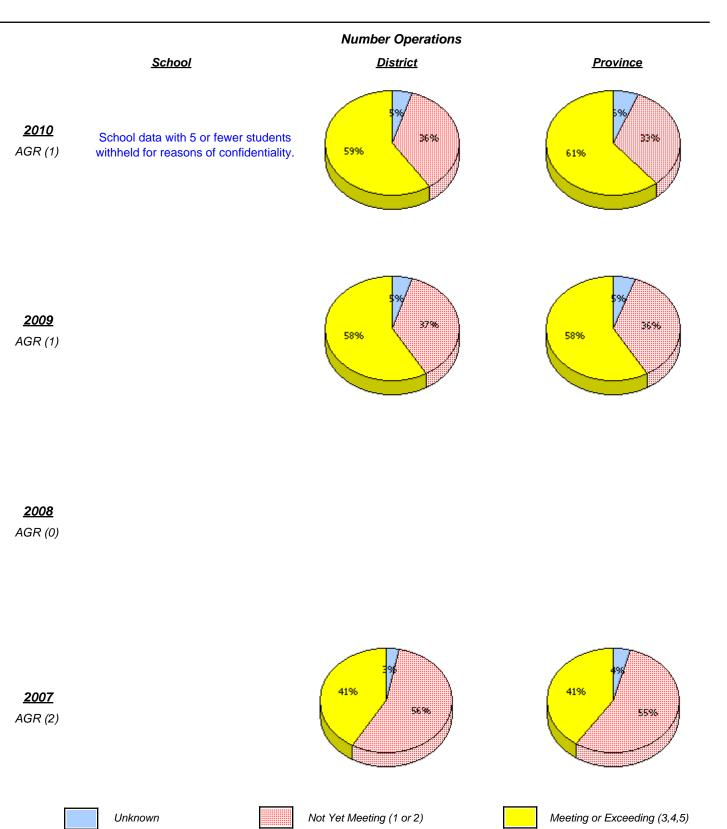


(average scores)

District 4 - Eastern

School #: 225

St. Anne's School



^{*} In some cases, CRT numbers may exceed AGR numbers based on late enrolments. Pie chart is based on the number of students who wrote the CRT.

^{*} Number Operations score is composite of Reasoning, Communication, Connections and Representations, and Problem Solving.



(average scores)

District 4 - Eastern

School #: 225 St. Anne's School

	Number Percentage of students at	Operations t level 3 or above (2007 -	2010)
School da	ta with 5 or fewer students	withheld for reasons of o	confidentiality.
2007	2008	2009	2010
School		District	Province

^{*} In some cases, CRT numbers may exceed AGR numbers based on late enrolments. Pie chart is based on the number of students who wrote the CRT.

^{*} Number Operations score is composite of Reasoning, Communication, Connections and Representations, and Problem Solving.

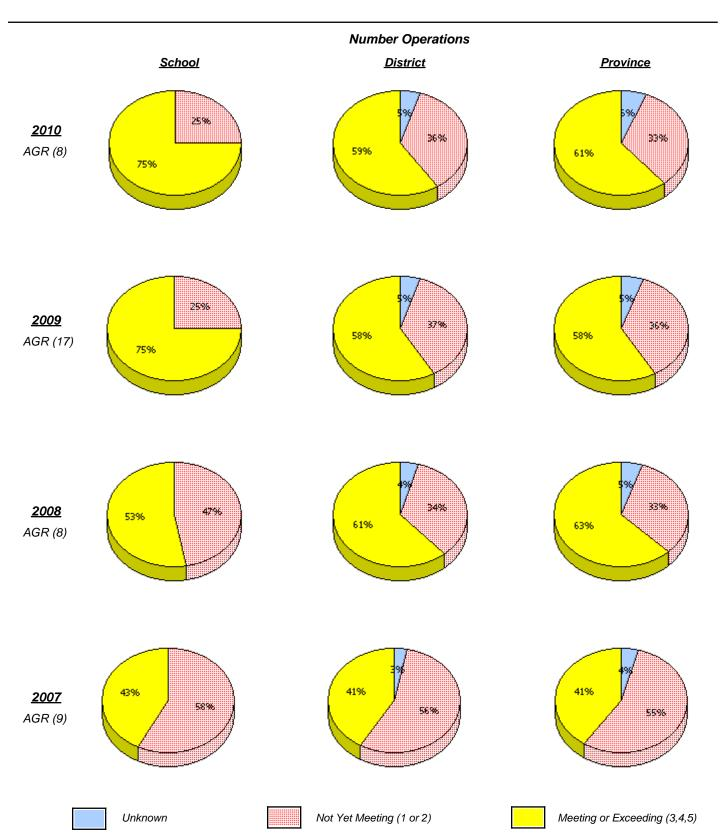


(average scores)

District 4 - Eastern

School #: 226

Fortune Bay Academy



^{*} In some cases, CRT numbers may exceed AGR numbers based on late enrolments. Pie chart is based on the number of students who wrote the CRT.

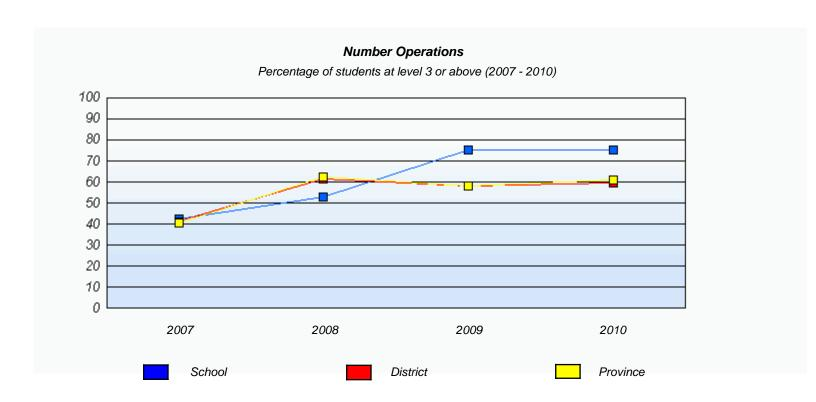
^{*} Number Operations score is composite of Reasoning, Communication, Connections and Representations, and Problem Solving.



(average scores)

District 4 - Eastern

School #: 226 Fortune Bay Academy



^{*} In some cases, CRT numbers may exceed AGR numbers based on late enrolments. Pie chart is based on the number of students who wrote the CRT.

^{*} Number Operations score is composite of Reasoning, Communication, Connections and Representations, and Problem Solving.

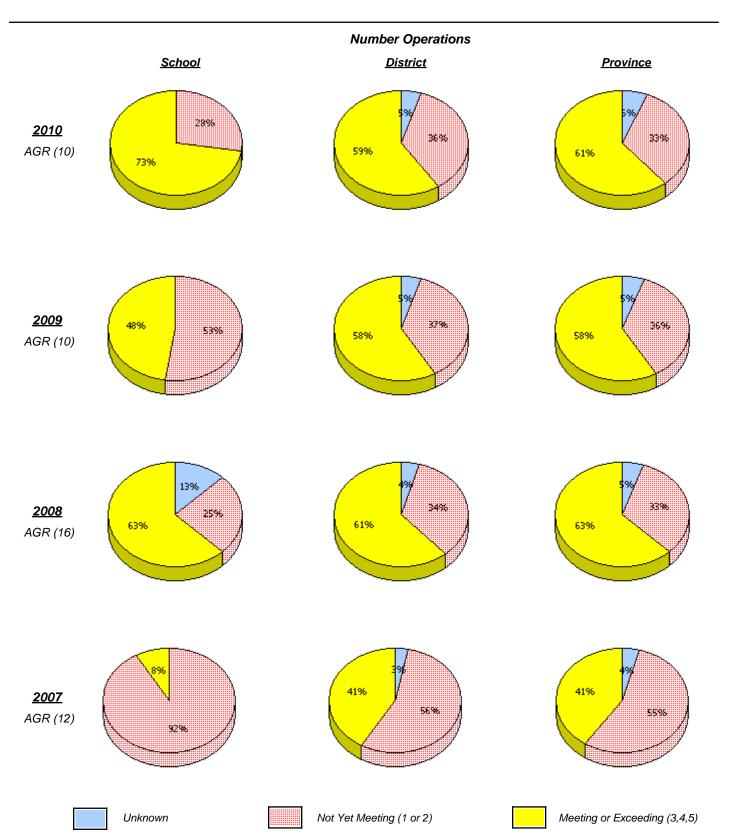


(average scores)

District 4 - Eastern

School #: 228

St. Lawrence Academy



^{*} In some cases, CRT numbers may exceed AGR numbers based on late enrolments. Pie chart is based on the number of students who wrote the CRT.

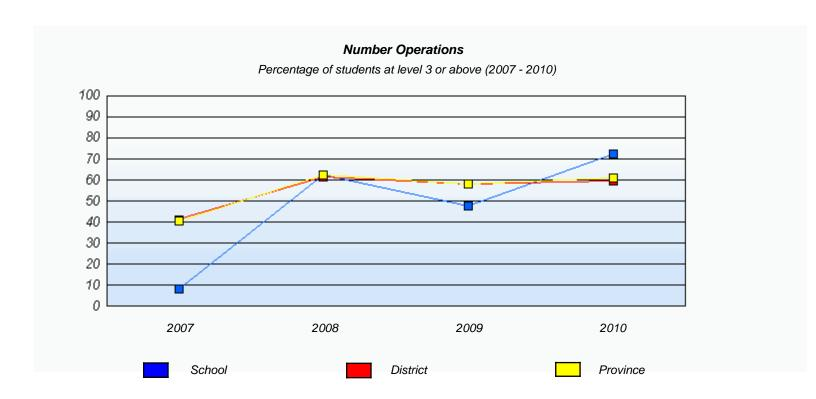
^{*} Number Operations score is composite of Reasoning, Communication, Connections and Representations, and Problem Solving.



(average scores)

District 4 - Eastern

School #: 228 St. Lawrence Academy



^{*} In some cases, CRT numbers may exceed AGR numbers based on late enrolments. Pie chart is based on the number of students who wrote the CRT.

^{*} Number Operations score is composite of Reasoning, Communication, Connections and Representations, and Problem Solving.

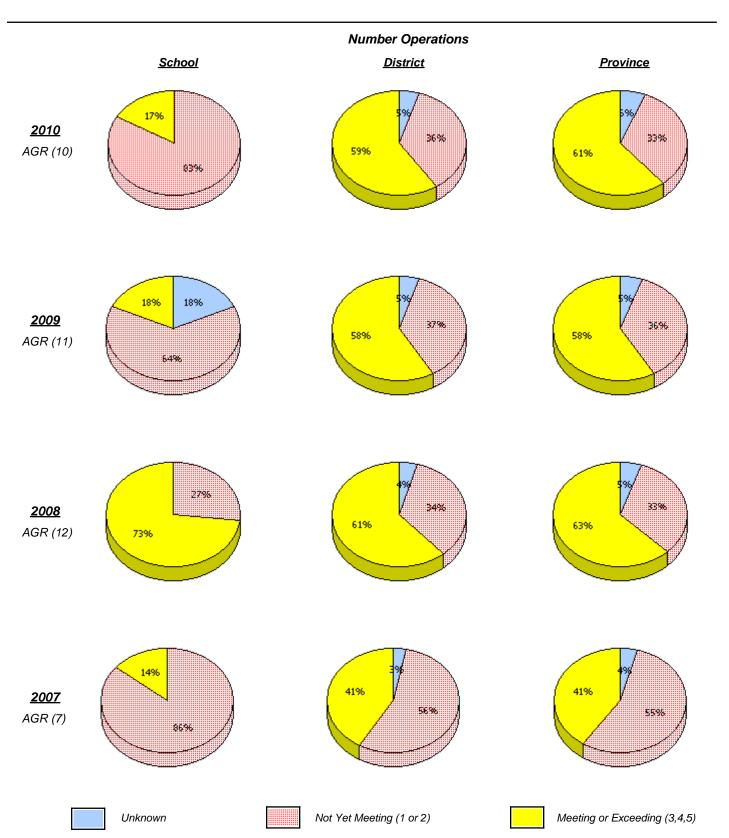


(average scores)

District 4 - Eastern

School #: 229

St. Joseph's All Grade



^{*} In some cases, CRT numbers may exceed AGR numbers based on late enrolments. Pie chart is based on the number of students who wrote the CRT.

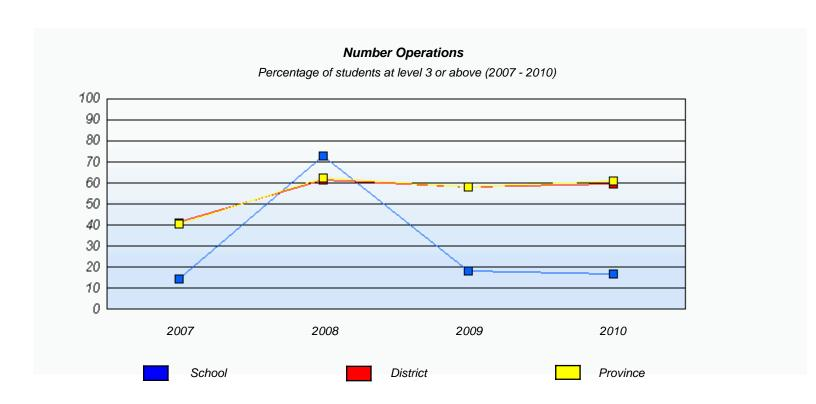
^{*} Number Operations score is composite of Reasoning, Communication, Connections and Representations, and Problem Solving.



(average scores)

District 4 - Eastern

School #: 229 St. Joseph's All Grade



^{*} In some cases, CRT numbers may exceed AGR numbers based on late enrolments. Pie chart is based on the number of students who wrote the CRT.

^{*} Number Operations score is composite of Reasoning, Communication, Connections and Representations, and Problem Solving.

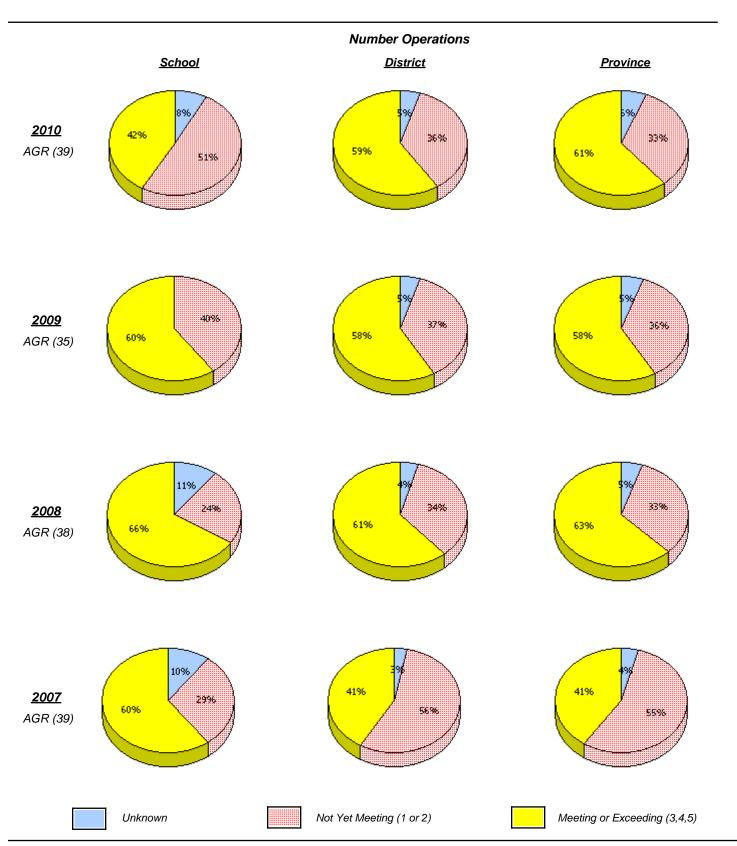


(average scores)

District 4 - Eastern

School #: 232

Matthew Elementary School



^{*} In some cases, CRT numbers may exceed AGR numbers based on late enrolments. Pie chart is based on the number of students who wrote the CRT.

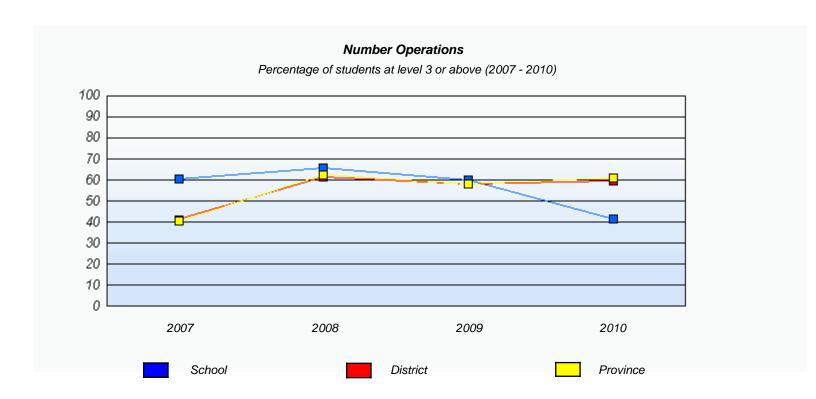
^{*} Number Operations score is composite of Reasoning, Communication, Connections and Representations, and Problem Solving.



(average scores)

District 4 - Eastern

School #: 232 Matthew Elementary School



232

^{*} In some cases, CRT numbers may exceed AGR numbers based on late enrolments. Pie chart is based on the number of students who wrote the CRT.

^{*} Number Operations score is composite of Reasoning, Communication, Connections and Representations, and Problem Solving.

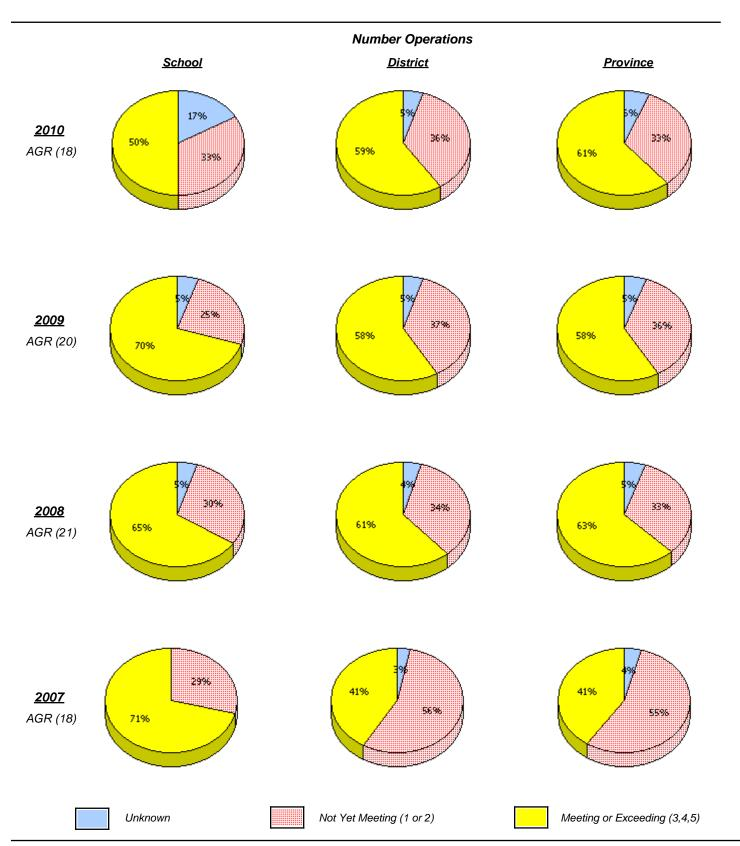


(average scores)

District 4 - Eastern

School #: 234

Catalina Elementary School



^{*} In some cases, CRT numbers may exceed AGR numbers based on late enrolments. Pie chart is based on the number of students who wrote the CRT.

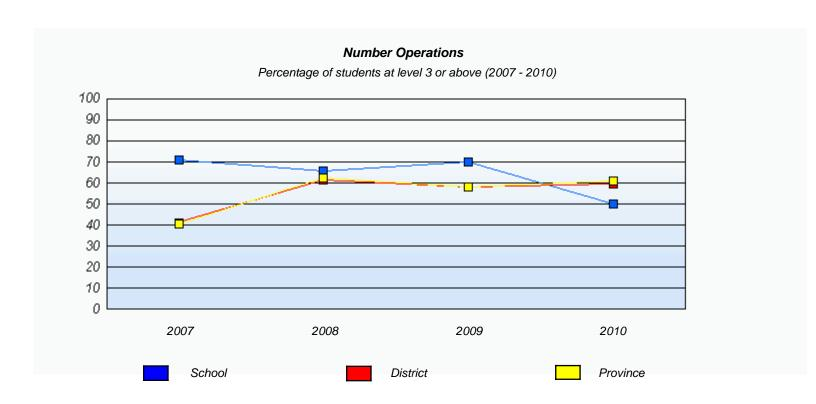
^{*} Number Operations score is composite of Reasoning, Communication, Connections and Representations, and Problem Solving.



(average scores)

District 4 - Eastern

School #: 234 Catalina Elementary School



234

^{*} In some cases, CRT numbers may exceed AGR numbers based on late enrolments. Pie chart is based on the number of students who wrote the CRT.

^{*} Number Operations score is composite of Reasoning, Communication, Connections and Representations, and Problem Solving.

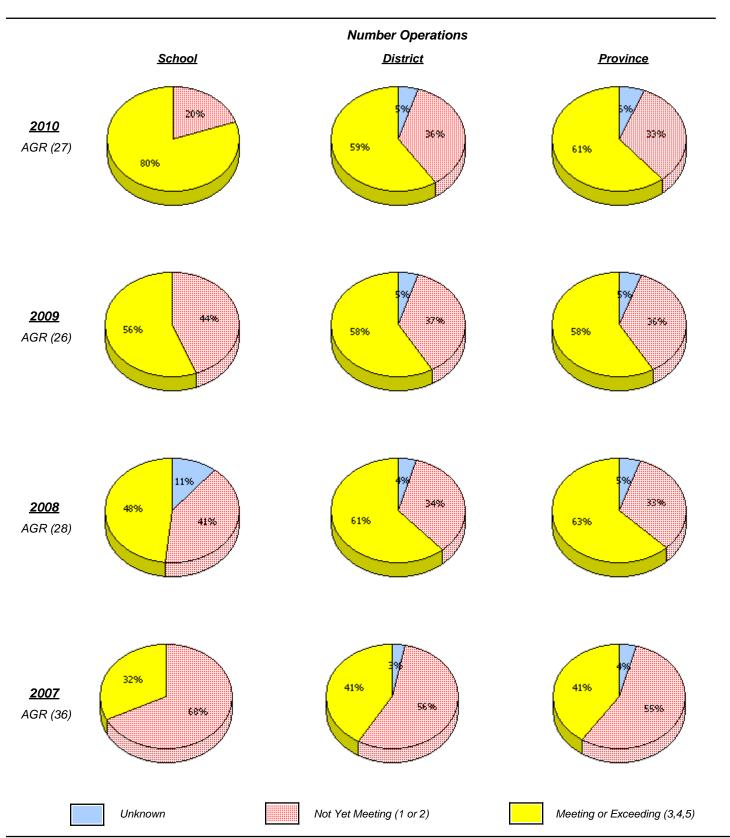


(average scores)

District 4 - Eastern

School #: 237

Anthony Paddon Elementary



^{*} In some cases, CRT numbers may exceed AGR numbers based on late enrolments. Pie chart is based on the number of students who wrote the CRT.

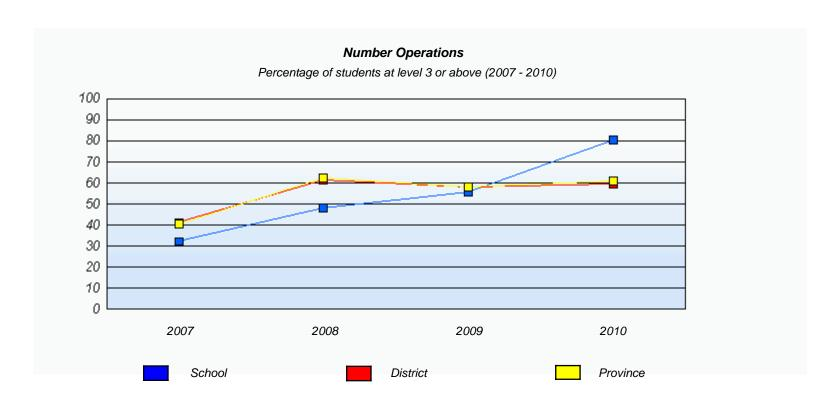
^{*} Number Operations score is composite of Reasoning, Communication, Connections and Representations, and Problem Solving.



(average scores)

District 4 - Eastern

School #: 237 Anthony Paddon Elementary



^{*} In some cases, CRT numbers may exceed AGR numbers based on late enrolments. Pie chart is based on the number of students who wrote the CRT.

^{*} Number Operations score is composite of Reasoning, Communication, Connections and Representations, and Problem Solving.

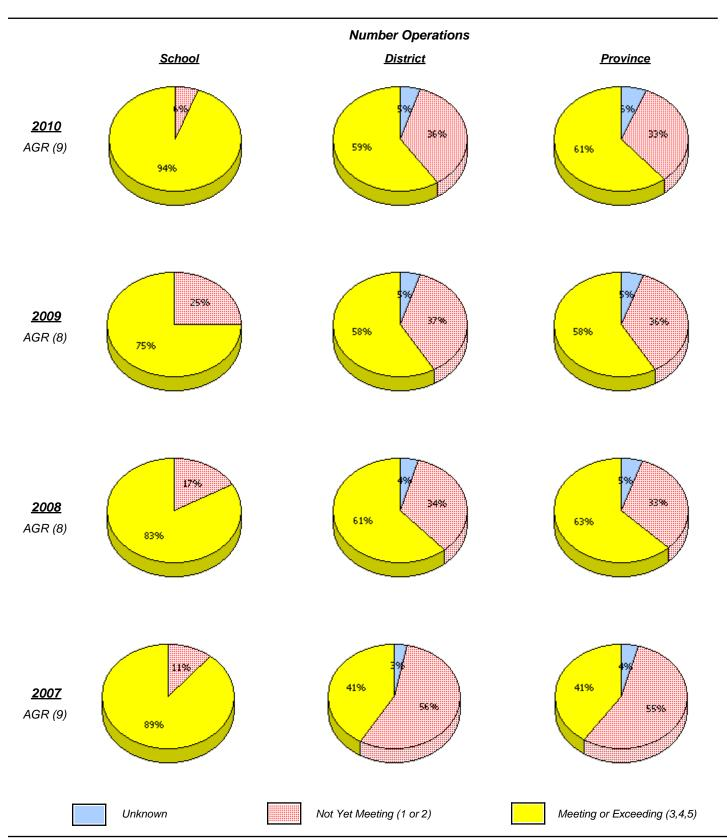


(average scores)

District 4 - Eastern

School #: 240

Bishop White School



^{*} In some cases, CRT numbers may exceed AGR numbers based on late enrolments. Pie chart is based on the number of students who wrote the CRT.

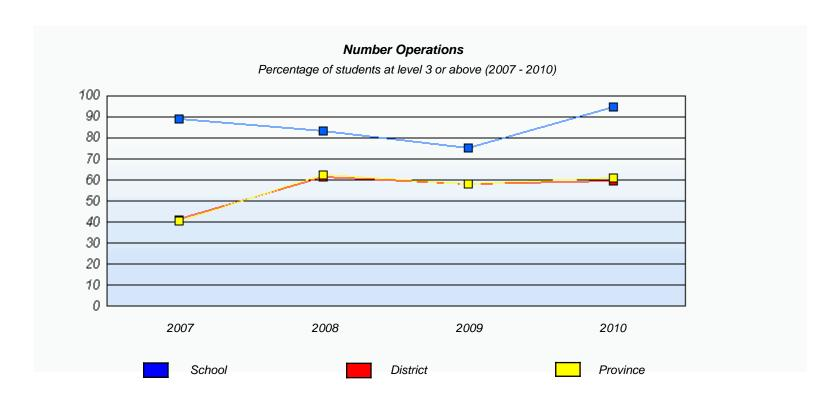
^{*} Number Operations score is composite of Reasoning, Communication, Connections and Representations, and Problem Solving.



(average scores)

District 4 - Eastern

School #: 240 Bishop White School



238

^{*} In some cases, CRT numbers may exceed AGR numbers based on late enrolments. Pie chart is based on the number of students who wrote the CRT.

^{*} Number Operations score is composite of Reasoning, Communication, Connections and Representations, and Problem Solving.

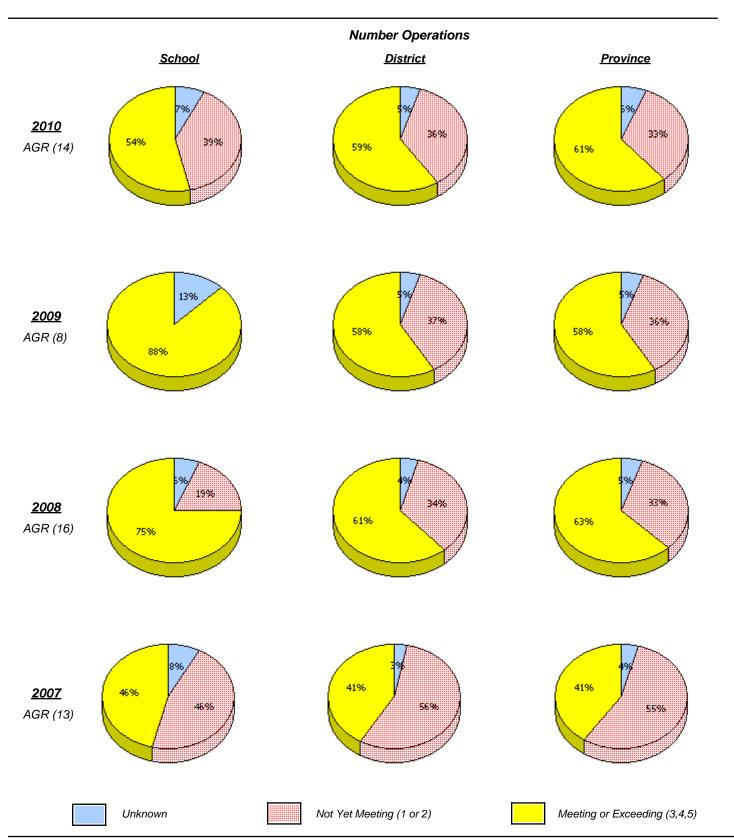


(average scores)

District 4 - Eastern

School #: 242

Random Island Academy



^{*} In some cases, CRT numbers may exceed AGR numbers based on late enrolments. Pie chart is based on the number of students who wrote the CRT.

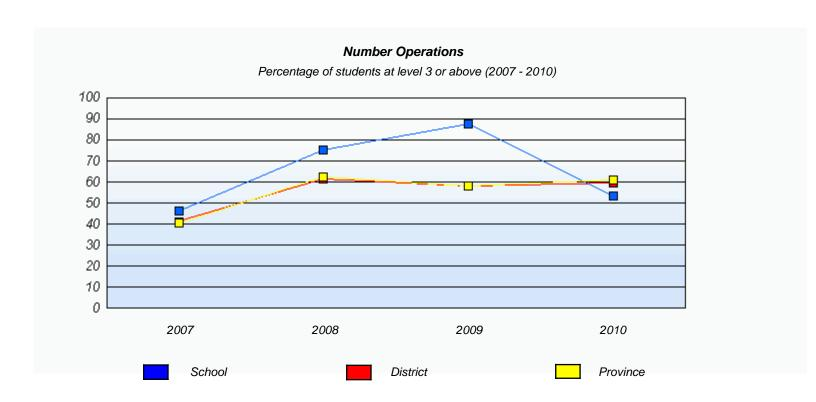
^{*} Number Operations score is composite of Reasoning, Communication, Connections and Representations, and Problem Solving.



(average scores)

District 4 - Eastern

School #: 242 Random Island Academy



^{*} In some cases, CRT numbers may exceed AGR numbers based on late enrolments. Pie chart is based on the number of students who wrote the CRT.

^{*} Number Operations score is composite of Reasoning, Communication, Connections and Representations, and Problem Solving.

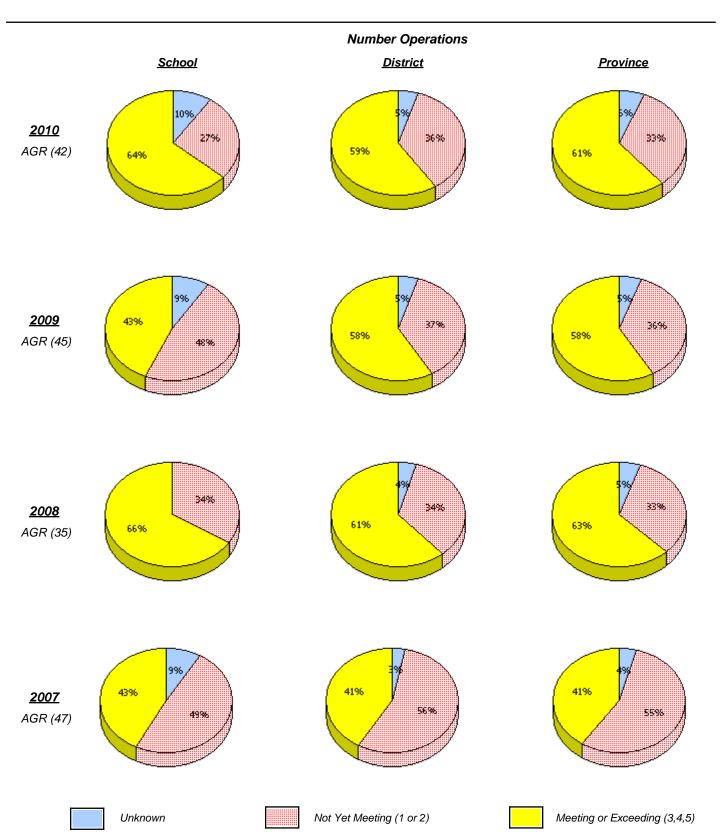


(average scores)

District 4 - Eastern

School #: 243

Balbo Elementary School



^{*} In some cases, CRT numbers may exceed AGR numbers based on late enrolments. Pie chart is based on the number of students who wrote the CRT.

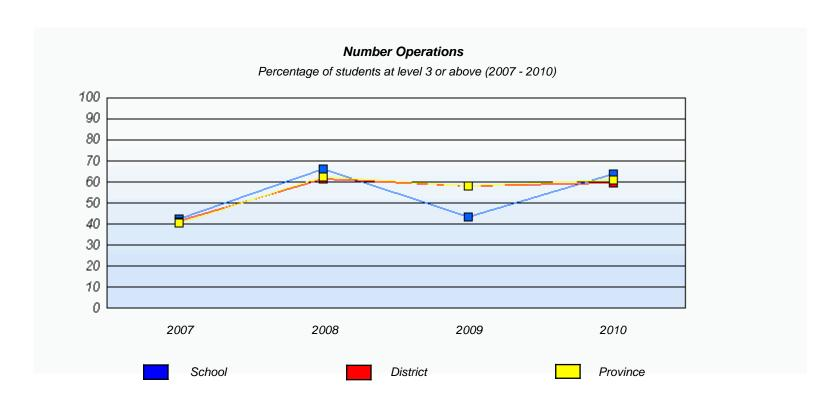
^{*} Number Operations score is composite of Reasoning, Communication, Connections and Representations, and Problem Solving.



(average scores)

District 4 - Eastern

School #: 243 Balbo Elementary School



^{*} In some cases, CRT numbers may exceed AGR numbers based on late enrolments. Pie chart is based on the number of students who wrote the CRT.

^{*} Number Operations score is composite of Reasoning, Communication, Connections and Representations, and Problem Solving.

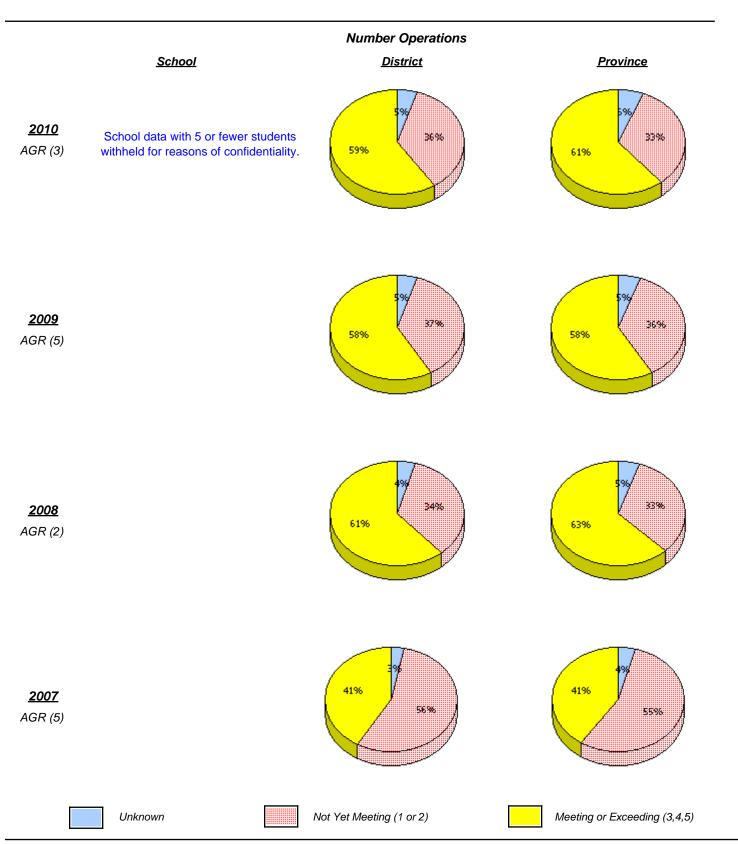


(average scores)

District 4 - Eastern

School #: 246

Swift Current Academy



^{*} In some cases, CRT numbers may exceed AGR numbers based on late enrolments. Pie chart is based on the number of students who wrote the CRT.

^{*} Number Operations score is composite of Reasoning, Communication, Connections and Representations, and Problem Solving.



(average scores)

District 4 - Eastern

School #: 246 Swift Current Academy

		ber Operations	
Perce	entage of studen	ts at level 3 or above (2007 -	2010)
School data with	n 5 or fewer stud	ents withheld for reasons of c	onfidentiality.
2007	2008	2009	2010
School		District	Province

^{*} In some cases, CRT numbers may exceed AGR numbers based on late enrolments. Pie chart is based on the number of students who wrote the CRT.

^{*} Number Operations score is composite of Reasoning, Communication, Connections and Representations, and Problem Solving.

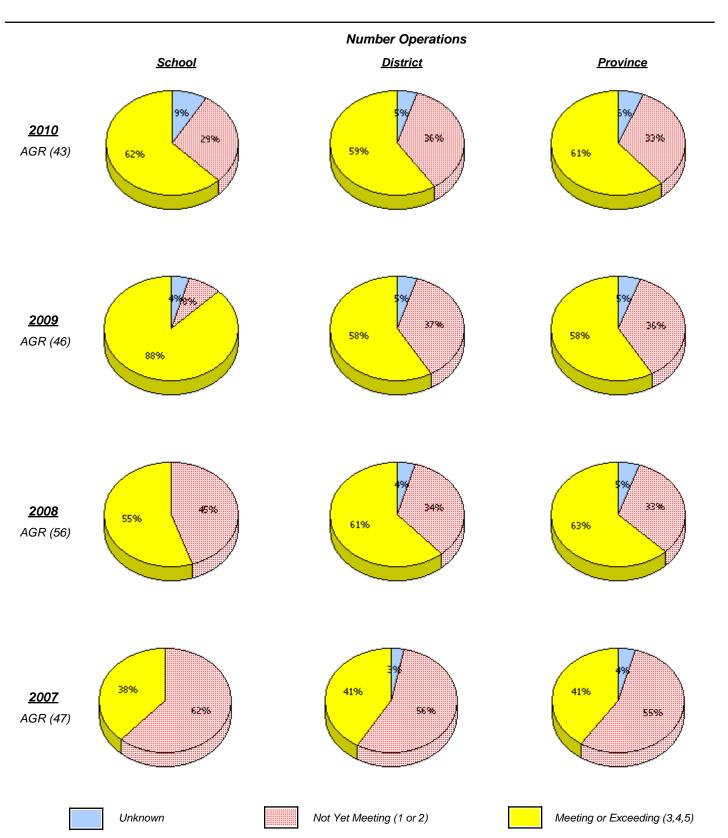


(average scores)

District 4 - Eastern

School #: 254

Davis Elementary



^{*} In some cases, CRT numbers may exceed AGR numbers based on late enrolments. Pie chart is based on the number of students who wrote the CRT.

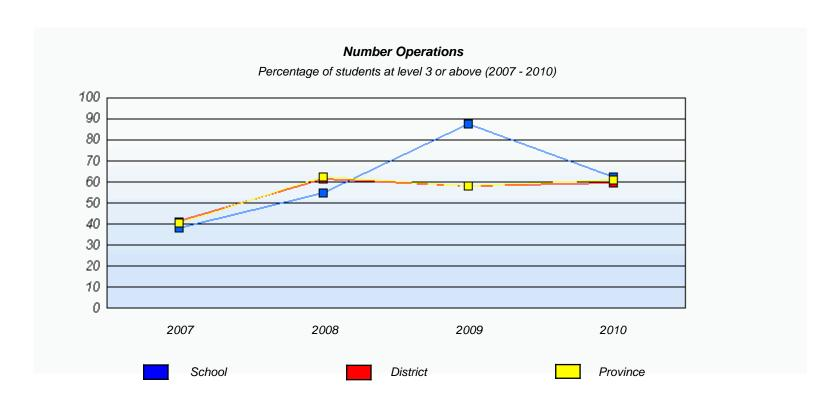
^{*} Number Operations score is composite of Reasoning, Communication, Connections and Representations, and Problem Solving.



(average scores)

District 4 - Eastern

School #: 254 Davis Elementary



^{*} In some cases, CRT numbers may exceed AGR numbers based on late enrolments. Pie chart is based on the number of students who wrote the CRT.

^{*} Number Operations score is composite of Reasoning, Communication, Connections and Representations, and Problem Solving.

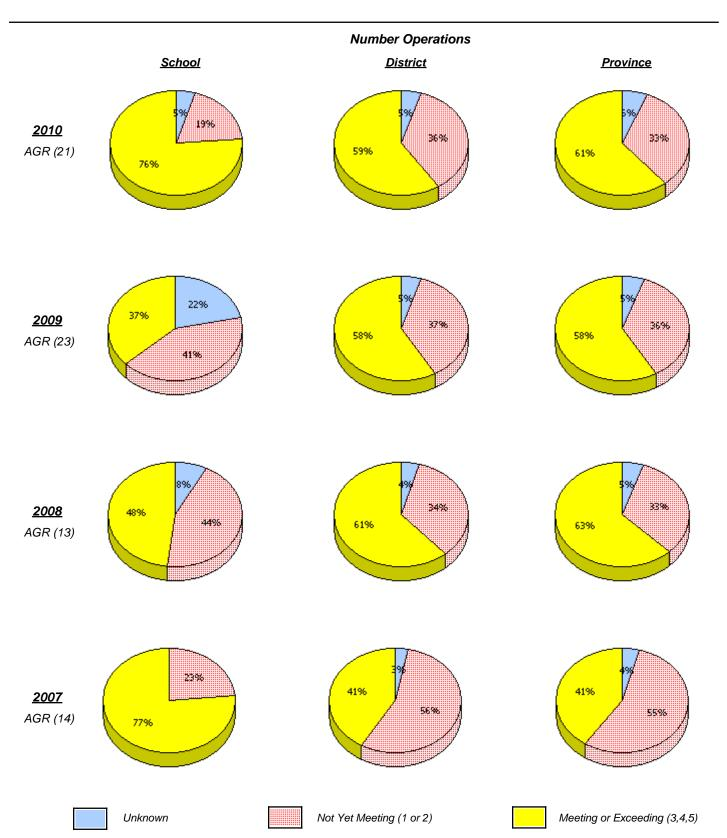


(average scores)

District 4 - Eastern

School #: 258

Holy Family Elementary



^{*} In some cases, CRT numbers may exceed AGR numbers based on late enrolments. Pie chart is based on the number of students who wrote the CRT.

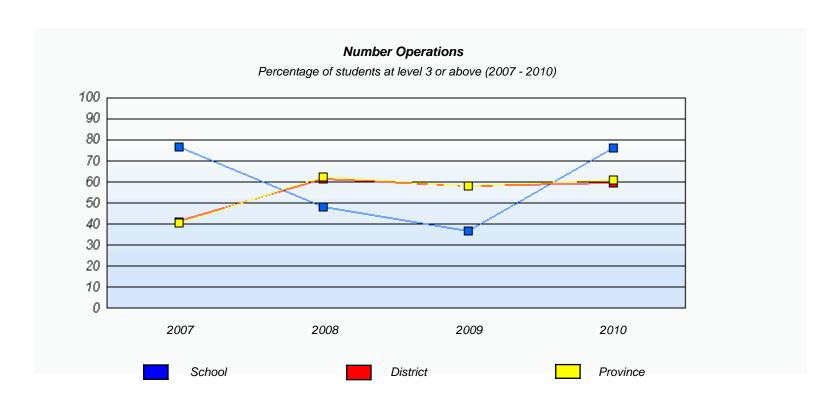
^{*} Number Operations score is composite of Reasoning, Communication, Connections and Representations, and Problem Solving.



(average scores)

District 4 - Eastern

School #: 258 Holy Family Elementary



248

^{*} In some cases, CRT numbers may exceed AGR numbers based on late enrolments. Pie chart is based on the number of students who wrote the CRT.

^{*} Number Operations score is composite of Reasoning, Communication, Connections and Representations, and Problem Solving.

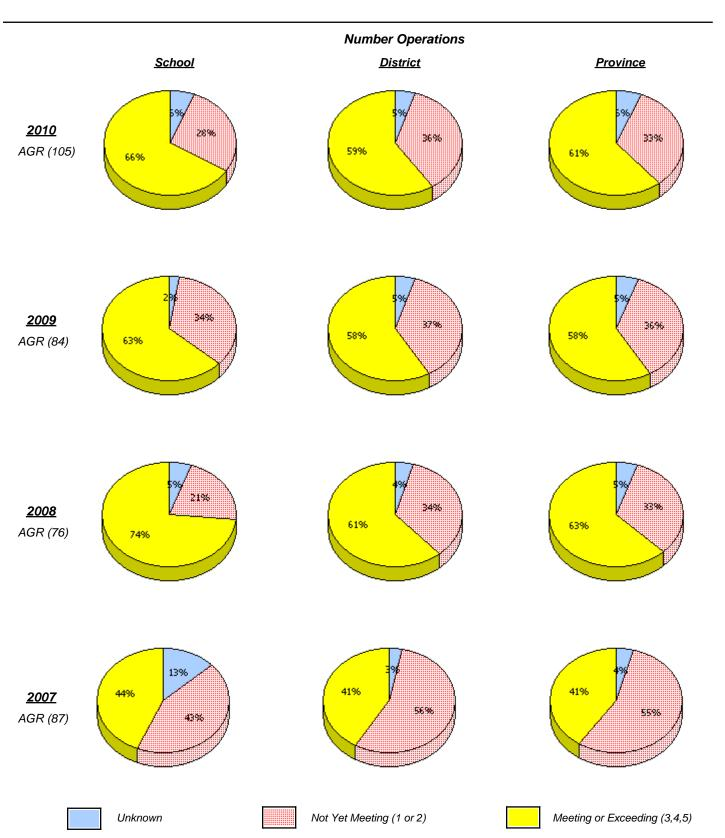


(average scores)

District 4 - Eastern

School #: 259

Coley's Point Primary



^{*} In some cases, CRT numbers may exceed AGR numbers based on late enrolments. Pie chart is based on the number of students who wrote the CRT.

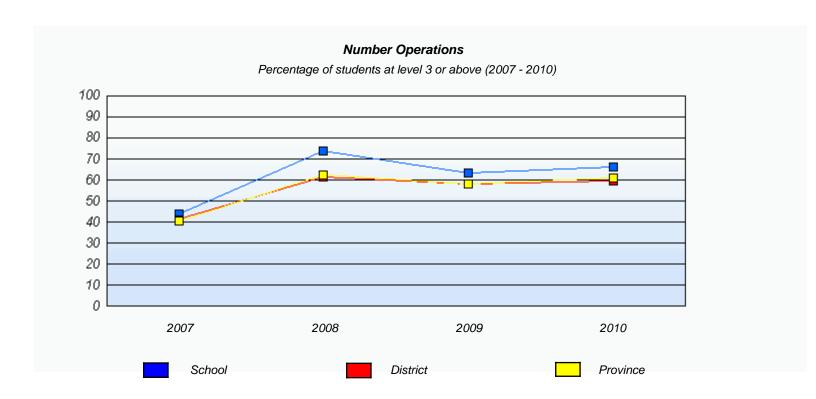
^{*} Number Operations score is composite of Reasoning, Communication, Connections and Representations, and Problem Solving.



(average scores)

District 4 - Eastern

School #: 259 Coley's Point Primary



^{*} In some cases, CRT numbers may exceed AGR numbers based on late enrolments. Pie chart is based on the number of students who wrote the CRT.

^{*} Number Operations score is composite of Reasoning, Communication, Connections and Representations, and Problem Solving.

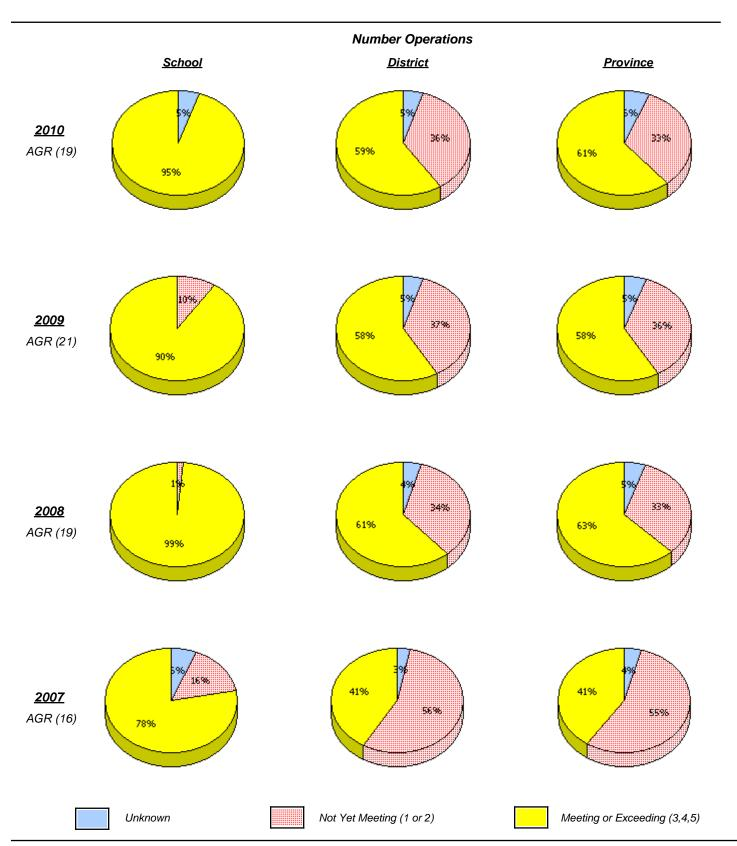


(average scores)

District 4 - Eastern

School #: 260

Immaculate Conception Elementary



^{*} In some cases, CRT numbers may exceed AGR numbers based on late enrolments. Pie chart is based on the number of students who wrote the CRT.

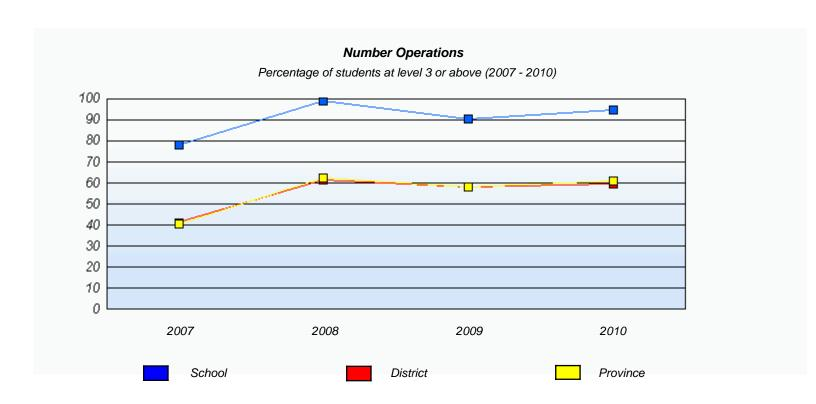
^{*} Number Operations score is composite of Reasoning, Communication, Connections and Representations, and Problem Solving.



(average scores)

District 4 - Eastern

School #: 260 Immaculate Conception Elementary



252

^{*} In some cases, CRT numbers may exceed AGR numbers based on late enrolments. Pie chart is based on the number of students who wrote the CRT.

^{*} Number Operations score is composite of Reasoning, Communication, Connections and Representations, and Problem Solving.

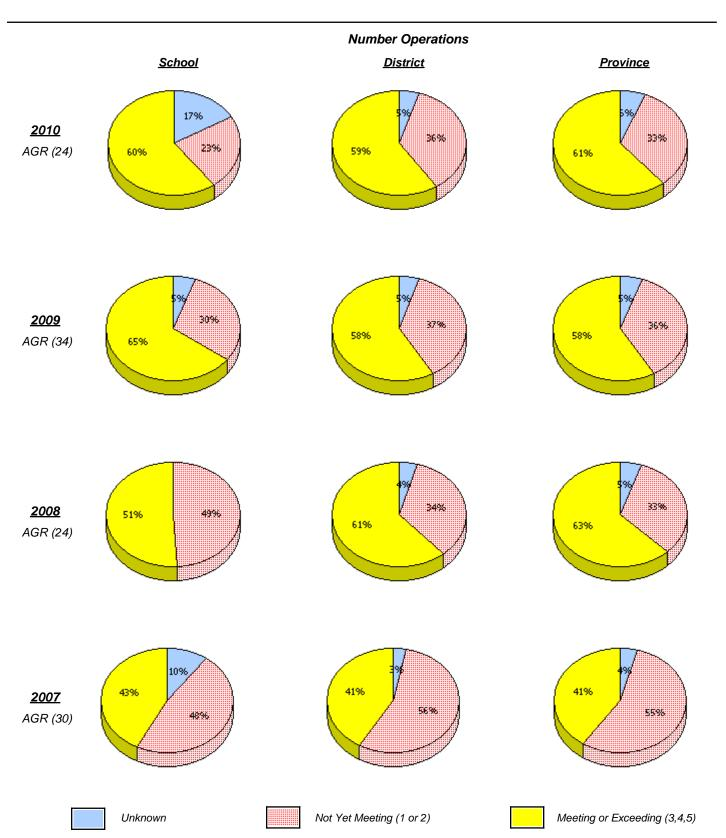


(average scores)

District 4 - Eastern

School #: 262

Woodland Elementary



^{*} In some cases, CRT numbers may exceed AGR numbers based on late enrolments. Pie chart is based on the number of students who wrote the CRT.

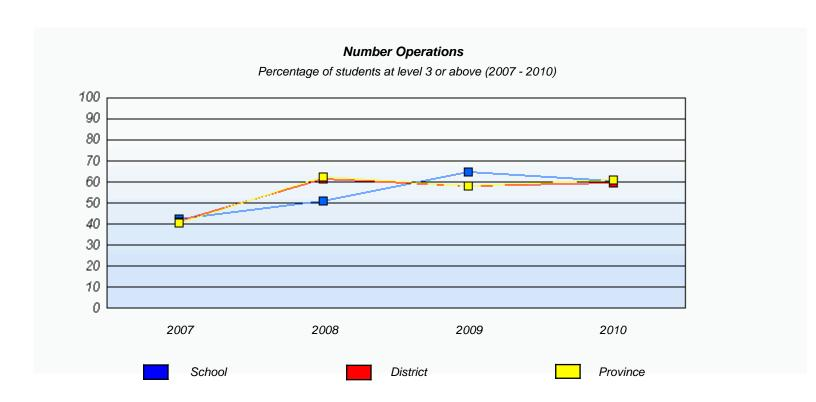
^{*} Number Operations score is composite of Reasoning, Communication, Connections and Representations, and Problem Solving.



(average scores)

District 4 - Eastern

School #: 262 Woodland Elementary



254

^{*} In some cases, CRT numbers may exceed AGR numbers based on late enrolments. Pie chart is based on the number of students who wrote the CRT.

^{*} Number Operations score is composite of Reasoning, Communication, Connections and Representations, and Problem Solving.

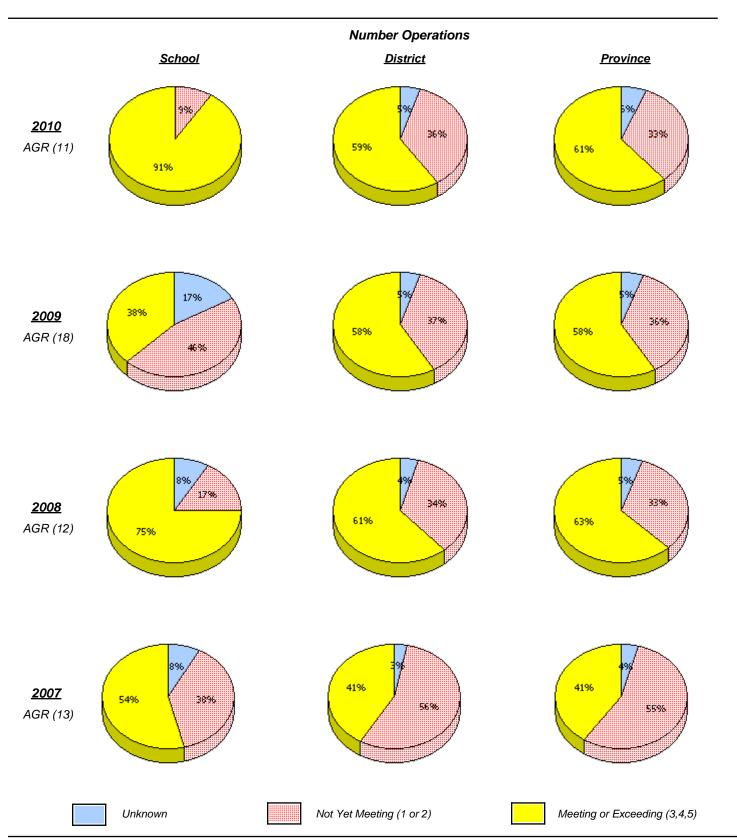


(average scores)

District 4 - Eastern

School #: 265

Acreman Elementary



^{*} In some cases, CRT numbers may exceed AGR numbers based on late enrolments. Pie chart is based on the number of students who wrote the CRT.

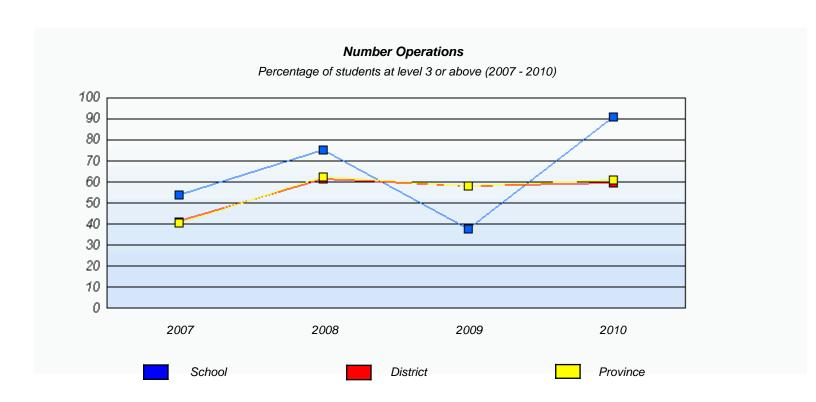
^{*} Number Operations score is composite of Reasoning, Communication, Connections and Representations, and Problem Solving.



(average scores)

District 4 - Eastern

School #: 265 Acreman Elementary



^{*} In some cases, CRT numbers may exceed AGR numbers based on late enrolments. Pie chart is based on the number of students who wrote the CRT.

^{*} Number Operations score is composite of Reasoning, Communication, Connections and Representations, and Problem Solving.

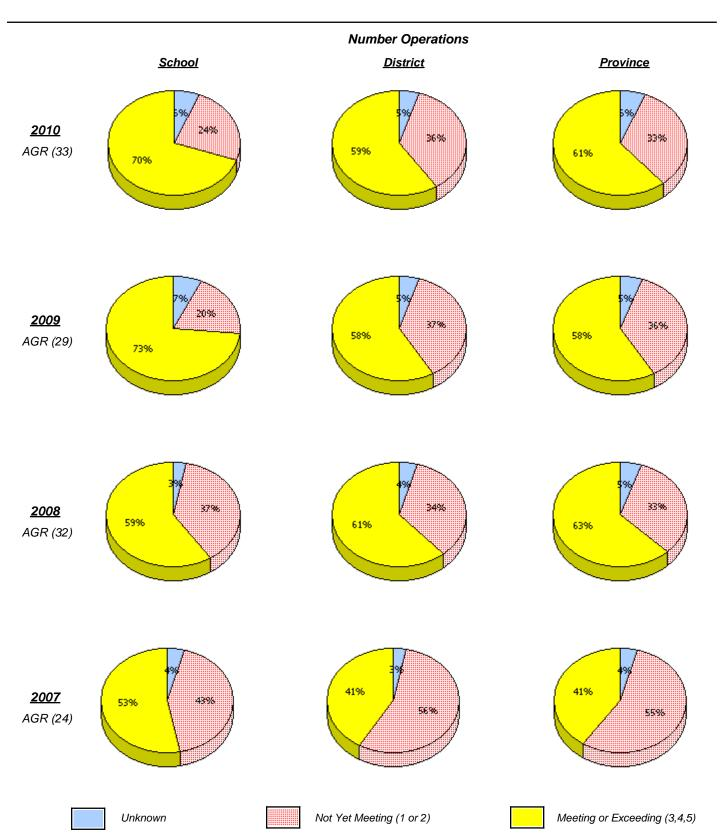


(average scores)

District 4 - Eastern

School #: 268

Harbour Grace Primary



^{*} In some cases, CRT numbers may exceed AGR numbers based on late enrolments. Pie chart is based on the number of students who wrote the CRT.

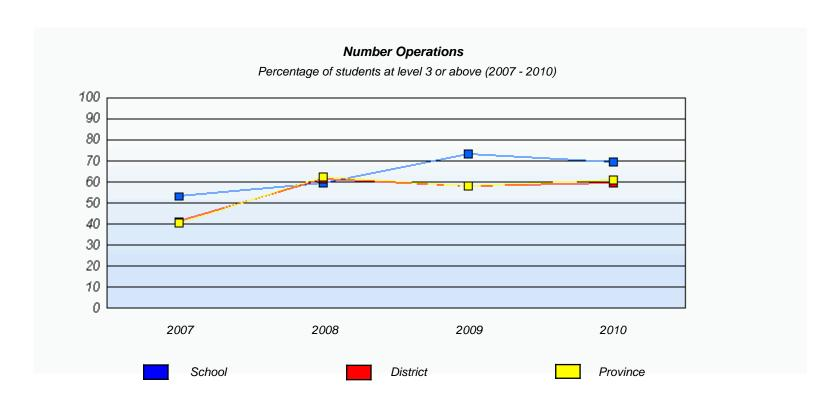
^{*} Number Operations score is composite of Reasoning, Communication, Connections and Representations, and Problem Solving.



(average scores)

District 4 - Eastern

School #: 268 Harbour Grace Primary



^{*} In some cases, CRT numbers may exceed AGR numbers based on late enrolments. Pie chart is based on the number of students who wrote the CRT.

^{*} Number Operations score is composite of Reasoning, Communication, Connections and Representations, and Problem Solving.

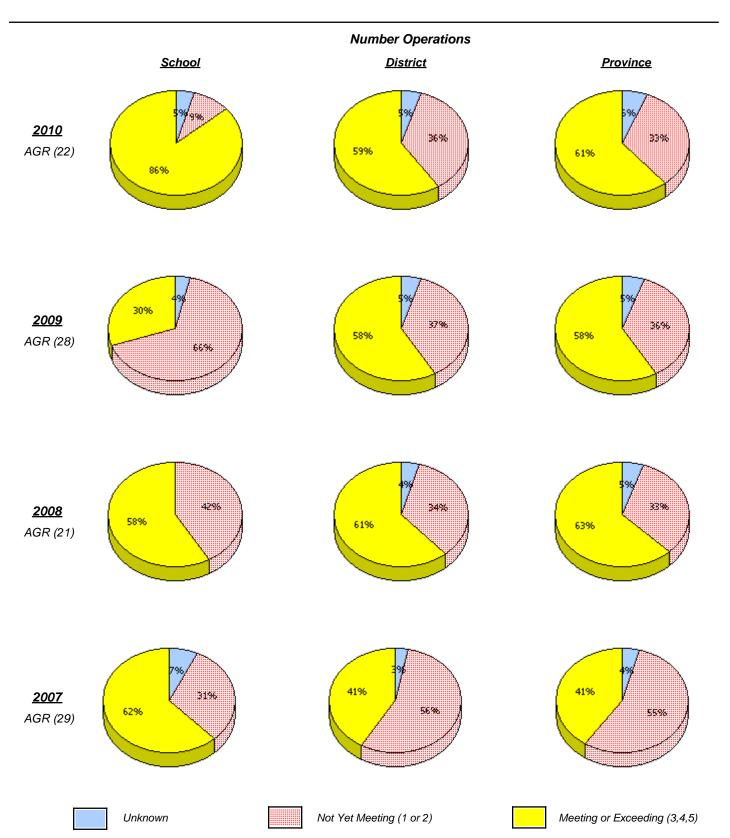


(average scores)

District 4 - Eastern

School #: 272

Holy Cross Elementary



^{*} In some cases, CRT numbers may exceed AGR numbers based on late enrolments. Pie chart is based on the number of students who wrote the CRT.

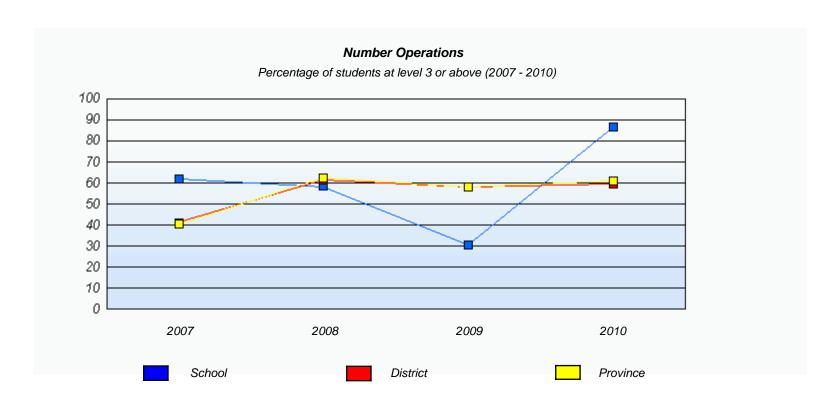
^{*} Number Operations score is composite of Reasoning, Communication, Connections and Representations, and Problem Solving.



(average scores)

District 4 - Eastern

School #: 272 Holy Cross Elementary



^{*} In some cases, CRT numbers may exceed AGR numbers based on late enrolments. Pie chart is based on the number of students who wrote the CRT.

^{*} Number Operations score is composite of Reasoning, Communication, Connections and Representations, and Problem Solving.

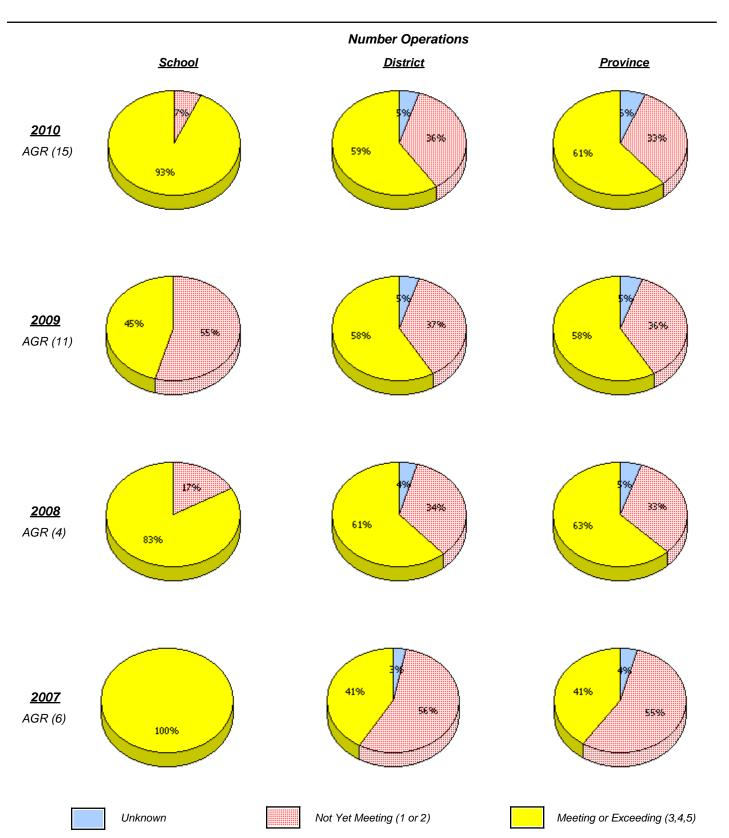


(average scores)

District 4 - Eastern

School #: 274

St. Catherine's Academy



^{*} In some cases, CRT numbers may exceed AGR numbers based on late enrolments. Pie chart is based on the number of students who wrote the CRT.

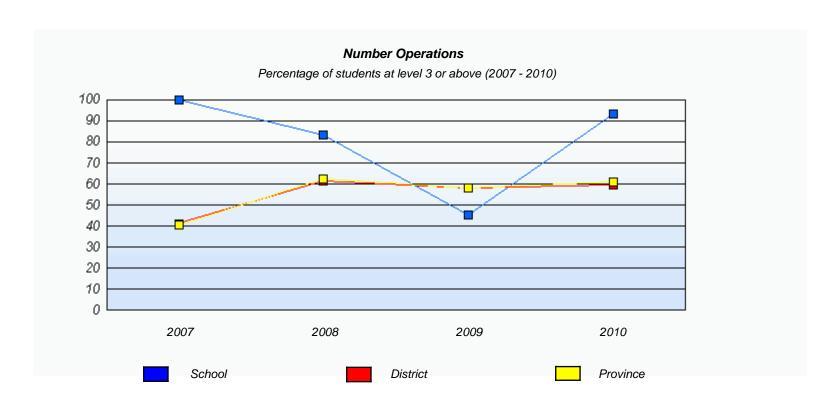
^{*} Number Operations score is composite of Reasoning, Communication, Connections and Representations, and Problem Solving.



(average scores)

District 4 - Eastern

School #: 274 St. Catherine's Academy



^{*} In some cases, CRT numbers may exceed AGR numbers based on late enrolments. Pie chart is based on the number of students who wrote the CRT.

^{*} Number Operations score is composite of Reasoning, Communication, Connections and Representations, and Problem Solving.

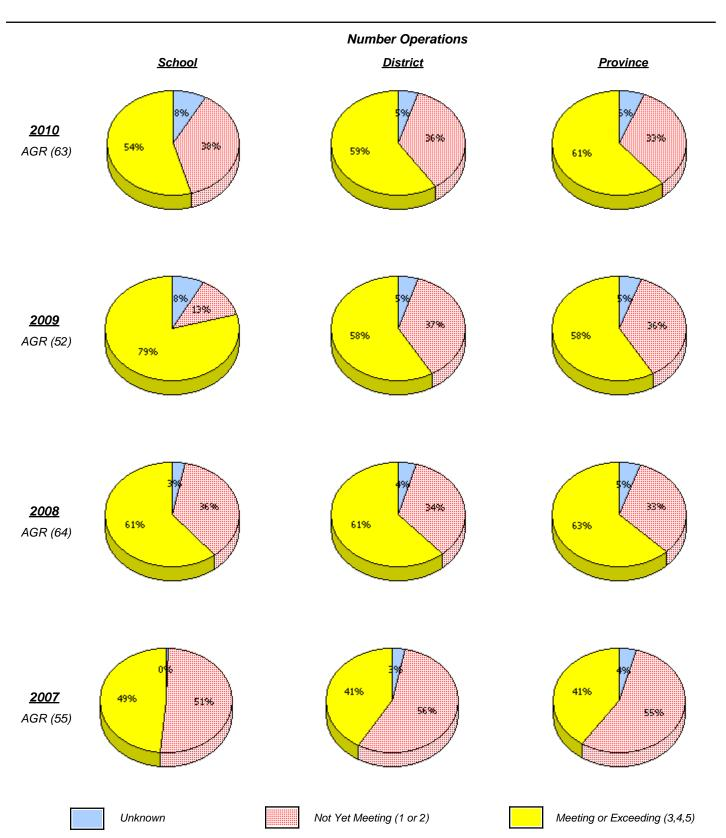


(average scores)

District 4 - Eastern

School #: 278

All Hallows Elementary



^{*} In some cases, CRT numbers may exceed AGR numbers based on late enrolments. Pie chart is based on the number of students who wrote the CRT.

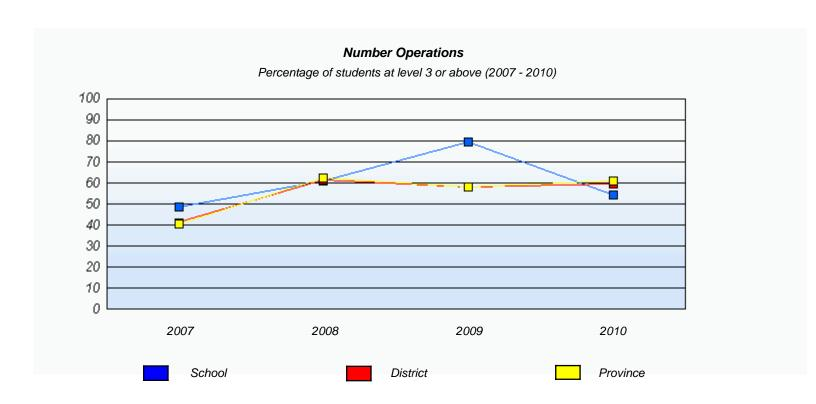
^{*} Number Operations score is composite of Reasoning, Communication, Connections and Representations, and Problem Solving.



(average scores)

District 4 - Eastern

School #: 278 All Hallows Elementary



^{*} In some cases, CRT numbers may exceed AGR numbers based on late enrolments. Pie chart is based on the number of students who wrote the CRT.

^{*} Number Operations score is composite of Reasoning, Communication, Connections and Representations, and Problem Solving.

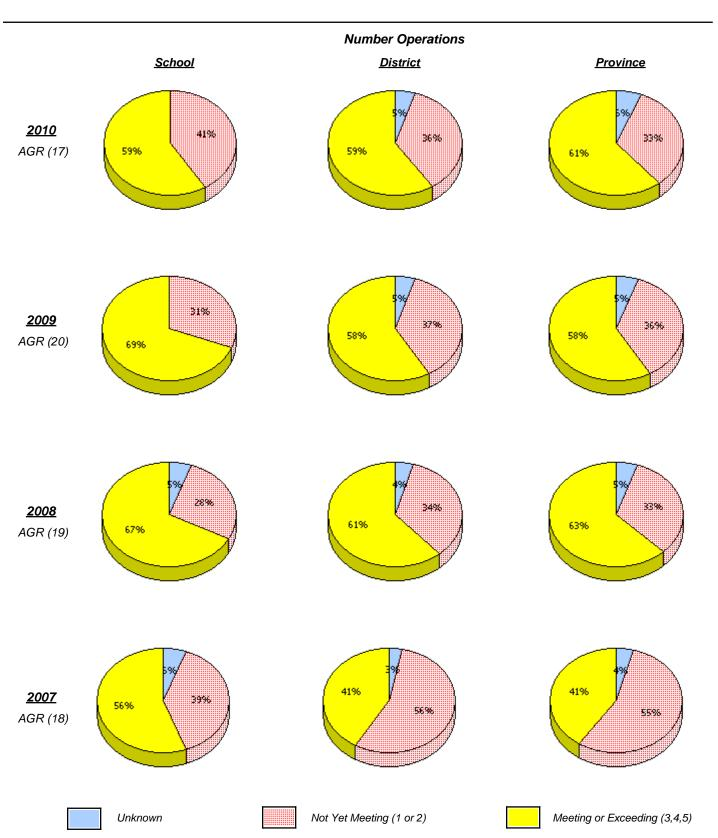


(average scores)

District 4 - Eastern

School #: 281

St. Edward's Elementary



^{*} In some cases, CRT numbers may exceed AGR numbers based on late enrolments. Pie chart is based on the number of students who wrote the CRT.

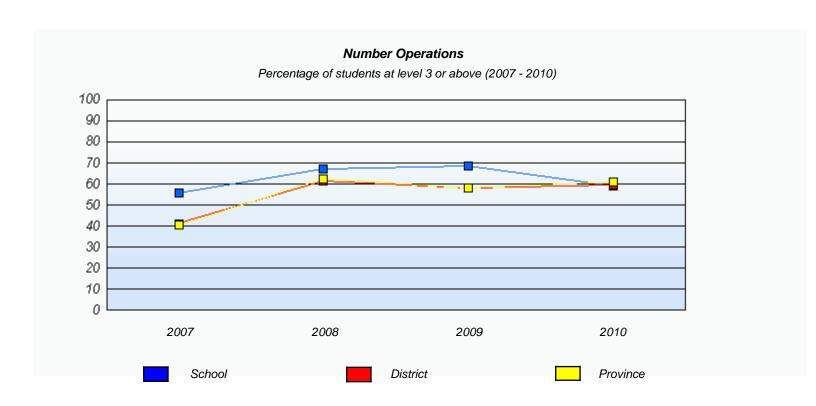
^{*} Number Operations score is composite of Reasoning, Communication, Connections and Representations, and Problem Solving.



(average scores)

District 4 - Eastern

School #: 281 St. Edward's Elementary



^{*} In some cases, CRT numbers may exceed AGR numbers based on late enrolments. Pie chart is based on the number of students who wrote the CRT.

^{*} Number Operations score is composite of Reasoning, Communication, Connections and Representations, and Problem Solving.

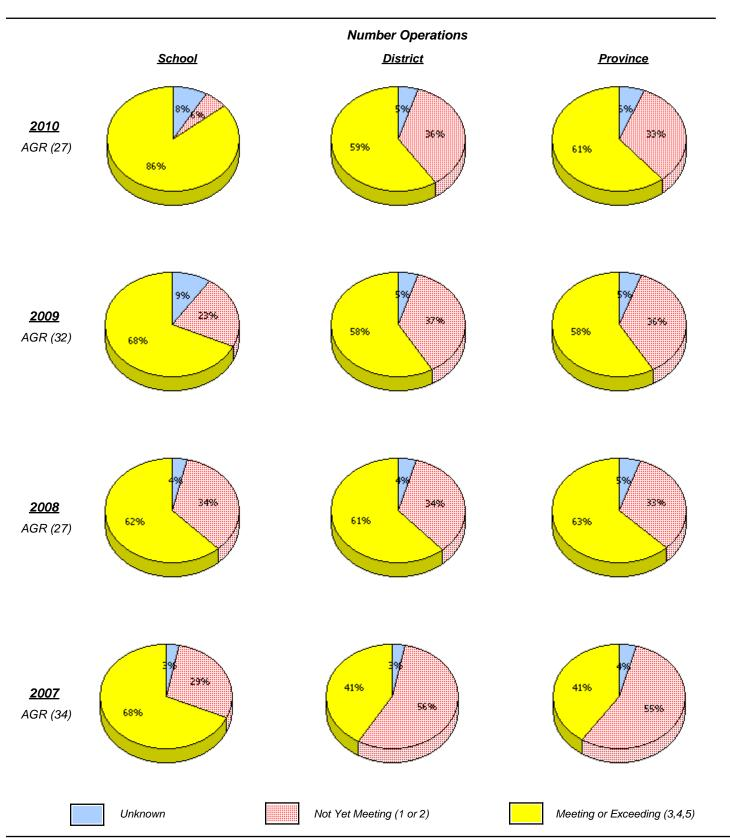


(average scores)

District 4 - Eastern

School #: 285

Holy Redeemer Elementary



^{*} In some cases, CRT numbers may exceed AGR numbers based on late enrolments. Pie chart is based on the number of students who wrote the CRT.

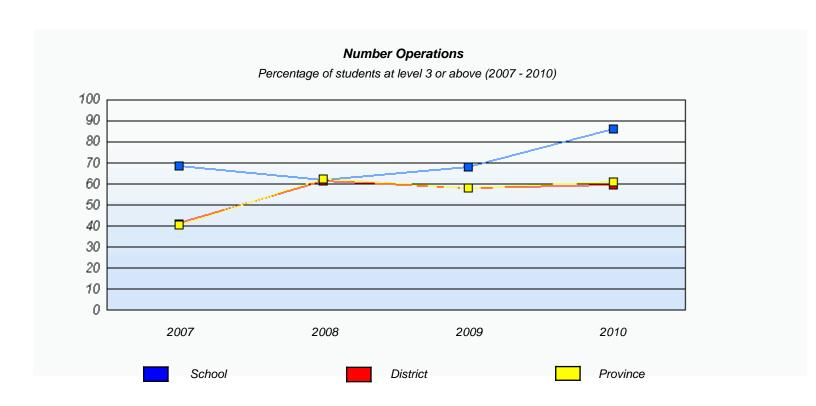
^{*} Number Operations score is composite of Reasoning, Communication, Connections and Representations, and Problem Solving.



(average scores)

District 4 - Eastern

School #: 285 Holy Redeemer Elementary



^{*} In some cases, CRT numbers may exceed AGR numbers based on late enrolments. Pie chart is based on the number of students who wrote the CRT.

^{*} Number Operations score is composite of Reasoning, Communication, Connections and Representations, and Problem Solving.

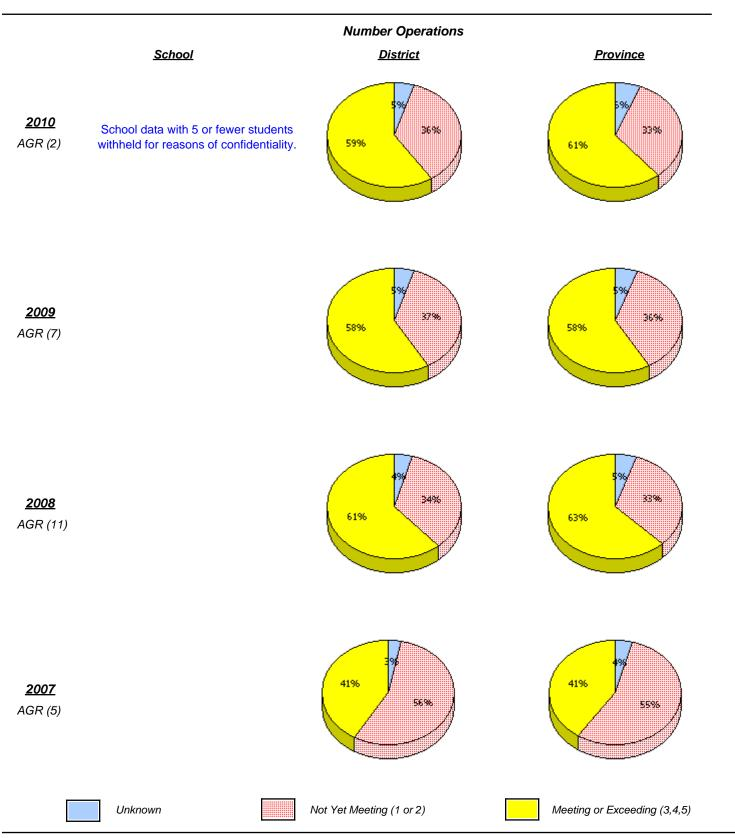


(average scores)

District 4 - Eastern

School #: 286

Fatima Academy



^{*} In some cases, CRT numbers may exceed AGR numbers based on late enrolments. Pie chart is based on the number of students who wrote the CRT.

^{*} Number Operations score is composite of Reasoning, Communication, Connections and Representations, and Problem Solving.



(average scores)

District 4 - Eastern

School #: 286 Fatima Academy

Number Operations Percentage of students at level 3 or above (2007 - 2010)				
School data with 5 or fewer students withheld for reasons of confidentiality.				
2007	2008	2009	2	010
School	E C	District	P	rovince

^{*} In some cases, CRT numbers may exceed AGR numbers based on late enrolments. Pie chart is based on the number of students who wrote the CRT.

^{*} Number Operations score is composite of Reasoning, Communication, Connections and Representations, and Problem Solving.

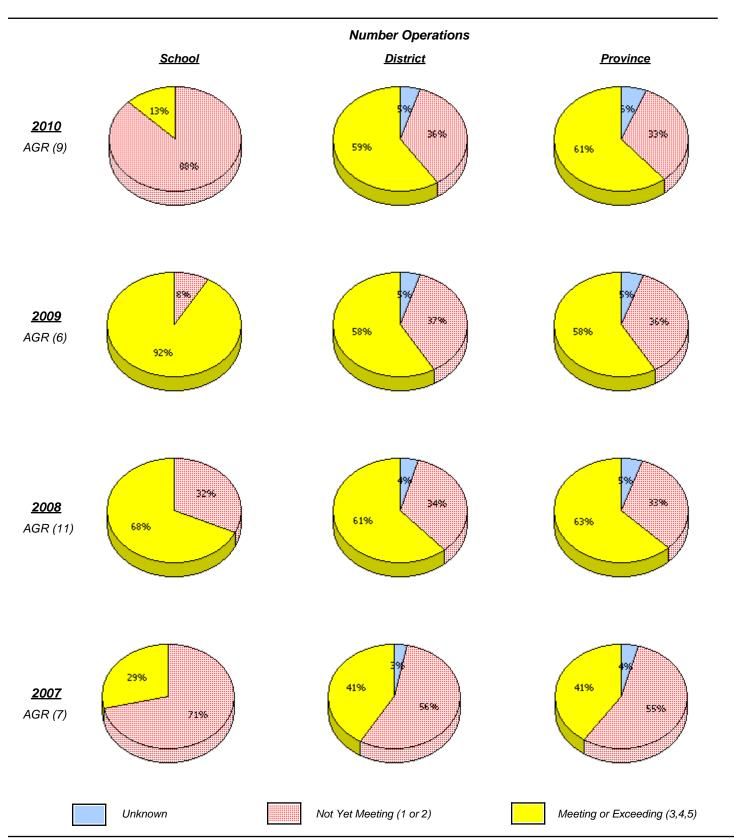


(average scores)

District 4 - Eastern

School #: 287

Dunne Memorial Academy



^{*} In some cases, CRT numbers may exceed AGR numbers based on late enrolments. Pie chart is based on the number of students who wrote the CRT.

^{*} Number Operations score is composite of Reasoning, Communication, Connections and Representations, and Problem Solving.

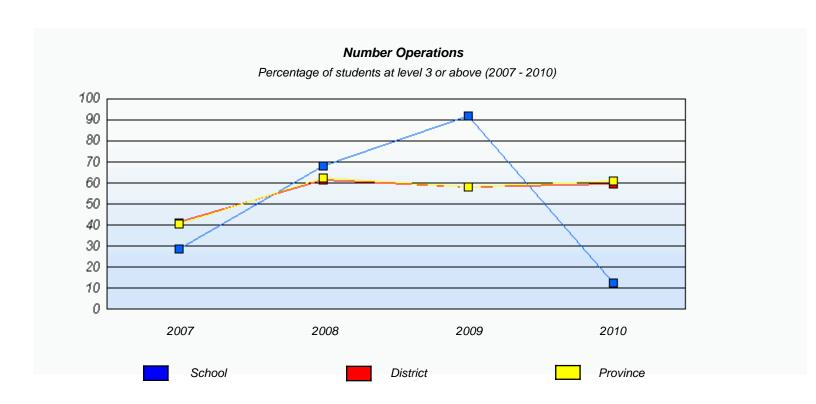


(average scores)

District 4 - Eastern

School #: 287

Dunne Memorial Academy



272

^{*} In some cases, CRT numbers may exceed AGR numbers based on late enrolments. Pie chart is based on the number of students who wrote the CRT.

^{*} Number Operations score is composite of Reasoning, Communication, Connections and Representations, and Problem Solving.

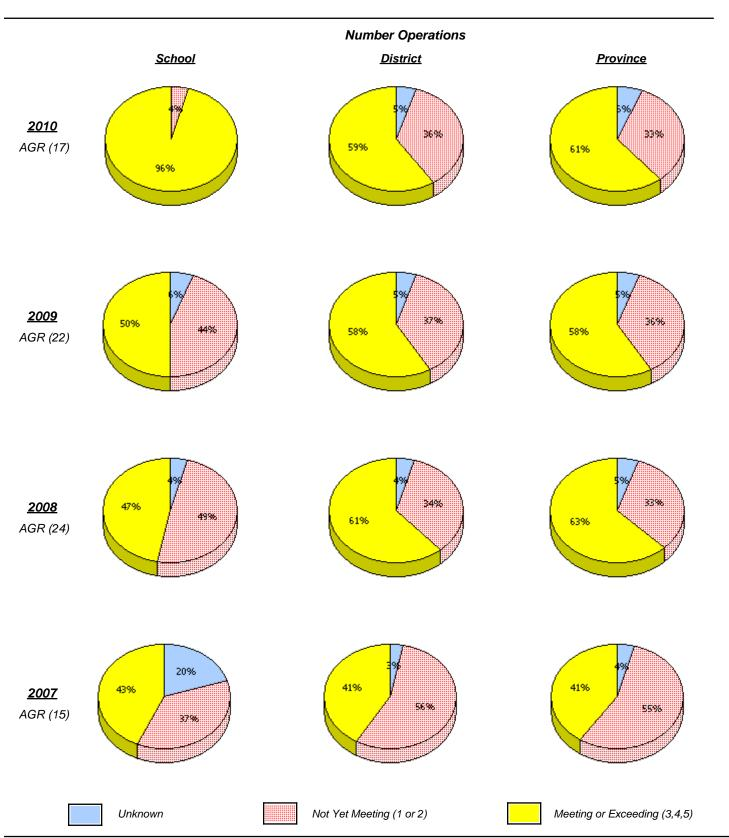


(average scores)

District 4 - Eastern

School #: 289

St. Peter's Elementary



^{*} In some cases, CRT numbers may exceed AGR numbers based on late enrolments. Pie chart is based on the number of students who wrote the CRT.

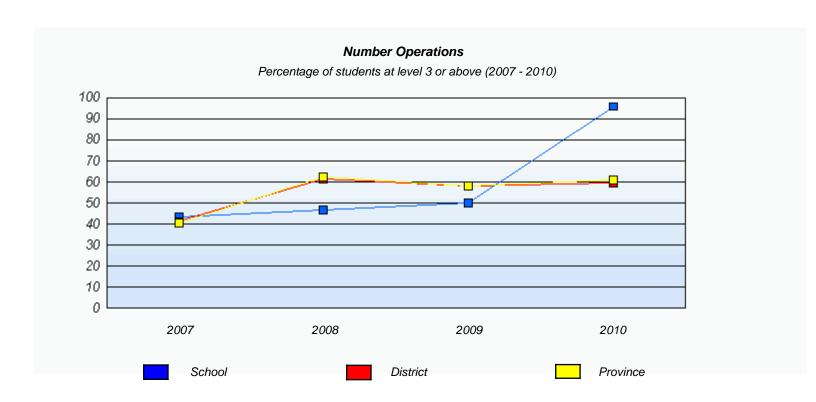
^{*} Number Operations score is composite of Reasoning, Communication, Connections and Representations, and Problem Solving.



(average scores)

District 4 - Eastern

School #: 289 St. Peter's Elementary



^{*} In some cases, CRT numbers may exceed AGR numbers based on late enrolments. Pie chart is based on the number of students who wrote the CRT.

^{*} Number Operations score is composite of Reasoning, Communication, Connections and Representations, and Problem Solving.

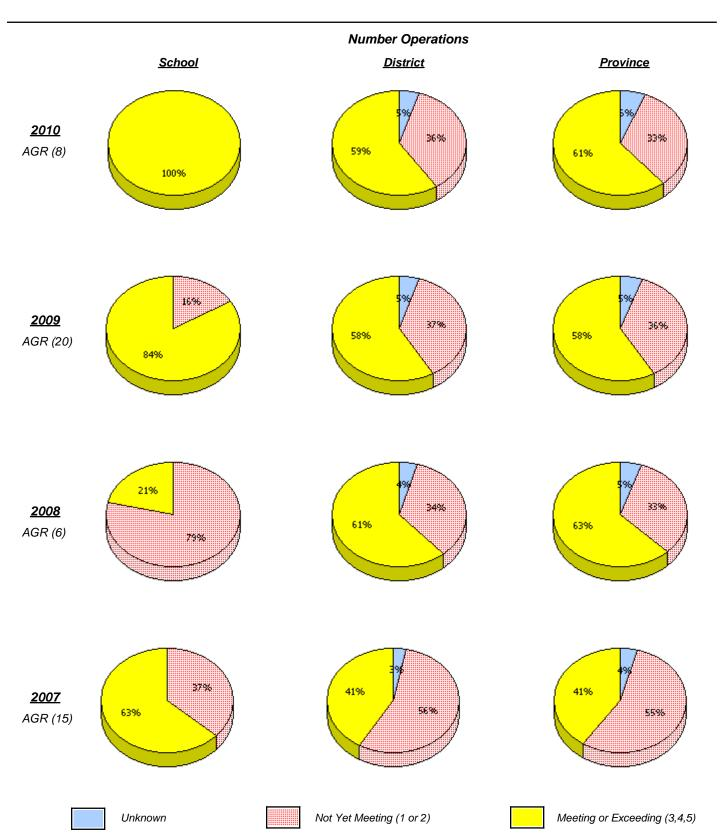


(average scores)

District 4 - Eastern

School #: 291

Perlwin Elementary



^{*} In some cases, CRT numbers may exceed AGR numbers based on late enrolments. Pie chart is based on the number of students who wrote the CRT.

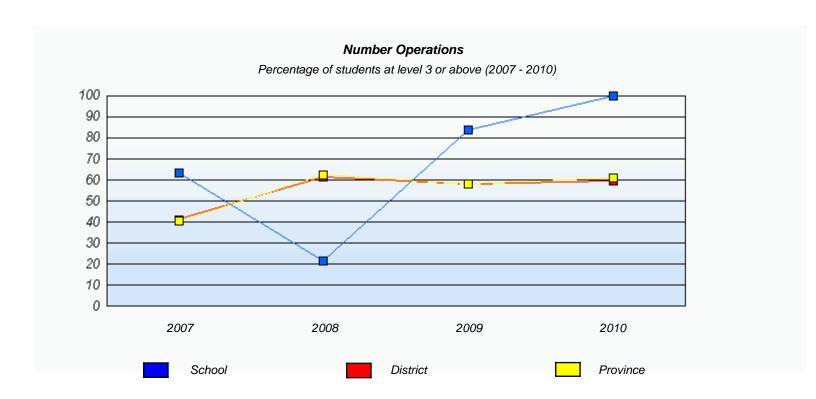
^{*} Number Operations score is composite of Reasoning, Communication, Connections and Representations, and Problem Solving.



(average scores)

District 4 - Eastern

School #: 291 Perlwin Elementary



^{*} In some cases, CRT numbers may exceed AGR numbers based on late enrolments. Pie chart is based on the number of students who wrote the CRT.

^{*} Number Operations score is composite of Reasoning, Communication, Connections and Representations, and Problem Solving.

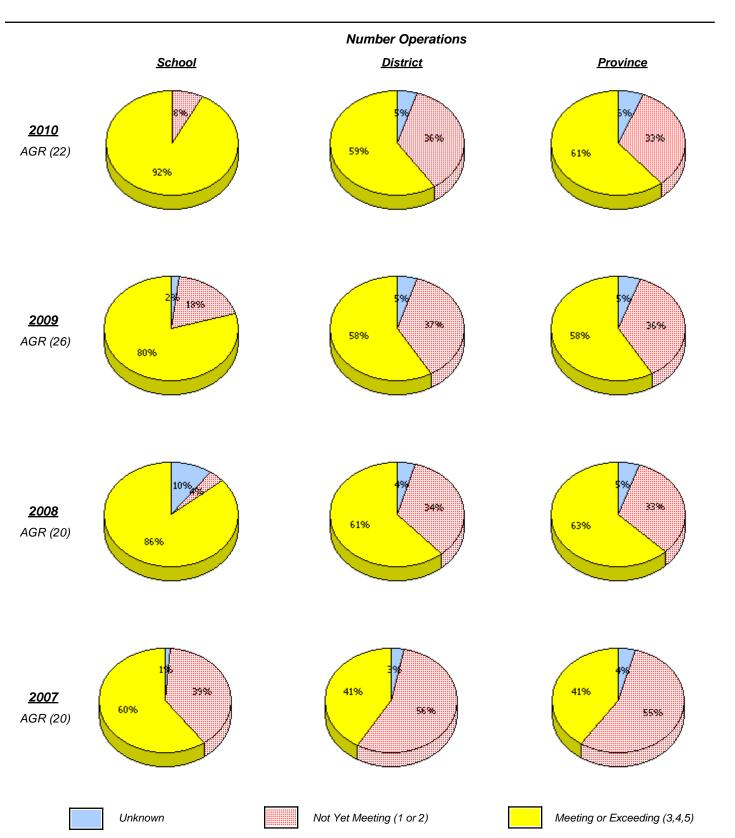


(average scores)

District 4 - Eastern

School #: 294

St. Augustine's Elementary



^{*} In some cases, CRT numbers may exceed AGR numbers based on late enrolments. Pie chart is based on the number of students who wrote the CRT.

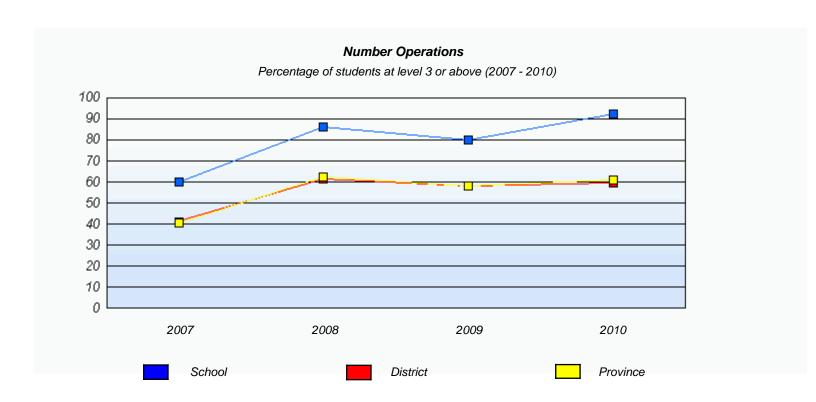
^{*} Number Operations score is composite of Reasoning, Communication, Connections and Representations, and Problem Solving.



(average scores)

District 4 - Eastern

School #: 294 St. Augustine's Elementary



^{*} In some cases, CRT numbers may exceed AGR numbers based on late enrolments. Pie chart is based on the number of students who wrote the CRT.

^{*} Number Operations score is composite of Reasoning, Communication, Connections and Representations, and Problem Solving.

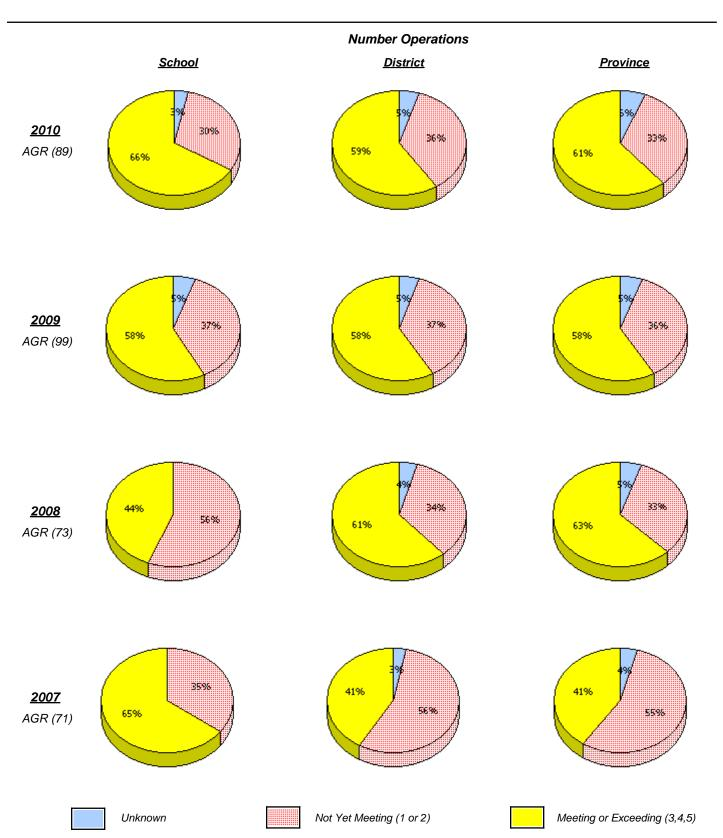


(average scores)

District 4 - Eastern

School #: 303

St. Edward's Elementary



^{*} In some cases, CRT numbers may exceed AGR numbers based on late enrolments. Pie chart is based on the number of students who wrote the CRT.

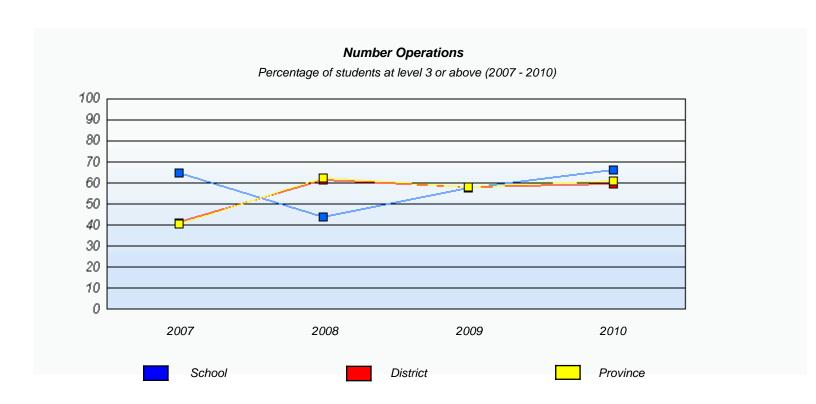
^{*} Number Operations score is composite of Reasoning, Communication, Connections and Representations, and Problem Solving.



(average scores)

District 4 - Eastern

School #: 303 St. Edward's Elementary



^{*} In some cases, CRT numbers may exceed AGR numbers based on late enrolments. Pie chart is based on the number of students who wrote the CRT.

^{*} Number Operations score is composite of Reasoning, Communication, Connections and Representations, and Problem Solving.

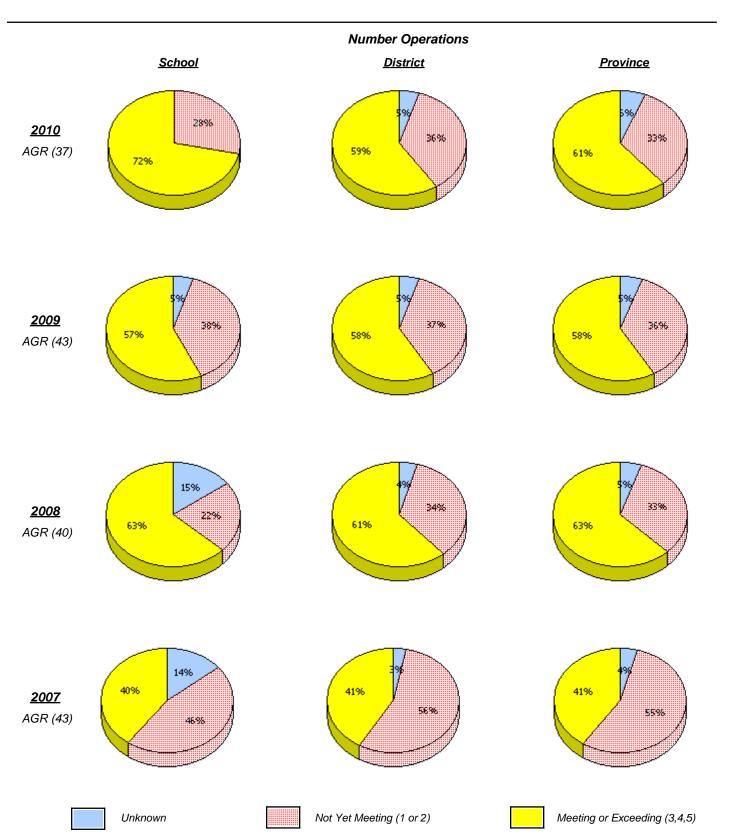


(average scores)

District 4 - Eastern

School #: 306

St. George's Elementary



^{*} In some cases, CRT numbers may exceed AGR numbers based on late enrolments. Pie chart is based on the number of students who wrote the CRT.

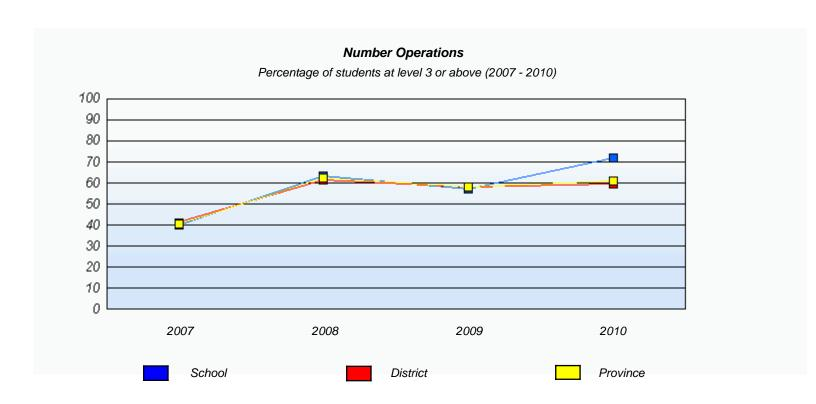
^{*} Number Operations score is composite of Reasoning, Communication, Connections and Representations, and Problem Solving.



(average scores)

District 4 - Eastern

School #: 306 St. George's Elementary



282

^{*} In some cases, CRT numbers may exceed AGR numbers based on late enrolments. Pie chart is based on the number of students who wrote the CRT.

^{*} Number Operations score is composite of Reasoning, Communication, Connections and Representations, and Problem Solving.

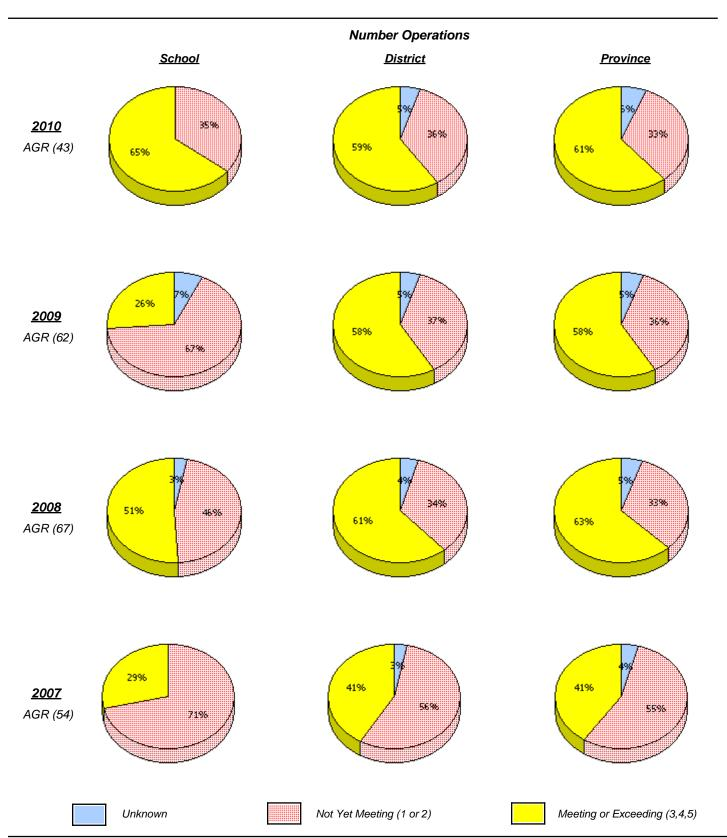


(average scores)

District 4 - Eastern

School #: 308

Mary Queen of the World Elementary



^{*} In some cases, CRT numbers may exceed AGR numbers based on late enrolments. Pie chart is based on the number of students who wrote the CRT.

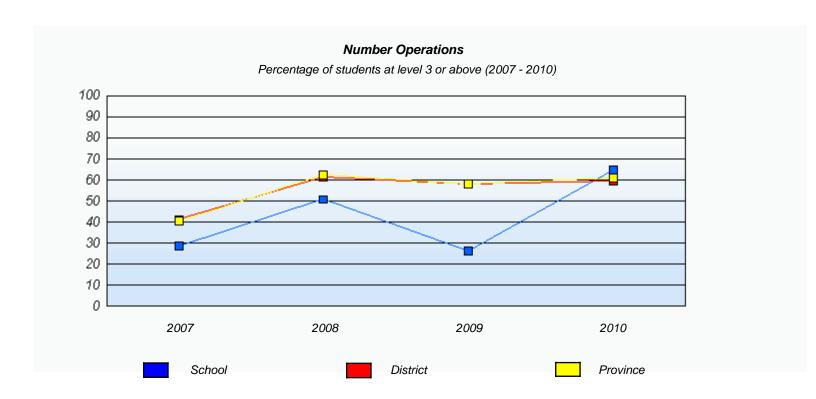
^{*} Number Operations score is composite of Reasoning, Communication, Connections and Representations, and Problem Solving.



(average scores)

District 4 - Eastern

School #: 308 Mary Queen of the World Elementary



284

^{*} In some cases, CRT numbers may exceed AGR numbers based on late enrolments. Pie chart is based on the number of students who wrote the CRT.

^{*} Number Operations score is composite of Reasoning, Communication, Connections and Representations, and Problem Solving.

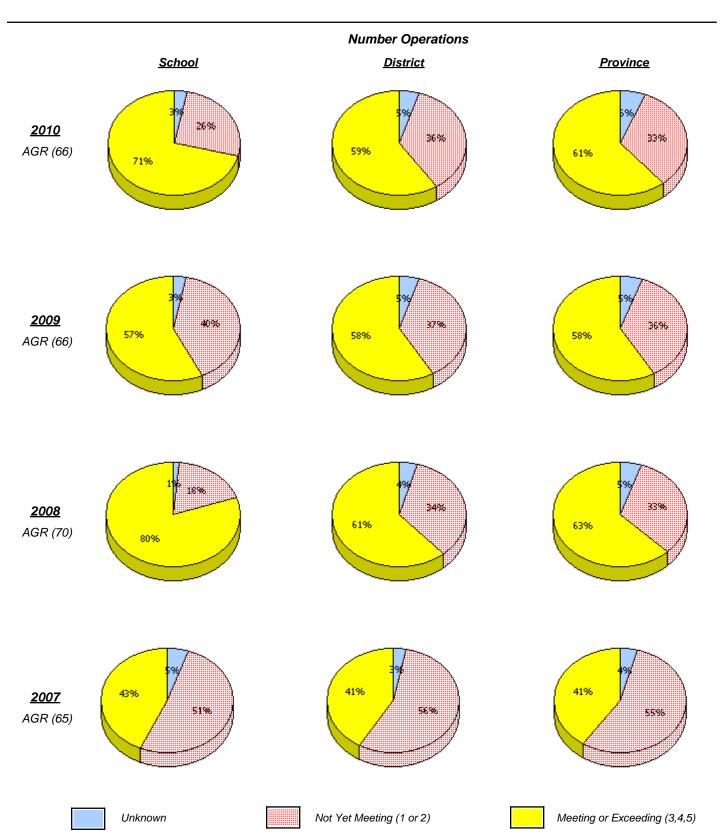


(average scores)

District 4 - Eastern

School #: 309

Morris Academy



^{*} In some cases, CRT numbers may exceed AGR numbers based on late enrolments. Pie chart is based on the number of students who wrote the CRT.

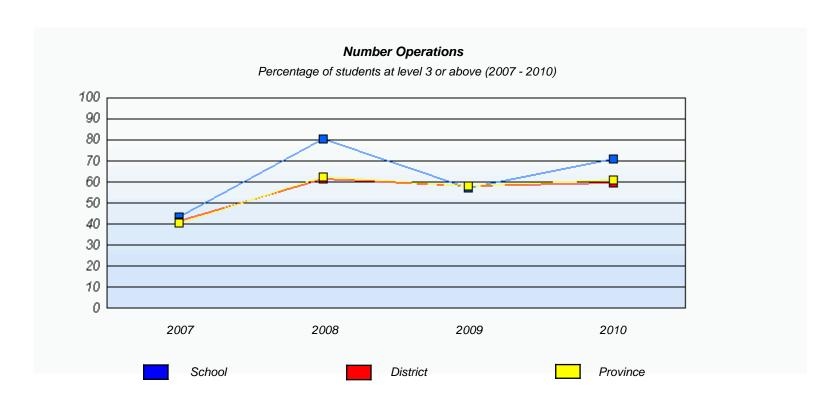
^{*} Number Operations score is composite of Reasoning, Communication, Connections and Representations, and Problem Solving.



(average scores)

District 4 - Eastern

School #: 309 Morris Academy



^{*} In some cases, CRT numbers may exceed AGR numbers based on late enrolments. Pie chart is based on the number of students who wrote the CRT.

^{*} Number Operations score is composite of Reasoning, Communication, Connections and Representations, and Problem Solving.

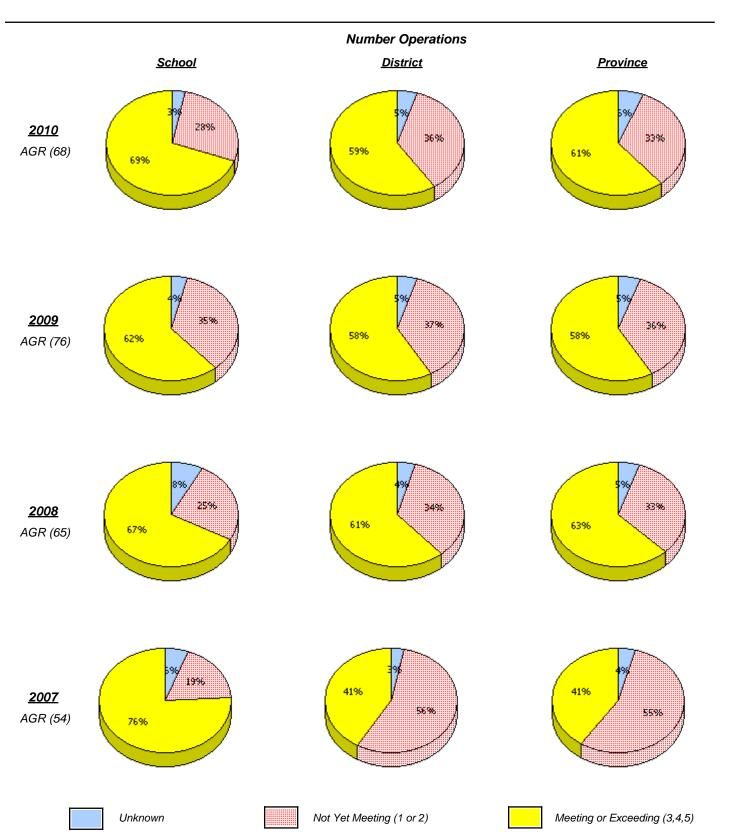


(average scores)

District 4 - Eastern

School #: 312

Newtown Elementary



^{*} In some cases, CRT numbers may exceed AGR numbers based on late enrolments. Pie chart is based on the number of students who wrote the CRT.

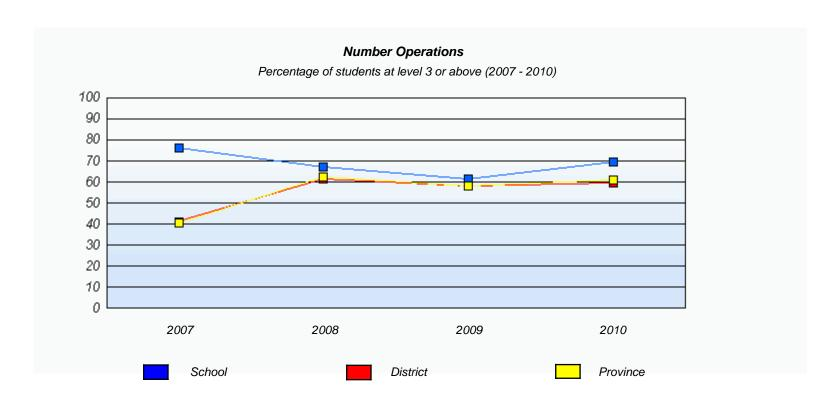
^{*} Number Operations score is composite of Reasoning, Communication, Connections and Representations, and Problem Solving.



(average scores)

District 4 - Eastern

School #: 312 Newtown Elementary



^{*} In some cases, CRT numbers may exceed AGR numbers based on late enrolments. Pie chart is based on the number of students who wrote the CRT.

^{*} Number Operations score is composite of Reasoning, Communication, Connections and Representations, and Problem Solving.

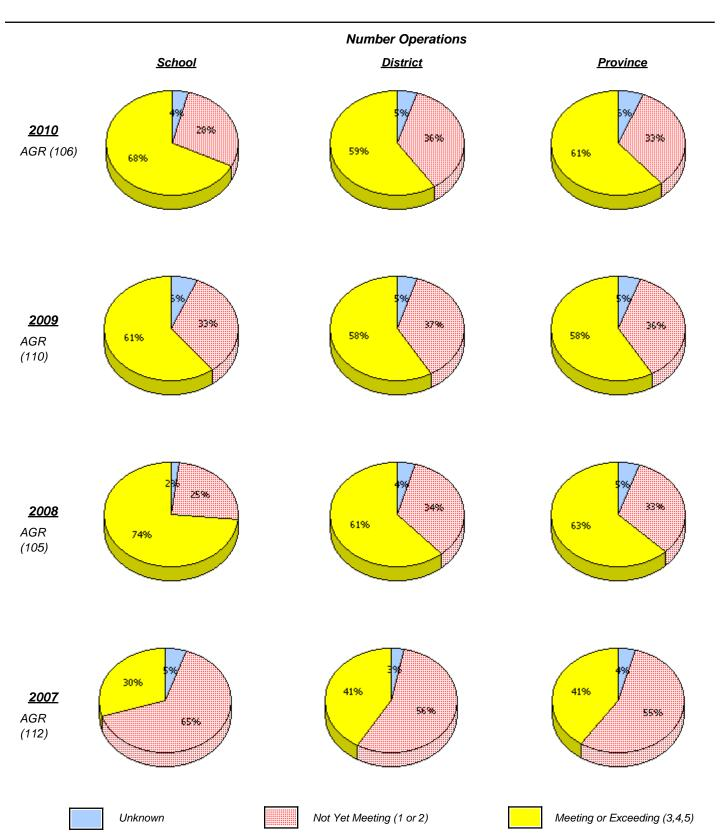


(average scores)

District 4 - Eastern

School #: 316

St. Peter's Elementary



^{*} In some cases, CRT numbers may exceed AGR numbers based on late enrolments. Pie chart is based on the number of students who wrote the CRT.

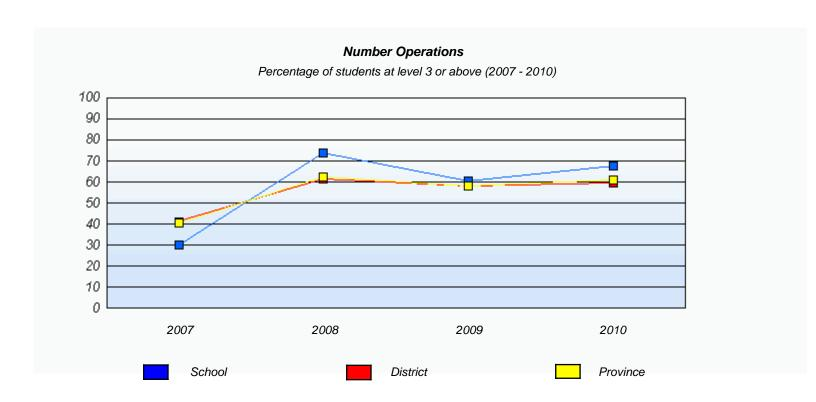
^{*} Number Operations score is composite of Reasoning, Communication, Connections and Representations, and Problem Solving.



(average scores)

District 4 - Eastern

School #: 316 St. Peter's Elementary



^{*} In some cases, CRT numbers may exceed AGR numbers based on late enrolments. Pie chart is based on the number of students who wrote the CRT.

^{*} Number Operations score is composite of Reasoning, Communication, Connections and Representations, and Problem Solving.

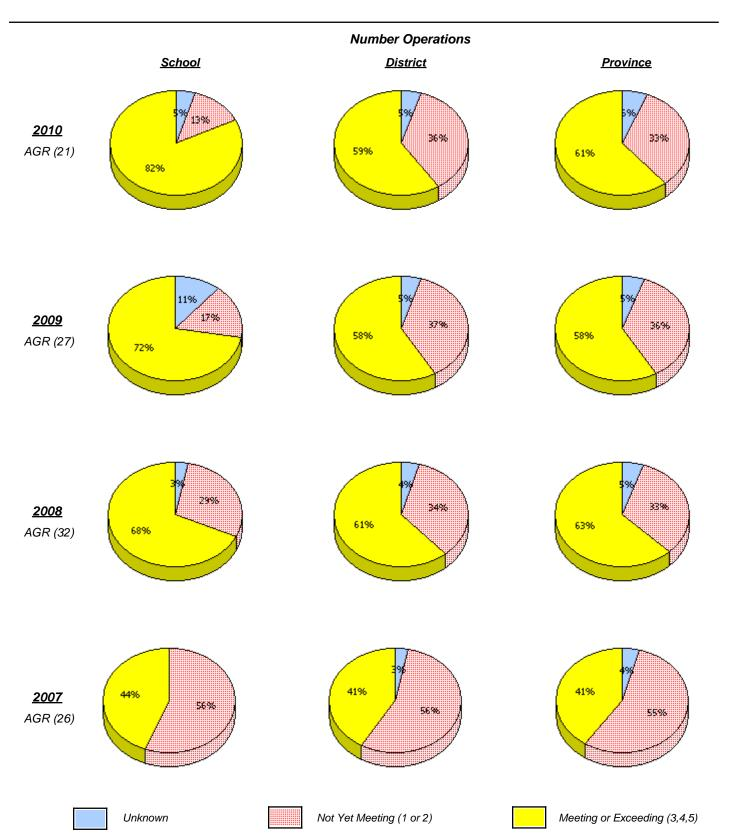


(average scores)

District 4 - Eastern

School #: 317

St. Francis of Assisi Elementary



^{*} In some cases, CRT numbers may exceed AGR numbers based on late enrolments. Pie chart is based on the number of students who wrote the CRT.

^{*} Number Operations score is composite of Reasoning, Communication, Connections and Representations, and Problem Solving.

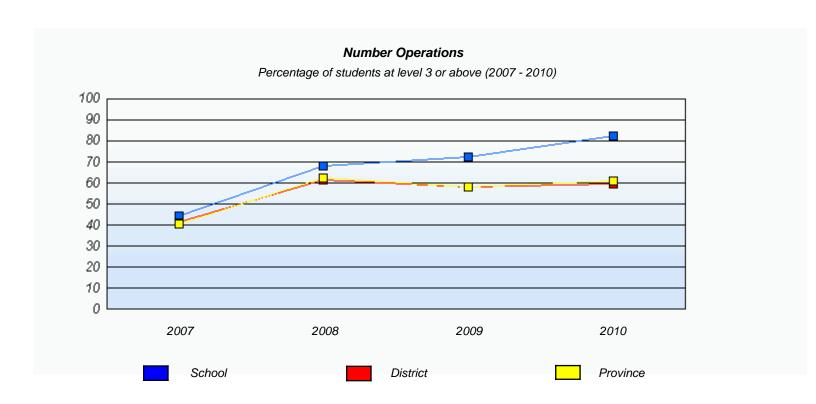


(average scores)

District 4 - Eastern

School #: 317

St. Francis of Assisi Elementary



292

^{*} In some cases, CRT numbers may exceed AGR numbers based on late enrolments. Pie chart is based on the number of students who wrote the CRT.

^{*} Number Operations score is composite of Reasoning, Communication, Connections and Representations, and Problem Solving.

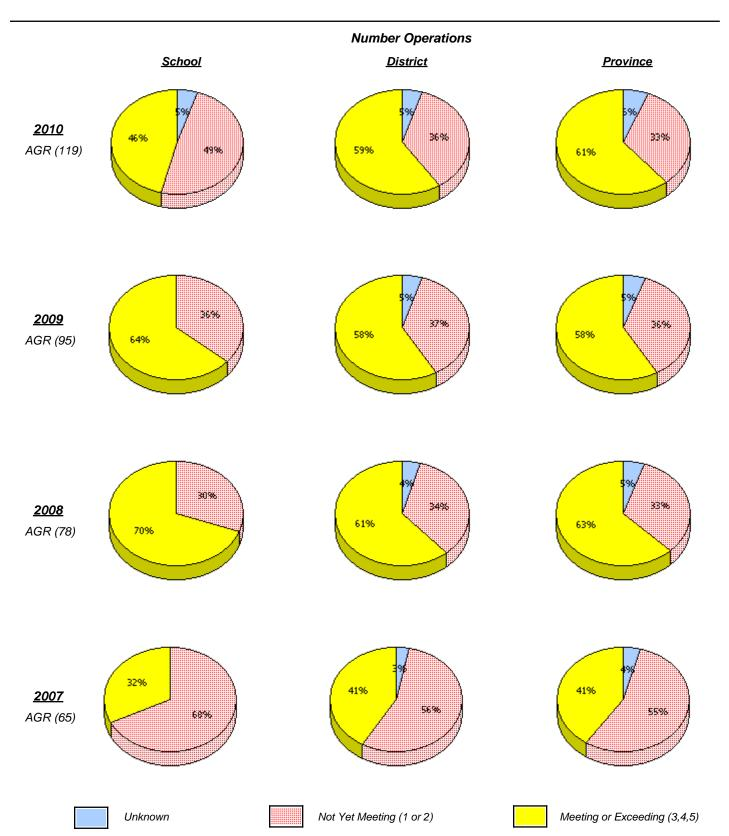


(average scores)

District 4 - Eastern

School #: 318

Holy Family Elementary



^{*} In some cases, CRT numbers may exceed AGR numbers based on late enrolments. Pie chart is based on the number of students who wrote the CRT.

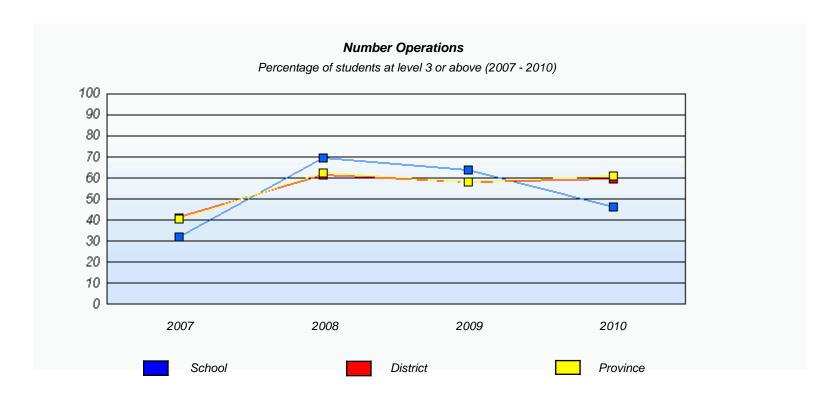
^{*} Number Operations score is composite of Reasoning, Communication, Connections and Representations, and Problem Solving.



(average scores)

District 4 - Eastern

School #: 318 Holy Family Elementary



294

^{*} In some cases, CRT numbers may exceed AGR numbers based on late enrolments. Pie chart is based on the number of students who wrote the CRT.

^{*} Number Operations score is composite of Reasoning, Communication, Connections and Representations, and Problem Solving.

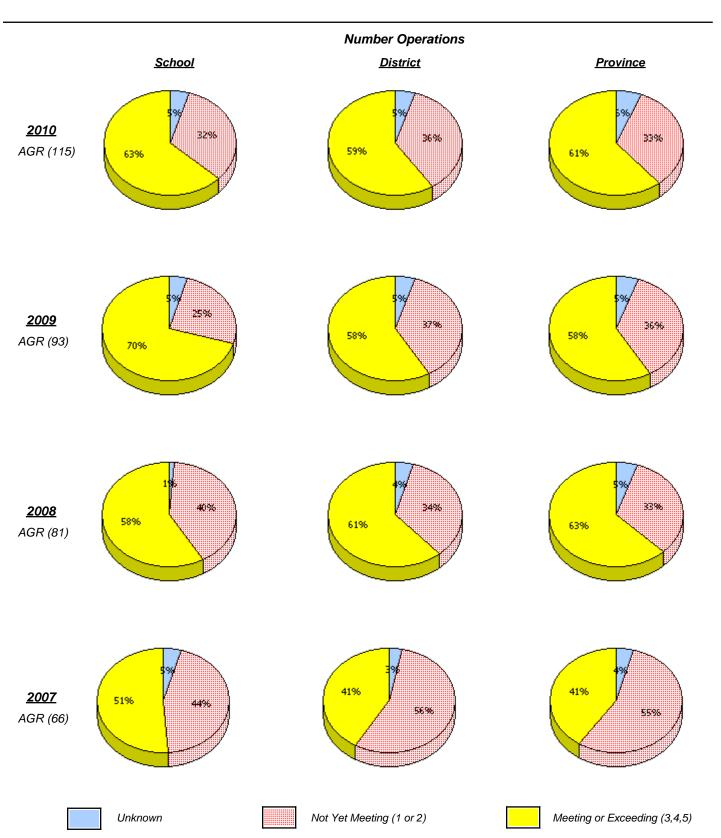


(average scores)

District 4 - Eastern

School #: 319

Paradise Elementary



^{*} In some cases, CRT numbers may exceed AGR numbers based on late enrolments. Pie chart is based on the number of students who wrote the CRT.

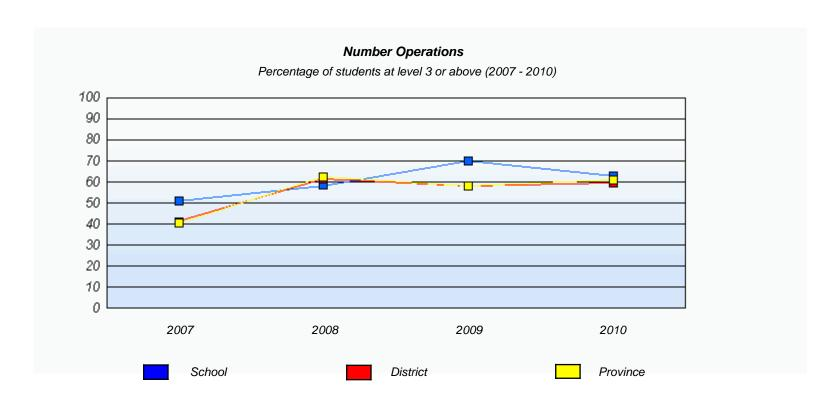
^{*} Number Operations score is composite of Reasoning, Communication, Connections and Representations, and Problem Solving.



(average scores)

District 4 - Eastern

School #: 319 Paradise Elementary



^{*} In some cases, CRT numbers may exceed AGR numbers based on late enrolments. Pie chart is based on the number of students who wrote the CRT.

^{*} Number Operations score is composite of Reasoning, Communication, Connections and Representations, and Problem Solving.

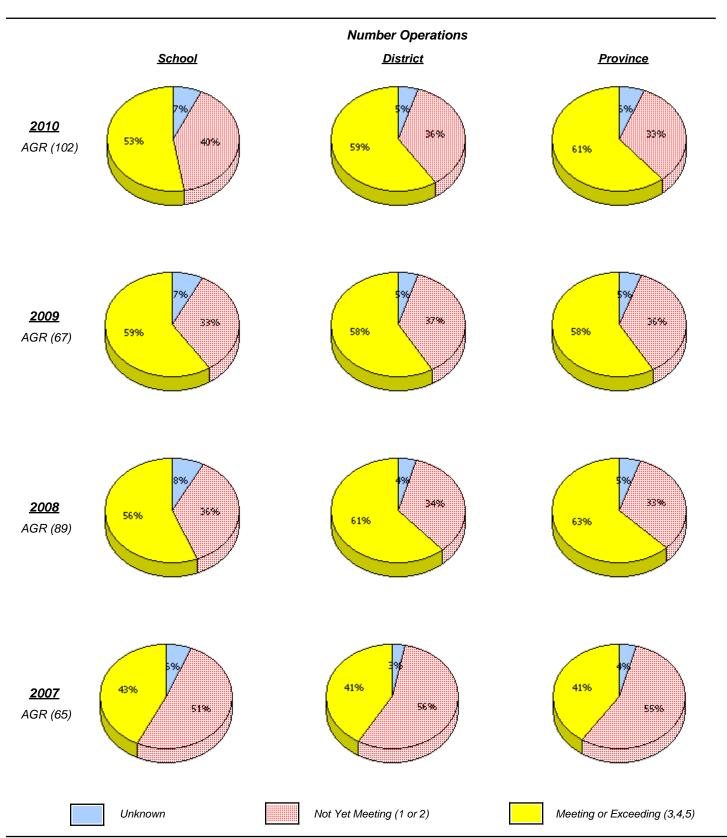


(average scores)

District 4 - Eastern

School #: 320

Beachy Cove Elementary



^{*} In some cases, CRT numbers may exceed AGR numbers based on late enrolments. Pie chart is based on the number of students who wrote the CRT.

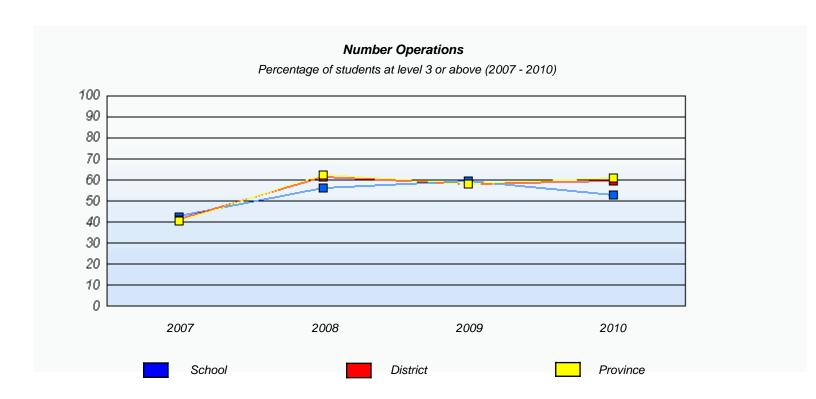
^{*} Number Operations score is composite of Reasoning, Communication, Connections and Representations, and Problem Solving.



(average scores)

District 4 - Eastern

School #: 320 Beachy Cove Elementary



^{*} In some cases, CRT numbers may exceed AGR numbers based on late enrolments. Pie chart is based on the number of students who wrote the CRT.

^{*} Number Operations score is composite of Reasoning, Communication, Connections and Representations, and Problem Solving.

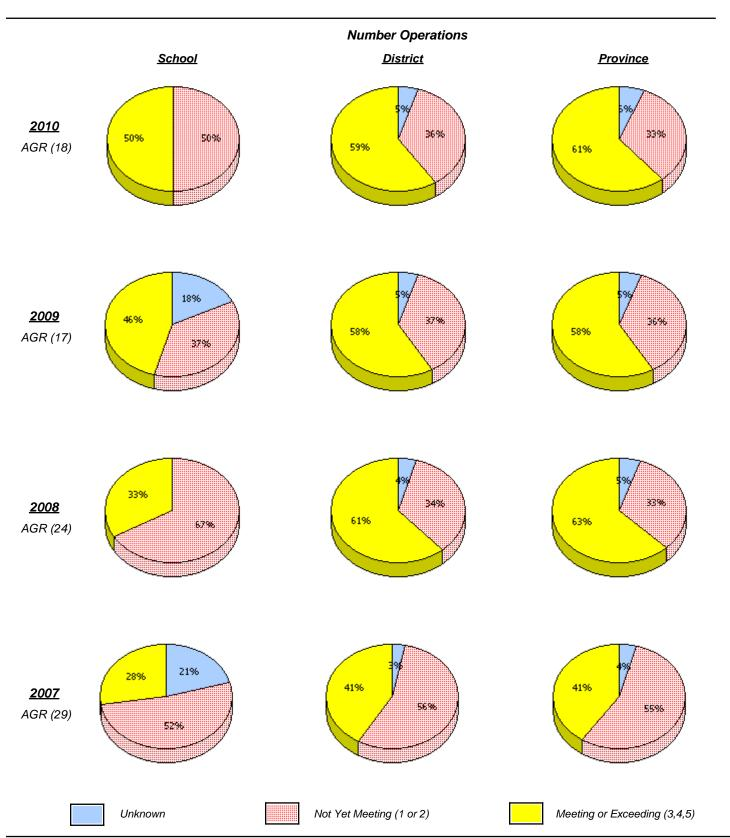


(average scores)

District 4 - Eastern

School #: 325

Bishop Abraham Elementary



^{*} In some cases, CRT numbers may exceed AGR numbers based on late enrolments. Pie chart is based on the number of students who wrote the CRT.

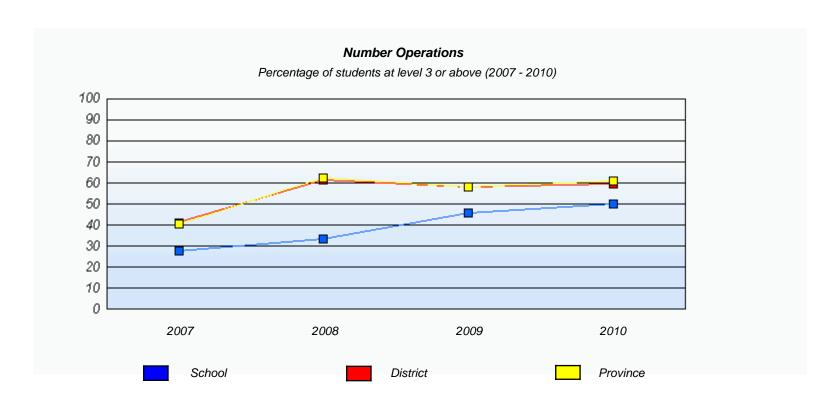
^{*} Number Operations score is composite of Reasoning, Communication, Connections and Representations, and Problem Solving.



(average scores)

District 4 - Eastern

School #: 325 Bishop Abraham Elementary



^{*} In some cases, CRT numbers may exceed AGR numbers based on late enrolments. Pie chart is based on the number of students who wrote the CRT.

^{*} Number Operations score is composite of Reasoning, Communication, Connections and Representations, and Problem Solving.

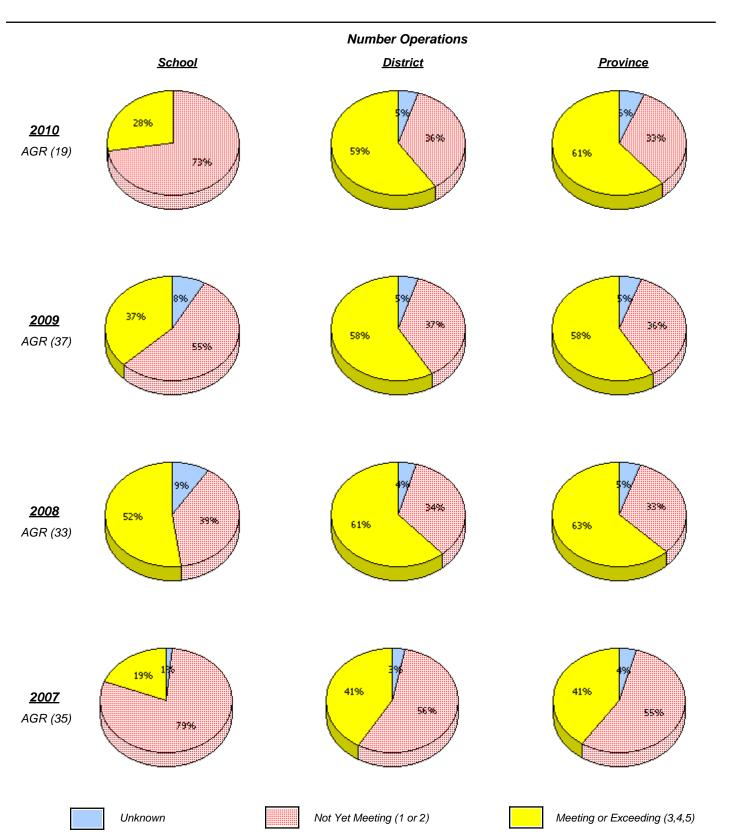


(average scores)

District 4 - Eastern

School #: 326

Bishop Feild Elementary



^{*} In some cases, CRT numbers may exceed AGR numbers based on late enrolments. Pie chart is based on the number of students who wrote the CRT.

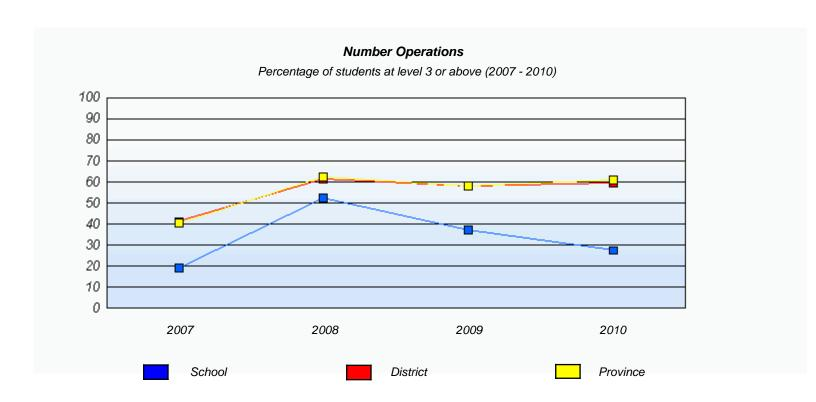
^{*} Number Operations score is composite of Reasoning, Communication, Connections and Representations, and Problem Solving.



(average scores)

District 4 - Eastern

School #: 326 Bishop Feild Elementary



^{*} In some cases, CRT numbers may exceed AGR numbers based on late enrolments. Pie chart is based on the number of students who wrote the CRT.

^{*} Number Operations score is composite of Reasoning, Communication, Connections and Representations, and Problem Solving.

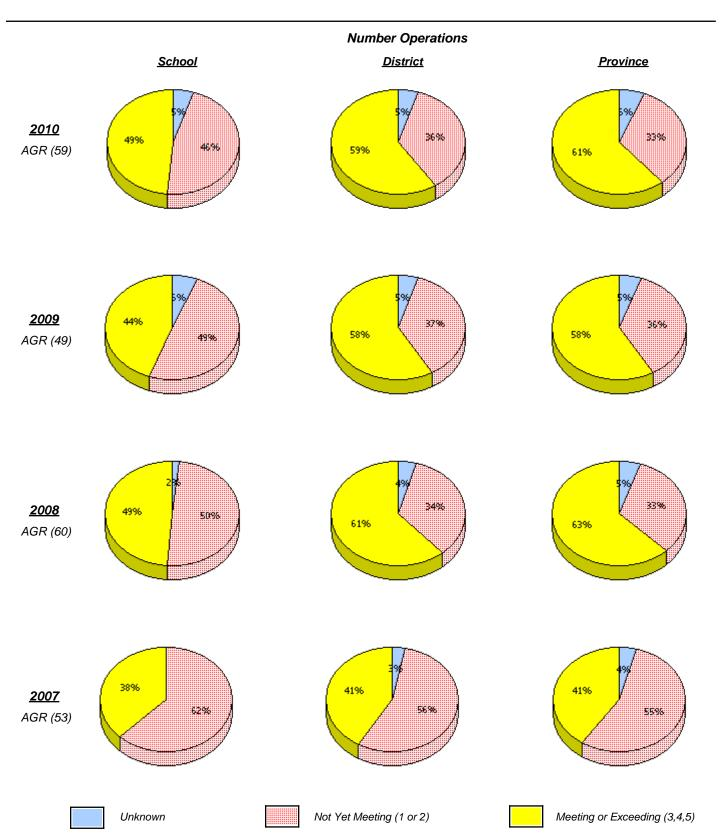


(average scores)

District 4 - Eastern

School #: 331

Cowan Heights Elementary



^{*} In some cases, CRT numbers may exceed AGR numbers based on late enrolments. Pie chart is based on the number of students who wrote the CRT.

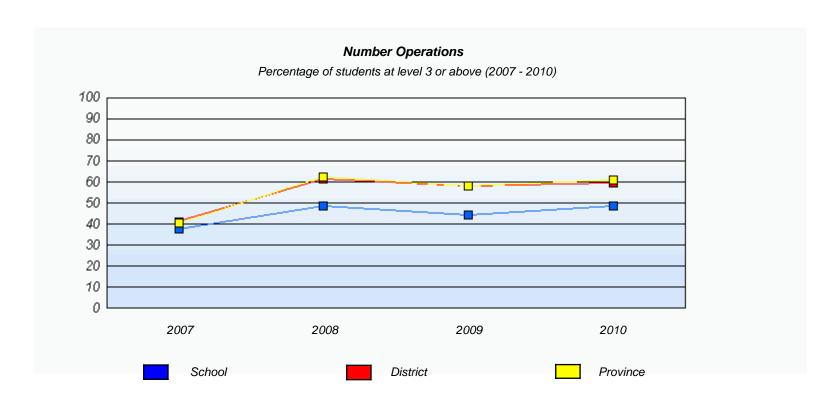
^{*} Number Operations score is composite of Reasoning, Communication, Connections and Representations, and Problem Solving.



(average scores)

District 4 - Eastern

School #: 331 Cowan Heights Elementary



^{*} In some cases, CRT numbers may exceed AGR numbers based on late enrolments. Pie chart is based on the number of students who wrote the CRT.

^{*} Number Operations score is composite of Reasoning, Communication, Connections and Representations, and Problem Solving.

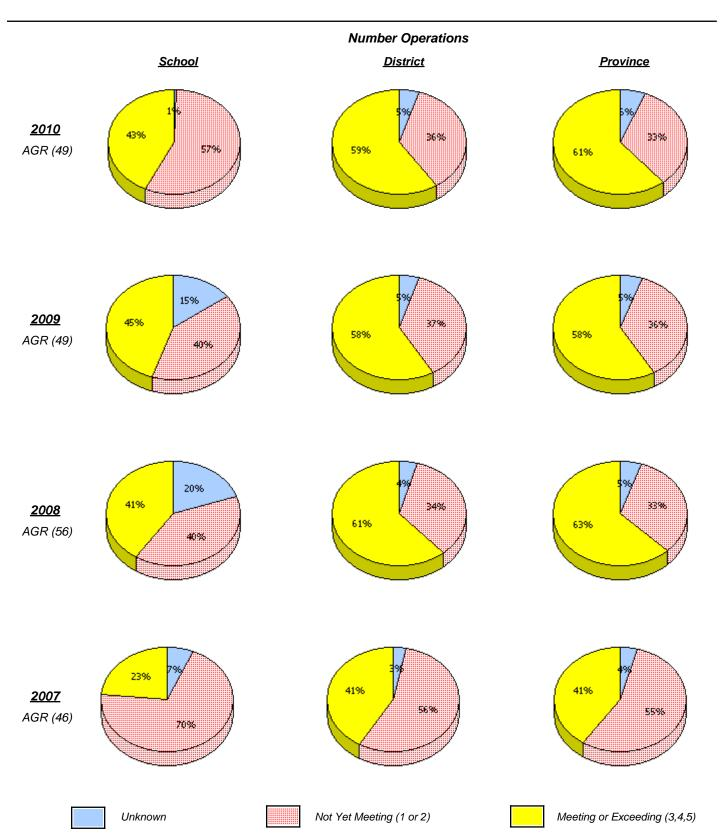


(average scores)

District 4 - Eastern

School #: 334

Larkhall Academy



^{*} In some cases, CRT numbers may exceed AGR numbers based on late enrolments. Pie chart is based on the number of students who wrote the CRT.

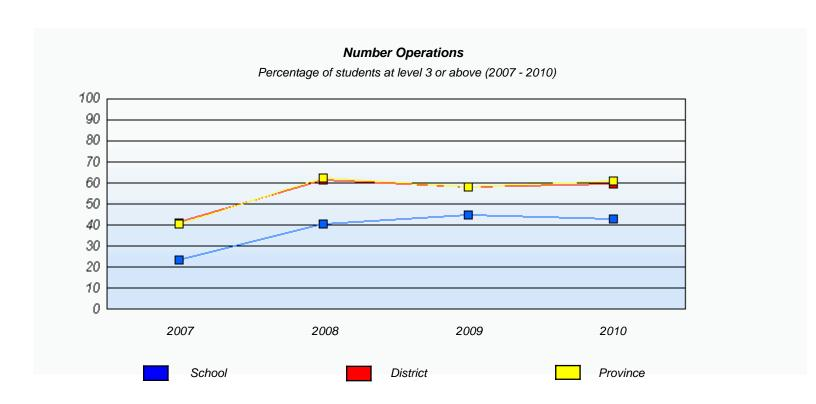
^{*} Number Operations score is composite of Reasoning, Communication, Connections and Representations, and Problem Solving.



(average scores)

District 4 - Eastern

School #: 334 Larkhall Academy



^{*} In some cases, CRT numbers may exceed AGR numbers based on late enrolments. Pie chart is based on the number of students who wrote the CRT.

^{*} Number Operations score is composite of Reasoning, Communication, Connections and Representations, and Problem Solving.

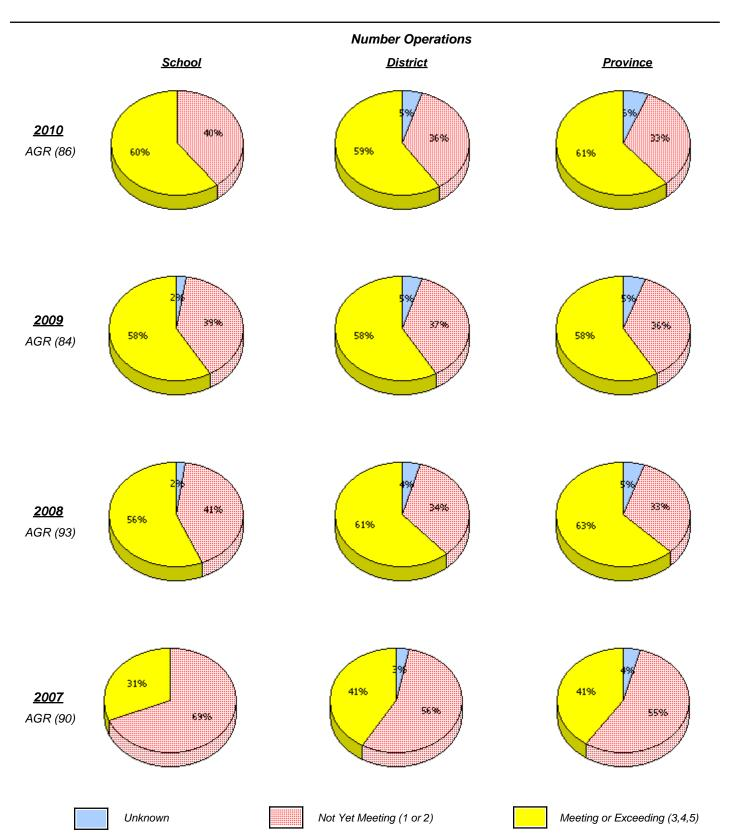


(average scores)

District 4 - Eastern

School #: 337

Goulds Elementary



^{*} In some cases, CRT numbers may exceed AGR numbers based on late enrolments. Pie chart is based on the number of students who wrote the CRT.

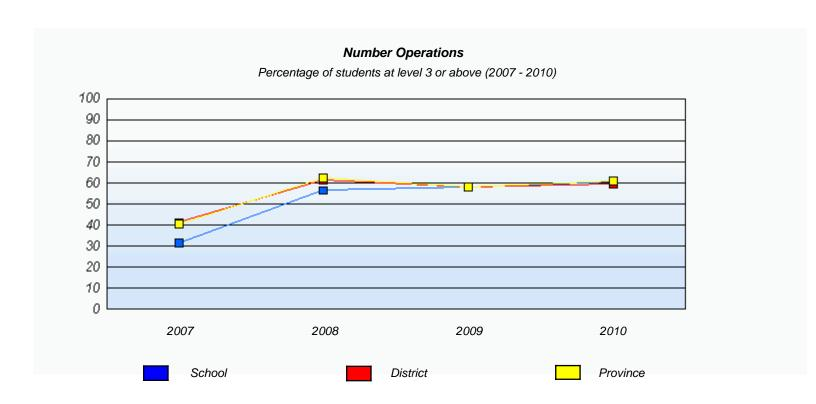
^{*} Number Operations score is composite of Reasoning, Communication, Connections and Representations, and Problem Solving.



(average scores)

District 4 - Eastern

School #: 337 Goulds Elementary



^{*} In some cases, CRT numbers may exceed AGR numbers based on late enrolments. Pie chart is based on the number of students who wrote the CRT.

^{*} Number Operations score is composite of Reasoning, Communication, Connections and Representations, and Problem Solving.

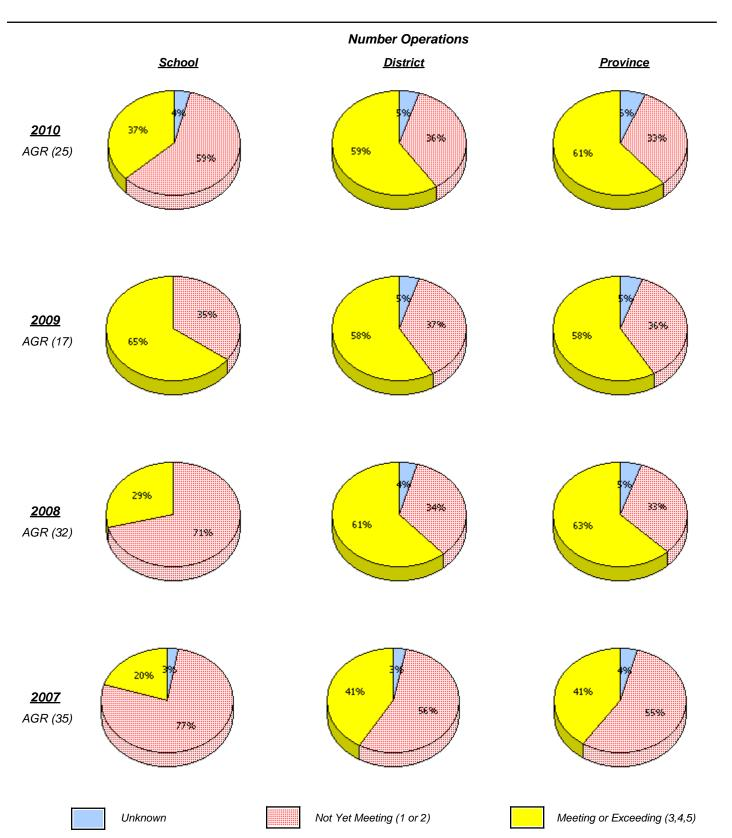


(average scores)

District 4 - Eastern

School #: 339

Holy Cross Elementary



^{*} In some cases, CRT numbers may exceed AGR numbers based on late enrolments. Pie chart is based on the number of students who wrote the CRT.

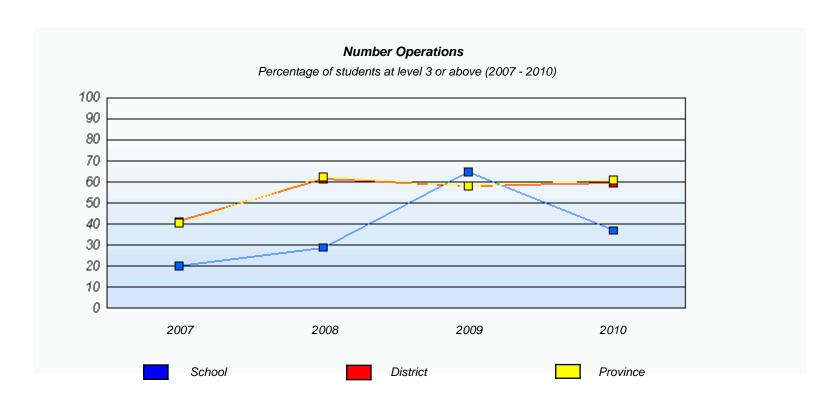
^{*} Number Operations score is composite of Reasoning, Communication, Connections and Representations, and Problem Solving.



(average scores)

District 4 - Eastern

School #: 339 Holy Cross Elementary



^{*} In some cases, CRT numbers may exceed AGR numbers based on late enrolments. Pie chart is based on the number of students who wrote the CRT.

^{*} Number Operations score is composite of Reasoning, Communication, Connections and Representations, and Problem Solving.

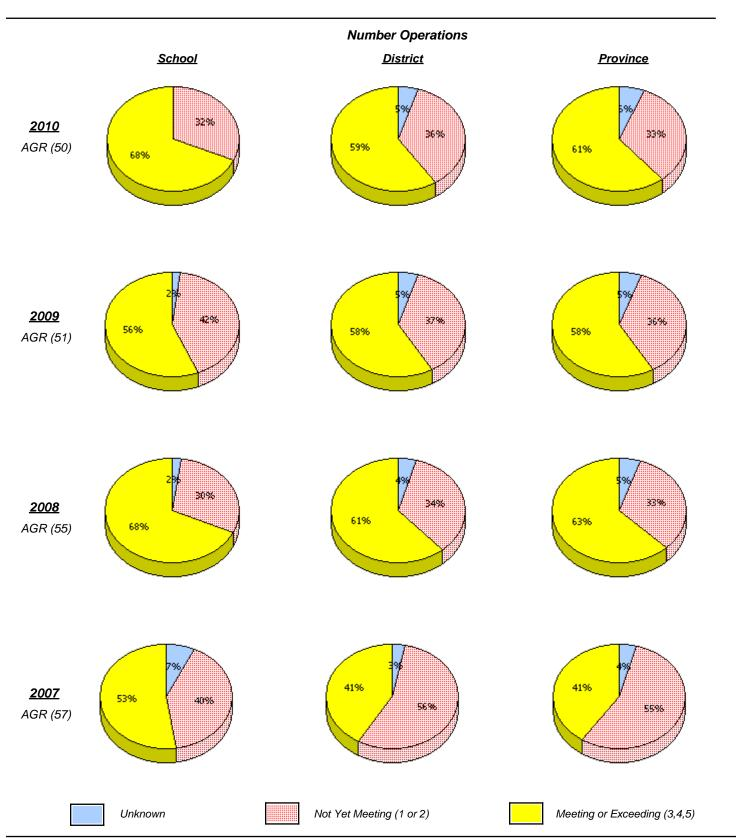


(average scores)

District 4 - Eastern

School #: 342

MacDonald Drive Elementary



^{*} In some cases, CRT numbers may exceed AGR numbers based on late enrolments. Pie chart is based on the number of students who wrote the CRT.

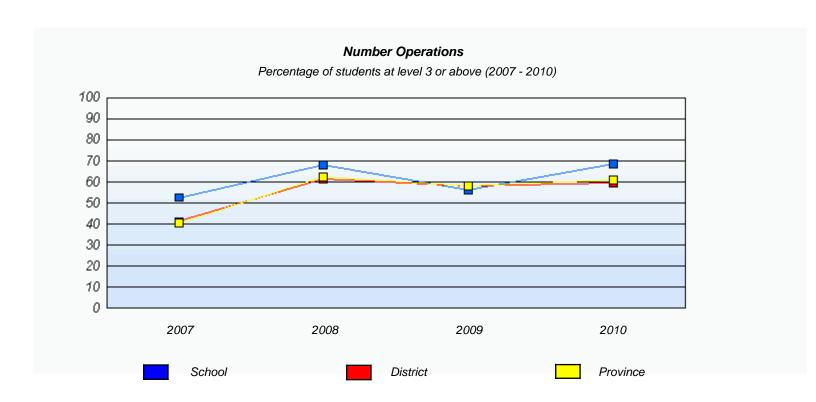
^{*} Number Operations score is composite of Reasoning, Communication, Connections and Representations, and Problem Solving.



(average scores)

District 4 - Eastern

School #: 342 MacDonald Drive Elementary



312

^{*} In some cases, CRT numbers may exceed AGR numbers based on late enrolments. Pie chart is based on the number of students who wrote the CRT.

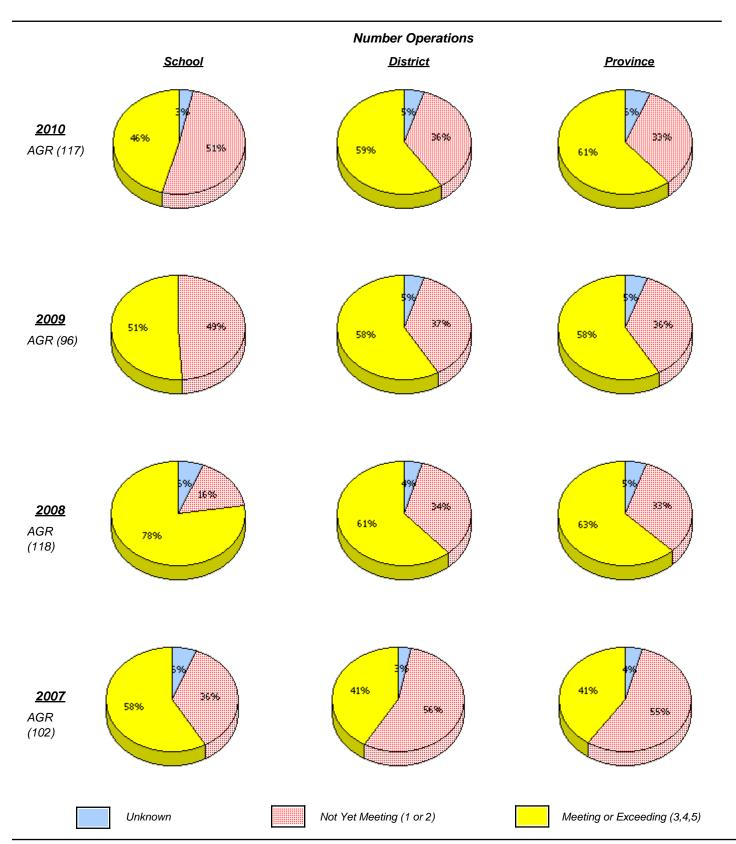
^{*} Number Operations score is composite of Reasoning, Communication, Connections and Representations, and Problem Solving.



(average scores)

District 4 - Eastern

School #: 345 Mary Queen of Peace Elementary



^{*} In some cases, CRT numbers may exceed AGR numbers based on late enrolments. Pie chart is based on the number of students who wrote the CRT.

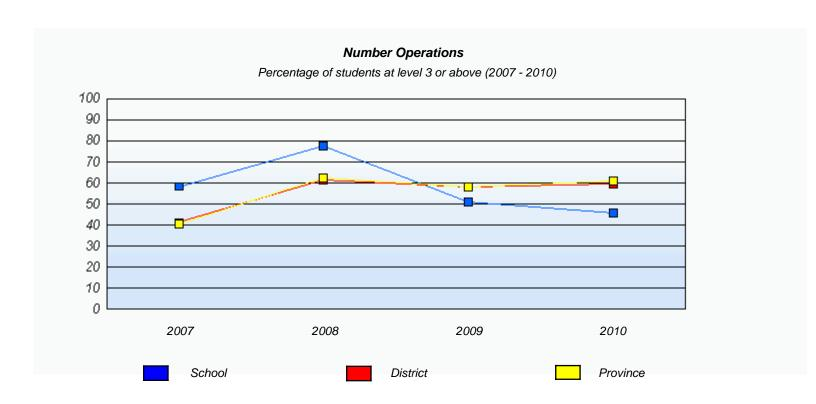
^{*} Number Operations score is composite of Reasoning, Communication, Connections and Representations, and Problem Solving.



(average scores)

District 4 - Eastern

School #: 345 Mary Queen of Peace Elementary



^{*} In some cases, CRT numbers may exceed AGR numbers based on late enrolments. Pie chart is based on the number of students who wrote the CRT.

^{*} Number Operations score is composite of Reasoning, Communication, Connections and Representations, and Problem Solving.

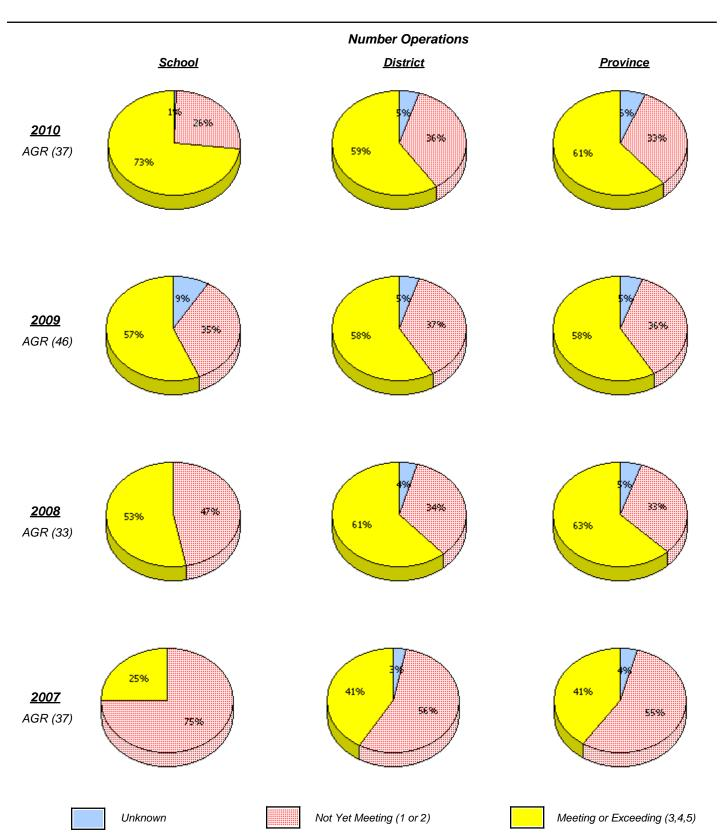


(average scores)

District 4 - Eastern

School #: 348

Roncalli Elementary



^{*} In some cases, CRT numbers may exceed AGR numbers based on late enrolments. Pie chart is based on the number of students who wrote the CRT.

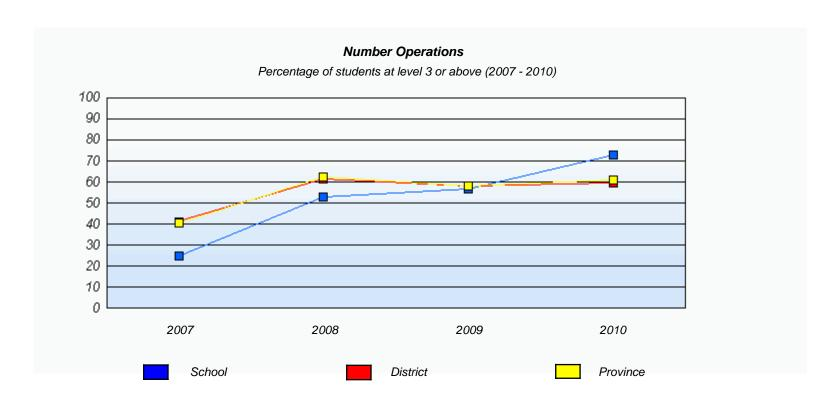
^{*} Number Operations score is composite of Reasoning, Communication, Connections and Representations, and Problem Solving.



(average scores)

District 4 - Eastern

School #: 348 Roncalli Elementary



^{*} In some cases, CRT numbers may exceed AGR numbers based on late enrolments. Pie chart is based on the number of students who wrote the CRT.

^{*} Number Operations score is composite of Reasoning, Communication, Connections and Representations, and Problem Solving.

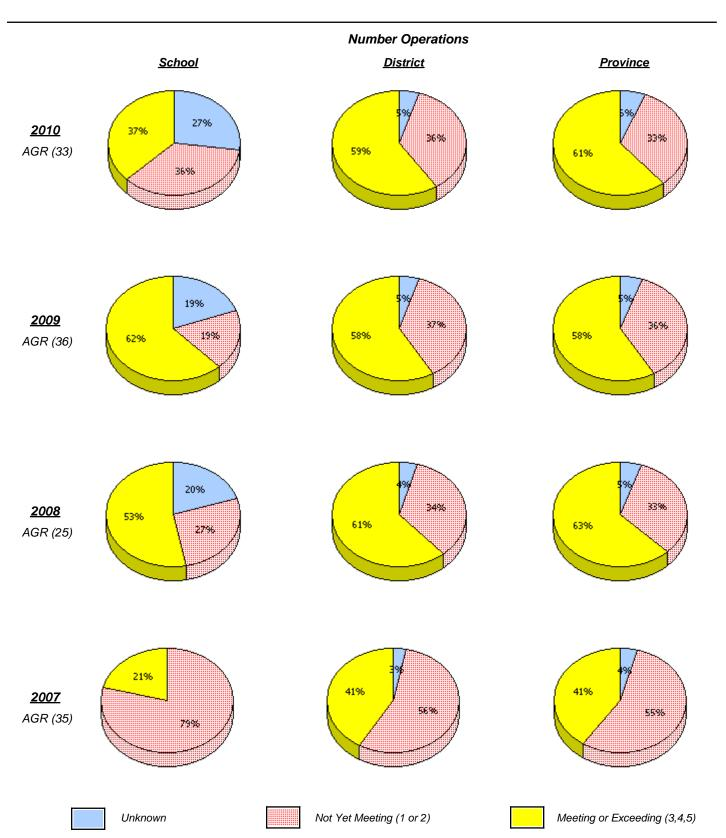


(average scores)

District 4 - Eastern

School #: 349

St. Andrew's Elementary



^{*} In some cases, CRT numbers may exceed AGR numbers based on late enrolments. Pie chart is based on the number of students who wrote the CRT.

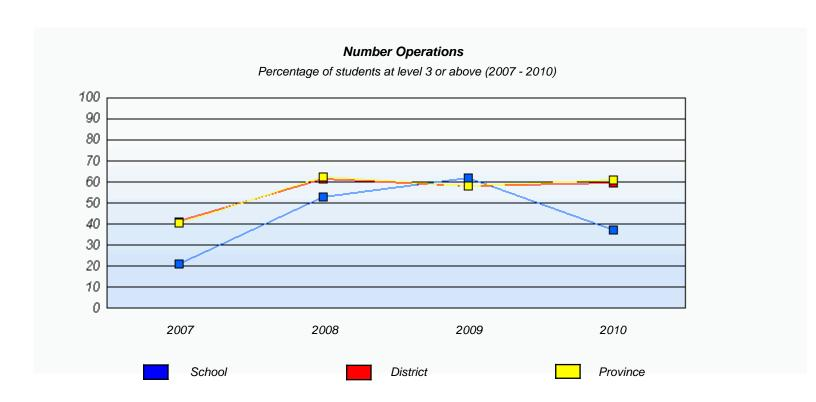
^{*} Number Operations score is composite of Reasoning, Communication, Connections and Representations, and Problem Solving.



(average scores)

District 4 - Eastern

School #: 349 St. Andrew's Elementary



^{*} In some cases, CRT numbers may exceed AGR numbers based on late enrolments. Pie chart is based on the number of students who wrote the CRT.

^{*} Number Operations score is composite of Reasoning, Communication, Connections and Representations, and Problem Solving.

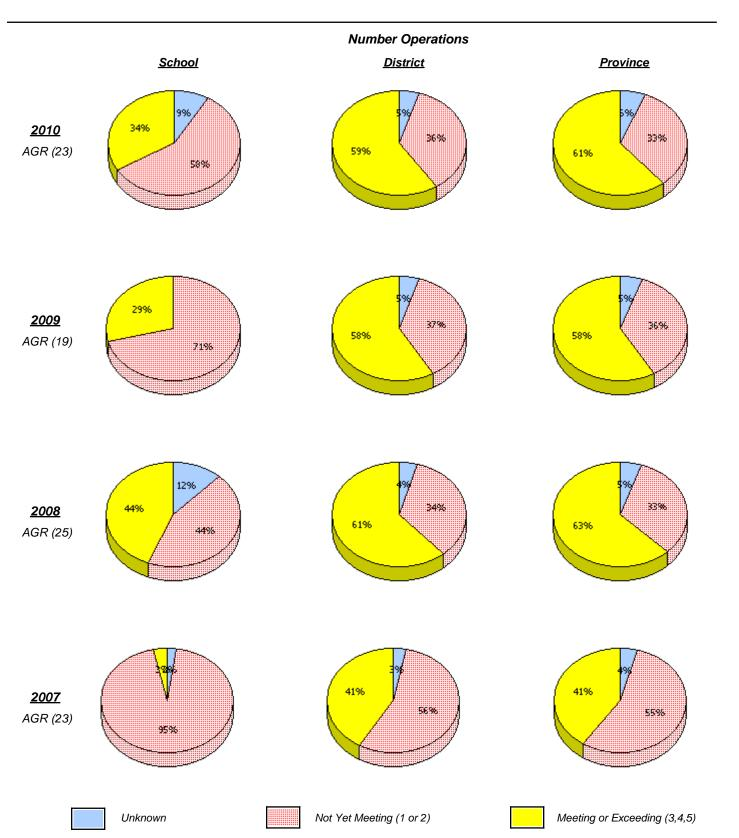


(average scores)

District 4 - Eastern

School #: 350

St. John Bosco School



^{*} In some cases, CRT numbers may exceed AGR numbers based on late enrolments. Pie chart is based on the number of students who wrote the CRT.

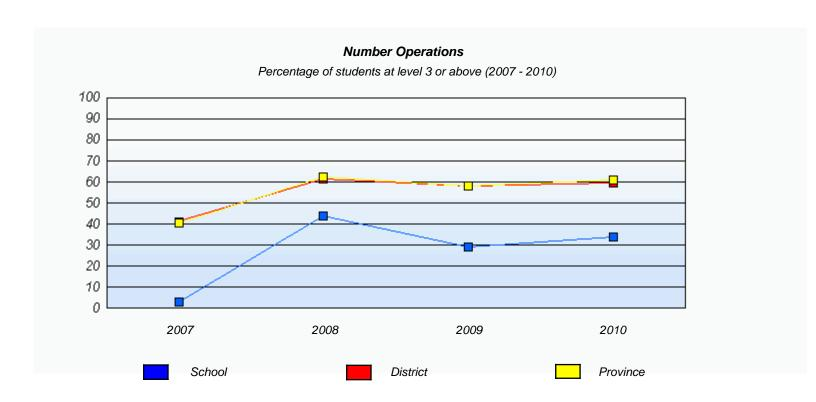
^{*} Number Operations score is composite of Reasoning, Communication, Connections and Representations, and Problem Solving.



(average scores)

District 4 - Eastern

School #: 350 St. John Bosco School



^{*} In some cases, CRT numbers may exceed AGR numbers based on late enrolments. Pie chart is based on the number of students who wrote the CRT.

^{*} Number Operations score is composite of Reasoning, Communication, Connections and Representations, and Problem Solving.

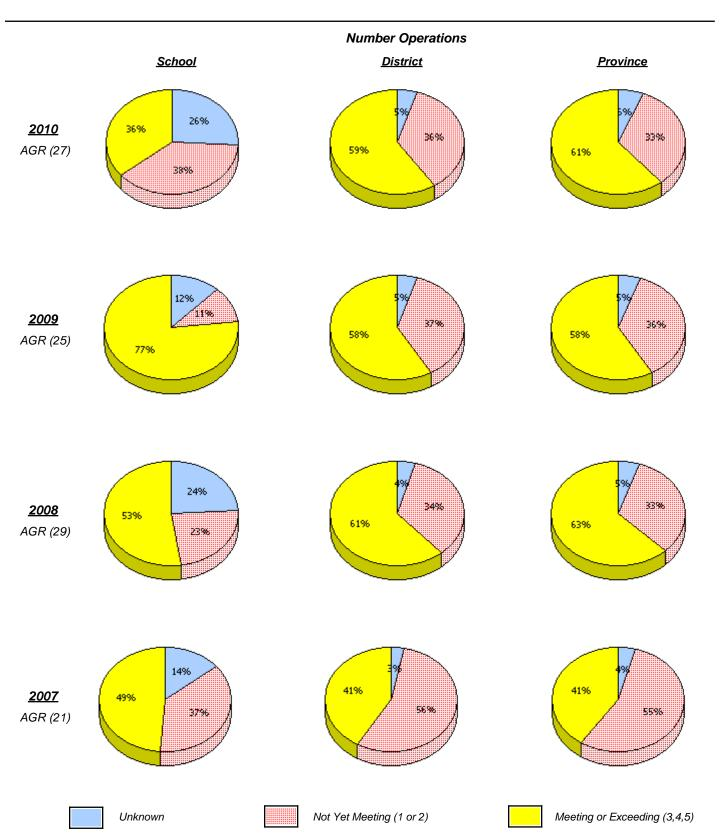


(average scores)

District 4 - Eastern

School #: 355

St. Mary's Elementary



^{*} In some cases, CRT numbers may exceed AGR numbers based on late enrolments. Pie chart is based on the number of students who wrote the CRT.

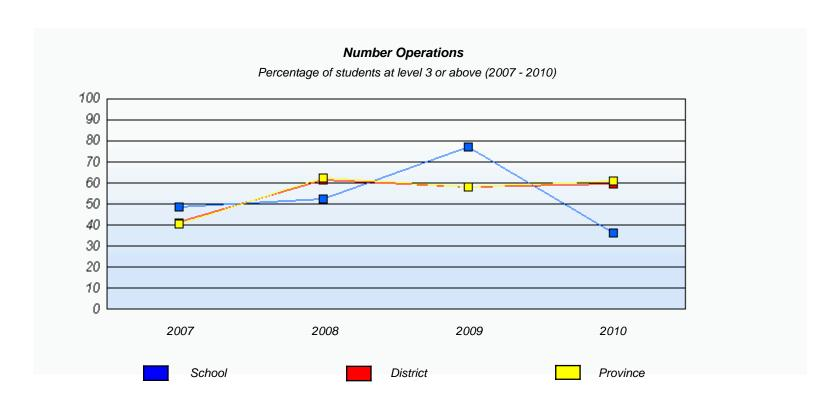
^{*} Number Operations score is composite of Reasoning, Communication, Connections and Representations, and Problem Solving.



(average scores)

District 4 - Eastern

School #: 355 St. Mary's Elementary



^{*} In some cases, CRT numbers may exceed AGR numbers based on late enrolments. Pie chart is based on the number of students who wrote the CRT.

^{*} Number Operations score is composite of Reasoning, Communication, Connections and Representations, and Problem Solving.

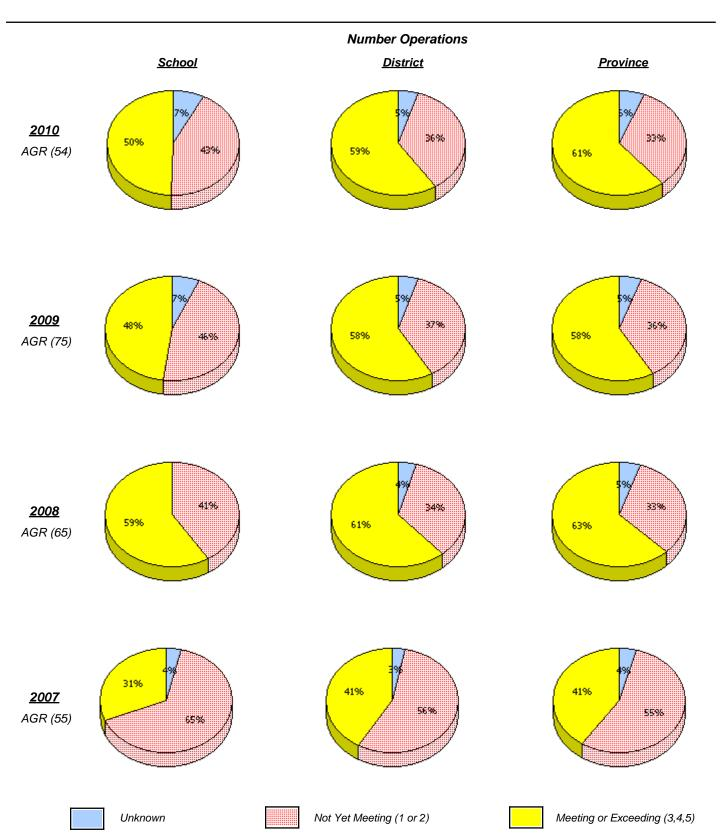


(average scores)

District 4 - Eastern

School #: 356

St. Matthews Elementary



^{*} In some cases, CRT numbers may exceed AGR numbers based on late enrolments. Pie chart is based on the number of students who wrote the CRT.

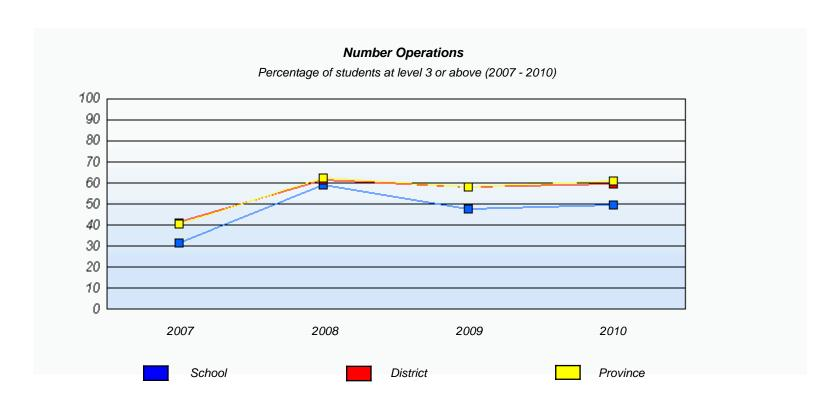
^{*} Number Operations score is composite of Reasoning, Communication, Connections and Representations, and Problem Solving.



(average scores)

District 4 - Eastern

School #: 356 St. Matthews Elementary



^{*} In some cases, CRT numbers may exceed AGR numbers based on late enrolments. Pie chart is based on the number of students who wrote the CRT.

^{*} Number Operations score is composite of Reasoning, Communication, Connections and Representations, and Problem Solving.

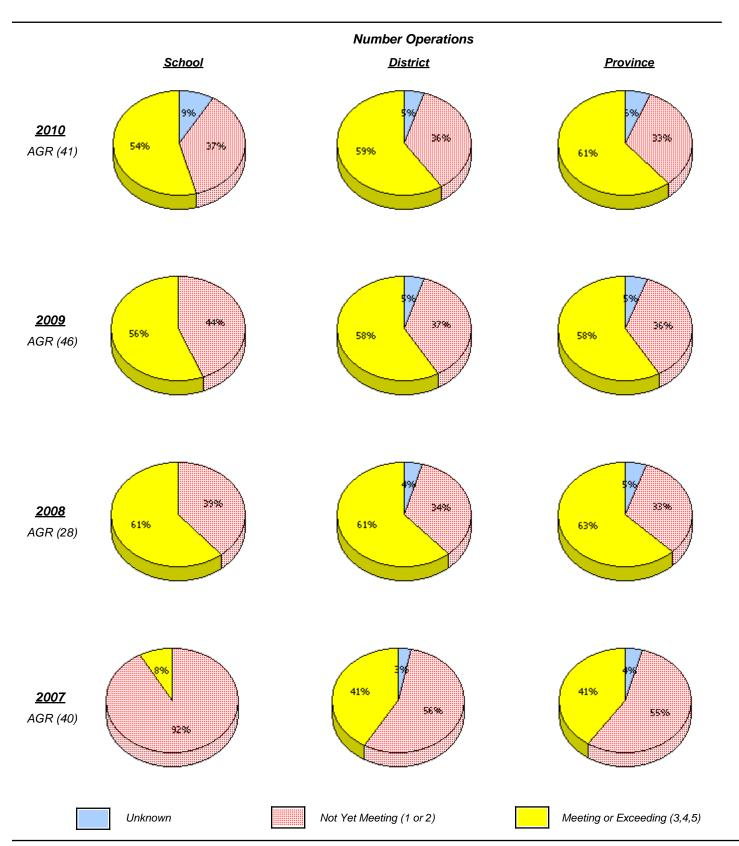


(average scores)

District 4 - Eastern

School #: 360

Rennie's River Elementary School



^{*} In some cases, CRT numbers may exceed AGR numbers based on late enrolments. Pie chart is based on the number of students who wrote the CRT.

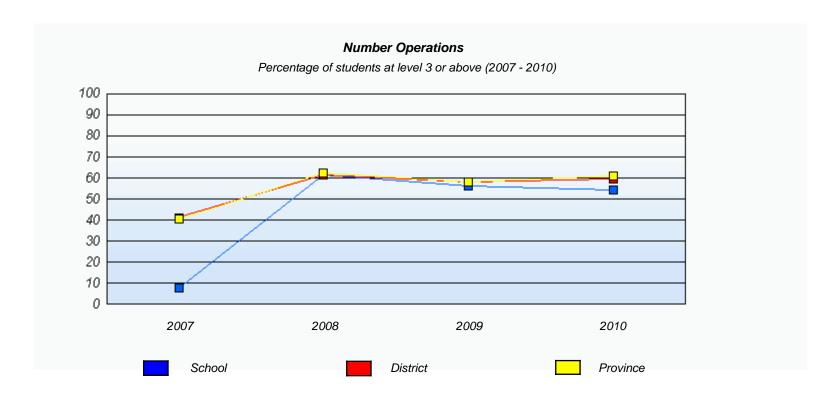
^{*} Number Operations score is composite of Reasoning, Communication, Connections and Representations, and Problem Solving.



(average scores)

District 4 - Eastern

School #: 360 Rennie's River Elementary School



^{*} In some cases, CRT numbers may exceed AGR numbers based on late enrolments. Pie chart is based on the number of students who wrote the CRT.

^{*} Number Operations score is composite of Reasoning, Communication, Connections and Representations, and Problem Solving.

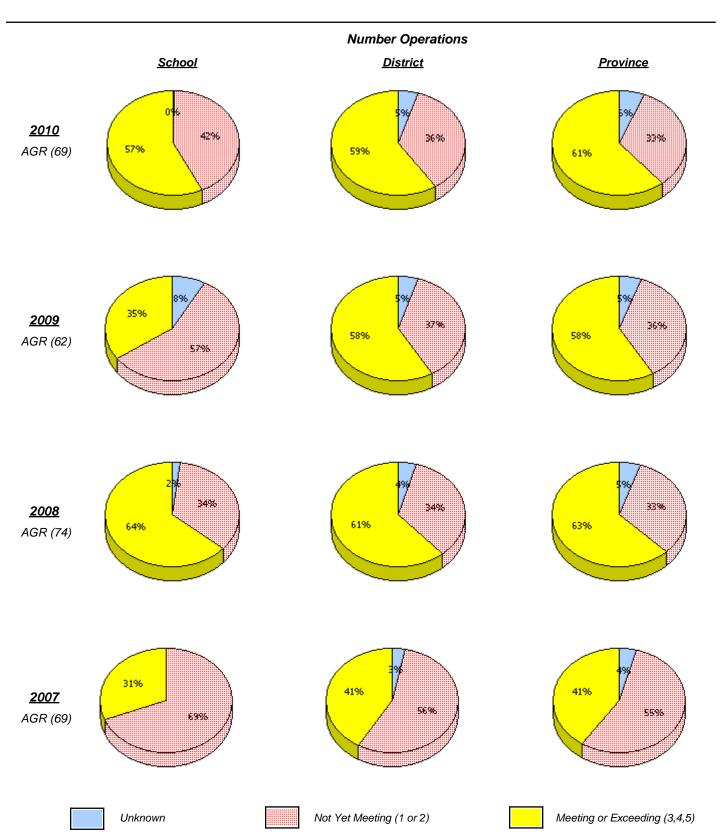


(average scores)

District 4 - Eastern

School #: 362

St. Teresa's School/Ecole Ste-Thérèse



^{*} In some cases, CRT numbers may exceed AGR numbers based on late enrolments. Pie chart is based on the number of students who wrote the CRT.

^{*} Number Operations score is composite of Reasoning, Communication, Connections and Representations, and Problem Solving.

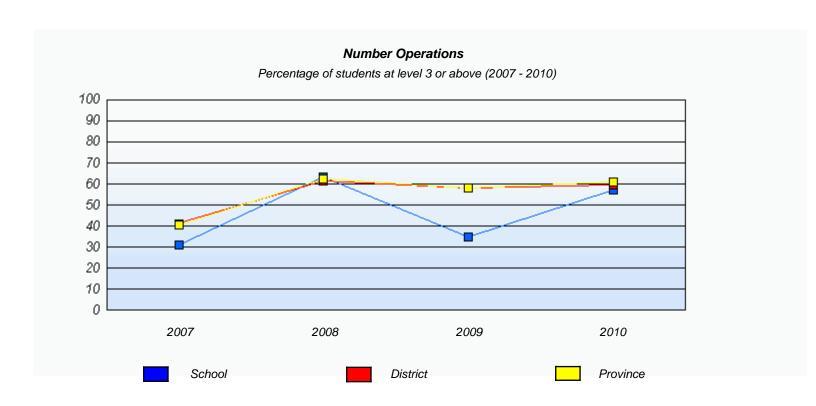


(average scores)

District 4 - Eastern

School #: 362

St. Teresa's School/Ecole Ste-Thérèse



^{*} In some cases, CRT numbers may exceed AGR numbers based on late enrolments. Pie chart is based on the number of students who wrote the CRT.

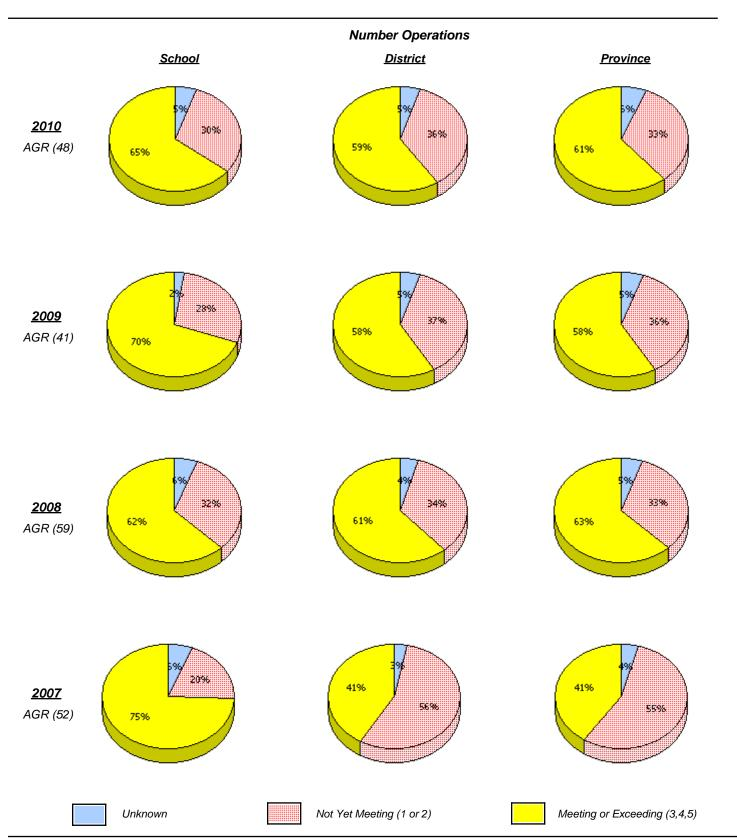
^{*} Number Operations score is composite of Reasoning, Communication, Connections and Representations, and Problem Solving.



(average scores)

District 4 - Eastern

School #: 363 Vanier Elementary



^{*} In some cases, CRT numbers may exceed AGR numbers based on late enrolments. Pie chart is based on the number of students who wrote the CRT.

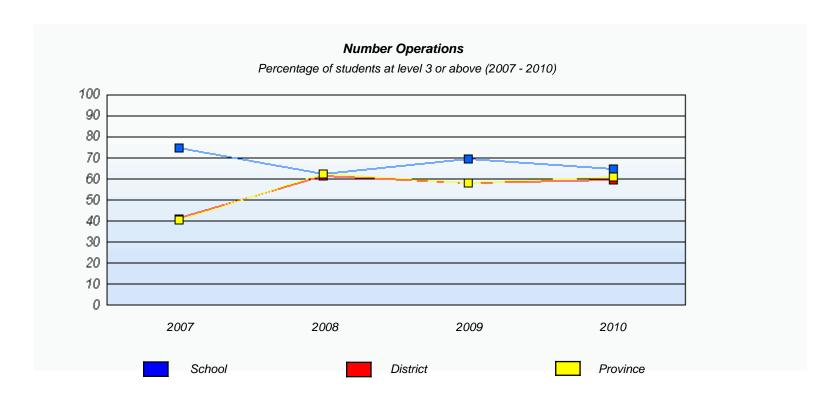
^{*} Number Operations score is composite of Reasoning, Communication, Connections and Representations, and Problem Solving.



(average scores)

District 4 - Eastern

School #: 363 Vanier Elementary



^{*} In some cases, CRT numbers may exceed AGR numbers based on late enrolments. Pie chart is based on the number of students who wrote the CRT.

^{*} Number Operations score is composite of Reasoning, Communication, Connections and Representations, and Problem Solving.

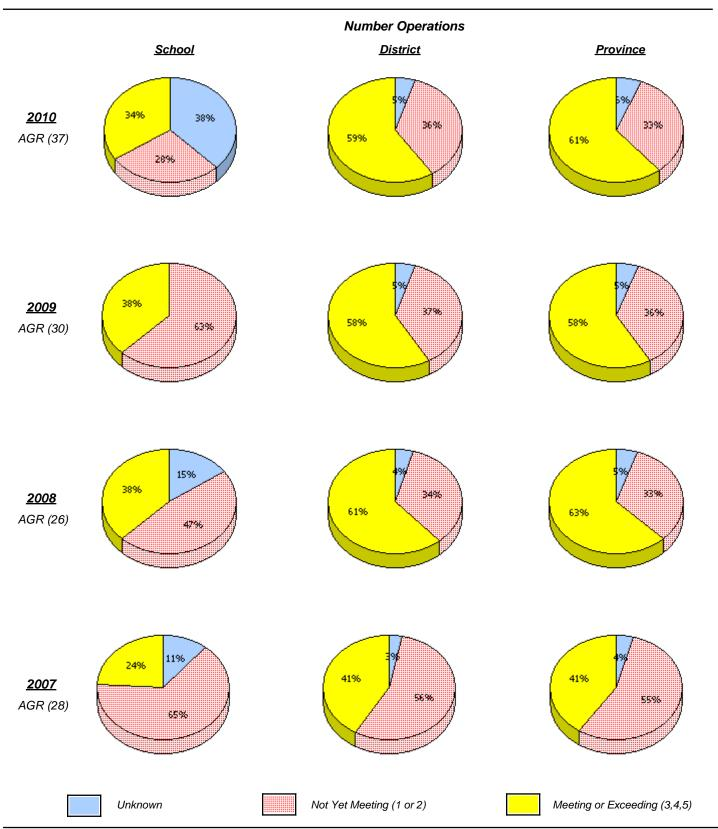


(average scores)

District 4 - Eastern

School #: 364

Virginia Park Elementary



^{*} In some cases, CRT numbers may exceed AGR numbers based on late enrolments. Pie chart is based on the number of students who wrote the CRT.

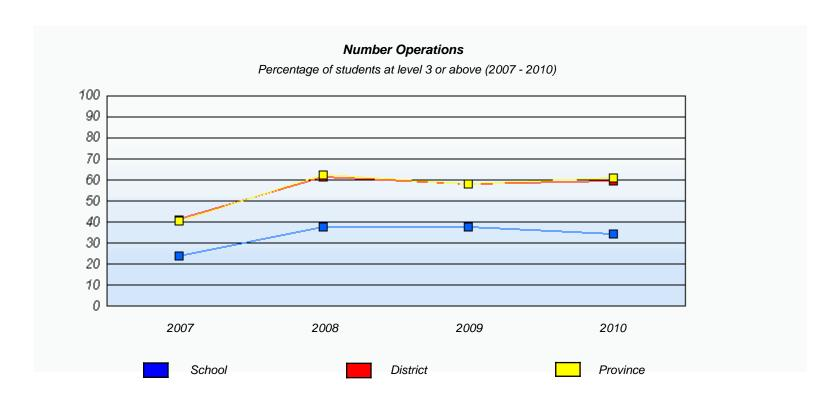
^{*} Number Operations score is composite of Reasoning, Communication, Connections and Representations, and Problem Solving.



(average scores)

District 4 - Eastern

School #: 364 Virginia Park Elementary



^{*} In some cases, CRT numbers may exceed AGR numbers based on late enrolments. Pie chart is based on the number of students who wrote the CRT.

^{*} Number Operations score is composite of Reasoning, Communication, Connections and Representations, and Problem Solving.

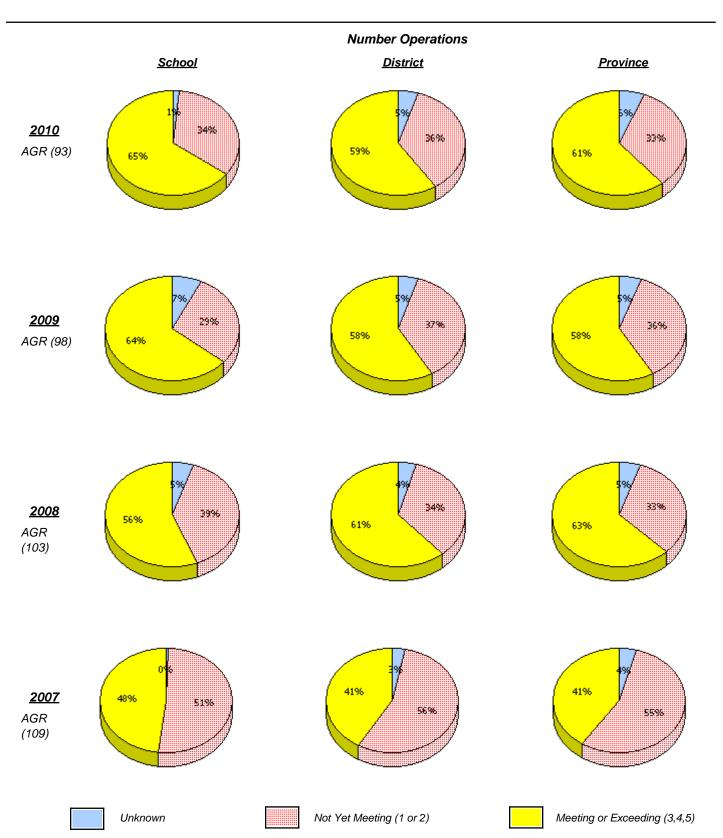


(average scores)

District 4 - Eastern

School #: 366

Topsail Elementary



^{*} In some cases, CRT numbers may exceed AGR numbers based on late enrolments. Pie chart is based on the number of students who wrote the CRT.

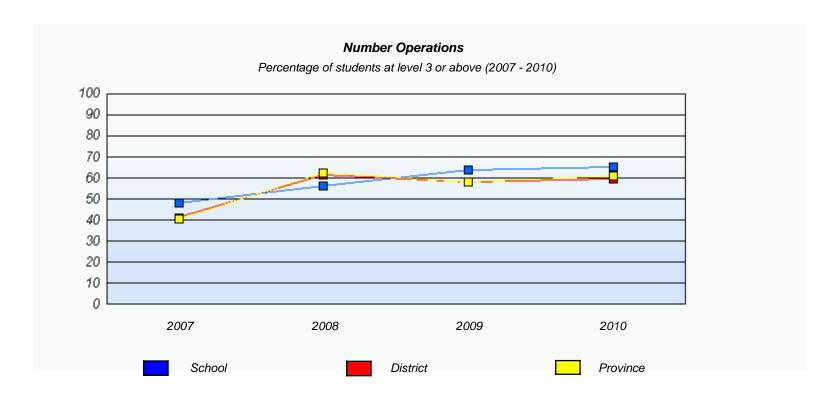
^{*} Number Operations score is composite of Reasoning, Communication, Connections and Representations, and Problem Solving.



(average scores)

District 4 - Eastern

School #: 366 Topsail Elementary



^{*} In some cases, CRT numbers may exceed AGR numbers based on late enrolments. Pie chart is based on the number of students who wrote the CRT.

^{*} Number Operations score is composite of Reasoning, Communication, Connections and Representations, and Problem Solving.

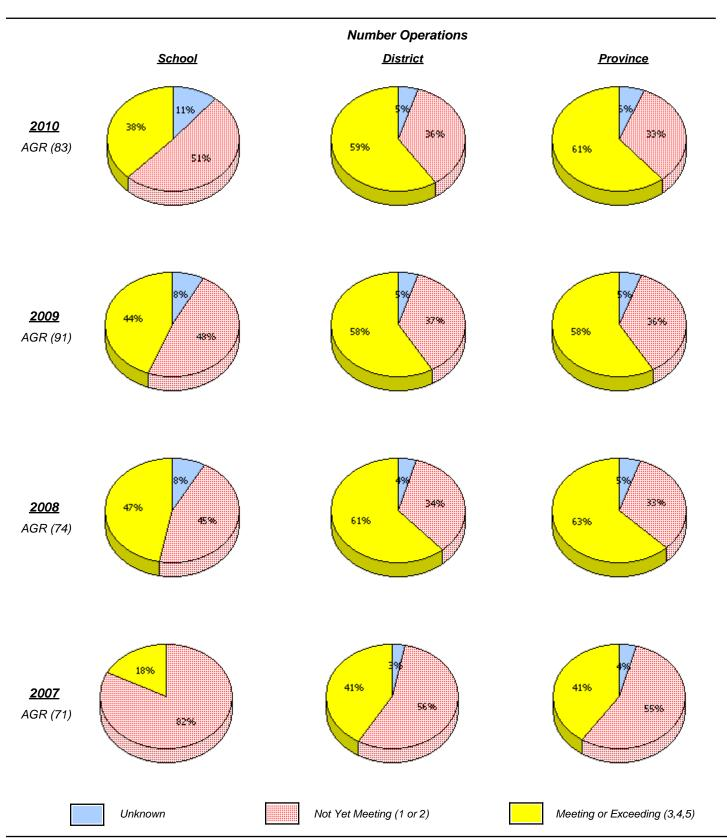


(average scores)

District 4 - Eastern

School #: 367

Holy Trinity Elementary



^{*} In some cases, CRT numbers may exceed AGR numbers based on late enrolments. Pie chart is based on the number of students who wrote the CRT.

^{*} Number Operations score is composite of Reasoning, Communication, Connections and Representations, and Problem Solving.

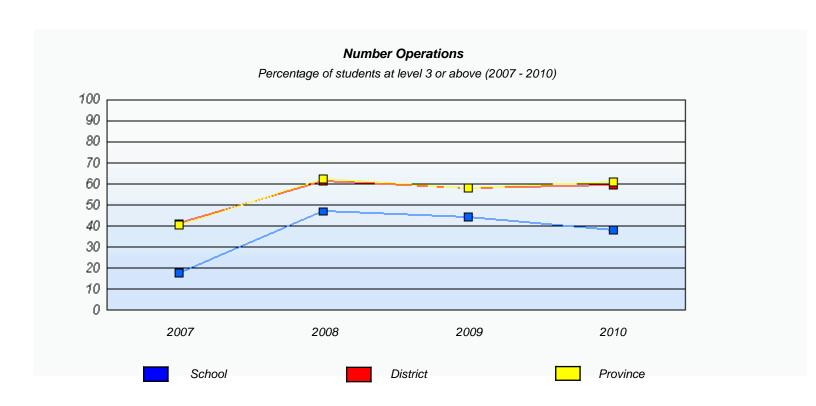


(average scores)

District 4 - Eastern

School #: 367 Holy

Holy Trinity Elementary



^{*} In some cases, CRT numbers may exceed AGR numbers based on late enrolments. Pie chart is based on the number of students who wrote the CRT.

^{*} Number Operations score is composite of Reasoning, Communication, Connections and Representations, and Problem Solving.

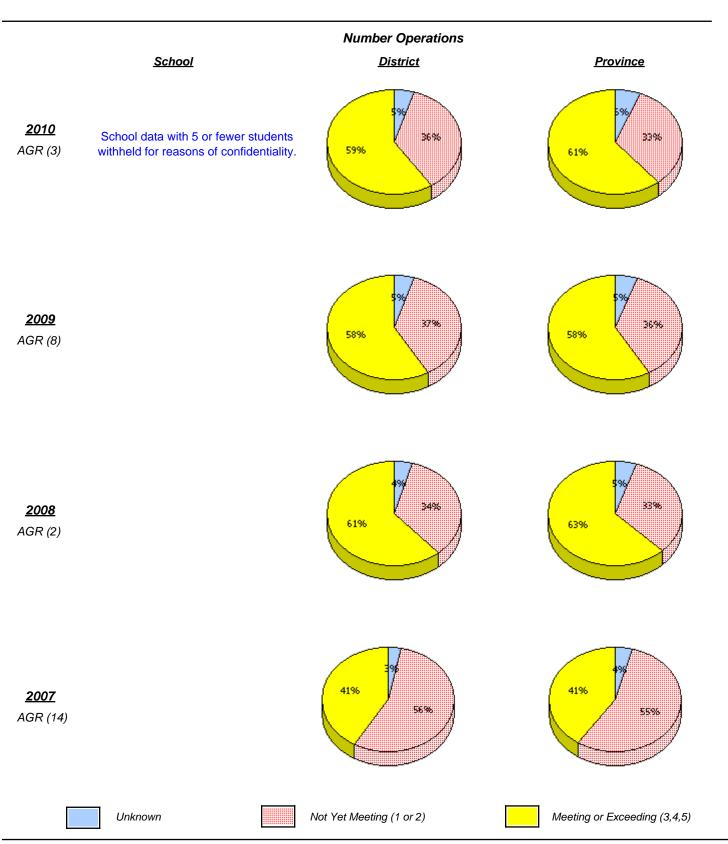


(average scores)

District 4 - Eastern

School #: 370

Stella Maris Academy



^{*} In some cases, CRT numbers may exceed AGR numbers based on late enrolments. Pie chart is based on the number of students who wrote the CRT.

^{*} Number Operations score is composite of Reasoning, Communication, Connections and Representations, and Problem Solving.



(average scores)

District 4 - Eastern

School #: 370 Stella Maris Academy

Number Operations									
Percentage of students at level 3 or above (2007 - 2010)									
School data with 5 or fewer students withheld for reasons of confidentiality.									
2007	2008	2009	2010						
School		District	Province						

^{*} In some cases, CRT numbers may exceed AGR numbers based on late enrolments. Pie chart is based on the number of students who wrote the CRT.

^{*} Number Operations score is composite of Reasoning, Communication, Connections and Representations, and Problem Solving.

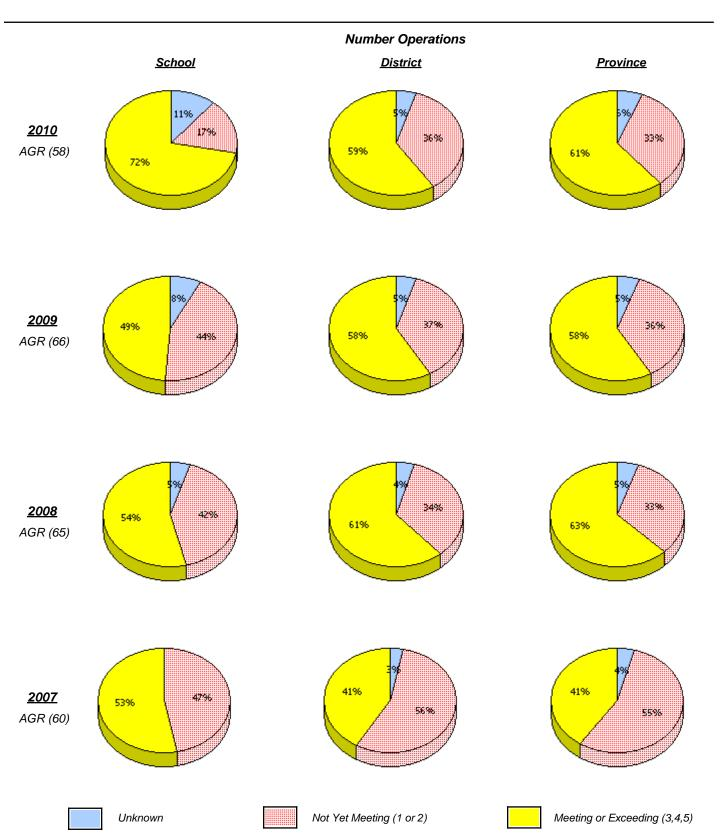


(average scores)

District 4 - Eastern

School #: 371

Upper Gullies Elementary



^{*} In some cases, CRT numbers may exceed AGR numbers based on late enrolments. Pie chart is based on the number of students who wrote the CRT.

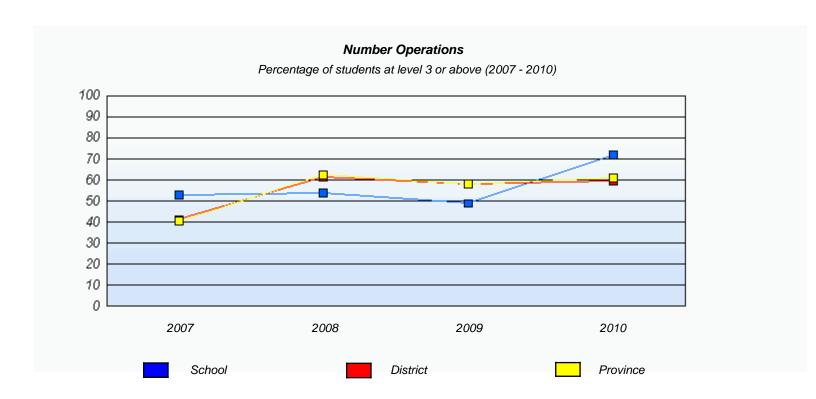
^{*} Number Operations score is composite of Reasoning, Communication, Connections and Representations, and Problem Solving.



(average scores)

District 4 - Eastern

School #: 371 Upper Gullies Elementary



^{*} In some cases, CRT numbers may exceed AGR numbers based on late enrolments. Pie chart is based on the number of students who wrote the CRT.

^{*} Number Operations score is composite of Reasoning, Communication, Connections and Representations, and Problem Solving.

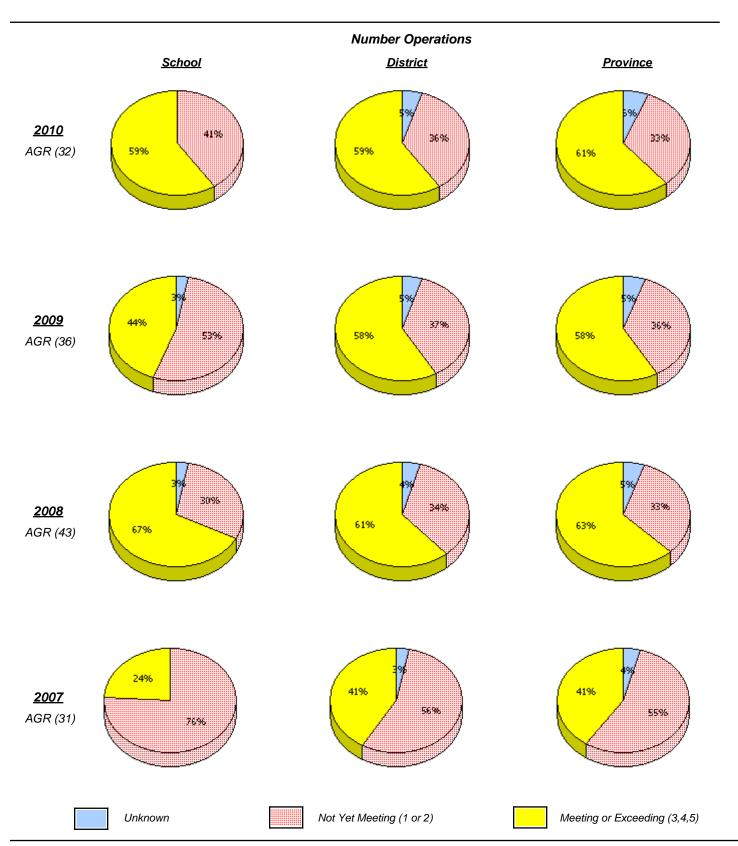


(average scores)

District 4 - Eastern

School #: 372

St. Bernard's Elementary



^{*} In some cases, CRT numbers may exceed AGR numbers based on late enrolments. Pie chart is based on the number of students who wrote the CRT.

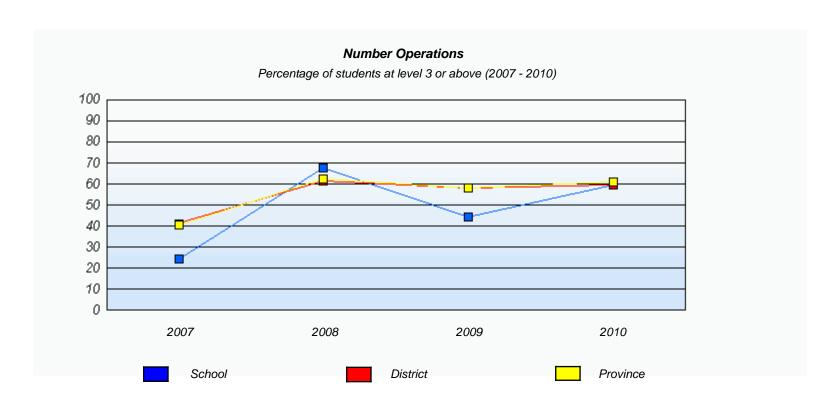
^{*} Number Operations score is composite of Reasoning, Communication, Connections and Representations, and Problem Solving.



(average scores)

District 4 - Eastern

School #: 372 St. Bernard's Elementary



^{*} In some cases, CRT numbers may exceed AGR numbers based on late enrolments. Pie chart is based on the number of students who wrote the CRT.

^{*} Number Operations score is composite of Reasoning, Communication, Connections and Representations, and Problem Solving.

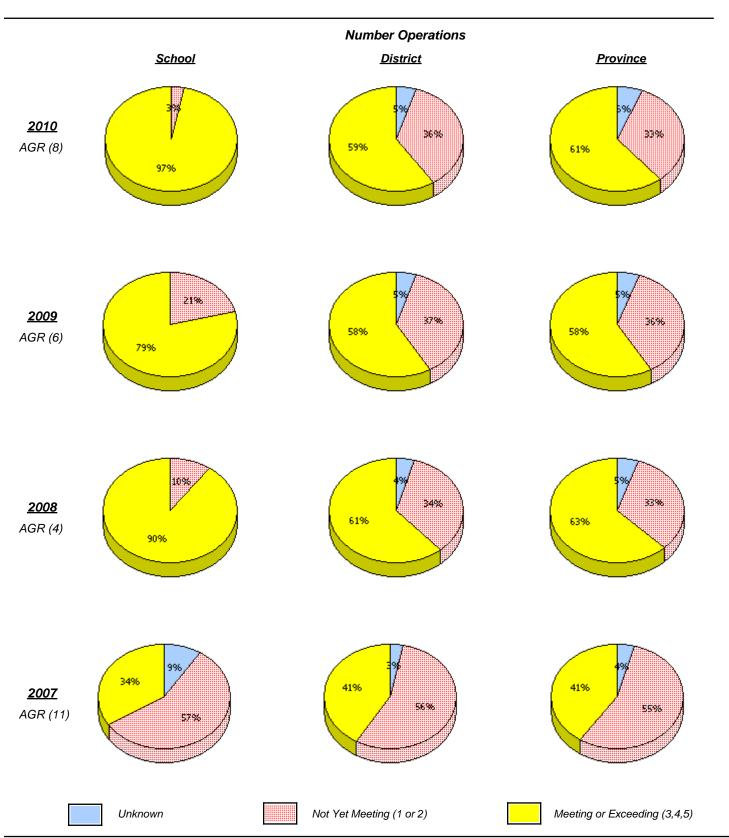


(average scores)

District 4 - Eastern

School #: 427

Holy Name of Mary Academy



^{*} In some cases, CRT numbers may exceed AGR numbers based on late enrolments. Pie chart is based on the number of students who wrote the CRT.

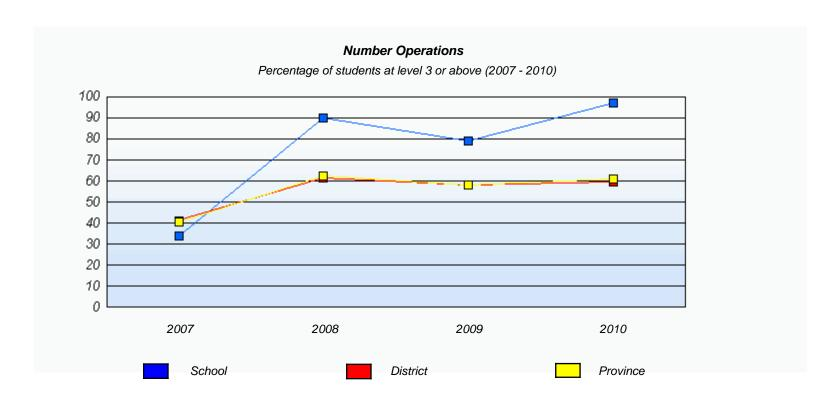
^{*} Number Operations score is composite of Reasoning, Communication, Connections and Representations, and Problem Solving.



(average scores)

District 4 - Eastern

School #: 427 Holy Name of Mary Academy



^{*} In some cases, CRT numbers may exceed AGR numbers based on late enrolments. Pie chart is based on the number of students who wrote the CRT.

^{*} Number Operations score is composite of Reasoning, Communication, Connections and Representations, and Problem Solving.

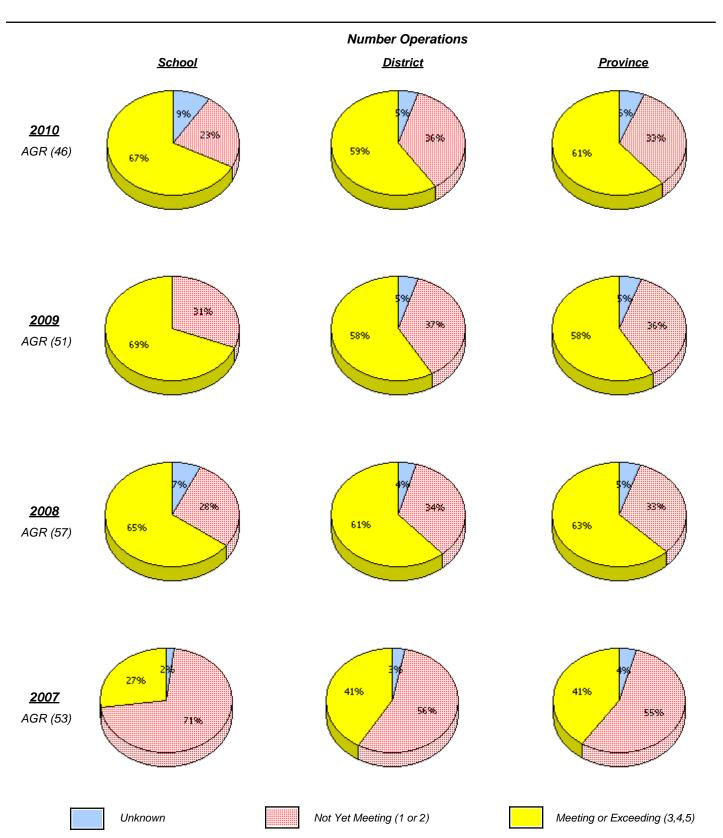


(average scores)

District 4 - Eastern

School #: 429

Clarenville Primary School



^{*} In some cases, CRT numbers may exceed AGR numbers based on late enrolments. Pie chart is based on the number of students who wrote the CRT.

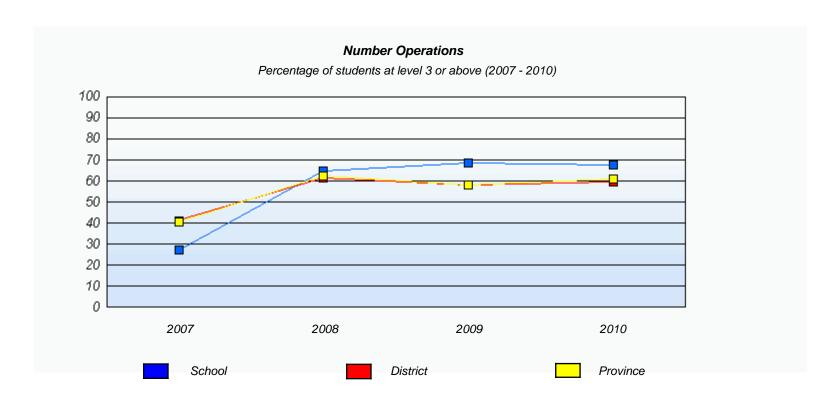
^{*} Number Operations score is composite of Reasoning, Communication, Connections and Representations, and Problem Solving.



(average scores)

District 4 - Eastern

School #: 429 Clarenville Primary School



^{*} In some cases, CRT numbers may exceed AGR numbers based on late enrolments. Pie chart is based on the number of students who wrote the CRT.

^{*} Number Operations score is composite of Reasoning, Communication, Connections and Representations, and Problem Solving.

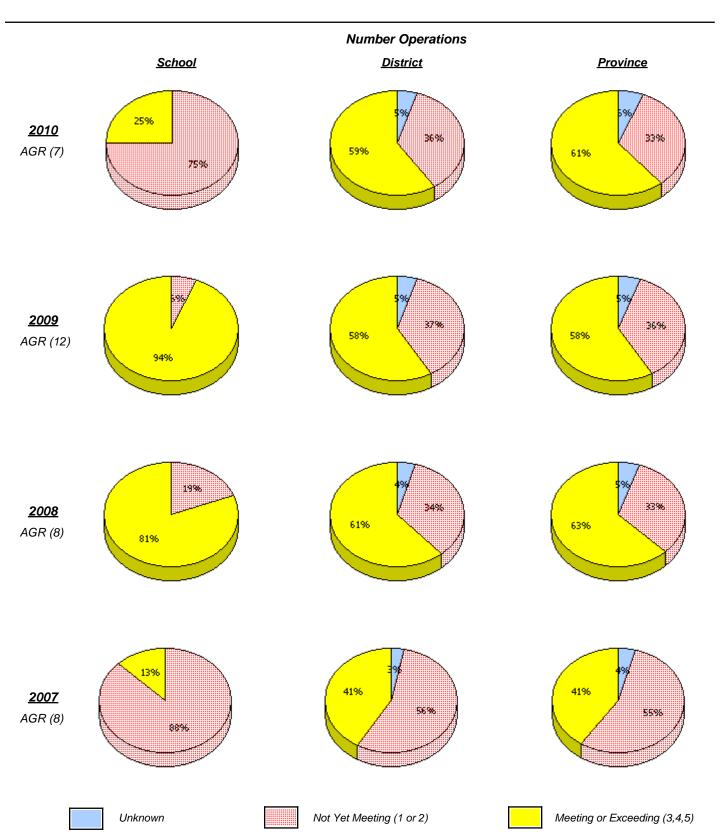


(average scores)

District 4 - Eastern

School #: 430

St. Mark's School



^{*} In some cases, CRT numbers may exceed AGR numbers based on late enrolments. Pie chart is based on the number of students who wrote the CRT.

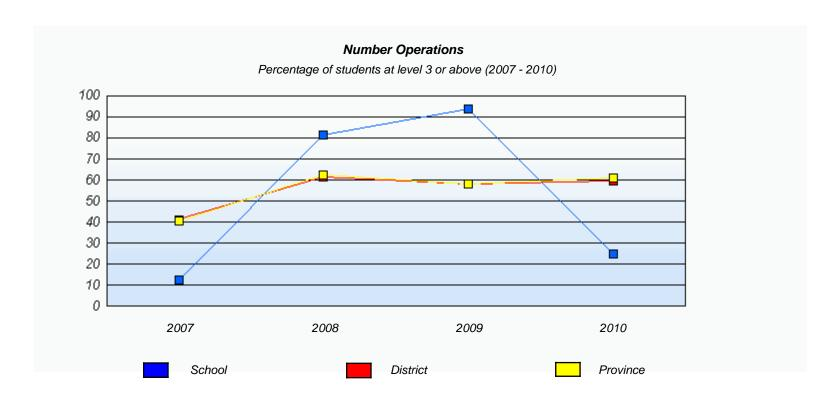
^{*} Number Operations score is composite of Reasoning, Communication, Connections and Representations, and Problem Solving.



(average scores)

District 4 - Eastern

School #: 430 St. Mark's School



^{*} In some cases, CRT numbers may exceed AGR numbers based on late enrolments. Pie chart is based on the number of students who wrote the CRT.

^{*} Number Operations score is composite of Reasoning, Communication, Connections and Representations, and Problem Solving.

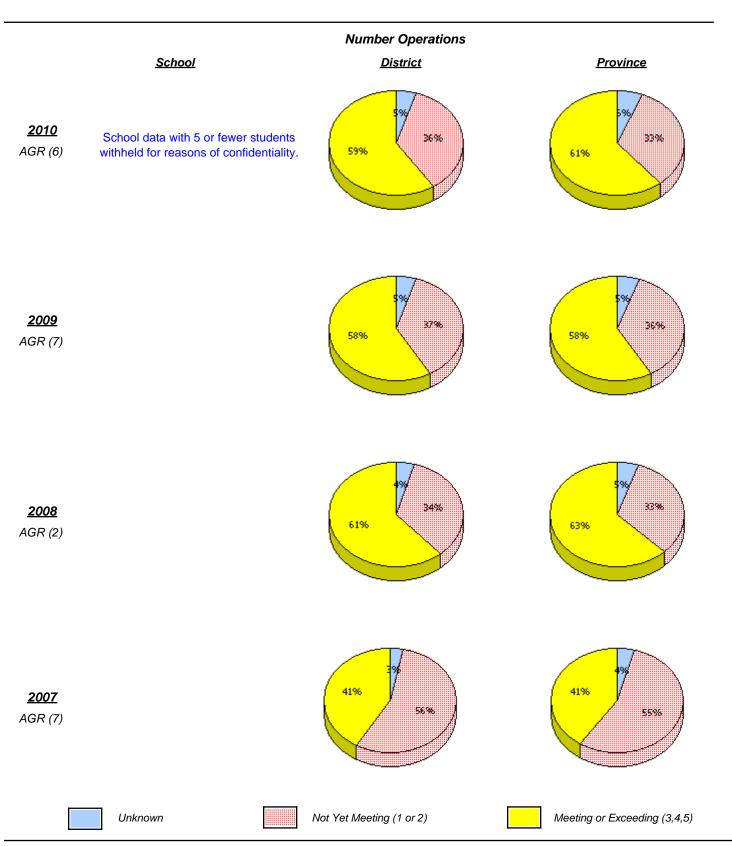


(average scores)

District 4 - Eastern

School #: 431

Southwest Arm Academy



^{*} In some cases, CRT numbers may exceed AGR numbers based on late enrolments. Pie chart is based on the number of students who wrote the CRT.

^{*} Number Operations score is composite of Reasoning, Communication, Connections and Representations, and Problem Solving.



(average scores)

District 4 - Eastern

School #: 431 Southwest Arm Academy

Number Operations Percentage of students at level 3 or above (2007 - 2010)									
School data with 5 or fewer students withheld for reasons of confidentiality.									
20	007	2008	2	2009		2010			
	School		District			Province			

^{*} In some cases, CRT numbers may exceed AGR numbers based on late enrolments. Pie chart is based on the number of students who wrote the CRT.

^{*} Number Operations score is composite of Reasoning, Communication, Connections and Representations, and Problem Solving.

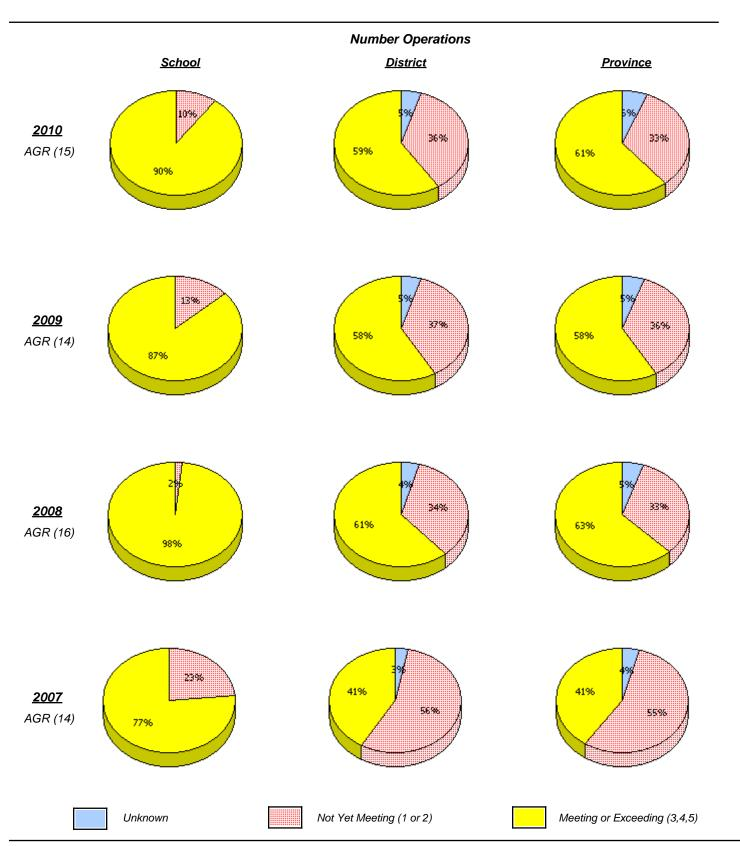


(average scores)

District 4 - Eastern

School #: 433

Tricon Elementary



^{*} In some cases, CRT numbers may exceed AGR numbers based on late enrolments. Pie chart is based on the number of students who wrote the CRT.

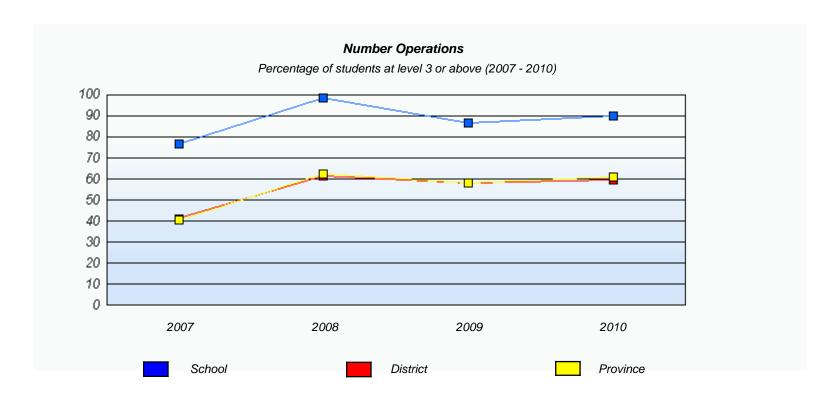
^{*} Number Operations score is composite of Reasoning, Communication, Connections and Representations, and Problem Solving.



(average scores)

District 4 - Eastern

School #: 433 Tricon Elementary



^{*} In some cases, CRT numbers may exceed AGR numbers based on late enrolments. Pie chart is based on the number of students who wrote the CRT.

^{*} Number Operations score is composite of Reasoning, Communication, Connections and Representations, and Problem Solving.

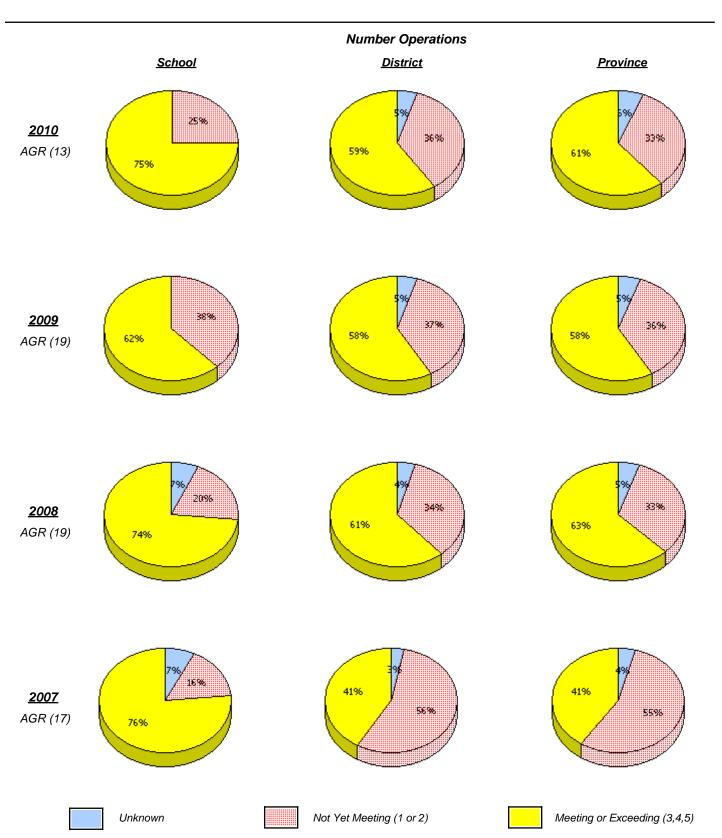


(average scores)

District 4 - Eastern

School #: 435

St. Anne's Academy



^{*} In some cases, CRT numbers may exceed AGR numbers based on late enrolments. Pie chart is based on the number of students who wrote the CRT.

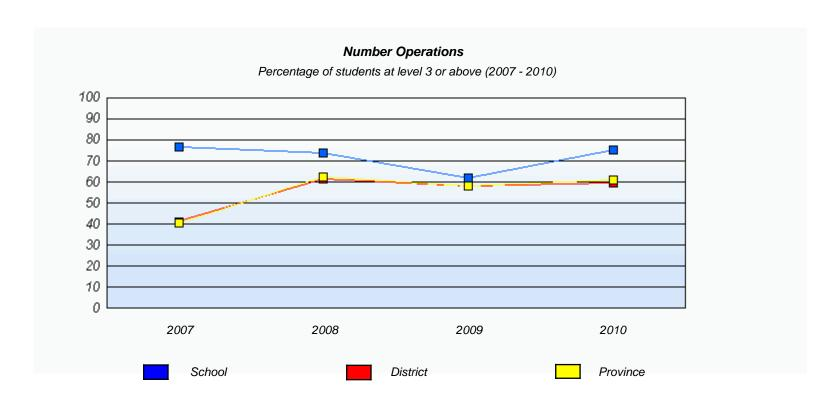
^{*} Number Operations score is composite of Reasoning, Communication, Connections and Representations, and Problem Solving.



(average scores)

District 4 - Eastern

School #: 435 St. Anne's Academy



^{*} In some cases, CRT numbers may exceed AGR numbers based on late enrolments. Pie chart is based on the number of students who wrote the CRT.

^{*} Number Operations score is composite of Reasoning, Communication, Connections and Representations, and Problem Solving.

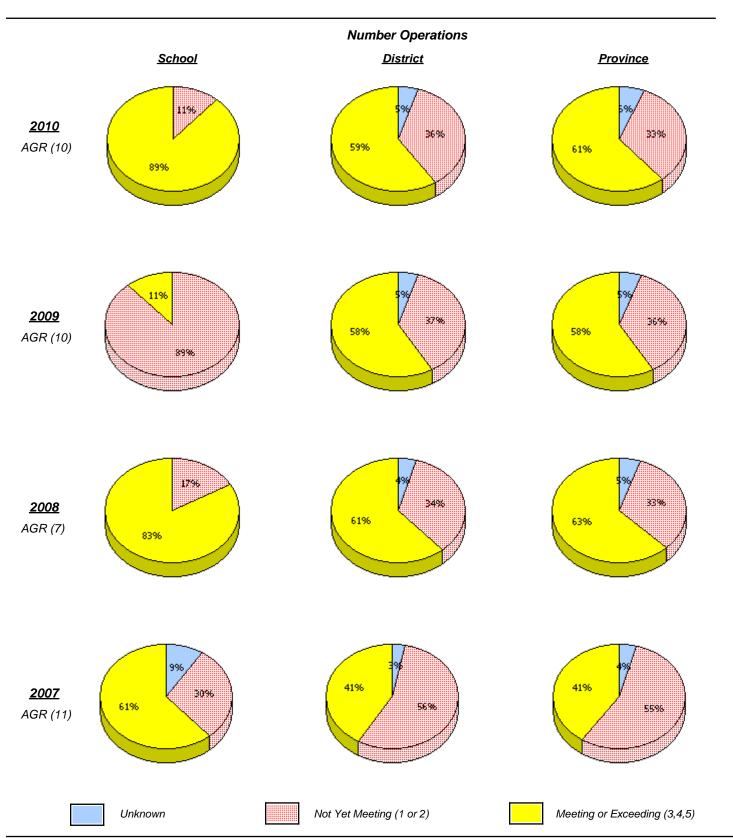


(average scores)

District 4 - Eastern

School #: 438

Epiphany Elementary



^{*} In some cases, CRT numbers may exceed AGR numbers based on late enrolments. Pie chart is based on the number of students who wrote the CRT.

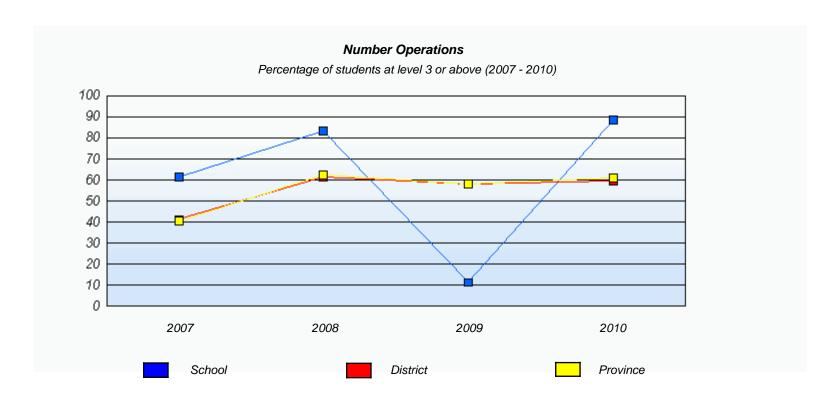
^{*} Number Operations score is composite of Reasoning, Communication, Connections and Representations, and Problem Solving.



(average scores)

District 4 - Eastern

School #: 438 Epiphany Elementary



^{*} In some cases, CRT numbers may exceed AGR numbers based on late enrolments. Pie chart is based on the number of students who wrote the CRT.

^{*} Number Operations score is composite of Reasoning, Communication, Connections and Representations, and Problem Solving.

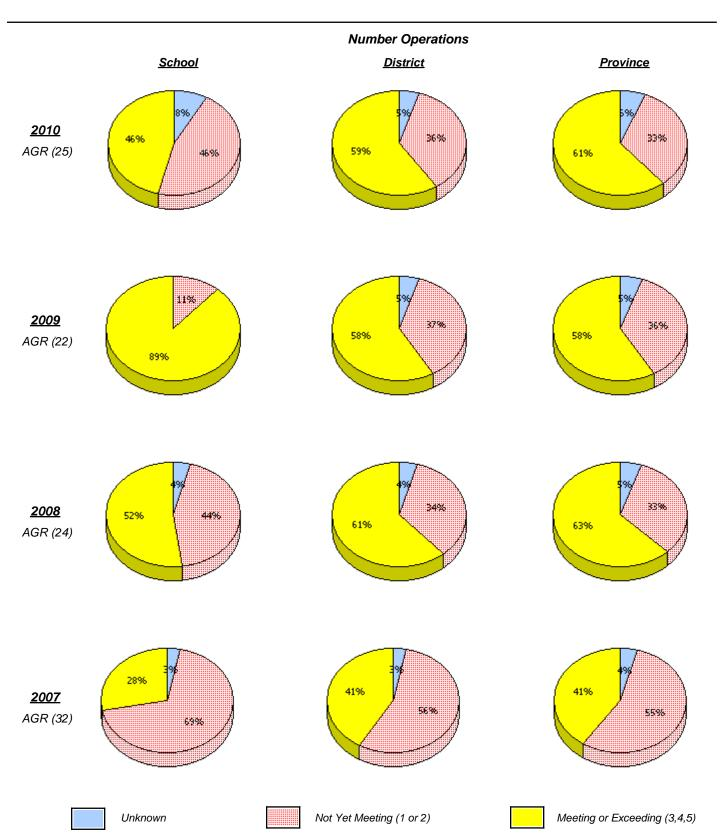


(average scores)

District 4 - Eastern

School #: 442

Persalvic Elementary



^{*} In some cases, CRT numbers may exceed AGR numbers based on late enrolments. Pie chart is based on the number of students who wrote the CRT.

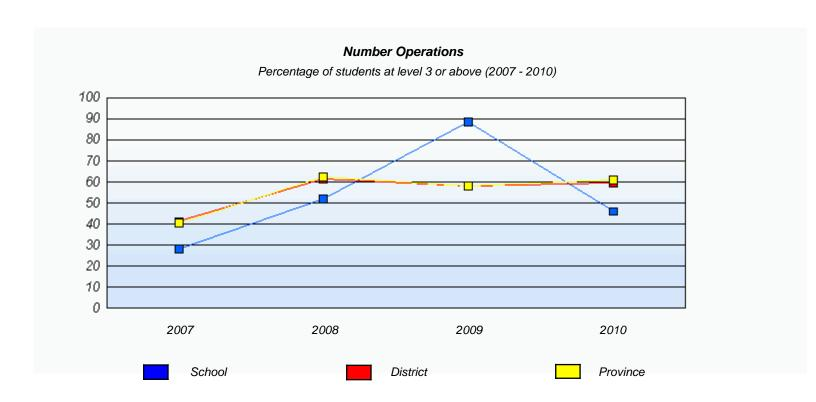
^{*} Number Operations score is composite of Reasoning, Communication, Connections and Representations, and Problem Solving.



(average scores)

District 4 - Eastern

School #: 442 Persalvic Elementary



^{*} In some cases, CRT numbers may exceed AGR numbers based on late enrolments. Pie chart is based on the number of students who wrote the CRT.

^{*} Number Operations score is composite of Reasoning, Communication, Connections and Representations, and Problem Solving.

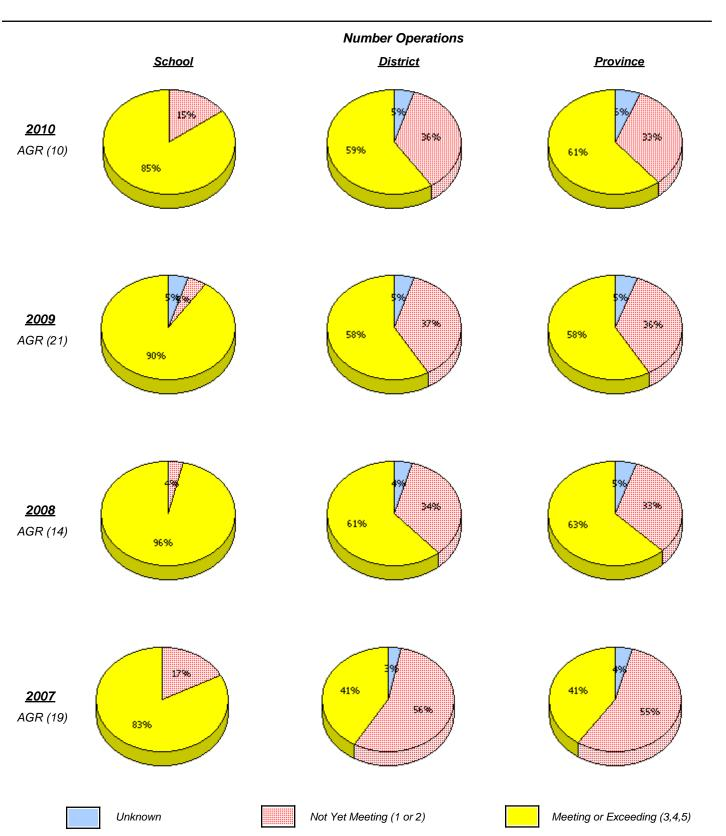


(average scores)

District 4 - Eastern

School #: 444

Cabot Academy



^{*} In some cases, CRT numbers may exceed AGR numbers based on late enrolments. Pie chart is based on the number of students who wrote the CRT.

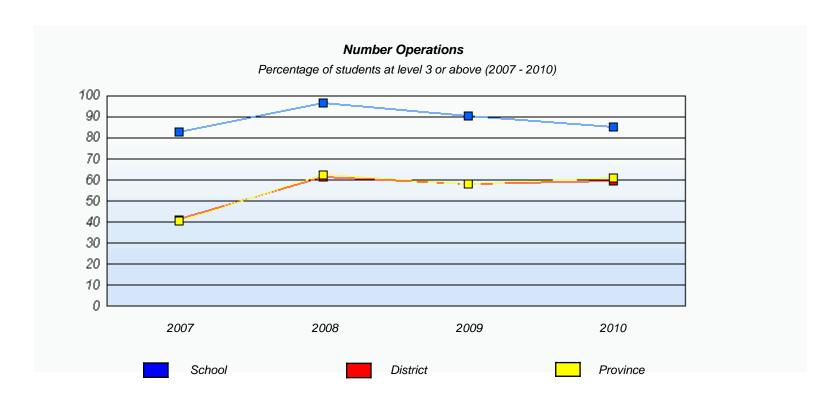
^{*} Number Operations score is composite of Reasoning, Communication, Connections and Representations, and Problem Solving.



(average scores)

District 4 - Eastern

School #: 444 Cabot Academy



^{*} In some cases, CRT numbers may exceed AGR numbers based on late enrolments. Pie chart is based on the number of students who wrote the CRT.

^{*} Number Operations score is composite of Reasoning, Communication, Connections and Representations, and Problem Solving.

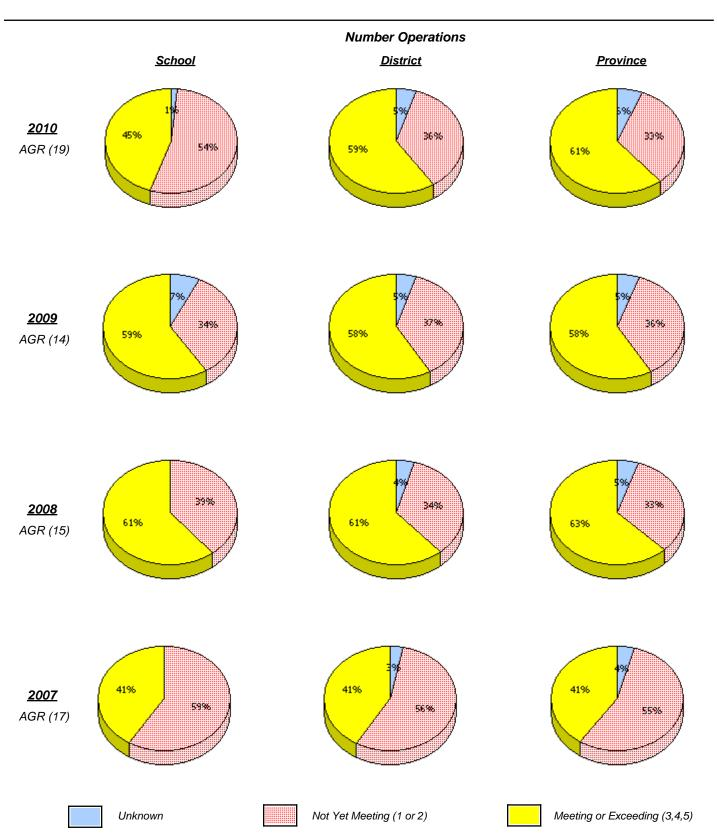


(average scores)

District 4 - Eastern



Whitbourne Elementary



^{*} In some cases, CRT numbers may exceed AGR numbers based on late enrolments. Pie chart is based on the number of students who wrote the CRT.

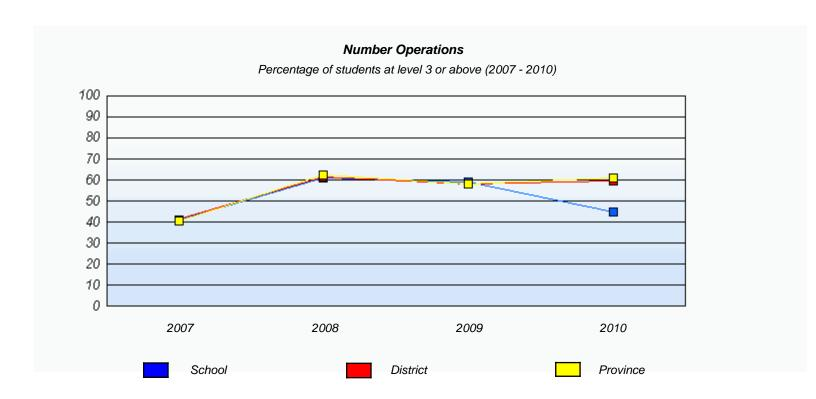
^{*} Number Operations score is composite of Reasoning, Communication, Connections and Representations, and Problem Solving.



(average scores)

District 4 - Eastern

School #: 446 Whitbourne Elementary



^{*} In some cases, CRT numbers may exceed AGR numbers based on late enrolments. Pie chart is based on the number of students who wrote the CRT.

^{*} Number Operations score is composite of Reasoning, Communication, Connections and Representations, and Problem Solving.

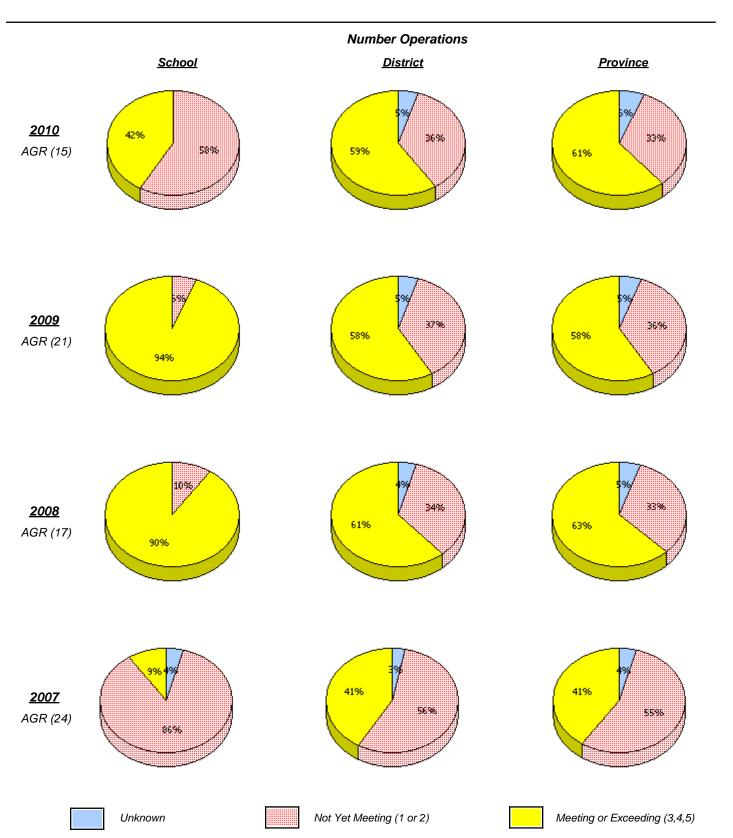


(average scores)

District 4 - Eastern

School #: 447

Baltimore School Complex



^{*} In some cases, CRT numbers may exceed AGR numbers based on late enrolments. Pie chart is based on the number of students who wrote the CRT.

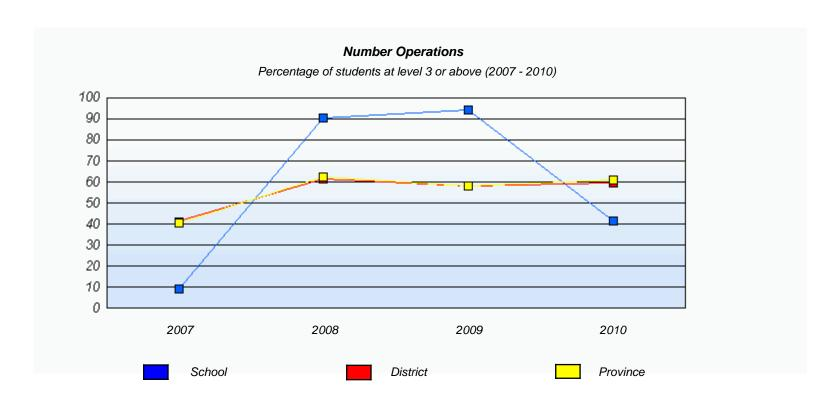
^{*} Number Operations score is composite of Reasoning, Communication, Connections and Representations, and Problem Solving.



(average scores)

District 4 - Eastern

School #: 447 Baltimore School Complex



^{*} In some cases, CRT numbers may exceed AGR numbers based on late enrolments. Pie chart is based on the number of students who wrote the CRT.

^{*} Number Operations score is composite of Reasoning, Communication, Connections and Representations, and Problem Solving.

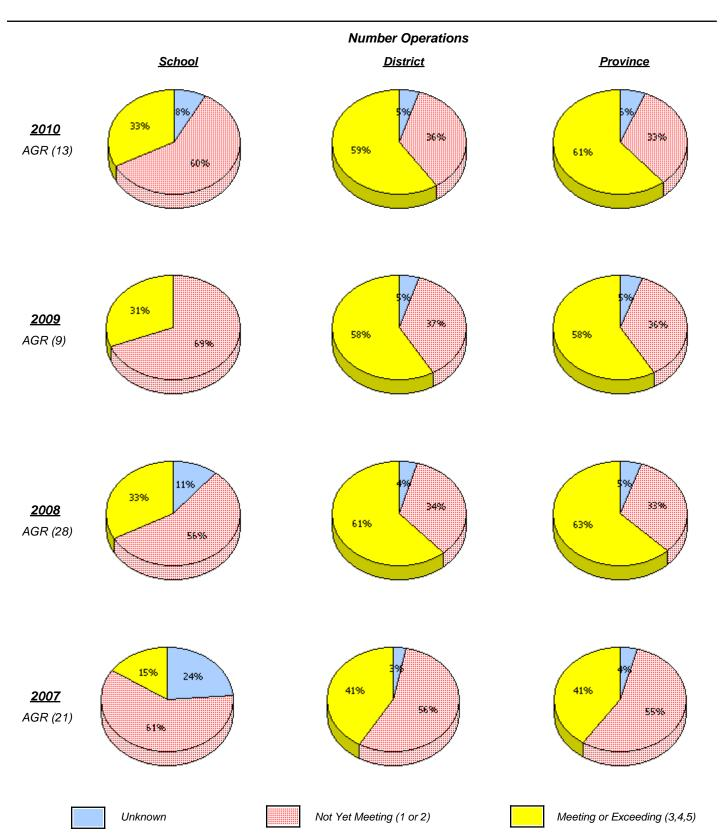


(average scores)

District 4 - Eastern



Macpherson Elementary



^{*} In some cases, CRT numbers may exceed AGR numbers based on late enrolments. Pie chart is based on the number of students who wrote the CRT.

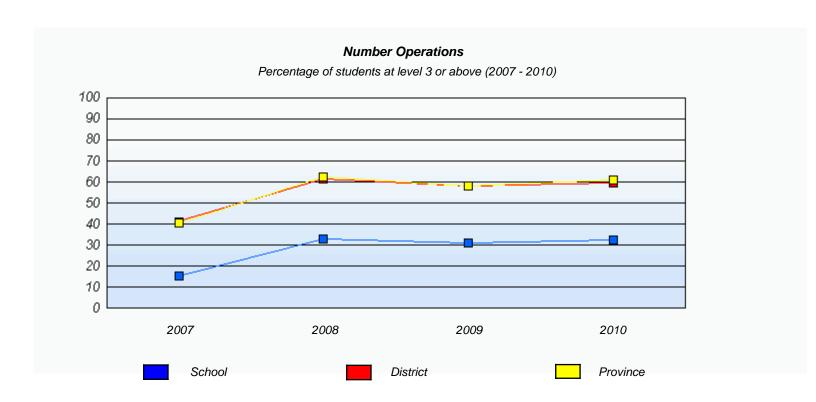
^{*} Number Operations score is composite of Reasoning, Communication, Connections and Representations, and Problem Solving.



(average scores)

District 4 - Eastern

School #: 466 Macpherson Elementary



^{*} In some cases, CRT numbers may exceed AGR numbers based on late enrolments. Pie chart is based on the number of students who wrote the CRT.

^{*} Number Operations score is composite of Reasoning, Communication, Connections and Representations, and Problem Solving.

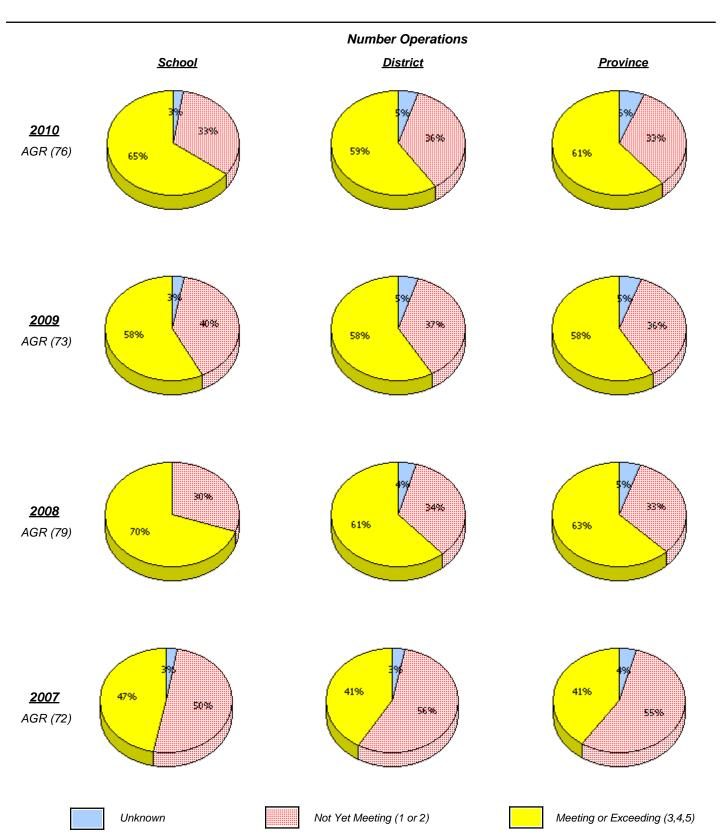


(average scores)

District 4 - Eastern

School #: 468

Hazelwood Elementary



^{*} In some cases, CRT numbers may exceed AGR numbers based on late enrolments. Pie chart is based on the number of students who wrote the CRT.

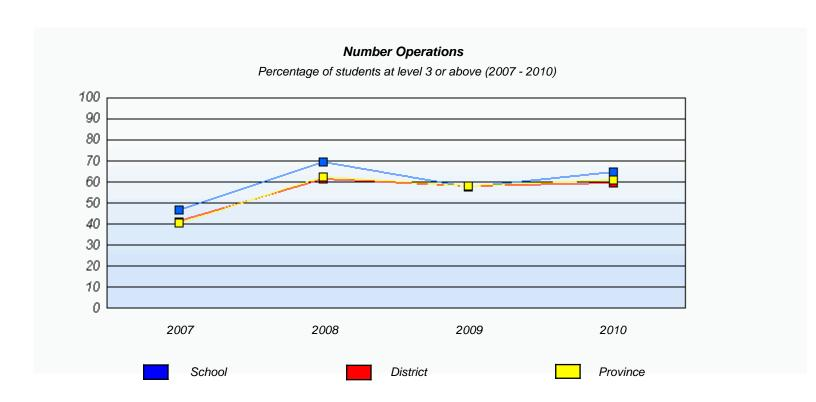
^{*} Number Operations score is composite of Reasoning, Communication, Connections and Representations, and Problem Solving.



(average scores)

District 4 - Eastern

School #: 468 Hazelwood Elementary



^{*} In some cases, CRT numbers may exceed AGR numbers based on late enrolments. Pie chart is based on the number of students who wrote the CRT.

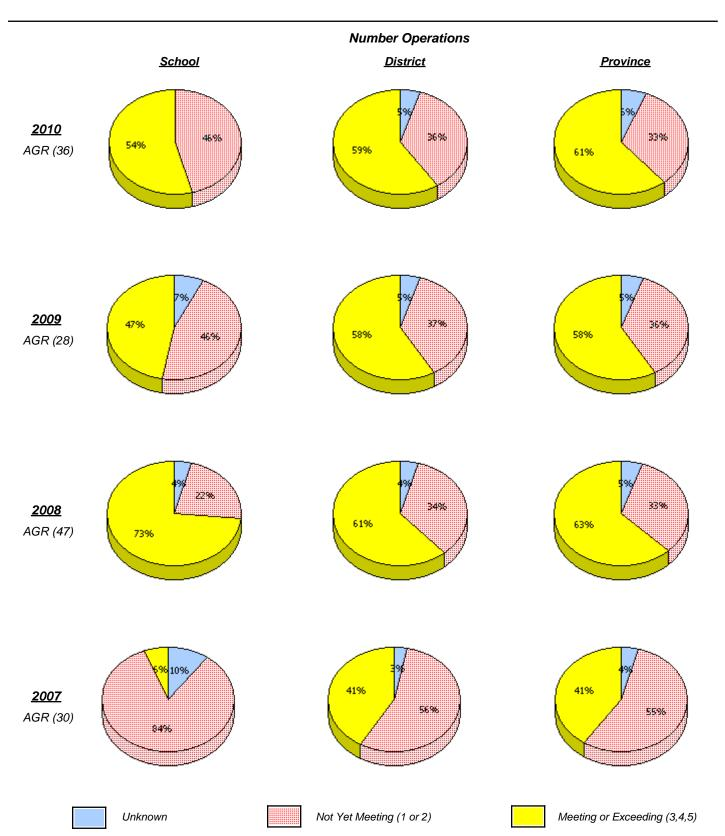
^{*} Number Operations score is composite of Reasoning, Communication, Connections and Representations, and Problem Solving.



(average scores)

District 4 - Eastern

School #: 473 Cape St. Francis Elementary



^{*} In some cases, CRT numbers may exceed AGR numbers based on late enrolments. Pie chart is based on the number of students who wrote the CRT.

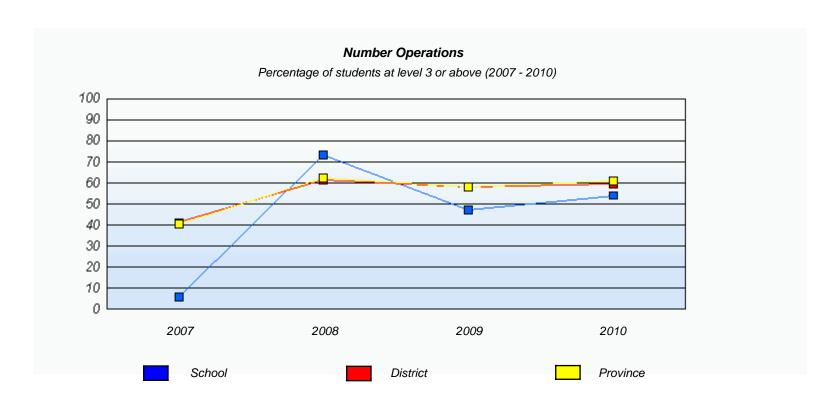
^{*} Number Operations score is composite of Reasoning, Communication, Connections and Representations, and Problem Solving.



(average scores)

District 4 - Eastern

School #: 473 Cape St. Francis Elementary



^{*} In some cases, CRT numbers may exceed AGR numbers based on late enrolments. Pie chart is based on the number of students who wrote the CRT.

^{*} Number Operations score is composite of Reasoning, Communication, Connections and Representations, and Problem Solving.

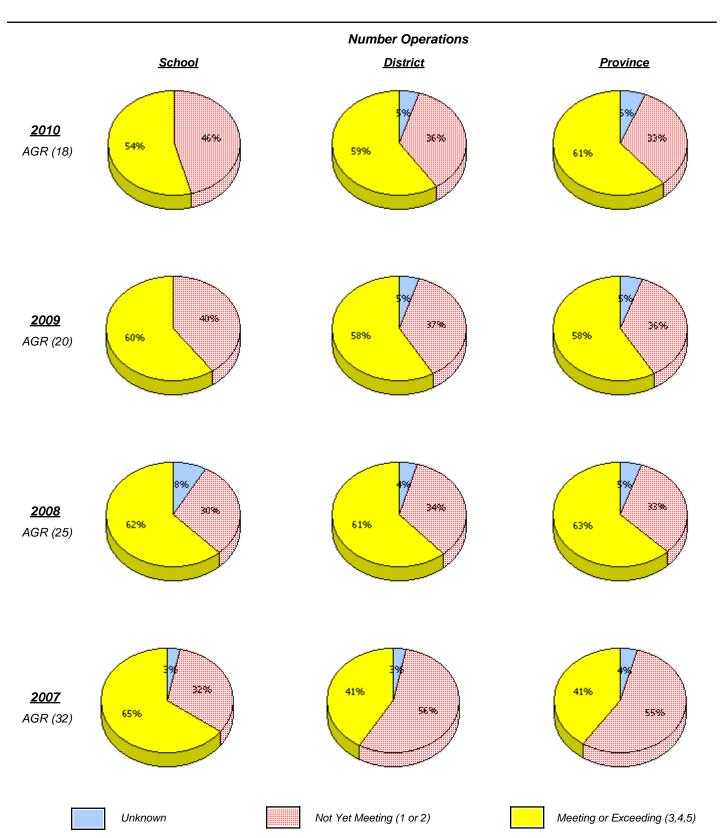


(average scores)

District 4 - Eastern

School #: 924

Tricentia Academy



^{*} In some cases, CRT numbers may exceed AGR numbers based on late enrolments. Pie chart is based on the number of students who wrote the CRT.

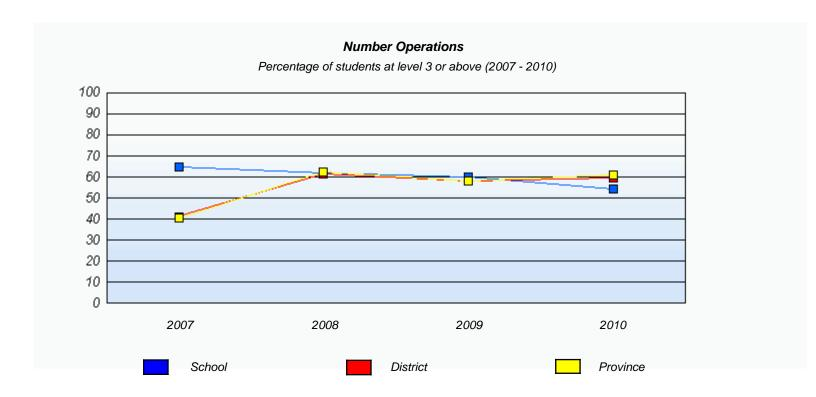
^{*} Number Operations score is composite of Reasoning, Communication, Connections and Representations, and Problem Solving.



(average scores)

District 4 - Eastern

School #: 924 Tricentia Academy



^{*} In some cases, CRT numbers may exceed AGR numbers based on late enrolments. Pie chart is based on the number of students who wrote the CRT.

^{*} Number Operations score is composite of Reasoning, Communication, Connections and Representations, and Problem Solving.