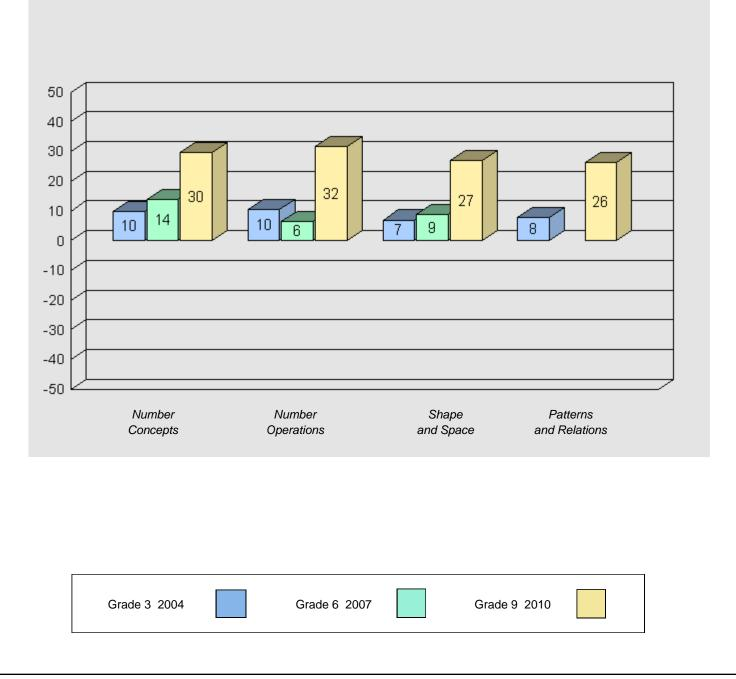


#375 - Lakecrest -St. John's Independent School, St. John's

Grades: K-9

Total Grade 9 (2010) students: 7

Longitudinal Cohort of students Difference from Provincial Mean 2004 - 2007 - 2010



Source: Division of Evaluation and Research, Department of Education

Note: Items of Patterns and Relations are NOT Available for Grade 6 in 2007.

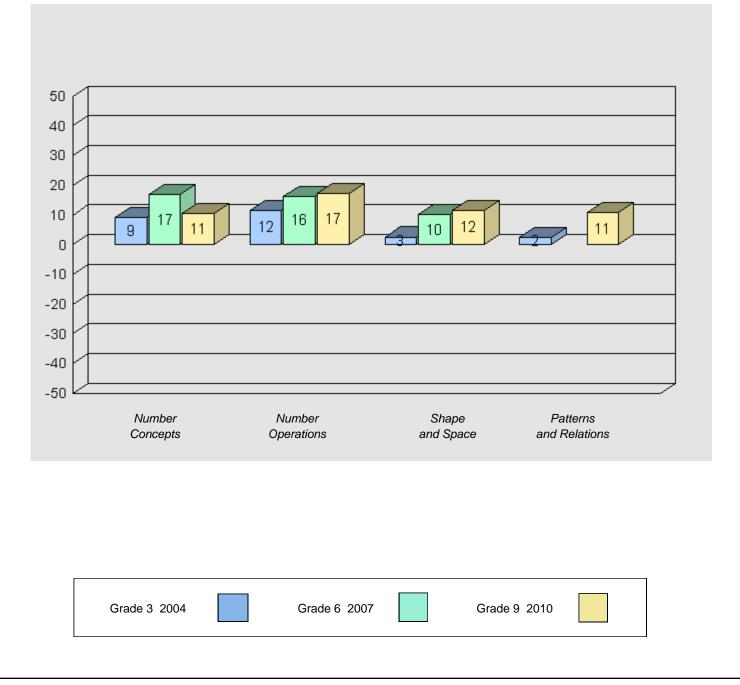


#450 - St. Bonaventure's College, St. John's

Grades: K-12

Total Grade 9 (2010) students: 27

Longitudinal Cohort of students Difference from Provincial Mean 2004 - 2007 - 2010



Source: Division of Evaluation and Research, Department of Education

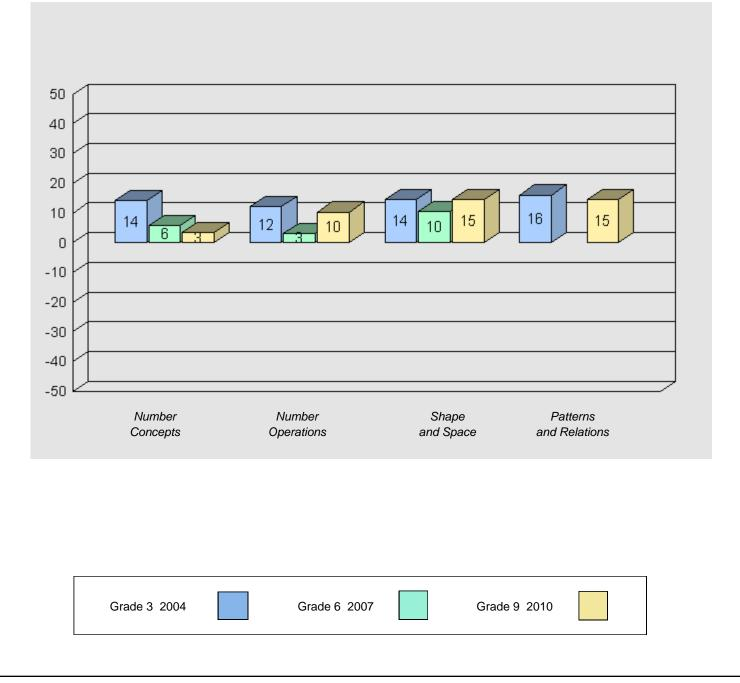
Note: Items of Patterns and Relations are NOT Available for Grade 6 in 2007.



#453 - Eric G. Lambert All-Grade, Churchill Falls

Total Grade 9 (2010) students: 16

Longitudinal Cohort of students Difference from Provincial Mean 2004 - 2007 - 2010



Source: Division of Evaluation and Research, Department of Education

Note: Items of Patterns and Relations are NOT Available for Grade 6 in 2007.

Grades: K-12



District 804 - Native Federal

#376 - Se't Anneway Kegnamogwom, Conne River

Grades: K-12

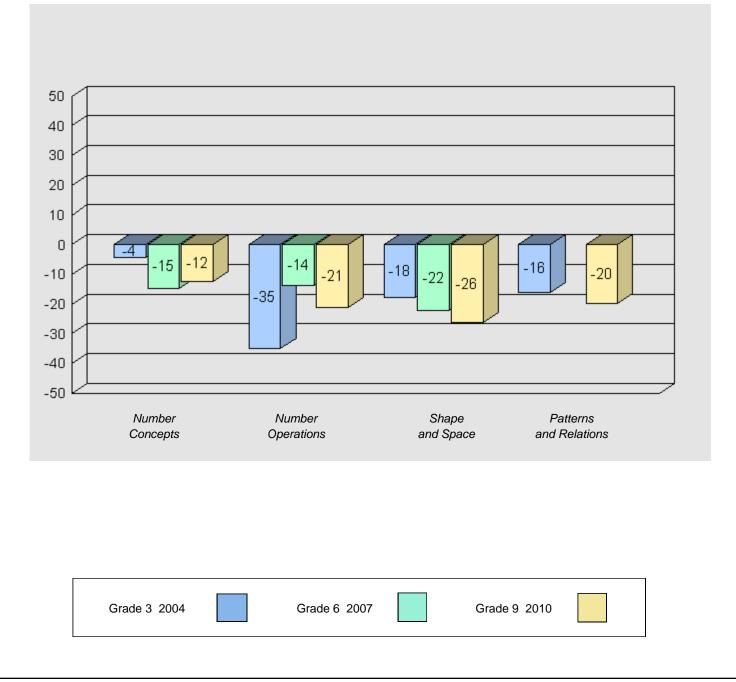
Total Grade 9 (2010) students: 15

Longitudinal Cohort of students Difference from Provincial Mean 2004 - 2007 - 2010

CRT School Results

Mathematics

2010



Source: Division of Evaluation and Research, Department of Education

Note: Items of Patterns and Relations are NOT Available for Grade 6 in 2007.