

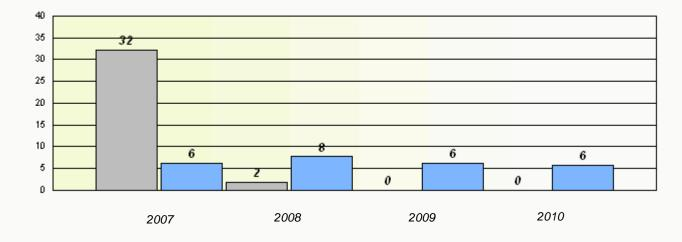
### District 3 - Nova Central

School #: 133 Memorial Academy

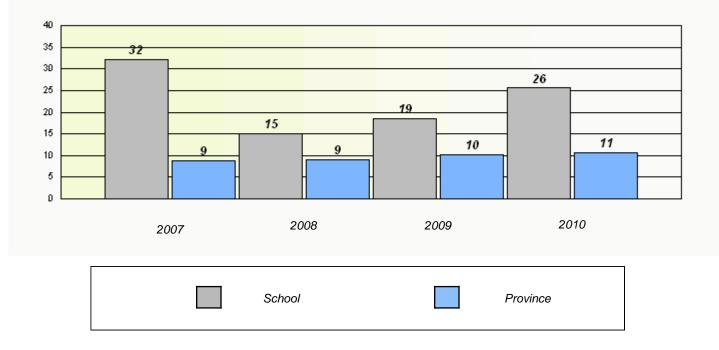
Total Grade 3(2010) students: 44

**Exemption Rates** 

**Demand Writing** 



Reading



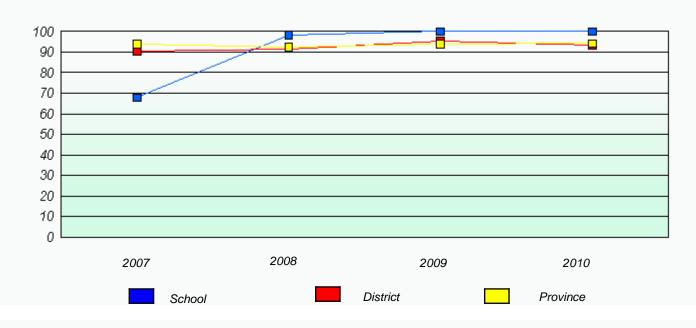


## District 3 - Nova Central

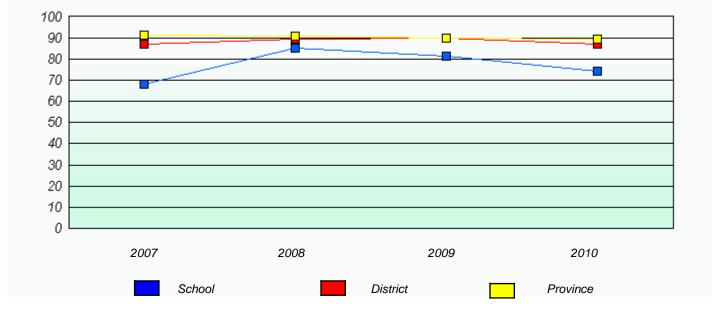
School #: 133 Memorial Academy

Participation Rates

Demand Writing



Reading





## District 3 - Nova Central

School #: 138 Victoria Academy

 Exemption Rates

 Demand Writing

 School data with 5 or fewer students withheld for reasons of confidentiality.

 2007
 2008
 2009
 2010

School data with 5 or fewer students withheld for reasons of confidentiality. 2007 2008 2009 2010



School #: 138 Victoria Academy





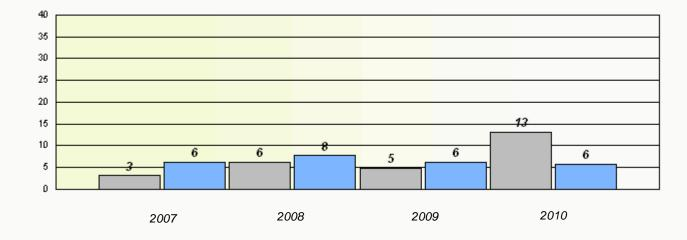
## District 3 - Nova Central

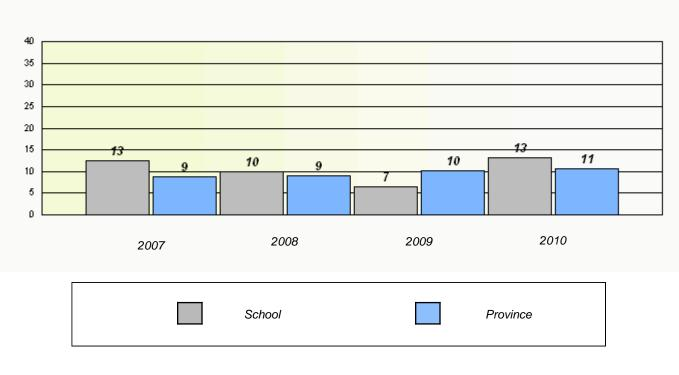
School #: 142 Woodland Primary

Total Grade 3(2010) students: 66

**Exemption Rates** 

**Demand Writing** 





Reading

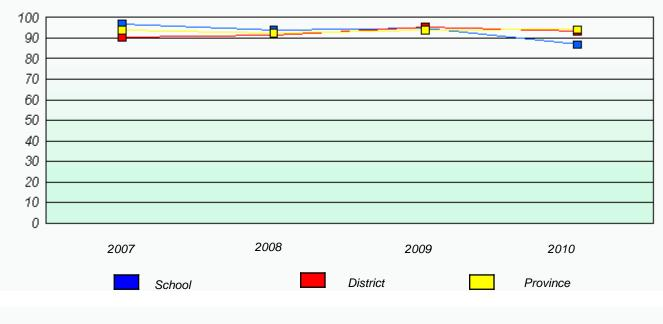


### District 3 - Nova Central

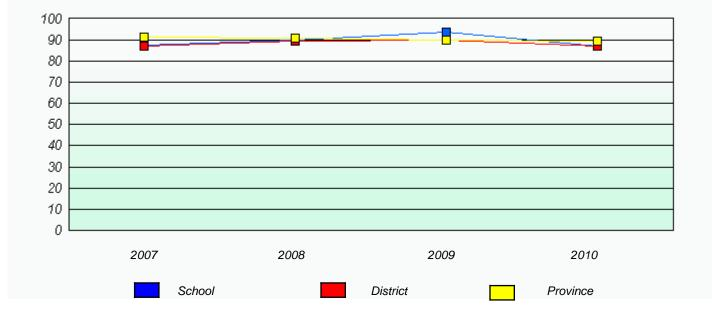
School #: 142 Woodland Primary

Participation Rates

**Demand Writing** 



Reading





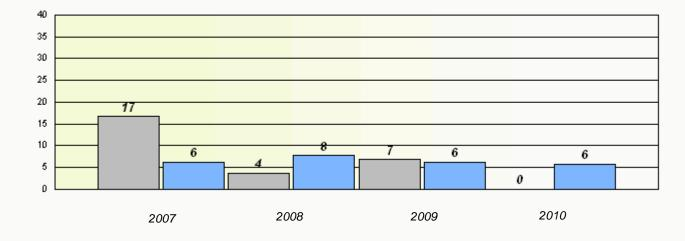
#### District 3 - Nova Central

School #: 144 Sprucewood Academy

Total Grade 3(2010) students: 36

**Exemption Rates** 

**Demand Writing** 



40 35 30 25 18 20 13 15 11 11 11 10 10 5 ٥ 2010 2008 2009 2007 School Province

Reading



### District 3 - Nova Central

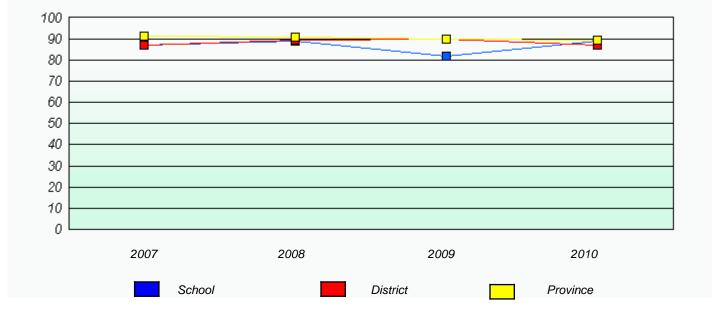
School #: 144 Sprucewood Academy

Participation Rates

**Demand Writing** 



Reading





### District 3 - Nova Central

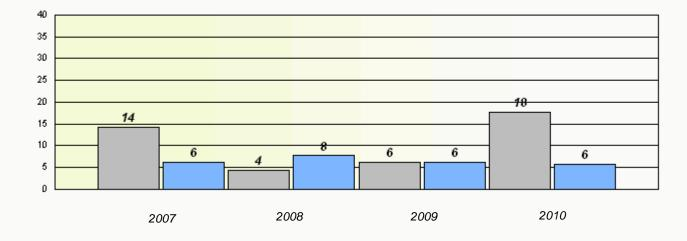
School #: 150 St. Joseph's Elementary

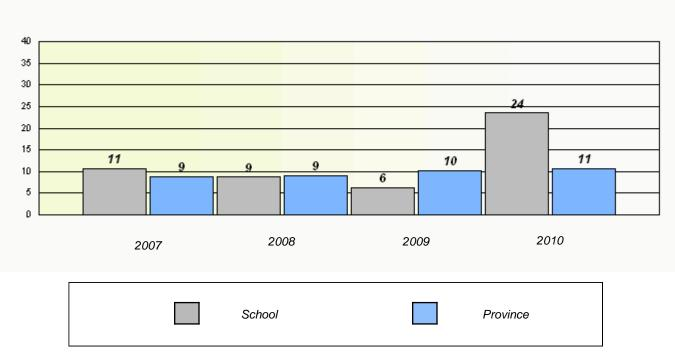
14

Total Grade 3(2010) students:

**Exemption Rates** 

**Demand Writing** 





Reading

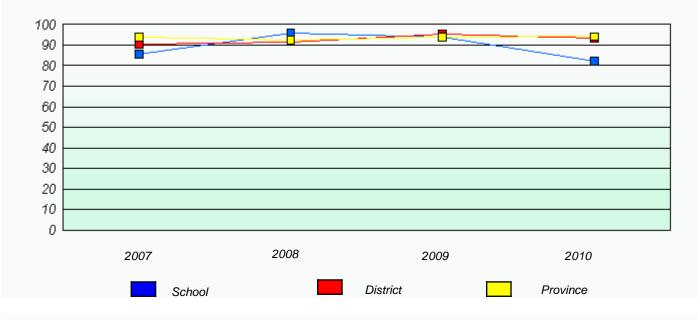


#### District 3 - Nova Central

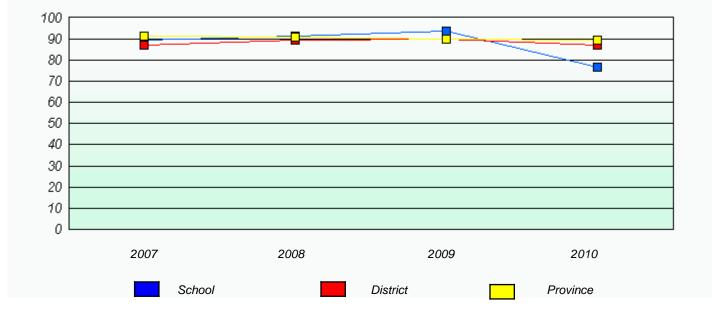
School #: 150 St. Joseph's Elementary

Participation Rates


Demand Writing



Reading







School #: 151 John Watkins Academy



 2007
 2008
 2009
 2010

 School
 Province



School #: 151 John Watkins Academy





## District 3 - Nova Central

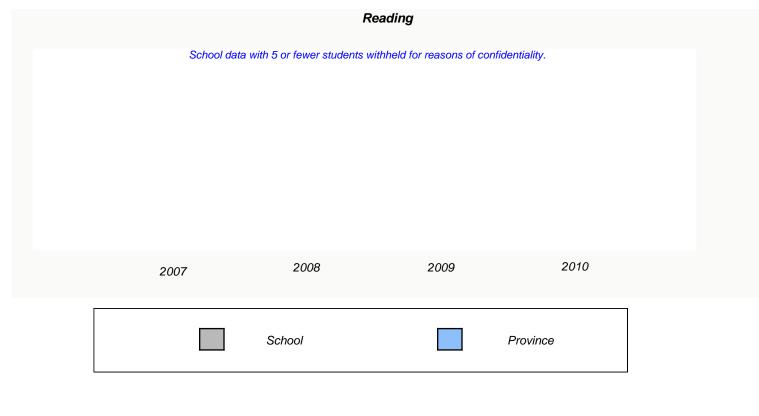
School #: 152 Valmont Academy

 Exemption Rates

 Demand Writing

 School data with 5 or fewer students withheld for reasons of confidentiality.

 2007
 2008
 2009
 2010





School #: 152 Valmont Academy





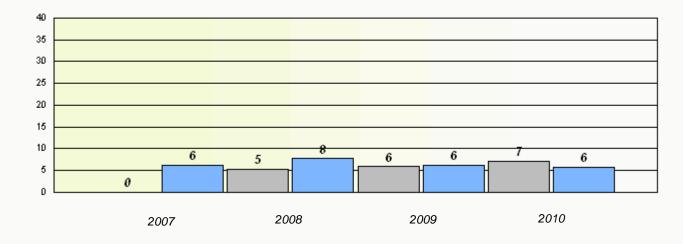
#### District 3 - Nova Central

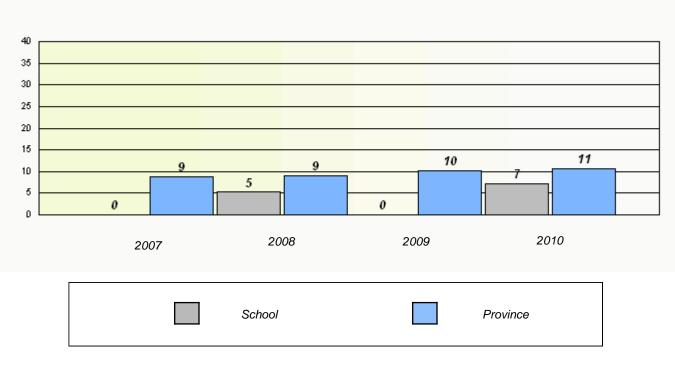
School #: 154 Hillside Elementary

Total Grade 3(2010) students: 13

**Exemption Rates** 

**Demand Writing** 





\* Reading score is composite of Information and Poetry.

Reading

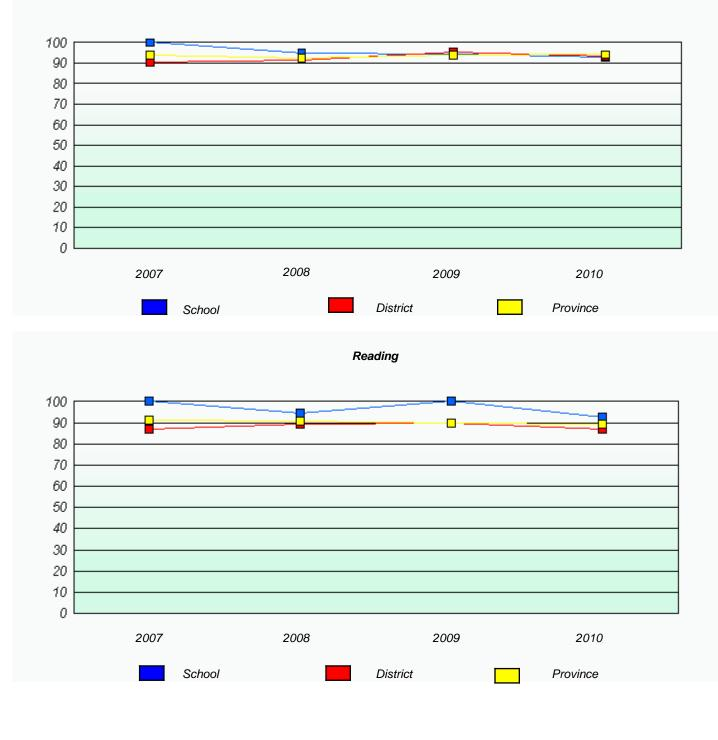


#### District 3 - Nova Central

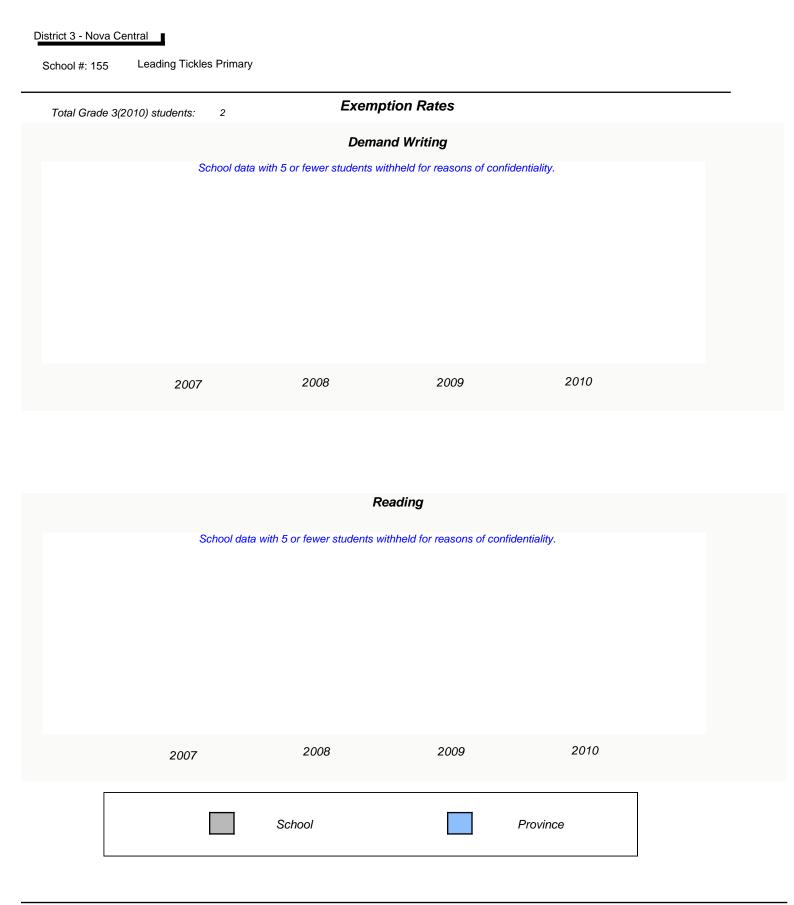
School #: 154 Hillside Elementary

Participation Rates

**Demand Writing** 

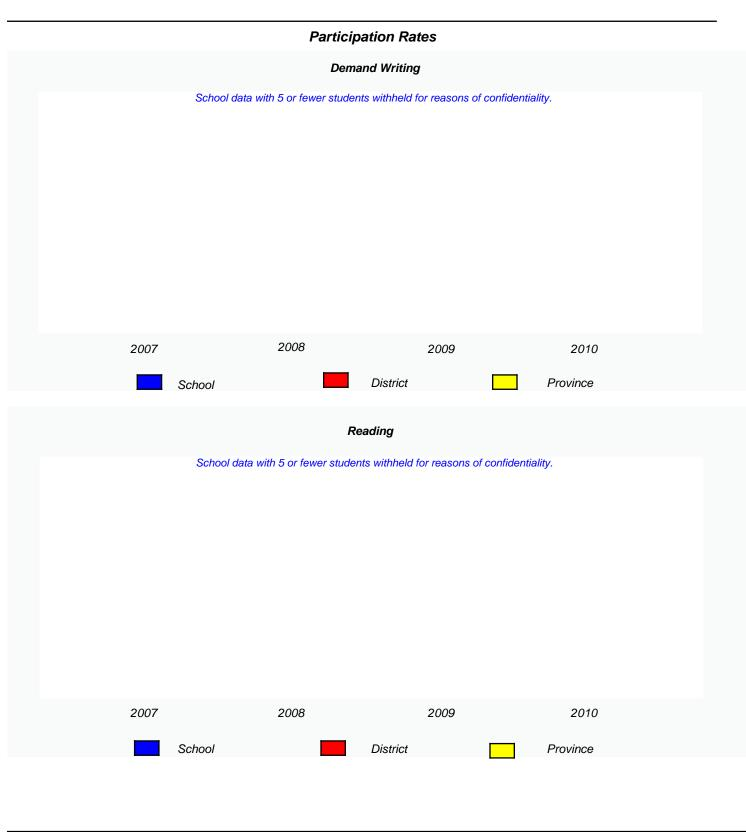








School #: 155 Leading Tickles Primary





## District 3 - Nova Central

School #: 157 St. Peter's AG

 Exemption Rates

 Demand Writing

 School data with 5 or fewer students withheld for reasons of confidentiality.

 2007
 208
 209
 201

 Reading

 School data with 5 or fewer students withheld for reasons of confidentiality.

 2007
 2008
 2009
 2010

 2007
 2008
 2009
 2010



School #: 157 St. Peter's AG

	F	Participation Rates		
		Demand Writing		
	School data with 5 or few	ver students withheld for reason	s of confidentiality.	
2007	2008	2009	2010	
	School	District	Province	
		Reading		
	School data with 5 or few	ver students withheld for reason	s of confidentiality	
2007	2008	2009	2010	
	School	District	Province	



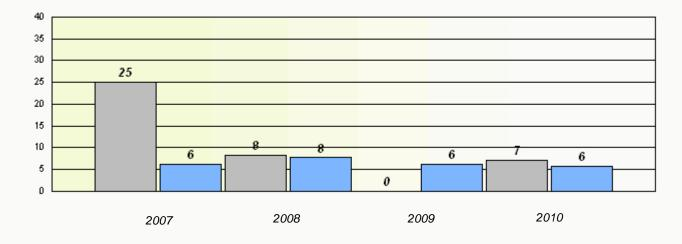
#### District 3 - Nova Central

School #: 158 MSB Regional Academy

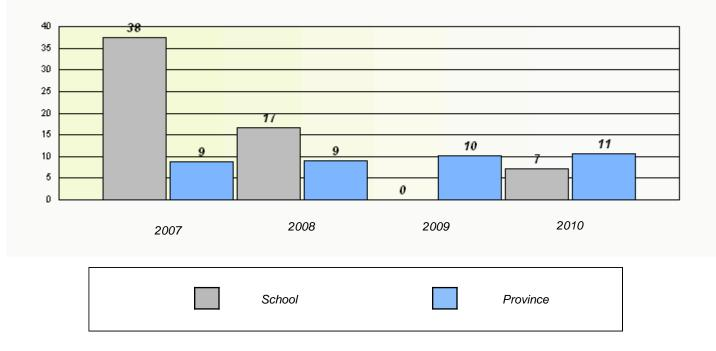
Total Grade 3(2010) students: 13

**Exemption Rates** 

**Demand Writing** 



Reading



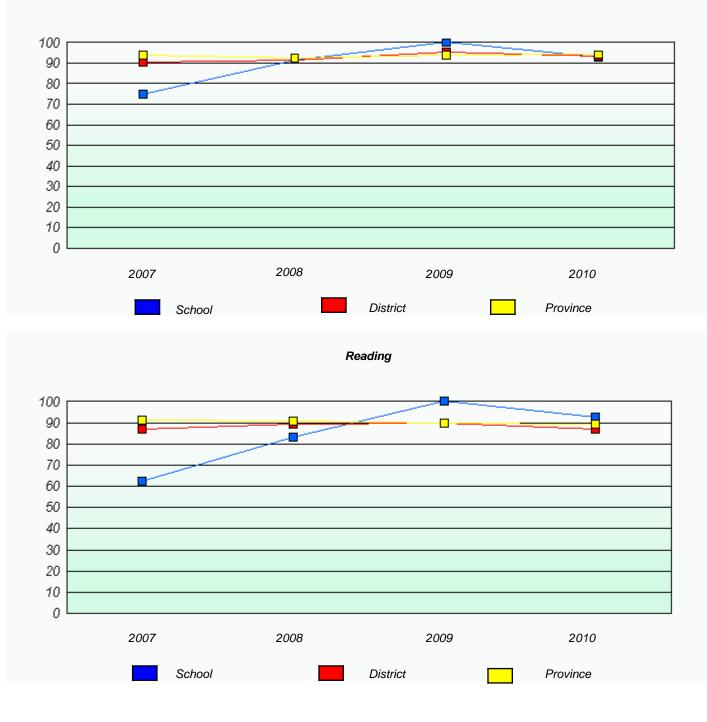


#### District 3 - Nova Central

School #: 158 MSB Regional Academy

Participation Rates

**Demand Writing** 





## District 3 - Nova Central

School #: 160 Bayview Primary

Total Grade 3(2010) students:

**Exemption Rates** 

**Demand Writing** 

School data with 5 or fewer students withheld for reasons of confidentiality.

2007

1

2008

2009

2010

 Reading

 School data with 5 or fewer students withheld for reasons of confidentiality.

 2007
 2008
 2009
 2010

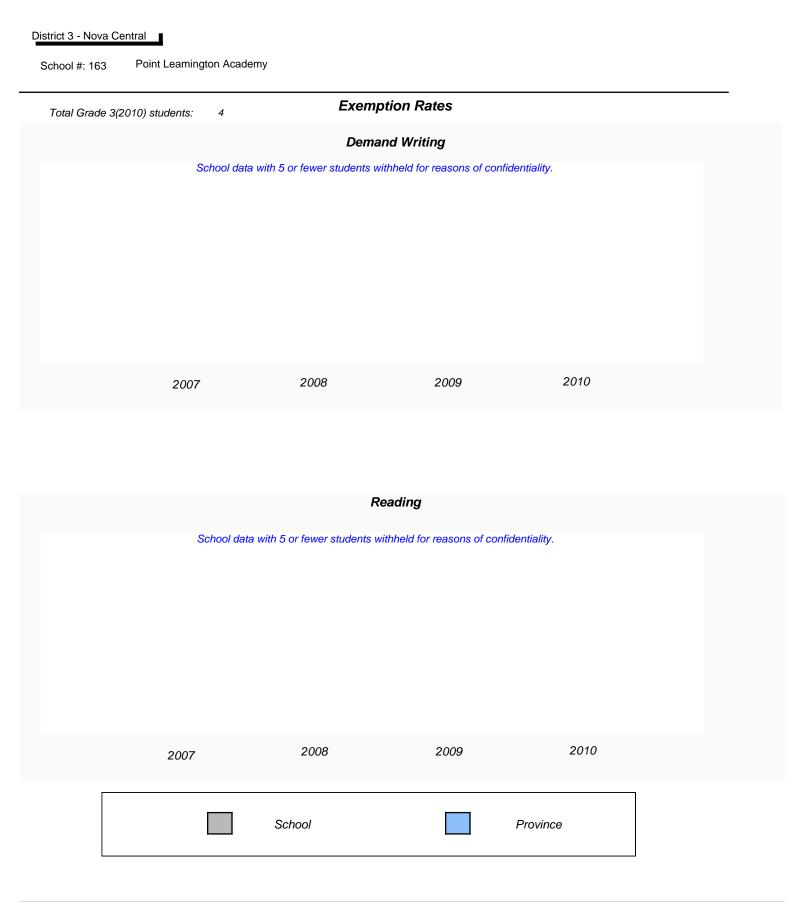
 School
 School
 Province



School #: 160 Bayview Primary

		Particip	ation Rat	es			
		Dema	and Writing				
	School data with	h 5 or fewer studen	ts withheld fo	or reasons of	confidentia	lity.	
2007		2008		2009		2010	
	School		District			Province	
		Re	eading				
	School data wit	h 5 or fewer studen	nts withheld f	or reasons of	confidentia	lity.	
2007		2008		2009		2010	
	School		District			Province	







School #: 163 Point Learnington Academy





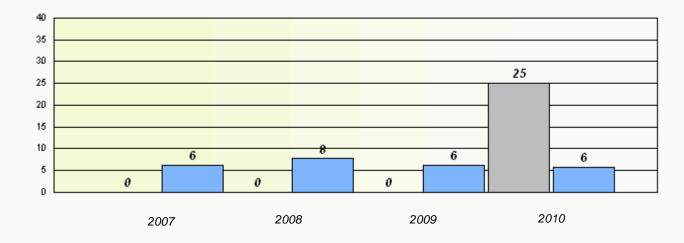
#### District 3 - Nova Central

School #: 167 Green Bay South Academy

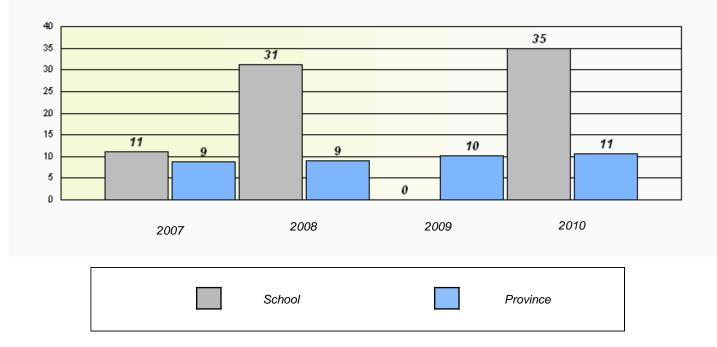
Total Grade 3(2010) students: 15

**Exemption Rates** 

**Demand Writing** 



# Reading



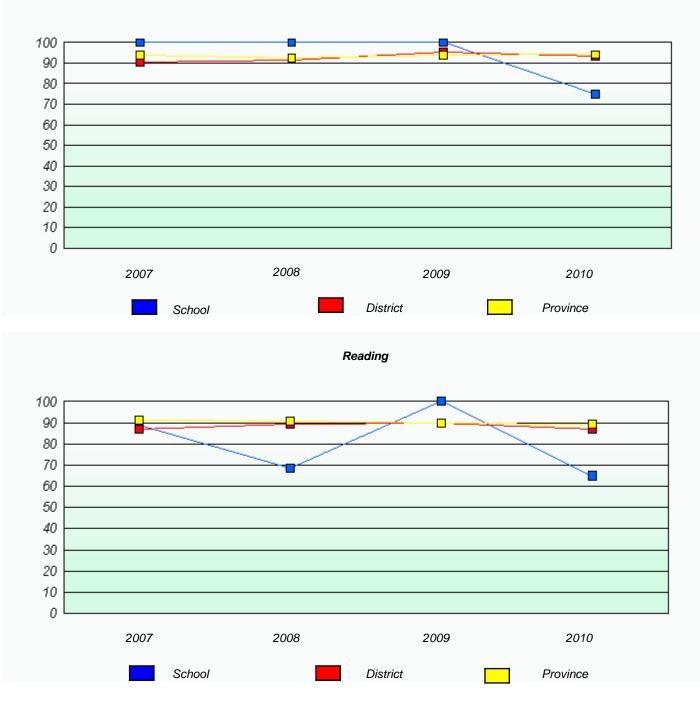


#### District 3 - Nova Central

School #: 167 Green Bay South Academy

Participation Rates

Demand Writing





#### District 3 - Nova Central

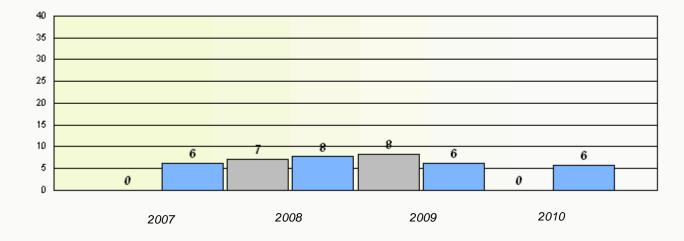
School #: 172 Brian Peckford Primary

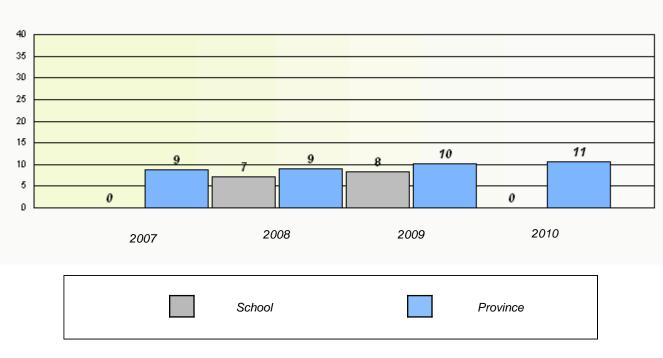
12

Total Grade 3(2010) students:

**Exemption Rates** 

**Demand Writing** 





Reading

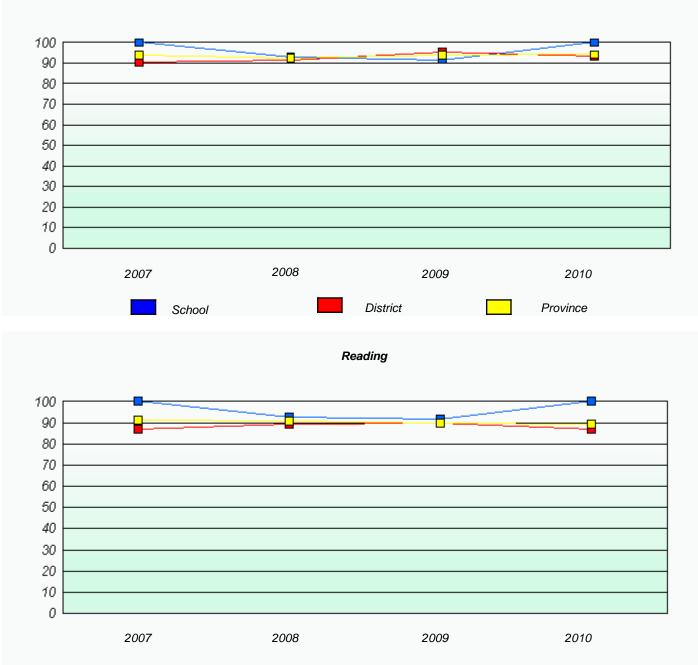


#### District 3 - Nova Central

School #: 172 Brian Peckford Primary

Participation Rates

**Demand Writing** 



District

\* Reading score is composite of Information and Poetry.

School

Province



#### Primary English Language Arts 4 Year Provincial Assessment, June 2010

# St. Peter's Academy School #: 174 **Exemption Rates** Total Grade 3(2010) students: 3 **Demand Writing** School data with 5 or fewer students withheld for reasons of confidentiality. 2010 2007 2008 2009 Reading School data with 5 or fewer students withheld for reasons of confidentiality. 2010 2008 2009 2007 School Province



School #: 174 St. Peter's Academy

		Participation Ra	tes	
		Demand Writing	,	
	School data with 5 or	fewer students withheld f	or reasons of confident	iality.
2007	200	8	2009	2010
	School	District		Province
		Reading		
	School data with 5 or	fewer students withheld i	or reasons of confident	iality.
2007	200	8	2009	2010
	School	District		Province



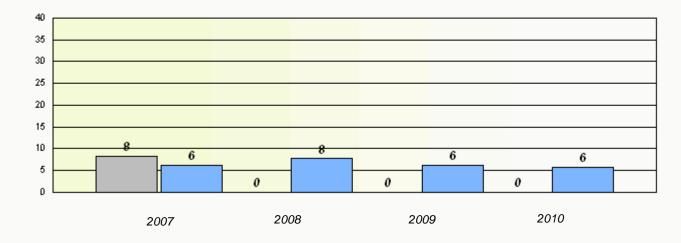
#### District 3 - Nova Central

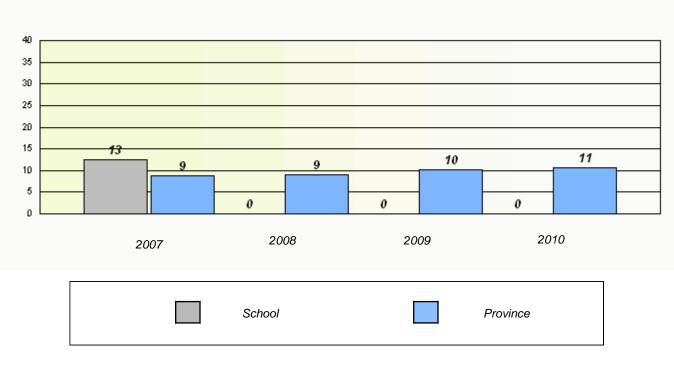
School #: 177 Greenwood Academy

Total Grade 3(2010) students: 20

**Exemption Rates** 

**Demand Writing** 





\* Reading score is composite of Information and Poetry.

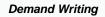
Reading

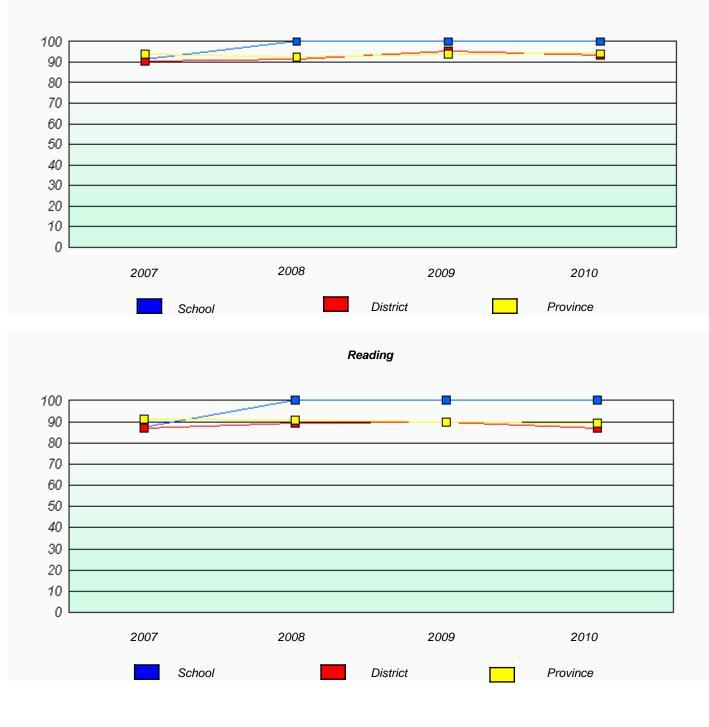


#### District 3 - Nova Central

School #: 177 Greenwood Academy

Participation Rates







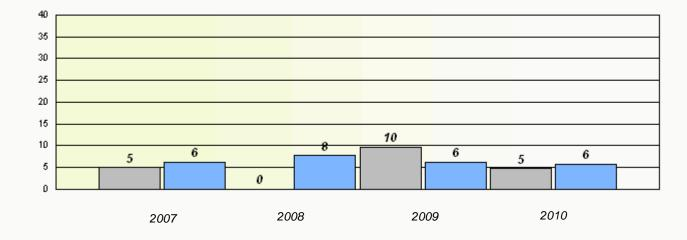
#### District 3 - Nova Central

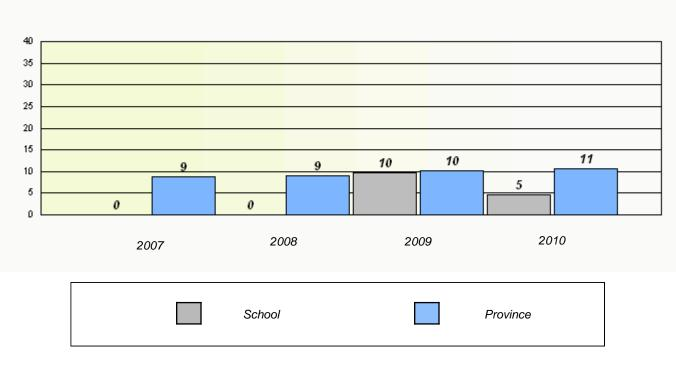
School #: 178 Phoenix Academy

Total Grade 3(2010) students: 20

**Exemption Rates** 

**Demand Writing** 





Reading

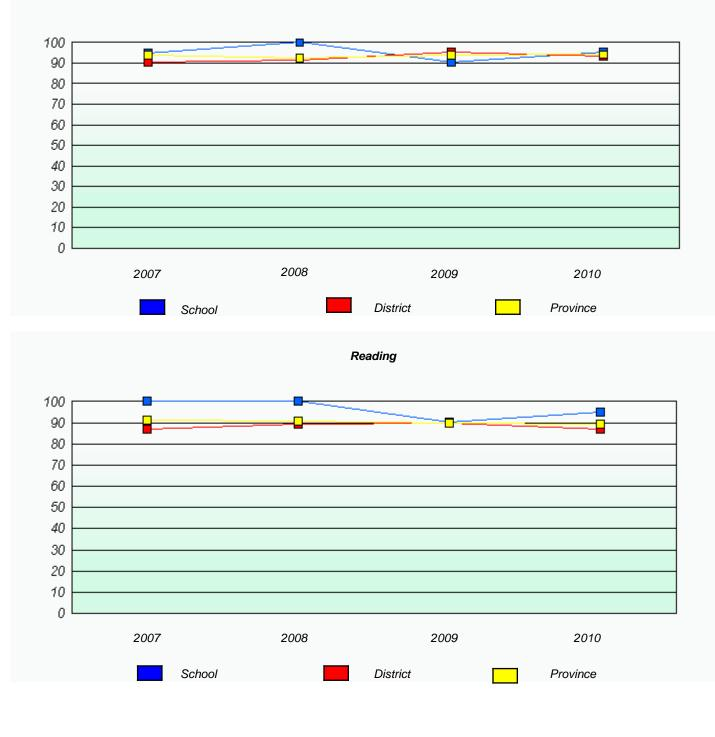


#### District 3 - Nova Central

School #: 178 Phoenix Academy

Participation Rates

Demand Writing





## District 3 - Nova Central

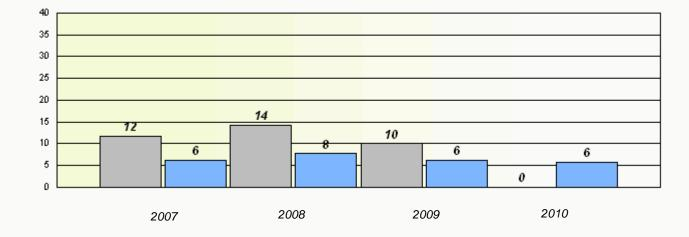
School #: 179 Centreville Academy

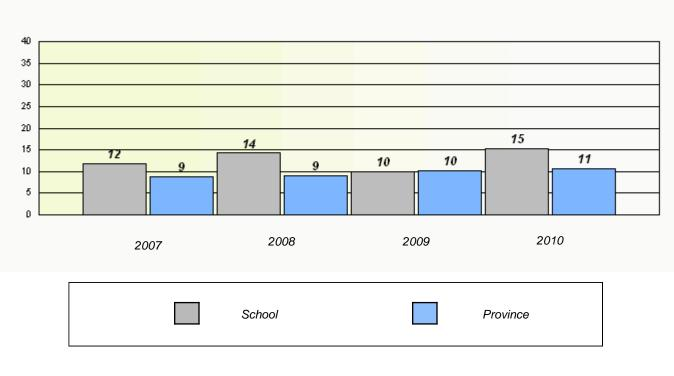
Total Grade 3(2010) students:

13

**Exemption Rates** 

**Demand Writing** 





Reading

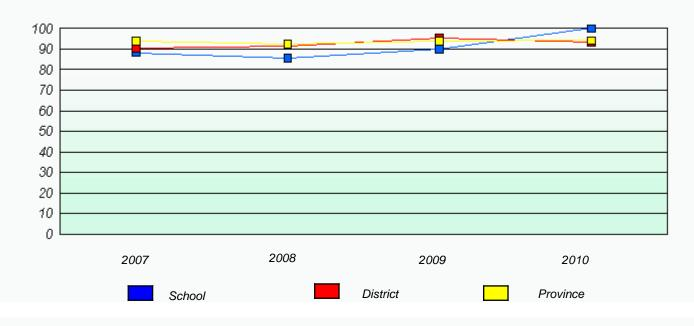


## District 3 - Nova Central

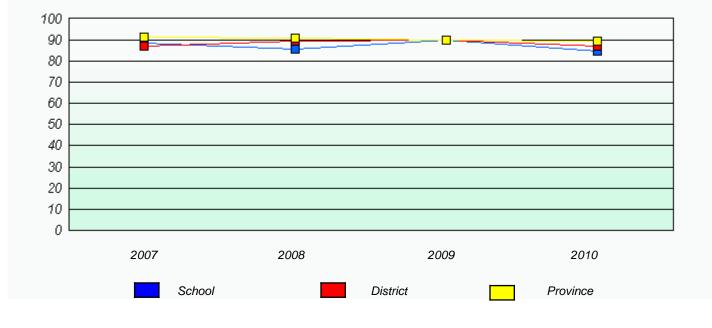
School #: 179 Centreville Academy

Participation Rates

**Demand Writing** 



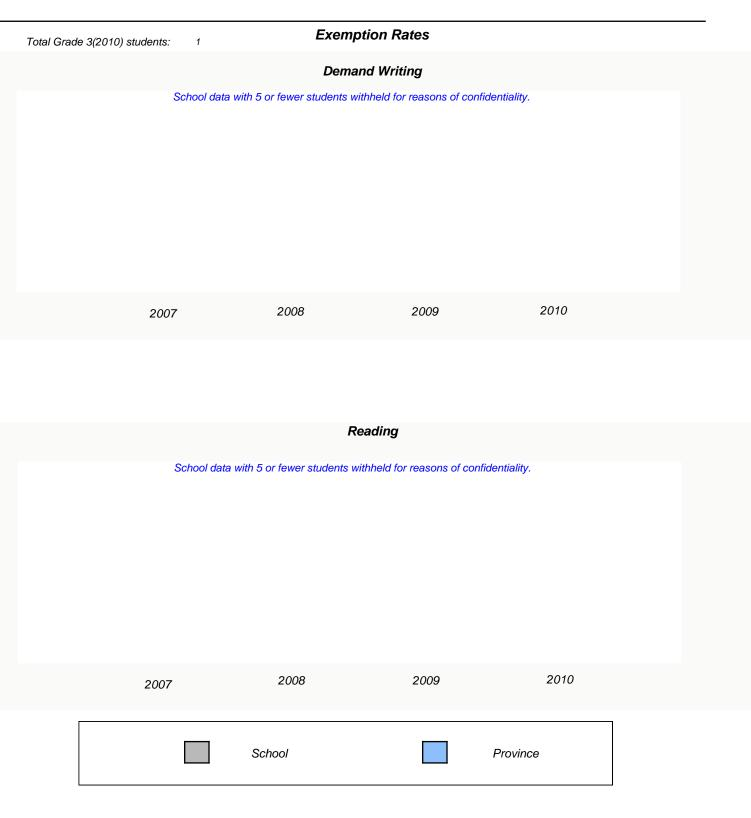
Reading





## District 3 - Nova Central

School #: 180 A. R. Scammell Academy





School #: 180 A. R. Scammell Academy





al Grade 3(2010) stude	nts: 3	Exemption R	ates					
Demand Writing								
	School data with 5	or fewer students withheld fo	r reasons of confidentiality.					
2	2007	2008	2009	2010				
		Reading						
Reading School data with 5 or fewer students withheld for reasons of confidentiality.								
	School data with S		r reasons or connuentiality.					
2	007	2008	2009	2010				
	Sc	hool	Provinc	e				



School #: 182 Charlottetown Primary





## District 3 - Nova Central

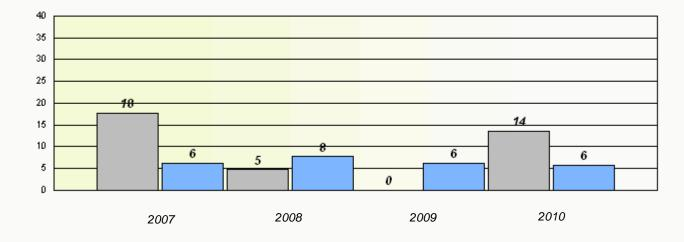
School #: 183 William Mercer Academy

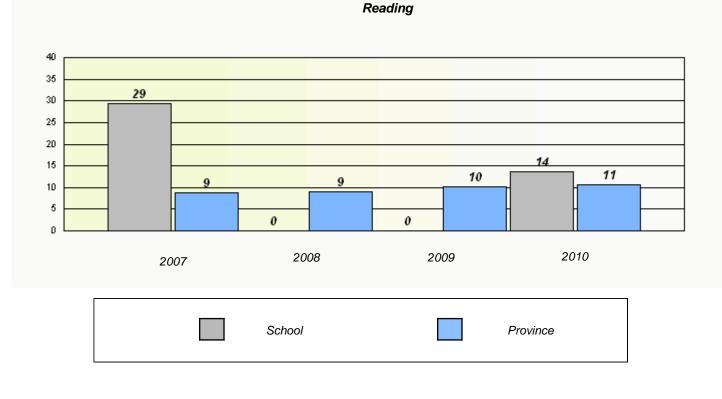
19

Total Grade 3(2010) students:

**Exemption Rates** 

**Demand Writing** 





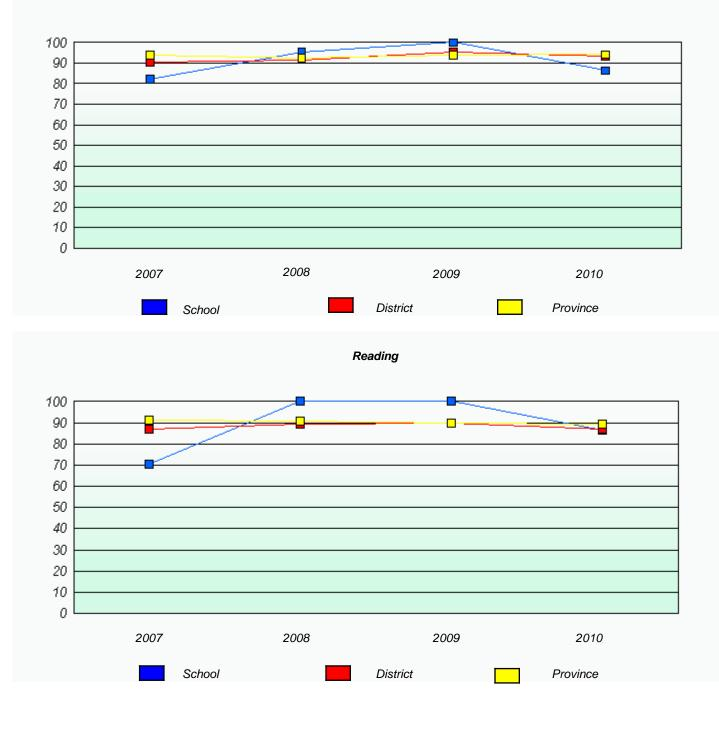


#### District 3 - Nova Central

School #: 183 William Mercer Academy

Participation Rates

**Demand Writing** 





# District 3 - Nova Central Heritage Academy School #: 186 **Exemption Rates** Total Grade 3(2010) students: 3 **Demand Writing** School data with 5 or fewer students withheld for reasons of confidentiality. 2010 2007 2008 2009 Reading School data with 5 or fewer students withheld for reasons of confidentiality. 2010 2008 2009 2007 School Province



School #: 186 Heritage Academy





## District 3 - Nova Central Sandstone Academy School #: 188 **Exemption Rates** Total Grade 3(2010) students: 4 **Demand Writing** School data with 5 or fewer students withheld for reasons of confidentiality. 2010 2007 2008 2009 Reading School data with 5 or fewer students withheld for reasons of confidentiality. 2010 2008 2009 2007 School Province



School #: 188 Sandstone Academy

Participation Rates								
Demand Writing								
School data with 5 or fewer students withheld for reasons of confidentiality.								
2007	20	08	2009	2010				
	School	District		Province				
		<b>.</b> "						
<b>Reading</b> School data with 5 or fewer students withheld for reasons of confidentiality.								
	School data with 5 c	or fewer students withheld f	or reasons of confidenti	ality.				
0007		00	0000	0010				
2007	20		2009	2010				
	School	District		Province				



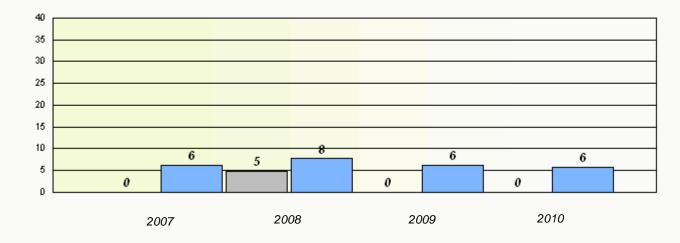
## District 3 - Nova Central

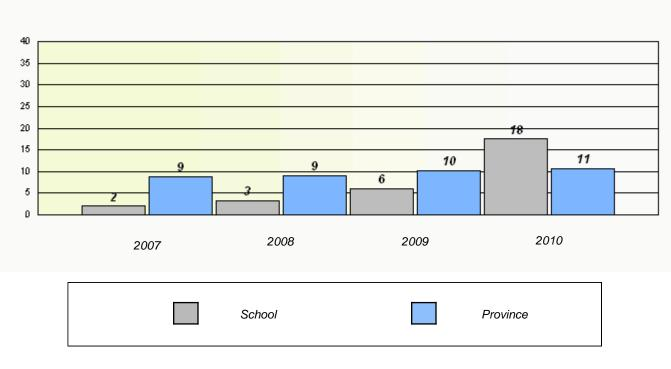
School #: 189 Lewisporte Academy

Total Grade 3(2010) students: 40

**Exemption Rates** 

**Demand Writing** 





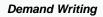
Reading

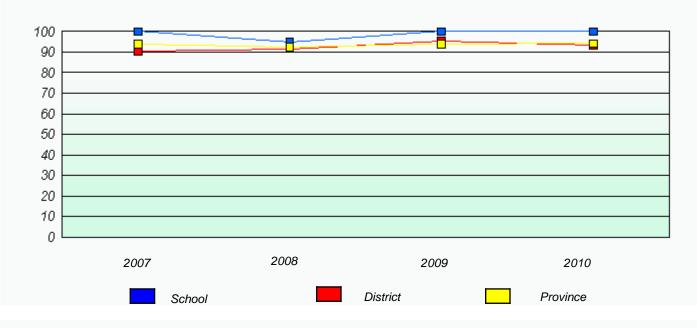


## District 3 - Nova Central

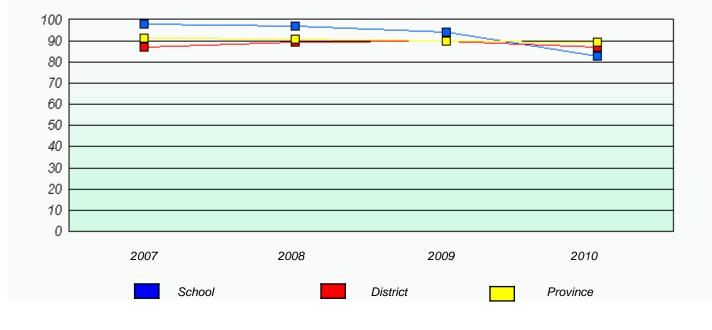
School #: 189 Lewisporte Academy

Participation Rates

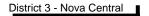




Reading







School #: 192 Lumsden Academy

 Exemption Rates

 Demand Writing

 School data with 5 or fewer students withheld for reasons of confidentiality.

 2007
 208
 209
 201

 Reading

 School data with 5 or fewer students withheld for reasons of confidentiality.

 2007
 2008
 2009
 2010

 School
 School
 Province



School #: 192 Lumsden Academy





## District 3 - Nova Central

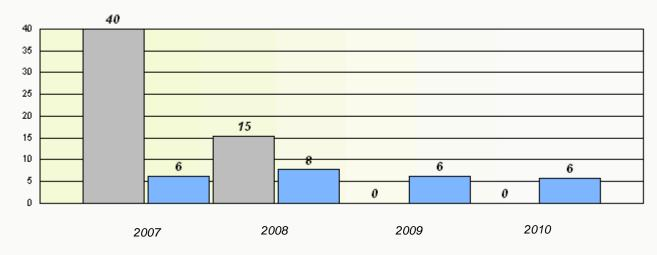
School #: 194 Gill Memorial Academy

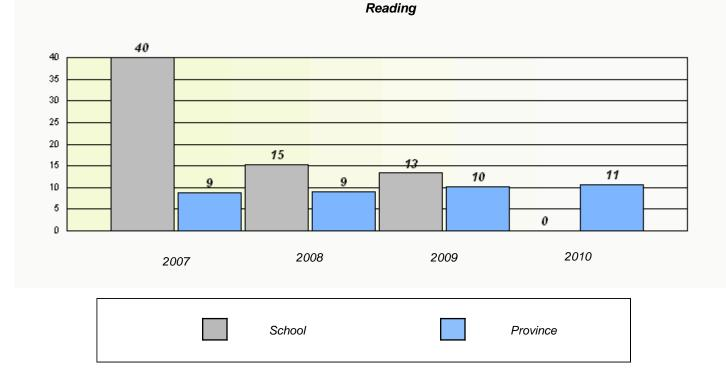
8

Total Grade 3(2010) students:

**Exemption Rates** 

**Demand Writing** 





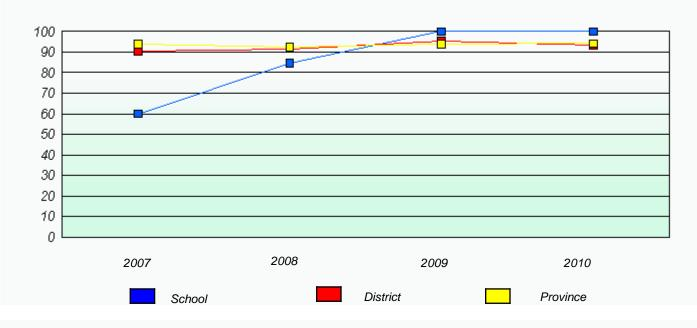


## District 3 - Nova Central

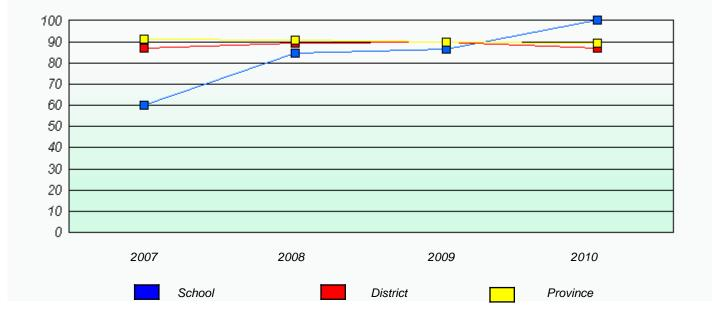
School #: 194 Gill Memorial Academy

Participation Rates


**Demand Writing** 



Reading







School #: 196 St. Gabriel's AG

Total Grade 3(2010) students: 2

**Exemption Rates** 

**Demand Writing** 

School data with 5 or fewer students withheld for reasons of confidentiality.

2007

2008

2009

2010

 Reading


 School data with 5 or fewer students withheld for reasons of confidentiality.

 2007
 2008
 2009
 2010

 School
 School
 Province



School #: 196 St. Gabriel's AG





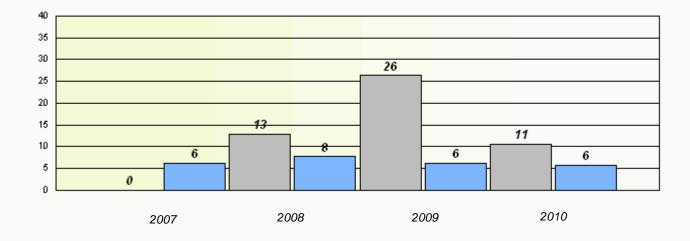
## District 3 - Nova Central

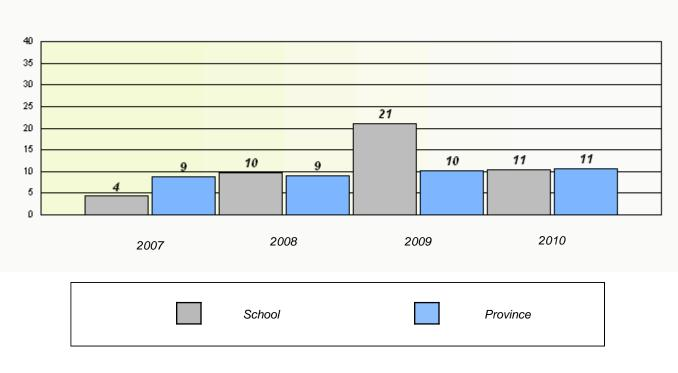
School #: 202 Twillingate Island Elementary

Total Grade 3(2010) students: 17

**Exemption Rates** 

**Demand Writing** 





\* Reading score is composite of Information and Poetry.

Reading



## District 3 - Nova Central

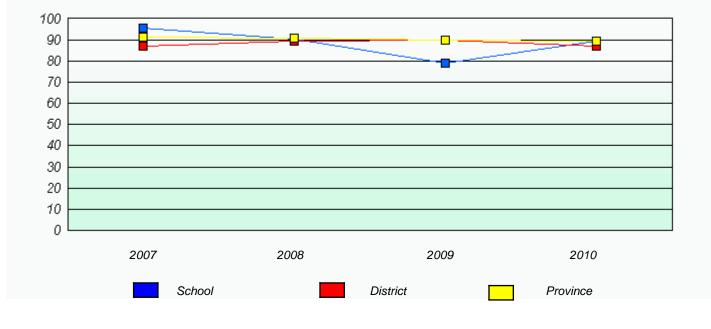
School #: 202 Twillingate Island Elementary

Participation Rates

**Demand Writing** 



Reading





## District 3 - Nova Central

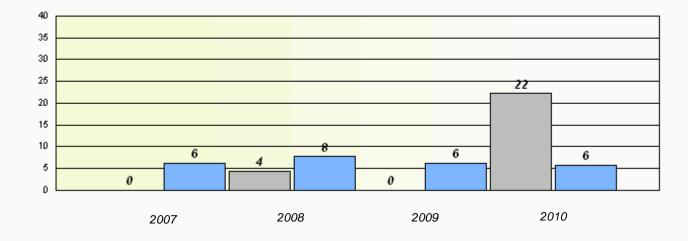
School #: 205 Memorial Academy

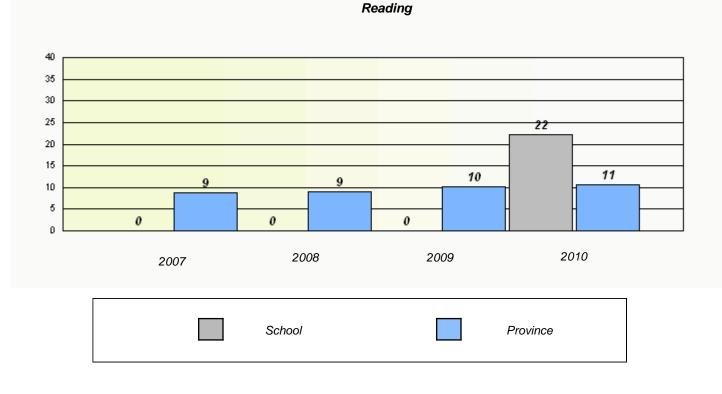
Total Grade 3(2010) students:

14

**Exemption Rates** 

**Demand Writing** 





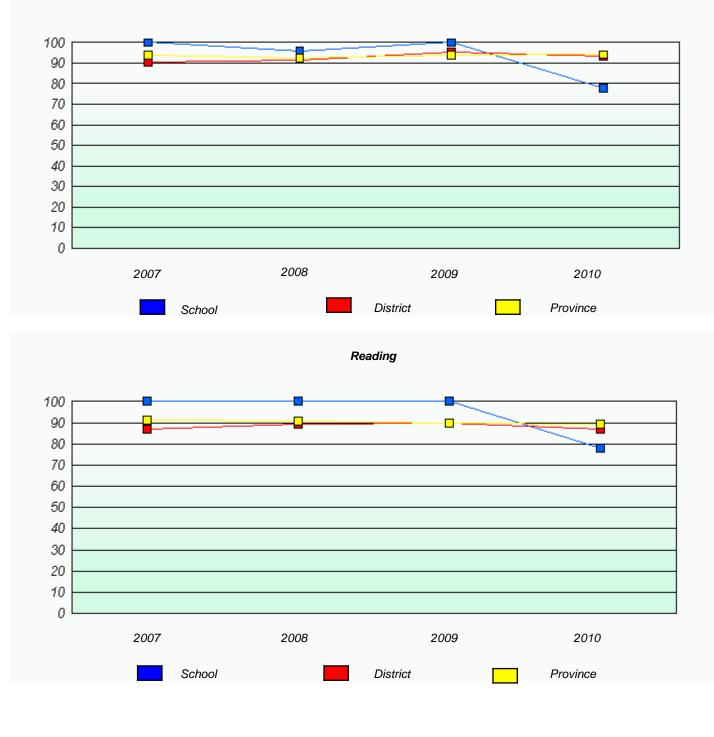


## District 3 - Nova Central

School #: 205 Memorial Academy

Participation Rates

**Demand Writing** 





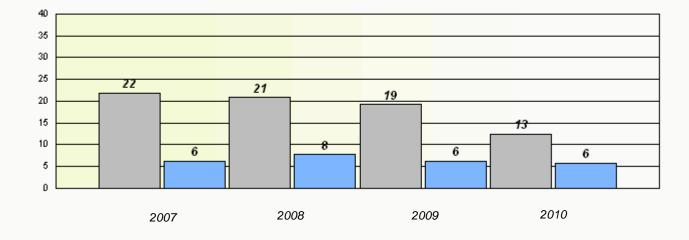
## District 3 - Nova Central

School #: 206 Riverwood Academy

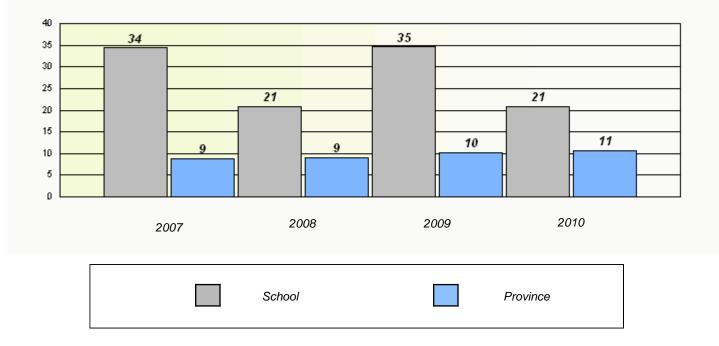
Total Grade 3(2010) students: 21

**Exemption Rates** 

**Demand Writing** 



Reading



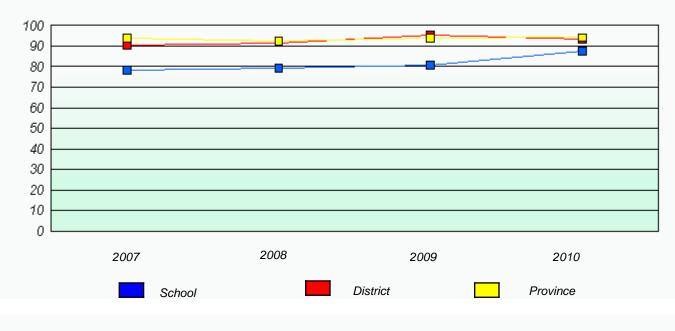


## District 3 - Nova Central

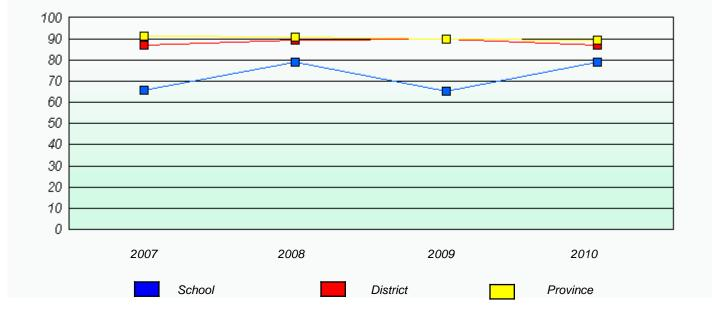
School #: 206 Riverwood Academy

Participation Rates

**Demand Writing** 



Reading





## District 3 - Nova Central

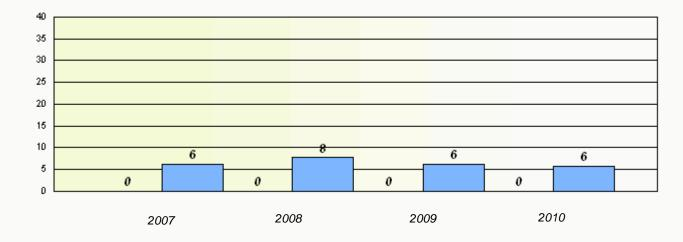
School #: 398 Avoca Collegiate

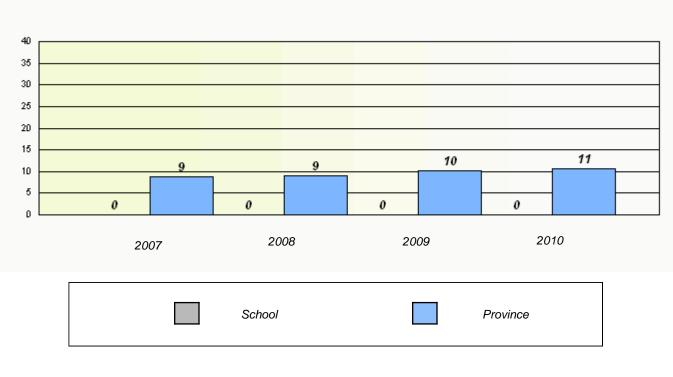
Total Grade 3(2010) students:

8

**Exemption Rates** 

**Demand Writing** 





Reading

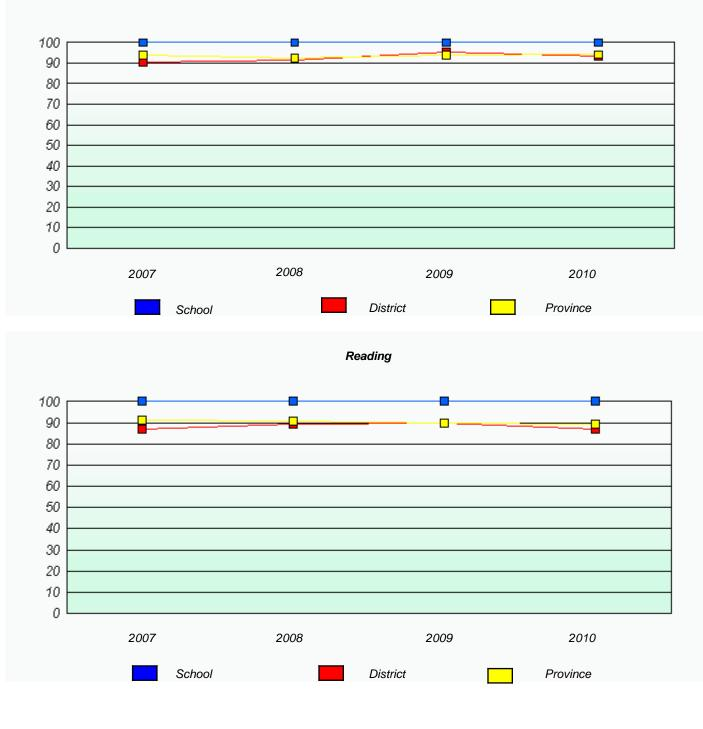


## District 3 - Nova Central

School #: 398 Avoca Collegiate

Participation Rates

Demand Writing





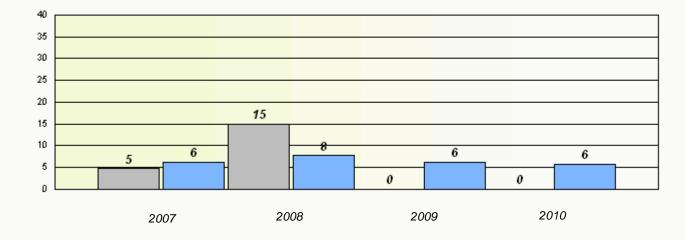
## District 3 - Nova Central

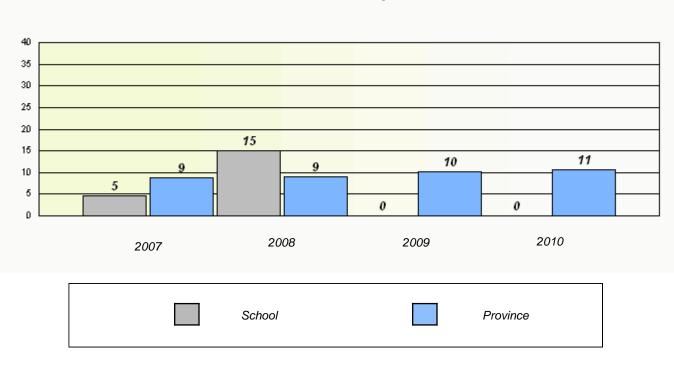
School #: 399 Baie Verte Academy

Total Grade 3(2010) students: 25

**Exemption Rates** 

**Demand Writing** 





\* Reading score is composite of Information and Poetry.

Reading

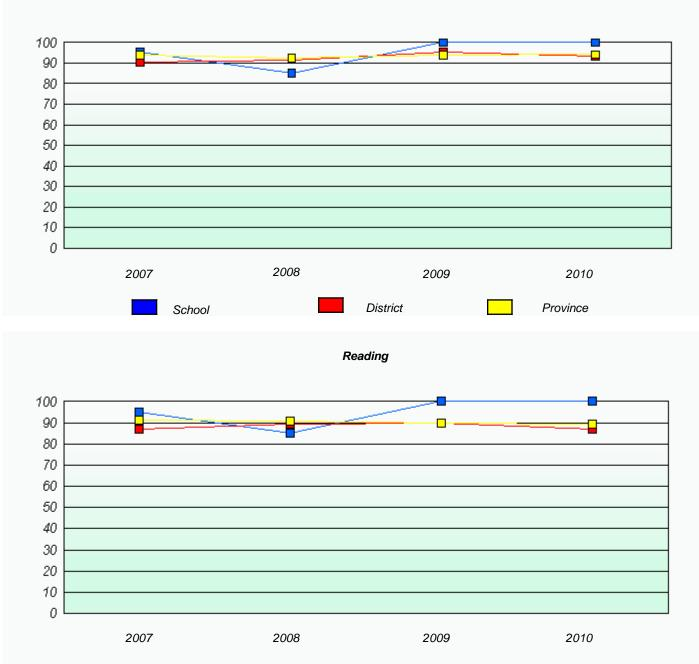


## District 3 - Nova Central

School #: 399 Baie Verte Academy

Participation Rates

**Demand Writing** 



District

\* Reading score is composite of Information and Poetry.

School

Province



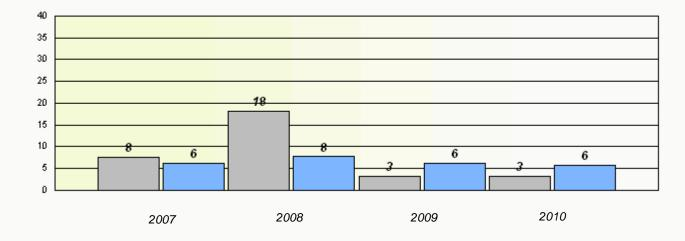
## District 3 - Nova Central

School #: 400 Helen Tulk Elementary

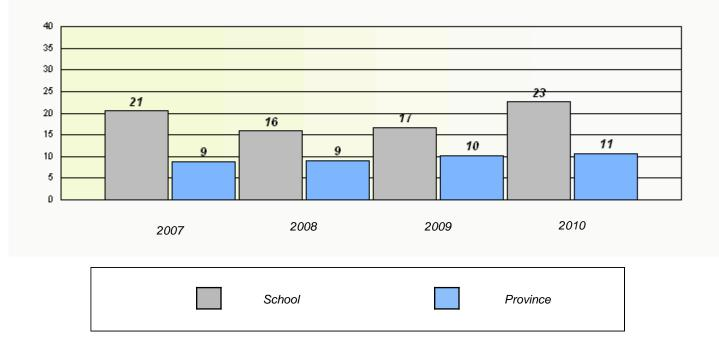
Total Grade 3(2010) students: 30

**Exemption Rates** 

**Demand Writing** 



Reading



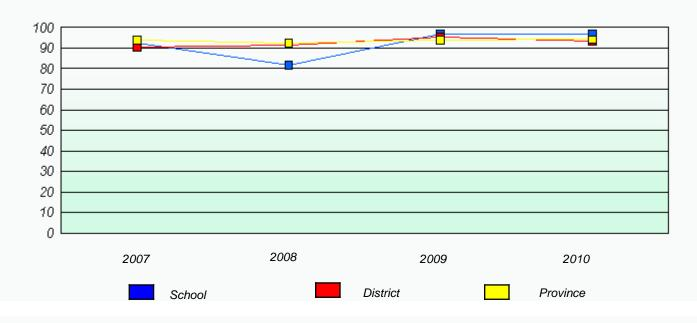


## District 3 - Nova Central

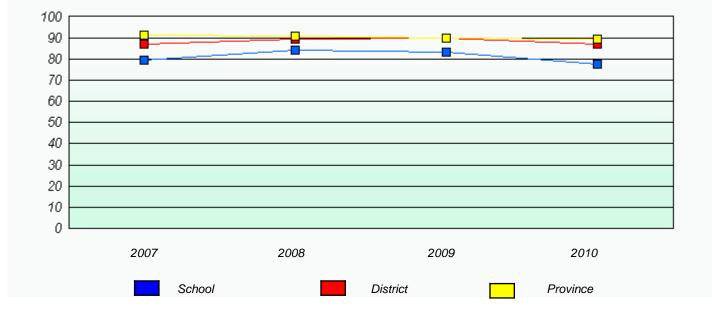
School #: 400 Helen Tulk Elementary

Participation Rates

**Demand Writing** 



Reading





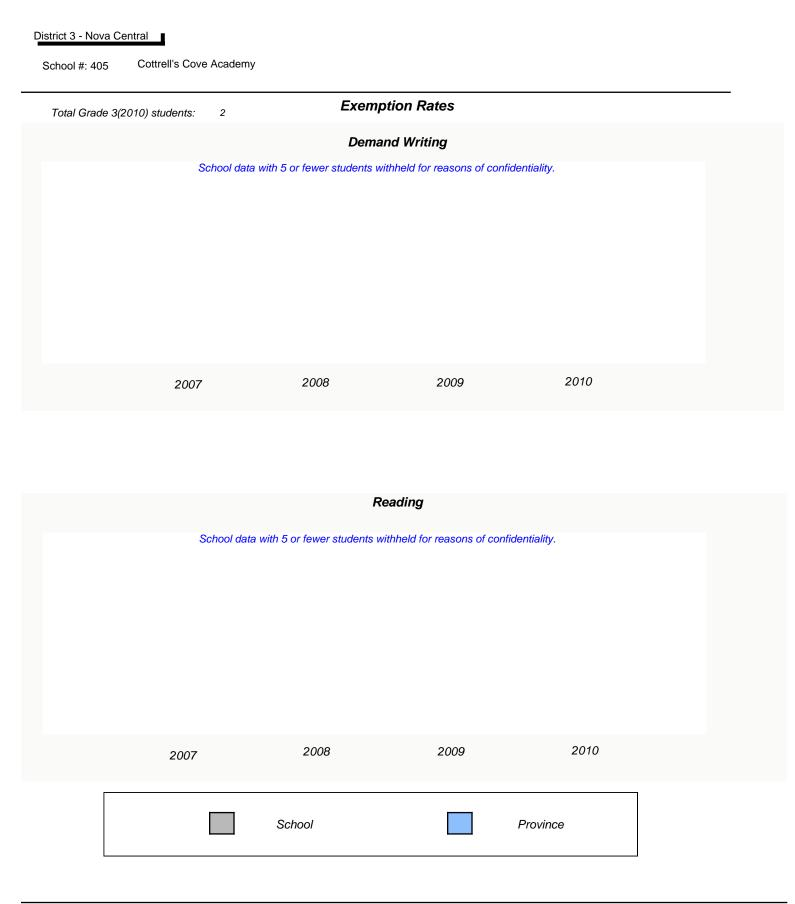
# District 3 - Nova Central Lakeside Academy School #: 403 **Exemption Rates** Total Grade 3(2010) students: 5 **Demand Writing** School data with 5 or fewer students withheld for reasons of confidentiality. 2010 2007 2008 2009 Reading School data with 5 or fewer students withheld for reasons of confidentiality. 2010 2008 2009 2007 School Province



School #: 403 Lakeside Academy









School #: 405 Cottrell's Cove Academy





# District 3 - Nova Central

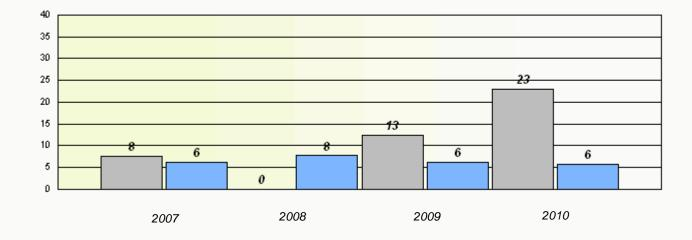
School #: 406 Fitzgerald Academy

Total Grade 3(2010) students:

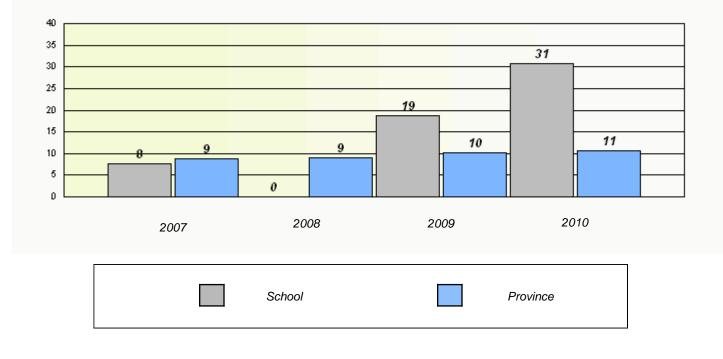
10

**Exemption Rates** 

**Demand Writing** 



Reading



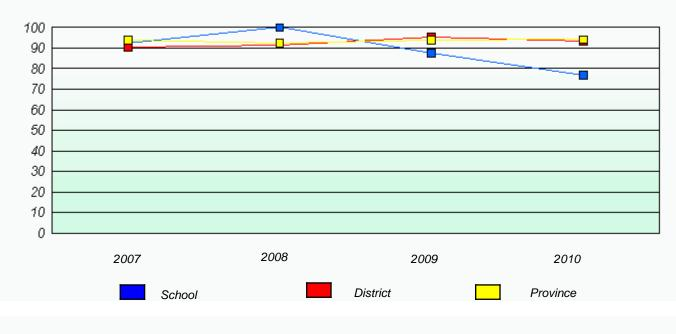


# District 3 - Nova Central

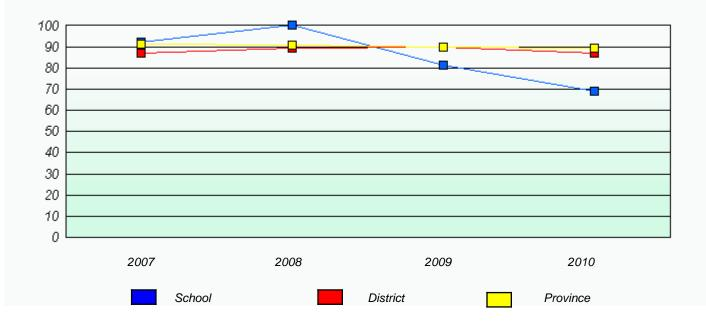
School #: 406 Fitzgerald Academy

Participation Rates

**Demand Writing** 



Reading





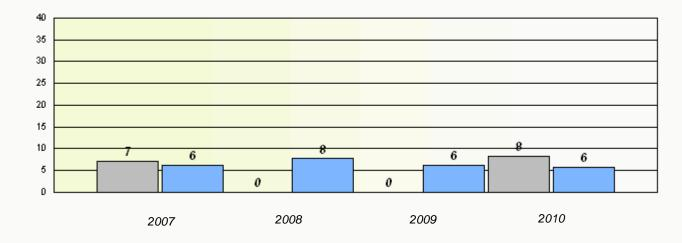
# District 3 - Nova Central

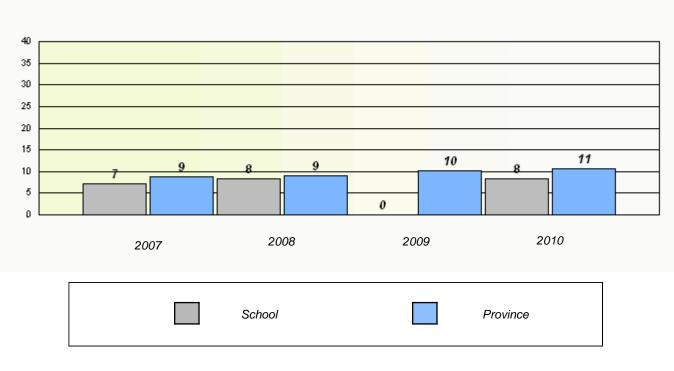
School #: 407 Bay d'Espoir Academy

Total Grade 3(2010) students: 11

**Exemption Rates** 

**Demand Writing** 





Reading

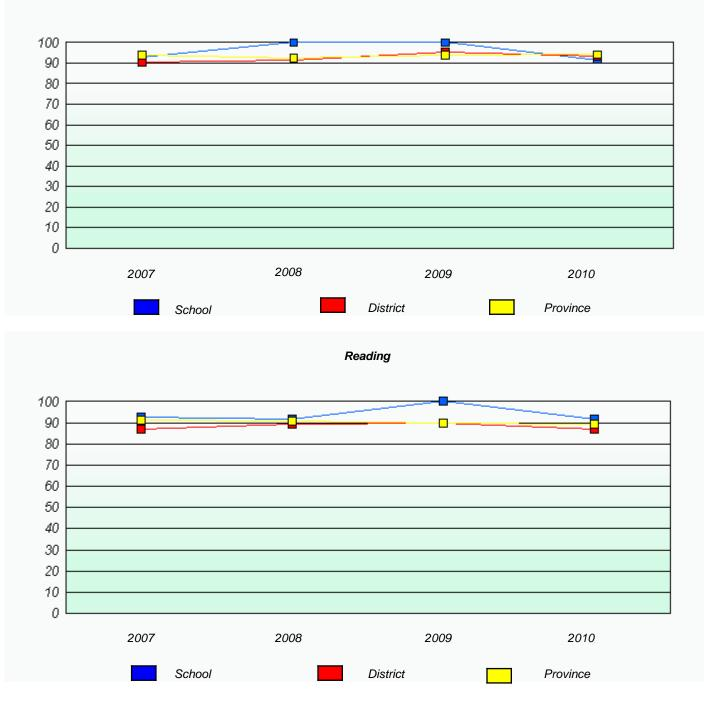


# District 3 - Nova Central

School #: 407 Bay d'Espoir Academy

Participation Rates

**Demand Writing** 





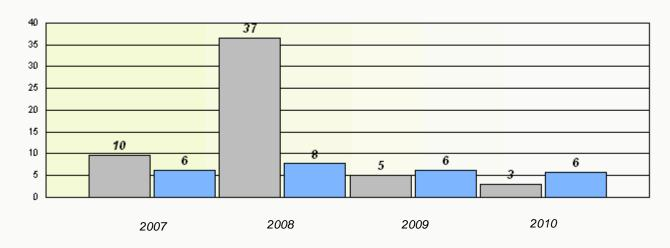
# District 3 - Nova Central

School #: 409 Indian River Academy

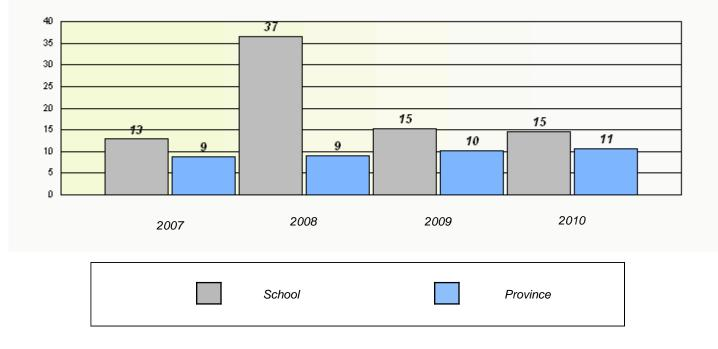
Total Grade 3(2010) students: 33

Exemption Rates









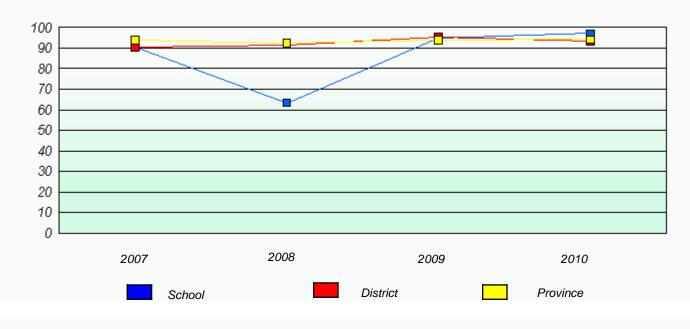


# District 3 - Nova Central

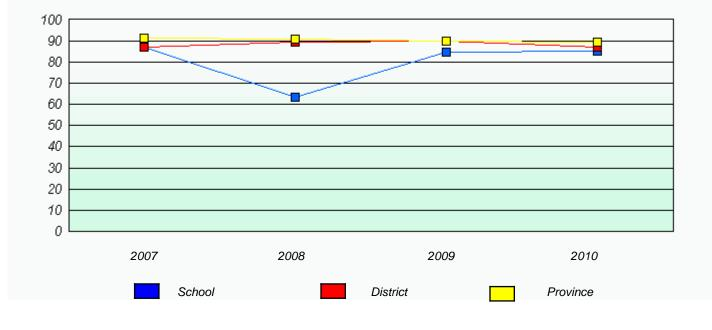
School #: 409 Indian River Academy

Participation Rates

**Demand Writing** 



Reading





# District 3 - Nova Central

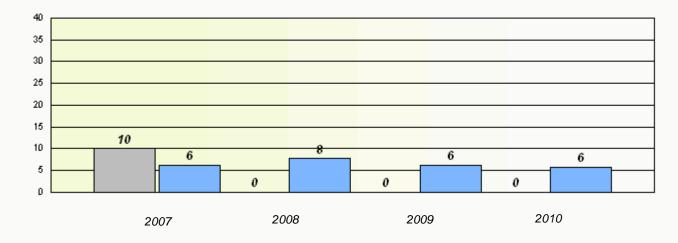
School #: 413 Holy Cross School Complex

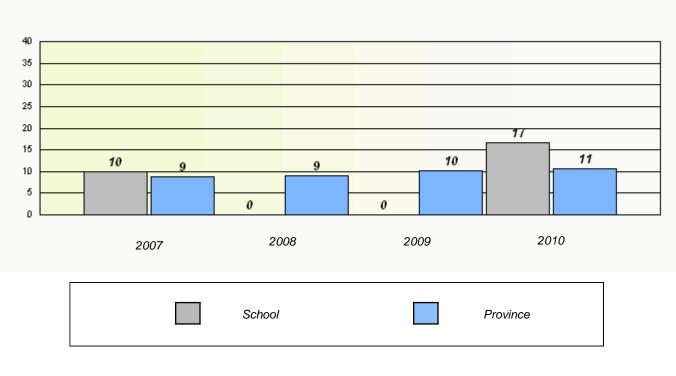
6

Total Grade 3(2010) students:

**Exemption Rates** 

**Demand Writing** 





Reading

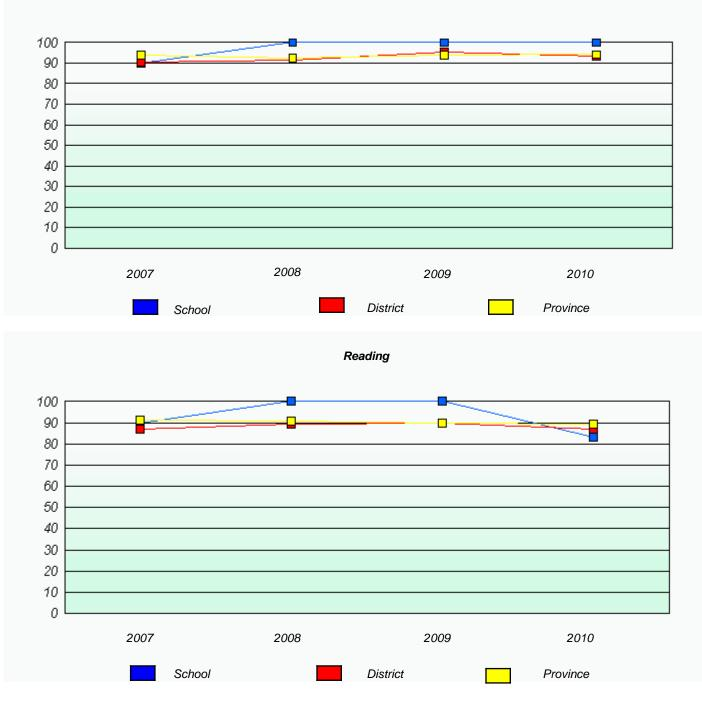


#### District 3 - Nova Central

School #: 413 Holy Cross School Complex









# District 3 - Nova Central

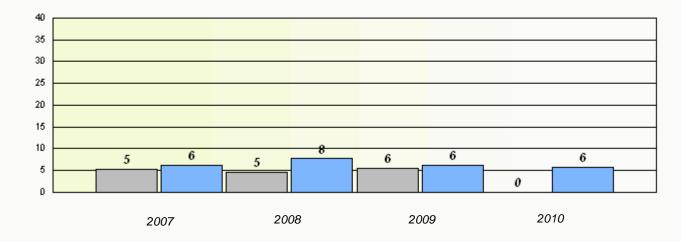
School #: 414 Fogo Island Central Academy

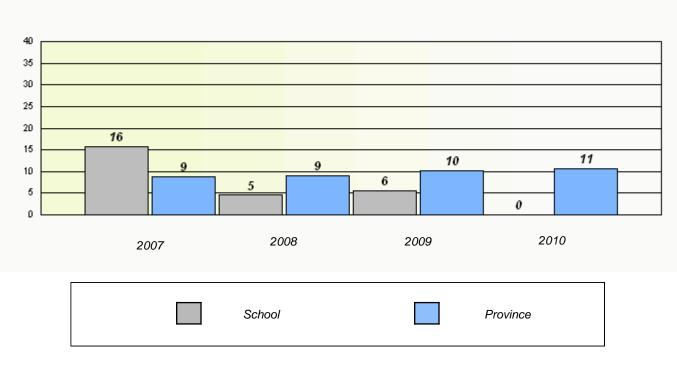
14

Total Grade 3(2010) students:

**Exemption Rates** 

**Demand Writing** 





Reading

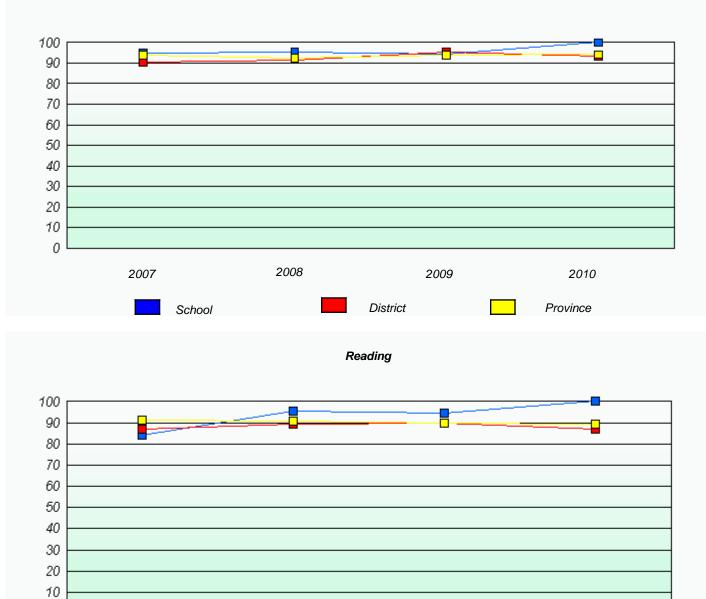


## District 3 - Nova Central

School #: 414 Fogo Island Central Academy

Participation Rates

Demand Writing



2008

2009

District

2010

Province

2007

School

0



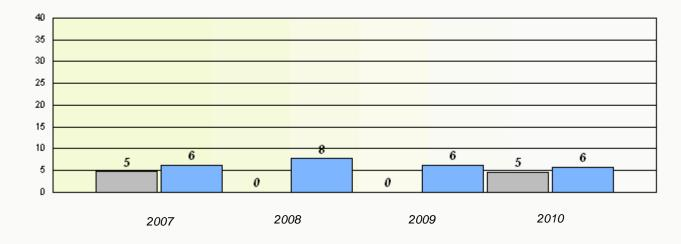
# District 3 - Nova Central

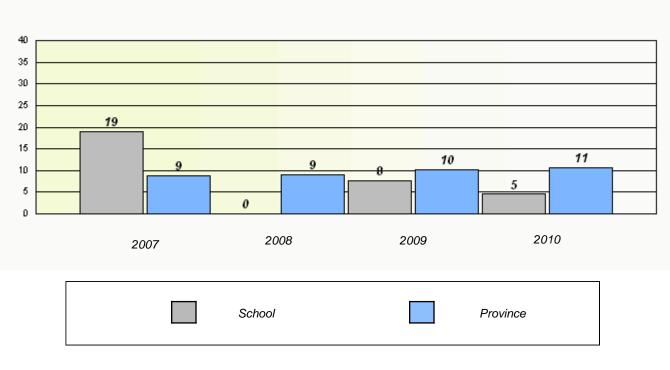
School #: 416 Smallwood Academy

Total Grade 3(2010) students: 21

**Exemption Rates** 

**Demand Writing** 





Reading

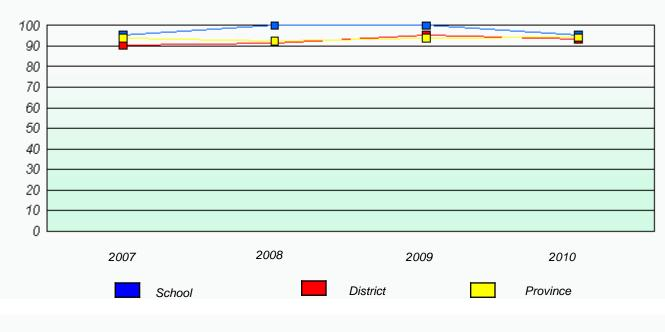


## District 3 - Nova Central

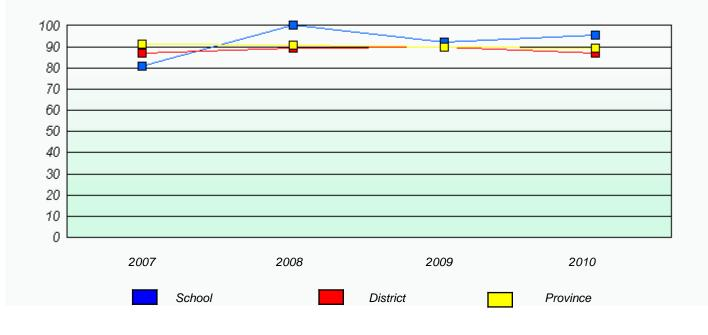
School #: 416 Smallwood Academy

Participation Rates

**Demand Writing** 



Reading





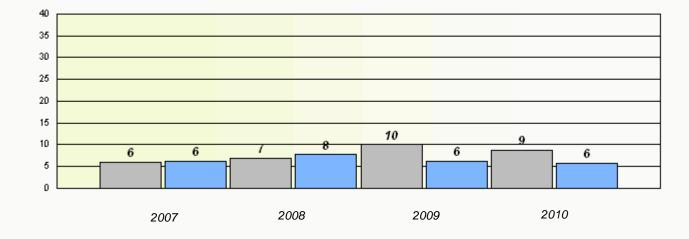
# District 3 - Nova Central

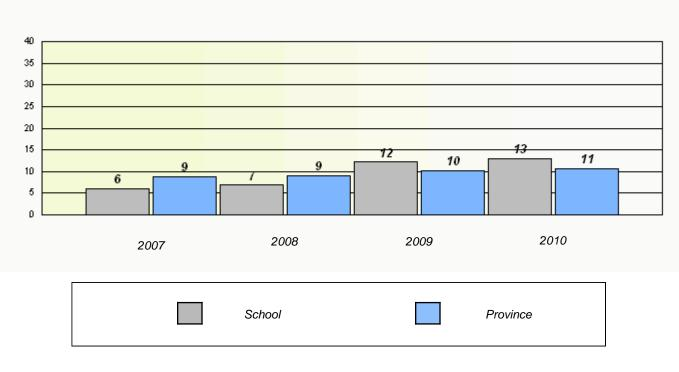
School #: 417 Gander Academy

Total Grade 3(2010) students: 84

**Exemption Rates** 

**Demand Writing** 





Reading

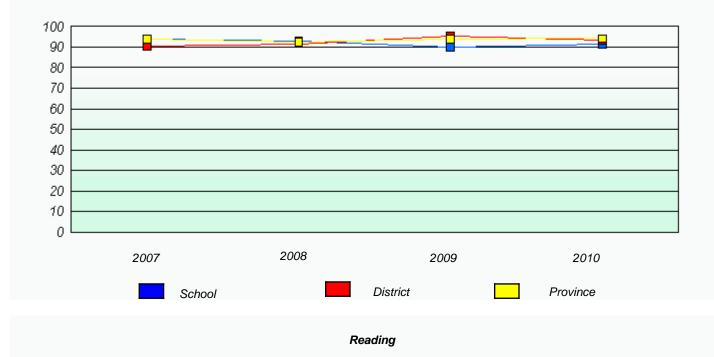


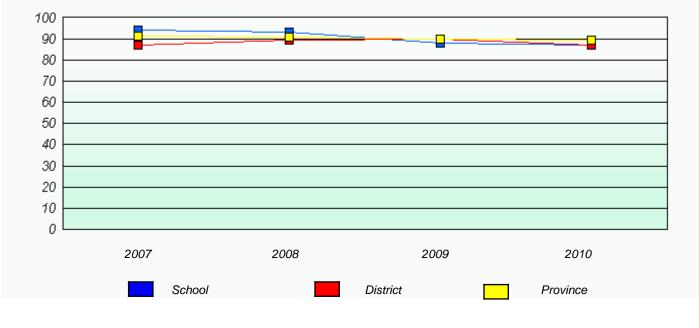
# District 3 - Nova Central

School #: 417 Gander Academy

Participation Rates

**Demand Writing** 







# District 3 - Nova Central

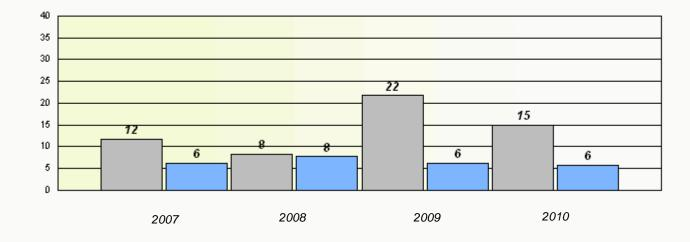
School #: 421 Lakewood Academy

Total Grade 3(2010) students:

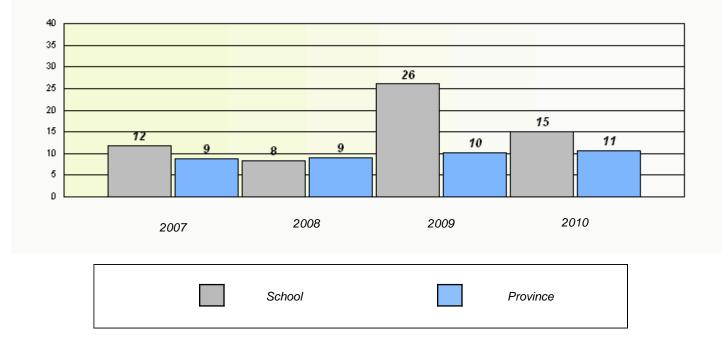
17

**Exemption Rates** 

**Demand Writing** 



Reading



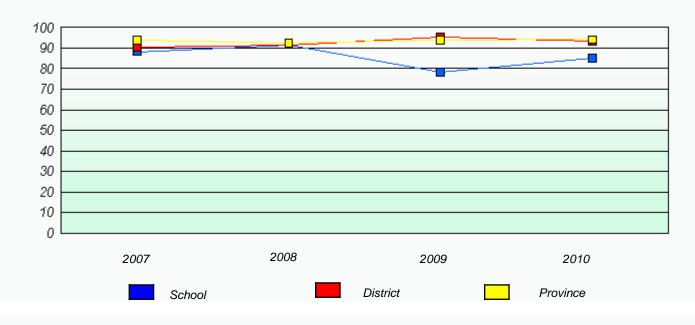


# District 3 - Nova Central

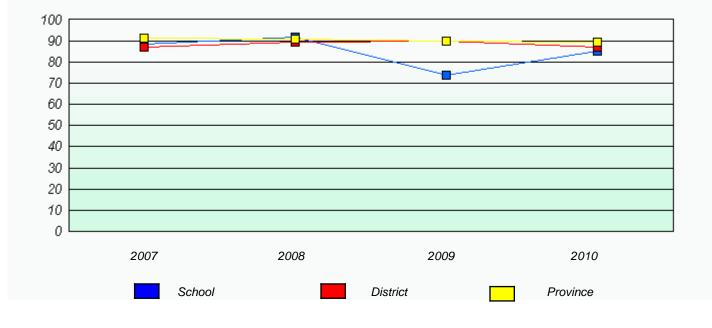
School #: 421 Lakewood Academy

Participation Rates

**Demand Writing** 



Reading





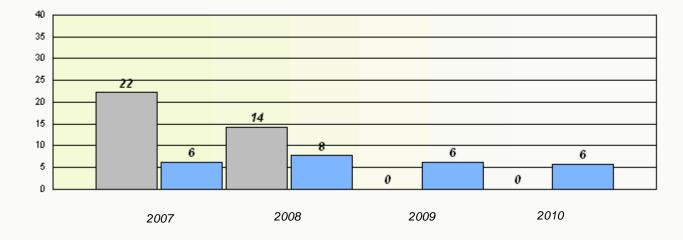
# District 3 - Nova Central

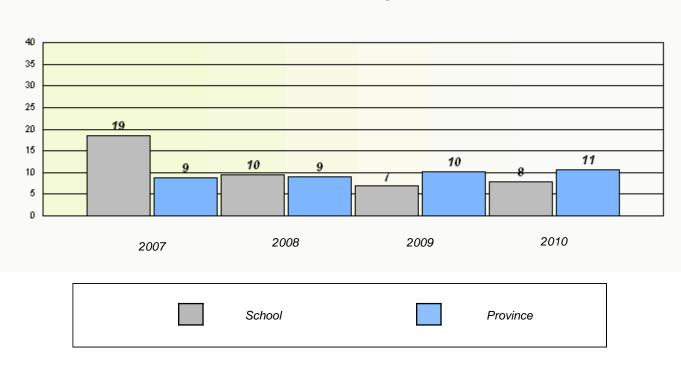
School #: 422 Glovertown Academy

Total Grade 3(2010) students: 25

**Exemption Rates** 

**Demand Writing** 





Reading

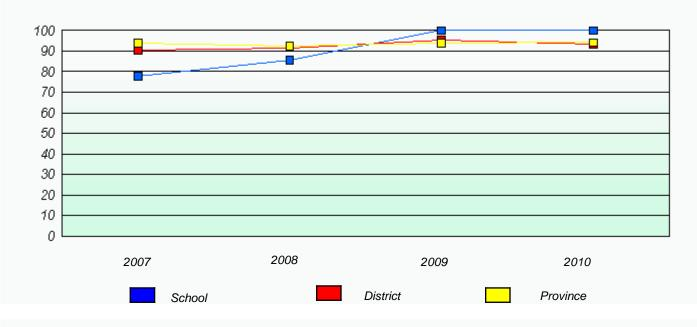


# District 3 - Nova Central

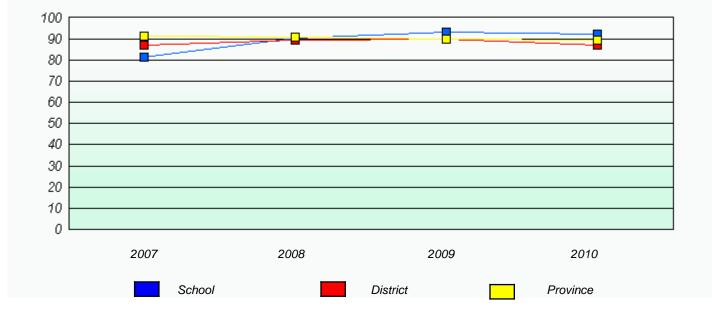
School #: 422 Glovertown Academy

Participation Rates

**Demand Writing** 



Reading





# District 3 - Nova Central

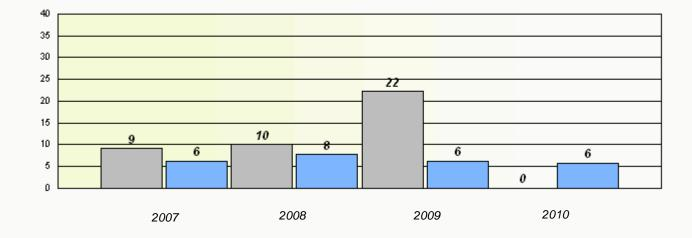
School #: 426 Hillview Academy

Total Grade 3(2010) students:

10

**Exemption Rates** 

**Demand Writing** 



40 35 30 25 22 20 15 11 10 10 q 10 5 0 0 ٥ 2010 2008 2009 2007 School Province

Reading

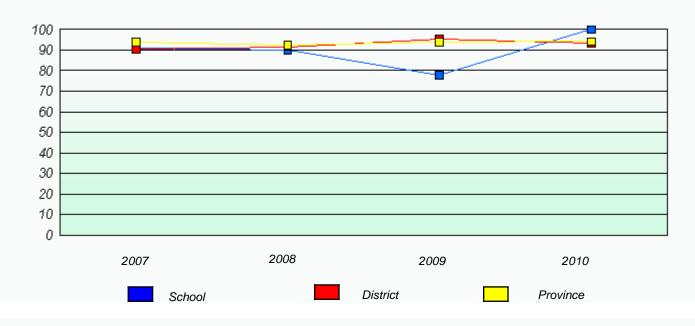


# District 3 - Nova Central

School #: 426 Hillview Academy

Participation Rates

**Demand Writing** 



Reading





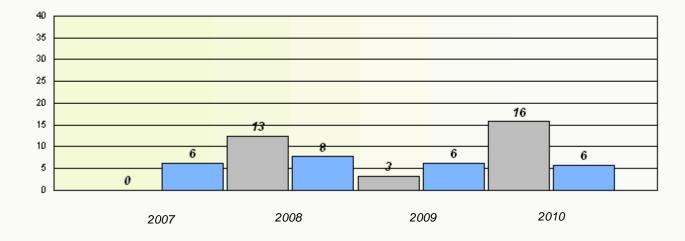
# District 3 - Nova Central

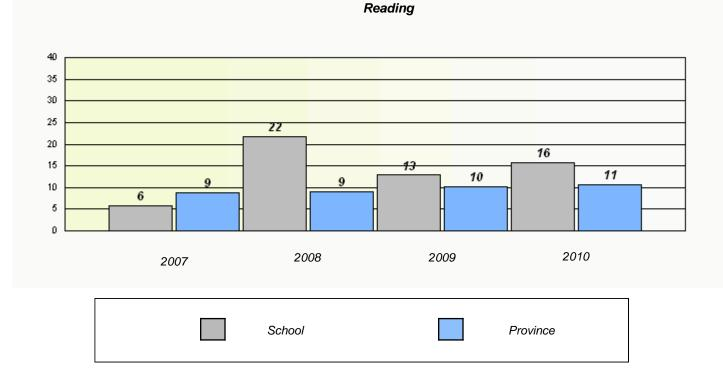
School #: 478 New World Island Academy

Total Grade 3(2010) students: 16

**Exemption Rates** 

**Demand Writing** 





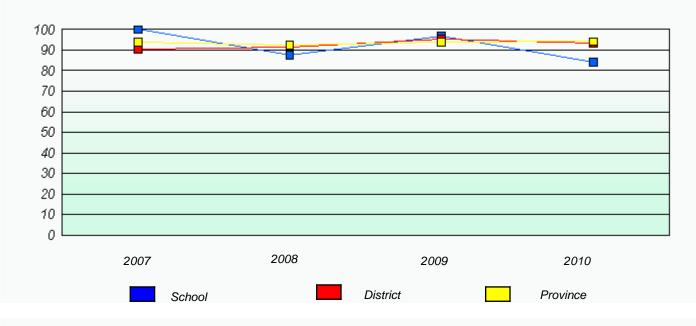


#### District 3 - Nova Central

School #: 478 New World Island Academy

Participation Rates

**Demand Writing** 



Reading

