

Grade Twelve, 2000-01

(All values are percent agreeing with statements.)

District 1 - Labrador

Number of Students

School #: 007	Amos Comenius Memorial, Hopedale								
26,166, 11, 66,1	rundo demenido Memerial, Frepedale	[N=7]	[N=261]	1]	N=6,028]				
SCHOOL IS A PLACE WHERE	School data with 5 o	or fewer students withheld for SCHOOL	or reasons of con		ROVINCE				
STUDENT SATISFACTION		Males Females Total	DISTRICT	Males	Females	Total			
(1) I like to be		71.4	48.2	49.1	64.0	56.6			
(2) I get enjoyment		57.1	45.2	44.8	54.6	49.8			
(3) I feel great		57.1	43.0	42.6	53.5	48.3			
(4) I really like to go		60.0	29.8	33.3	43.4	38.5			
(5) learning is a lot of fun		71.4	45.6	41.2	50.9	46.1			
(6) I feel happy		100.0	64.1	64.7	76.0	70.4			
(7) I feel proud to be a student		85.7	65.4	57.3	74.5	66.1			
STUDENT DISSATISFACTION									
(1) I feel restless		42.9	50.0	52.6	44.9	48.7			
(2) there is nothing exciting to do		33.3	48.8	52.4	41.2	46.7			
(3) I feel bored		42.9	67.9	65.3	55.8	60.4			
(4) I feel sad		0.0	17.4	16.5	14.1	15.3			
(5) I feel lonely		0.0	17.6	14.7	13.3	14.1			
(6) I get upset		14.3	29.7	27.7	22.7	25.2			
(7) You are bossed around too much		57.1	34.7	31.5	23.3	27.4			
OPPORTUNITY TO LEARN		400.0	22.4	70.0	70.5	740			
(1) I am happy with how well I do		100.0	66.1	70.0	78.5	74.3			
(2) I know the sorts of things I do well		71.4	82.3	85.2	89.7	87.4			
(3) I know how to cope with the work		83.3	73.8	74.3	79.3	76.9			
(4) I get satisfaction from the work I do		71.4	59.1	60.9	74.5	67.8			
(5) I feel good about my work		57.1	61.6	66.0	79.4	72.7			
(6) I can handle my school work		100.0	73.7	75.5	80.5	78.0			
(7) the work I do is important to me		85.7	62.8	61.8	79.6	70.7			
EXTENT TO WHICH SCHOOL IS USER	FUL								
(1) I like to learn new things		100.0	85.4	84.3	91.2	87.8			
(2) I find my work interesting		50.0	45.2	42.9	56.3	49.7			
(3) I like all my subjects	d.	14.3	35.0	35.6	48.0	41.8			
(4) I am genuinely interested in my wor	TK	71.4	50.6	48.4	62.4	55.5			
(5) I learn the things I need to know(6) my friends and I get together on our	r own time to discuss what we learned in class	100.0 14.3	64.8 16.2	68.5 13.2	75.0 19.1	71.9 16.2			
EVIENT TO WILLOU CTUDENT IDENT	IFIES WITH THE SOURCE								
(1) I learn to get along with other people		100.0	85.6	84.5	89.9	87.2			
	dents even though they may not be my friends	83.3	87.8	87.4	94.1	90.7			
(3) I have lots of friends	dents even though they may not be my menus	100.0	82.5	87.4 87.9	92.3	90.7			
()	my class helps me get along with everyone	83.3	72.5	71.8	92.3 82.7	77.3			
(5) you have to get along even with stu		83.3	53.7	48.8	57.4	53.3			
(6) I sometimes wish I were different th		42.9	41.4	33.9	39.5	36.8			
(b) i sometimes wish i were unierent tri	an an	42.3	41.4	33.9	39.3	30.0			
STUDENT' PERCEPTION OF THEIR O (1) I know that people think a lot of me	WN STATUS WITHIN THE SCHOOL	50.0	53.3	63.2	69.0	66.1			
(2) people come to me for help		28.6	52.8	42.3	65.2	54.0			
(3) I feel important		71.4	56.4	60.1	63.4	61.8			
(4) people credit me for what I can do		71.4	66.0	65.3	73.3	69.3			
(5) teachers ask me to help out		66.7	46.1	44.9	52.0	48.5			
(6) people think I can do a lot of things		66.7	66.4	69.2	69.4	69.3			
STUDENTS' PERCEPTION OF TEACH	IERS								
(1) teachers treat me fairly in class		66.7	75.4	75.8	85.9	80.9			
(2) teachers listen to what I have to say	/	71.4	66.9	69.9	79.6	74.8			
(3) teachers are usually fair		66.7	68.3	71.1	78.5	74.9			
(4) teachers give me the marks I deser	ve	100.0	72.7	73.8	82.8	78.4			
(5) teachers help me to do my best		71.4	68.0	69.3	78.3	73.9			
(6) I like my teachers		42.9	71.1	70.9	84.3	77.7			
SAFETY AND SECURITY									
(1) I feel safe from personal harm		57.1	76.0	78.8	83.0	80.9			
(2) I'm afraid I might be hurt		33.3	13.9	9.2	8.4	9.0			
(3) Students seem to hurt each other a		42.9	32.0	25.5	24.8	25.2			
(4) Students pick on each other all the	time	57.1	56.5	43.7	46.1	45.1			

Schools with 5 or fewer students will not be displayed.

Modification Time: 3/30/2004 Modification Date: 9:45:41AM Web Site: http://www.education.gov.nf.ca/sch_rep/2000/index.htm



Grade Twelve, 2000-01

(All values are percent agreeing with statements.)

Number of Students

District 1 - Labrador

School #: 016


B.L. Morrison All Grade. Postville

[N=4][N=261] [N=6,028]SCHOOL IS A PLACE WHERE... School data with 5 or fewer students withheld for reasons of confidentiality **PROVINCE** SCHOOL Males Females **DISTRICT** STUDENT SATISFACTION Total **Males** <u>Females</u> Total (1) I like to be 48.2 49.1 64.0 56.6 (2) I get enjoyment 45.2 49.8 44.8 54.6 (3) I feel great 43.0 42.6 53.5 48.3 (4) I really like to go 29.8 33.3 43.4 38.5 (5) learning is a lot of fun 45.6 41.2 50.9 46.1 (6) I feel happy 64 1 64 7 76.0 70.4 (7) I feel proud to be a student 65.4 57.3 74.5 66.1 STUDENT DISSATISFACTION 52.6 (1) I feel restless 50.0 44 9 48 7 (2) there is nothing exciting to do 48.8 52.4 41.2 46.7 (3) I feel bored 67.9 65.3 55.8 60.4 (4) I feel sad 17.4 16.5 14.1 15.3 (5) I feel lonely 17.6 14.7 13.3 14.1 (6) I get upset 29.7 27.7 22.7 25.2 (7) You are bossed around too much 34.7 31.5 23.3 27.4 OPPORTUNITY TO LEARN (1) I am happy with how well I do 66 1 70.0 78.5 743 (2) I know the sorts of things I do well 85.2 89.7 87.4 82.3 (3) I know how to cope with the work 74.3 76.9 73.8 793 (4) I get satisfaction from the work I do 59.1 60.9 74.5 67.8 (5) I feel good about my work 61.6 66.0 79.4 72.7 (6) I can handle my school work 73.7 75.5 80.5 78.0 (7) the work I do is important to me 62.8 61.8 79.6 70.7 **EXTENT TO WHICH SCHOOL IS USEFUL** (1) I like to learn new things 85.4 84.3 91.2 87.8 (2) I find my work interesting 45 2 42 9 56.3 497 (3) I like all my subjects 35.0 35.6 48.0 41.8 (4) I am genuinely interested in my work 50.6 48 4 62 4 55.5 (5) I learn the things I need to know 64.8 68.5 75.0 71.9 (6) my friends and I get together on our own time to discuss what we learned in class 16.2 13.2 19.1 16.2 **EXTENT TO WHICH STUDENT IDENTIFIES WITH THE SCHOOL** (1) I learn to get along with other people 85.6 84.5 89 9 87.2 (2) I can get along with most of the students even though they may not be my friends 87.8 87.4 94.1 90.7 (3) I have lots of friends 82.5 87.9 92.3 90.1 (4) having different kinds of students in my class helps me get along with everyone 72.5 71.8 82.7 77.3 (5) you have to get along even with students you don't like 53.7 48 8 57 4 53.3 (6) I sometimes wish I were different than I am 36.8 41.4 33.9 39.5 STUDENT' PERCEPTION OF THEIR OWN STATUS WITHIN THE SCHOOL (1) I know that people think a lot of me 53.3 63.2 69.0 66.1 (2) people come to me for help 42.3 52.8 65.2 54.0 (3) I feel important 56.4 60.1 63.4 61.8 (4) people credit me for what I can do 66.0 65.3 73.3 69.3 (5) teachers ask me to help out 46.1 44.9 52.0 48.5 (6) people think I can do a lot of things 66.4 69.2 69.4 69.3 STUDENTS' PERCEPTION OF TEACHERS 85.9 75.8 80.9 (1) teachers treat me fairly in class 75.4 (2) teachers listen to what I have to say 66.9 69.9 79.6 74.8 (3) teachers are usually fair 68.3 71.1 78.5 74.9 (4) teachers give me the marks I deserve 78.4 72.7 73.8 82.8 (5) teachers help me to do my best 68.0 69.3 73.9 78.3 (6) I like my teachers 70.9 71.1 84.3 77 7 SAFETY AND SECURITY (1) I feel safe from personal harm 78.8 83.0 80.9 76.0 (2) I'm afraid I might be hurt 139 9.2 8.4 9.0 (3) Students seem to hurt each other a lot 32.0 25.5 24.8 25.2 (4) Students pick on each other all the time 56.5 43.7 46.1 45.1

Schools with 5 or fewer students will not be displayed.

Web Site: http://www.education.gov.nf.ca/sch_rep/2000/index.htm

2



Grade Twelve, 2000-01

(All values are percent agreeing with statements.)

District 1 - Labrador

					Number of Students			
School #: 003	Goose High, Happy Valley/G.B.		[N=79]		[N=261]	1]	N=6,028]	
SCHOOL IS A PLACE WHERE			SCHOOL			Р	ROVINCE	
STUDENT SATISFACTION		Males	<u>Females</u>	<u>Total</u>	DISTRICT	<u>Males</u>	<u>Females</u>	Total
(1) I like to be		25.0	42.1	33.3	48.2	49.1	64.0	56.6
(2) I get enjoyment		23.7	41.0	32.5	45.2	44.8	54.6	49.8
(3) I feel great		21.1	43.2	32.0	43.0	42.6	53.5	48.3
(4) I really like to go		13.5	30.8	22.4	29.8	33.3	43.4	38.5
(5) learning is a lot of fun		26.3	47.4	36.8	45.6	41.2	50.9	46.1
(6) I feel happy(7) I feel proud to be a student		44.7 47.5	65.8 64.1	55.3 55.7	64.1 65.4	64.7 57.3	76.0 74.5	70.4 66.1
		47.5	04.1	55.7	65.4	57.5	74.5	00.1
STUDENT DISSATISFACTION (1) I feel restless		60.0	48.7	54.4	50.0	52.6	44.9	48.7
(2) there is nothing exciting to do		67.5	59.5	63.6	48.8	52.4	41.2	46.7
(3) I feel bored		70.0	68.4	69.2	67.9	65.3	55.8	60.4
(4) I feel sad		17.9	12.8	15.4	17.4	16.5	14.1	15.3
(5) I feel lonely		13.5	15.8	14.7	17.6	14.7	13.3	14.1
(6) I get upset		30.0	28.9	29.5	29.7	27.7	22.7	25.2
(7) You are bossed around too m	uch	45.0	21.1	33.3	34.7	31.5	23.3	27.4
OPPORTUNITY TO LEARN								
(1) I am happy with how well I do		52.5	65.8	59.0	66.1	70.0	78.5	74.3
(2) I know the sorts of things I do		87.2	87.2	87.2	82.3	85.2	89.7	87.4
(3) I know how to cope with the w(4) I get satisfaction from the work		75.0 42.5	73.7 61.5	74.4 51.9	73.8 59.1	74.3 60.9	79.3 74.5	76.9 67.8
. , •	K I do							
(5) I feel good about my work(6) I can handle my school work		43.6	71.8	57.7	61.6	66.0	79.4	72.7
(7) the work I do is important to m	ne	71.8 41.0	76.9 69.2	74.4 55.1	73.7 62.8	75.5 61.8	80.5 79.6	78.0 70.7
EXTENT TO WHICH SCHOOL IS	HEEFIH							
(1) I like to learn new things	0321 02	77.5	82.1	79.7	85.4	84.3	91.2	87.8
(2) I find my work interesting		26.3	57.9	42.1	45.2	42.9	56.3	49.7
(3) I like all my subjects		17.5	48.7	32.9	35.0	35.6	48.0	41.8
(4) I am genuinely interested in m	ny work	32.5	59.0	45.6	50.6	48.4	62.4	55.5
(5) I learn the things I need to kno	ow .	45.0	79.5	62.0	64.8	68.5	75.0	71.9
(6) my friends and I get together	on our own time to discuss what we learned in class	13.5	10.5	12.0	16.2	13.2	19.1	16.2
EXTENT TO WHICH STUDENT II								
(1) I learn to get along with other		66.7	92.1	79.2	85.6	84.5	89.9	87.2
	ne students even though they may not be my friends	90.0	92.3	91.1	87.8	87.4	94.1	90.7
(3) I have lots of friends	anto in my close helpe me get clong with everyone	87.5	76.9	82.3	82.5	87.9	92.3	90.1
(5) you have to get along even wi	ents in my class helps me get along with everyone	75.0 47.4	89.7 55.3	82.3 51.3	72.5 53.7	71.8 48.8	82.7 57.4	77.3 53.3
(6) I sometimes wish I were differ		33.3	37.8	35.5	41.4	33.9	39.5	36.8
	EIR OWN STATUS WITHIN THE SCHOOL							
(1) I know that people think a lot of		51.3	57.9	54.5	53.3	63.2	69.0	66.1
(2) people come to me for help		42.5	53.8	48.1	52.8	42.3	65.2	54.0
(3) I feel important		50.0	64.1	57.0	56.4	60.1	63.4	61.8
(4) people credit me for what I ca	n do	50.0	79.5	64.6	66.0	65.3	73.3	69.3
(5) teachers ask me to help out		30.0	37.8	33.8	46.1	44.9	52.0	48.5
(6) people think I can do a lot of t	hings	67.5	64.1	65.8	66.4	69.2	69.4	69.3
STUDENTS' PERCEPTION OF T		FF 0	04.6	60.6	75.4	7F 0	95.0	90.0
(1) teachers treat me fairly in clas(2) teachers listen to what I have		55.0 53.5	84.6 74.4	69.6 63.3	75.4 66.0	75.8	85.9 70.6	80.9
(3) teachers are usually fair	io say	52.5 50.0	74.4 69.2	53.3 59.5	66.9 68.3	69.9 71.1	79.6 78.5	74.8 74.9
(4) teachers give me the marks I	deserve	50.0	84.6	67.5	72.7	73.8	82.8	74.9 78.4
(5) teachers help me to do my be		46.2	75.7	60.5	68.0	69.3	78.3	73.9
(6) I like my teachers		63.2	87.2	75.3	71.1	70.9	84.3	77.7
SAFETY AND SECURITY								
(1) I feel safe from personal harm	1	70.0	78.4	74.0	76.0	78.8	83.0	80.9
(2) I'm afraid I might be hurt		12.5	5.3	9.0	13.9	9.2	8.4	9.0
(3) Students seem to hurt each of		50.0	23.7	37.2	32.0	25.5	24.8	25.2
(4) Students pick on each other a	III the time	65.0	50.0	57.7	56.5	43.7	46.1	45.1

Schools with 5 or fewer students will not be displayed.

3/30/2004

Modification Date:

9:45:41AM

Modification Time:

Web Site: http://www.education.gov.nf.ca/sch_rep/2000/index.htm

3



Grade Twelve, 2000-01

(All values are percent agreeing with statements.)

District 1 - Labrador

Number of Students

				Number of Students			
School #: 002	Henry Gordon Academy, Cartwright	 [N=5]		[N=261]	11	N=6,028]	
SCHOOL IS A PLACE WHERE	School data with 5 of	or fewer students		dentiality	-		
		SCHOOL		DIOTRIOT		ROVINCE	T
STUDENT SATISFACTION		Males Females	<u>Total</u>	DISTRICT	<u>Males</u>	<u>Females</u>	Total
(1) I like to be				48.2	49.1	64.0	56.6
(2) I get enjoyment				45.2	44.8	54.6	49.8
(3) I feel great				43.0	42.6	53.5	48.3
(4) I really like to go				29.8	33.3	43.4	38.5
(5) learning is a lot of fun				45.6	41.2	50.9	46.1
(6) I feel happy				64.1	64.7	76.0	70.4 66.1
(7) I feel proud to be a student				65.4	57.3	74.5	00.1
STUDENT DISSATISFACTION (1) I feel restless				50.0	52.6	44.9	48.7
(2) there is nothing exciting to do				48.8	52.6	44.9	46.7
(3) I feel bored				46.6 67.9	65.3	55.8	60.4
(4) I feel sad				17.4	16.5		
						14.1	15.3
(5) I feel lonely				17.6	14.7	13.3	14.1
(6) I get upset				29.7	27.7	22.7	25.2 27.4
(7) You are bossed around too much				34.7	31.5	23.3	27.4
OPPORTUNITY TO LEARN				66.1	70.0	70 F	74.0
(1) I am happy with how well I do				66.1	70.0	78.5	74.3
(2) I know the sorts of things I do well				82.3	85.2	89.7	87.4
(3) I know how to cope with the work				73.8	74.3	79.3	76.9
(4) I get satisfaction from the work I do				59.1	60.9	74.5	67.8
(5) I feel good about my work				61.6	66.0	79.4	72.7
(6) I can handle my school work				73.7	75.5	80.5	78.0
(7) the work I do is important to me				62.8	61.8	79.6	70.7
EXTENT TO WHICH SCHOOL IS USEFU	JL						
(1) I like to learn new things				85.4	84.3	91.2	87.8
(2) I find my work interesting				45.2	42.9	56.3	49.7
(3) I like all my subjects				35.0	35.6	48.0	41.8
(4) I am genuinely interested in my work				50.6	48.4	62.4	55.5
(5) I learn the things I need to know				64.8	68.5	75.0	71.9
(6) my friends and I get together on our of	own time to discuss what we learned in class			16.2	13.2	19.1	16.2
EXTENT TO WHICH STUDENT IDENTIF	IES WITH THE SCHOOL						
(1) I learn to get along with other people				85.6	84.5	89.9	87.2
	ents even though they may not be my friends			87.8	87.4	94.1	90.7
(3) I have lots of friends				82.5	87.9	92.3	90.1
(4) having different kinds of students in n	ny class helps me get along with everyone			72.5	71.8	82.7	77.3
(5) you have to get along even with stude	ents you don't like			53.7	48.8	57.4	53.3
(6) I sometimes wish I were different than	n I am			41.4	33.9	39.5	36.8
STUDENT' PERCEPTION OF THEIR OW	N STATUS WITHIN THE SCHOOL						
(1) I know that people think a lot of me				53.3	63.2	69.0	66.1
(2) people come to me for help				52.8	42.3	65.2	54.0
(3) I feel important				56.4	60.1	63.4	61.8
(4) people credit me for what I can do				66.0	65.3	73.3	69.3
(5) teachers ask me to help out				46.1	44.9	52.0	48.5
(6) people think I can do a lot of things				66.4	69.2	69.4	69.3
STUDENTS' PERCEPTION OF TEACHE	RS						
(1) teachers treat me fairly in class				75.4	75.8	85.9	80.9
(2) teachers listen to what I have to say				66.9	69.9	79.6	74.8
(3) teachers are usually fair				68.3	71.1	78.5	74.9
(4) teachers give me the marks I deserve	9			72.7	73.8	82.8	78.4
(5) teachers help me to do my best				68.0	69.3	78.3	73.9
(6) I like my teachers				71.1	70.9	84.3	77.7
SAFETY AND SECURITY							
(1) I feel safe from personal harm				76.0	78.8	83.0	80.9
(2) I'm afraid I might be hurt				13.9	9.2	8.4	9.0
(3) Students seem to hurt each other a lo	ot			32.0	25.5	24.8	25.2
(4) Students pick on each other all the tir	me			56.5	43.7	46.1	45.1

Schools with 5 or fewer students will not be displayed.

. . .

Modification Time: 3/30/2004 Modification Date:

9:45:41AM



Grade Twelve, 2000-01

(All values are percent agreeing with statements.)

District 1 - Labrador

Number of Students

School #: 012	J.C. Erhardt Memorial, Makkovik		Number of Students						
301001 #. 012	J.C. Efficient Memorial, Markovik	[N=6]		[N=261]	1]	N=6,028]			
SCHOOL IS A PLACE WHERE	School data with 5 c	or fewer students		or reasons of confid		ROVINCE			
STUDENT SATISFACTION		Males Females	<u>Total</u>	DISTRICT	Males	Females	Total		
(1) I like to be			66.7	48.2	49.1	64.0	56.6		
(2) I get enjoyment			40.0	45.2	44.8	54.6	49.8		
(3) I feel great			33.3	43.0	42.6	53.5	48.3		
(4) I really like to go			16.7	29.8	33.3	43.4	38.5		
(5) learning is a lot of fun			66.7	45.6	41.2	50.9	46.1		
(6) I feel happy			60.0	64.1	64.7	76.0	70.4		
(7) I feel proud to be a student			50.0	65.4	57.3	74.5	66.1		
OTUDENT DISCATISE ACTION									
STUDENT DISSATISFACTION (1) I feel restless			E0.0	F0 0	E0.6	44.0	40.7		
			50.0	50.0	52.6	44.9	48.7		
(2) I feel bored			16.7	48.8	52.4	41.2	46.7		
(3) I feel bored			66.7	67.9	65.3	55.8	60.4		
(4) I feel sad			0.0	17.4	16.5	14.1	15.3		
(5) I feel lonely			0.0	17.6	14.7	13.3	14.1		
(6) I get upset			0.0	29.7	27.7	22.7	25.2		
(7) You are bossed around too much			33.3	34.7	31.5	23.3	27.4		
OPPORTUNITY TO LEARN									
(1) I am happy with how well I do			66.7	66.1	70.0	78.5	74.3		
(2) I know the sorts of things I do well			100.0	82.3	85.2	89.7	87.4		
(3) I know how to cope with the work			100.0	73.8	74.3	79.3	76.9		
(4) I get satisfaction from the work I do			33.3	59.1	60.9	74.5	67.8		
(5) I feel good about my work			50.0	61.6	66.0	79.4	72.7		
(6) I can handle my school work			100.0	73.7	75.5	80.5	78.0		
(7) the work I do is important to me			66.7	62.8	61.8	79.6	70.7		
EXTENT TO WHICH SCHOOL IS USEF	:UL								
(1) I like to learn new things			83.3	85.4	84.3	91.2	87.8		
(2) I find my work interesting			66.7	45.2	42.9	56.3	49.7		
(3) I like all my subjects			33.3	35.0	35.6	48.0	41.8		
(4) I am genuinely interested in my work	k		66.7	50.6	48.4	62.4	55.5		
(5) I learn the things I need to know			100.0	64.8	68.5	75.0	71.9		
- · ·	own time to discuss what we learned in class		16.7	16.2	13.2	19.1	16.2		
EXTENT TO WHICH STUDENT IDENTI	FIES WITH THE SCHOOL								
(1) I learn to get along with other people			100.0	85.6	84.5	89.9	87.2		
- · · · · · · · · · · · · · · · · ·	dents even though they may not be my friends		100.0	87.8	87.4	94.1	90.7		
(3) I have lots of friends	ione over though they may not be my mende		83.3	82.5	87.9	92.3	90.1		
	my class helps me get along with everyone		80.0	72.5	71.8	92.3 82.7	77.3		
(5) you have to get along even with stud							53.3		
. , ,			66.7	53.7	48.8	57.4			
(6) I sometimes wish I were different that	an i am		33.3	41.4	33.9	39.5	36.8		
STUDENT' PERCEPTION OF THEIR O	WN STATUS WITHIN THE SCHOOL		40.0	E2 2	62.0	60.0	GC 4		
(1) I know that people think a lot of me			40.0	53.3	63.2	69.0	66.1		
(2) people come to me for help			33.3	52.8	42.3	65.2	54.0		
(3) I feel important			20.0	56.4	60.1	63.4	61.8		
(4) people credit me for what I can do			60.0	66.0	65.3	73.3	69.3		
(5) teachers ask me to help out			66.7	46.1	44.9	52.0	48.5		
(6) people think I can do a lot of things			100.0	66.4	69.2	69.4	69.3		
STUDENTS' PERCEPTION OF TEACH	ERS								
(1) teachers treat me fairly in class			100.0	75.4	75.8	85.9	80.9		
(2) teachers listen to what I have to say	1		83.3	66.9	69.9	79.6	74.8		
(3) teachers are usually fair			83.3	68.3	71.1	78.5	74.9		
(4) teachers give me the marks I deserve	ve		83.3	72.7	73.8	82.8	78.4		
(5) teachers help me to do my best			66.7	68.0	69.3	78.3	73.9		
(6) I like my teachers			40.0	71.1	70.9	84.3	77.7		
SAFETY AND SECURITY									
(1) I feel safe from personal harm			83.3	76.0	78.8	83.0	80.9		
(2) I'm afraid I might be hurt			0.0	13.9	9.2	8.4	9.0		
(3) Students seem to hurt each other a	lot		16.7	32.0	25.5	24.8	25.2		
(4) Students pick on each other all the t			50.0	56.5	43.7	46.1	45.1		
, ,			50.0	30.0	10.7	10.1	10.1		

Schools with 5 or fewer students will not be displayed.



Grade Twelve, 2000-01

(All values are percent agreeing with statements.)

District 1 - Labrador

Number of Students

Sahaal #. 014	Iona Hayan Mamarial Sahaal Nain		Number of Students						
School #: 014	Jens Haven Memorial School, Nain	[N=13]		[N=261]	1]	N=6,028]			
SCHOOL IS A PLACE WHERE	School data with 5	or fewer student		r reasons of conf		ROVINCE			
STUDENT SATISFACTION		Males Female		DISTRICT	Males	Females	Total		
(1) I like to be		90.0	84.6	48.2	49.1	64.0	56.6		
(2) I get enjoyment		80.0	83.3	45.2	44.8	54.6	49.8		
(3) I feel great		70.0	69.2	43.0	42.6	53.5	48.3		
(4) I really like to go		70.0	69.2	29.8	33.3	43.4	38.5		
(5) learning is a lot of fun		100.0	92.3	45.6	41.2	50.9	46.1		
(6) I feel happy		60.0	66.7	64.1	64.7	76.0	70.4		
(7) I feel proud to be a student		70.0	76.9	65.4	57.3	74.5	66.1		
STUDENT DISSATISFACTION									
(1) I feel restless		20.0	15.4	50.0	52.6	44.9	48.7		
(2) there is nothing exciting to do		20.0	15.4	48.8	52.4	41.2	46.7		
(3) I feel bored		50.0	50.0	67.9	65.3	55.8	60.4		
(4) I feel sad		0.0	0.0	17.4	16.5	14.1	15.3		
(5) I feel lonely		20.0	16.7	17.6	14.7	13.3	14.1		
(6) I get upset		10.0	7.7	29.7	27.7	22.7	25.2		
(7) You are bossed around too much		40.0	30.8	34.7	31.5	23.3	27.4		
OPPORTUNITY TO LEARN				00.4	70.0	70.5	740		
(1) I am happy with how well I do		80.0	69.2	66.1	70.0	78.5	74.3		
(2) I know the sorts of things I do well		90.0	91.7	82.3	85.2	89.7	87.4		
(3) I know how to cope with the work		80.0	76.9	73.8	74.3	79.3	76.9		
(4) I get satisfaction from the work I do		80.0	66.7	59.1	60.9	74.5	67.8		
(5) I feel good about my work		90.0	76.9	61.6	66.0	79.4	72.7		
(6) I can handle my school work		90.0	84.6	73.7	75.5	80.5	78.0		
(7) the work I do is important to me		80.0	84.6	62.8	61.8	79.6	70.7		
EXTENT TO WHICH SCHOOL IS USEFU	IL								
(1) I like to learn new things		100.0	100.0	85.4	84.3	91.2	87.8		
(2) I find my work interesting		80.0	61.5	45.2	42.9	56.3	49.7		
(3) I like all my subjects(4) I am genuinely interested in my work		40.0	38.5	35.0	35.6	48.0	41.8		
(5) I learn the things I need to know		77.8 77.8	75.0 81.8	50.6 64.8	48.4 68.5	62.4 75.0	55.5 71.9		
. ,	own time to discuss what we learned in class	30.0	33.3	16.2	13.2	19.1	16.2		
EXTENT TO WHICH CTUDENT IDENTIF	IFO WITH THE COLLOCA								
(1) I learn to get along with other people	ies with the school	100.0	100.0	85.6	84.5	89.9	87.2		
	nts even though they may not be my friends	90.0	76.9	87.8	87.4	94.1	90.7		
(3) I have lots of friends		80.0	83.3	82.5	87.9	92.3	90.1		
* 7	ny class helps me get along with everyone	70.0	69.2	72.5	71.8	82.7	77.3		
(5) you have to get along even with stude		70.0	66.7	53.7	48.8	57.4	53.3		
(6) I sometimes wish I were different than	•	40.0	53.8	41.4	33.9	39.5	36.8		
STUDENT' PERCEPTION OF THEIR OW	IN STATUS WITHIN THE SCHOOL								
(1) I know that people think a lot of me	WOTATOO WITHIN THE CONCOL	80.0	76.9	53.3	63.2	69.0	66.1		
(2) people come to me for help		60.0	50.0	52.8	42.3	65.2	54.0		
(3) I feel important		60.0	61.5	56.4	60.1	63.4	61.8		
(4) people credit me for what I can do		70.0	75.0	66.0	65.3	73.3	69.3		
(5) teachers ask me to help out		90.0	91.7	46.1	44.9	52.0	48.5		
(6) people think I can do a lot of things		70.0	66.7	66.4	69.2	69.4	69.3		
STUDENTS' PERCEPTION OF TEACHE	RS								
(1) teachers treat me fairly in class		80.0	76.9	75.4	75.8	85.9	80.9		
(2) teachers listen to what I have to say		80.0	75.0	66.9	69.9	79.6	74.8		
(3) teachers are usually fair		88.9	90.9	68.3	71.1	78.5	74.9		
(4) teachers give me the marks I deserve	:	80.0	75.0	72.7	73.8	82.8	78.4		
(5) teachers help me to do my best		100.0	92.3	68.0	69.3	78.3	73.9		
(6) I like my teachers		50.0	53.8	71.1	70.9	84.3	77.7		
SAFETY AND SECURITY									
(1) I feel safe from personal harm		70.0	69.2	76.0	78.8	83.0	80.9		
(2) I'm afraid I might be hurt		0.0	0.0	13.9	9.2	8.4	9.0		
(3) Students seem to hurt each other a lo	ot .	20.0	23.1	32.0	25.5	24.8	25.2		
(4) Students pick on each other all the tin		40.0	38.5	56.5	43.7	46.1	45.1		

Schools with 5 or fewer students will not be displayed.



Grade Twelve, 2000-01

(All values are percent agreeing with statements.)

District 1 - Labrador

			1	Number of Students			
School #: 015	Lake Melville School, North West River	[N=5]		[N=261]	1]	N=6,028]	
SCHOOL IS A PLACE WHERE	School data with 5 or fewer	students SCHOOL		r reasons of confi		ROVINCE	
STUDENT SATISFACTION	Male	s Females	<u>Total</u>	DISTRICT	Males	Females	<u>Total</u>
(1) I like to be				48.2	49.1	64.0	56.6
(2) I get enjoyment				45.2	44.8	54.6	49.8
(3) I feel great				43.0	42.6	53.5	48.3
(4) I really like to go				29.8	33.3	43.4	38.5
(5) learning is a lot of fun				45.6	41.2	50.9	46.1
(6) I feel happy				64.1	64.7	76.0	70.4
(7) I feel proud to be a student				65.4	57.3	74.5	66.1
STUDENT DISSATISFACTION (1) I feel restless				50.0	52.6	44.9	48.7
(2) there is nothing exciting to do				48.8	52.4	41.2	46.7
(3) I feel bored				67.9	65.3	55.8	60.4
(4) I feel sad				17.4	16.5	14.1	15.3
(5) I feel lonely				17.6	14.7	13.3	14.1
(6) I get upset				29.7	27.7	22.7	25.2
(7) You are bossed around too much				34.7	31.5	23.3	27.4
OPPORTUNITY TO LEARN							
(1) I am happy with how well I do				66.1	70.0	78.5	74.3
(2) I know the sorts of things I do well				82.3	85.2	89.7	87.4
(3) I know how to cope with the work(4) I get satisfaction from the work I do				73.8 59.1	74.3 60.9	79.3 74.5	76.9 67.8
(5) I feel good about my work							
(6) I can handle my school work				61.6 73.7	66.0	79.4 80.5	72.7 78.0
(7) the work I do is important to me				62.8	75.5 61.8	79.6	70.7
				02.0	01.0	79.0	70.7
(1) I like to learn new things	JL			85.4	84.3	91.2	87.8
(2) I find my work interesting				45.2	42.9	56.3	49.7
(3) I like all my subjects				35.0	35.6	48.0	41.8
(4) I am genuinely interested in my work				50.6	48.4	62.4	55.5
(5) I learn the things I need to know				64.8	68.5	75.0	71.9
(6) my friends and I get together on our of	own time to discuss what we learned in class			16.2	13.2	19.1	16.2
EXTENT TO WHICH STUDENT IDENTIF (1) I learn to get along with other people	IES WITH THE SCHOOL			85.6	84.5	89.9	87.2
- · · · - · · · · · · · · · · · · · · ·	ents even though they may not be my friends			87.8	87.4	94.1	90.7
(3) I have lots of friends	onto even though they may not be my mends			82.5	87.4 87.9	92.3	90.1
	ny class helps me get along with everyone			72.5	71.8	82.7	77.3
(5) you have to get along even with stud				53.7	48.8	57.4	53.3
(6) I sometimes wish I were different tha				41.4	33.9	39.5	36.8
STUDENT' PERCEPTION OF THEIR OV	VN STATUS WITHIN THE SCHOOL						
(1) I know that people think a lot of me				53.3	63.2	69.0	66.1
(2) people come to me for help				52.8	42.3	65.2	54.0
(3) I feel important				56.4	60.1	63.4	61.8
(4) people credit me for what I can do(5) teachers ask me to help out				66.0 46.1	65.3 44.9	73.3 52.0	69.3
(6) people think I can do a lot of things				66.4	69.2	69.4	48.5 69.3
STUDENTS' PERCEPTION OF TEACHE	RS						
(1) teachers treat me fairly in class				75.4	75.8	85.9	80.9
(2) teachers listen to what I have to say				66.9	69.9	79.6	74.8
(3) teachers are usually fair				68.3	71.1	78.5	74.9
(4) teachers give me the marks I deserve	e			72.7	73.8	82.8	78.4
(5) teachers help me to do my best				68.0	69.3	78.3	73.9
(6) I like my teachers				71.1	70.9	84.3	77.7
SAFETY AND SECURITY (1) I feel safe from personal harm				76.0	78.8	83.0	80.9
(2) I'm afraid I might be hurt				13.9	9.2	8.4	9.0
(3) Students seem to hurt each other a le	ot			32.0	25.5	24.8	25.2
(4) Students pick on each other all the til				56.5	43.7	46.1	45.1
					•		

Schools with 5 or fewer students will not be displayed.

3/30/2004

Modification Date:

9:45:41AM

Modification Time:



V

Grade Twelve, 2000-01

(All values are percent agreeing with statements.)

District 1 - Labrador

Number of Students

O ala a al 112 040	Manifestal Pate Laboration Office				Number of Students			
School #: 010	Menihek High, Labrador City		[N=132]		[N=261]	1]	N=6,028]	
SCHOOL IS A PLACE WHER	RE		SCHOOL			Р	ROVINCE	
STUDENT SATISFACTION		Males	<u>Females</u>	<u>Total</u>	DISTRICT	Males	<u>Females</u>	Total
(1) I like to be		37.1	65.6	51.5	48.2	49.1	64.0	56.6
(2) I get enjoyment		45.8	49.2	46.0	45.2	44.8	54.6	49.8
(3) I feel great		41.7	48.3	44.9	43.0	42.6	53.5	48.3
(4) I really like to go		23.3	40.7	31.2	29.8	33.3	43.4	38.5
(5) learning is a lot of fun		34.5	49.2	41.5	45.6	41.2	50.9	46.1
(6) I feel happy		52.5	78.9	66.4	64.1	64.7	76.0	70.4
(7) I feel proud to be a studer	nt	56.1	78.2	68.6	65.4	57.3	74.5	66.1
STUDENT DISSATISFACTIO	ON .							
(1) I feel restless		54.2	53.3	53.2	50.0	52.6	44.9	48.7
(2) there is nothing exciting to	o do	56.7	39.7	48.8	48.8	52.4	41.2	46.7
(3) I feel bored		79.7	65.0	72.2	67.9	65.3	55.8	60.4
(4) I feel sad		31.0	16.7	22.6	17.4	16.5	14.1	15.3
(5) I feel lonely		28.1	20.3	23.0	17.6	14.7	13.3	14.1
(6) I get upset		33.9	33.3	32.8	29.7	27.7	22.7	25.2
(7) You are bossed around to	po much	40.7	30.4	35.5	34.7	31.5	23.3	27.4
OPPORTUNITY TO LEARN								
(1) I am happy with how well		64.4	68.9	66.1	66.1	70.0	78.5	74.3
(2) I know the sorts of things		78.7	76.7	78.1	82.3	85.2	89.7	87.4
(3) I know how to cope with the		65.0	73.3	70.9	73.8	74.3	79.3	76.9
(4) I get satisfaction from the	work I do	61.3	66.7	64.1	59.1	60.9	74.5	67.8
(5) I feel good about my work	(46.6	74.6	61.0	61.6	66.0	79.4	72.7
(6) I can handle my school w	ork	60.7	73.2	68.6	73.7	75.5	80.5	78.0
(7) the work I do is important	to me	57.4	71.4	64.2	62.8	61.8	79.6	70.7
EXTENT TO WHICH SCHOO								
(1) I like to learn new things		78.3	93.2	85.7	85.4	84.3	91.2	87.8
(2) I find my work interesting		39.7	49.2	44.4	45.2	42.9	56.3	49.7
(3) I like all my subjects		28.3	42.4	35.7	35.0	35.6	48.0	41.8
(4) I am genuinely interested	=	38.3	60.0	50.0	50.6	48.4	62.4	55.5
(5) I learn the things I need to		51.7	65.5	59.8	64.8	68.5	75.0	71.9
(6) my friends and I get toget	ther on our own time to discuss what we learned in class	20.7	18.2	18.5	16.2	13.2	19.1	16.2
	NT IDENTIFIES WITH THE SCHOOL	00.0	00.0	00.0	05.0	04.5	00.0	07.0
(1) I learn to get along with of		83.3	88.3	86.6	85.6	84.5	89.9	87.2
	of the students even though they may not be my friends	75.0	93.4	85.2	87.8	87.4	94.1	90.7
(3) I have lots of friends		78.0	83.1	81.6	82.5	87.9	92.3	90.1
	students in my class helps me get along with everyone	60.0	73.3	67.5	72.5	71.8	82.7	77.3
	en with students you don't like	43.9	65.5	52.9	53.7	48.8	57.4	53.3
(6) I sometimes wish I were of	different than I am	37.3	54.5	45.8	41.4	33.9	39.5	36.8
STUDENT' PERCEPTION OF (1) I know that people think a	F THEIR OWN STATUS WITHIN THE SCHOOL	50.9	50.0	49.2	52.2	63.2	69.0	66.1
(2) people come to me for he		50.8 50.0	60.7	49.2 55.1	53.3 52.8	63.2 42.3	65.2	54.0
(3) I feel important	sib.	48.3	59.3	53.6	56.4	60.1	63.4	61.8
	Loop do							
(4) people credit me for what		63.3	67.2	66.1	66.0	65.3	73.3	69.3
(5) teachers ask me to help of(6) people think I can do a lot		44.8 60.3	40.4 69.1	42.1 62.2	46.1 66.4	44.9 69.2	52.0 69.4	48.5 69.3
STUDENTS' PERCEPTION O	DE TEACHERS							
(1) teachers treat me fairly in		64.5	88.3	77.5	75.4	75.8	85.9	80.9
(2) teachers listen to what I h		55.7	71.7	64.1	66.9	69.9	79.6	74.8
(3) teachers are usually fair	10.10 to out	59.3	71.7 78.0	68.5	68.3	71.1	79.6 78.5	74.0
(4) teachers give me the mar	ks I deserve	62.1	82.5	72.7	72.7	73.8	82.8	74.9 78.4
(5) teachers help me to do m		59.3	62.5 73.7	66.4	68.0	73.6 69.3	62.6 78.3	73.9
(6) I like my teachers	ry Desi	68.3	73.7 74.5	72.7	71.1	70.9	78.3 84.3	73.9 77.7
SAFETY AND SECURITY								
(1) I feel safe from personal h	harm	66.7	83.6	75.2	76.0	78.8	83.0	80.9
(2) I'm afraid I might be hurt		20.7	18.5	18.6	13.9	9.2	8.4	9.0
(3) Students seem to hurt ear	ch other a lot	35.1	30.9	31.4	32.0	25.5	24.8	25.2
(4) Students pick on each oth		58.3	62.5	59.8	56.5	43.7	46.1	45.1
, , , , , , , , , , , , , , , , , , ,		55.5	02.0	00.0	33.3	70.7	10.1	70.1

Schools with 5 or fewer students will not be displayed.

8



Grade Twelve, 2000-01

(All values are percent agreeing with statements.)

District 1 - Labrador

Number of Students

School #: 017	Northern Lights Academy, Rigolet		Number of Students						
School #. 017	Notthern Lights Academy, Rigolet	 [N=6]		[N=261]	[1]	N=6,028]			
SCHOOL IS A PLACE WHERE	School data with 5 c				dentiality	ROVINCE			
STUDENT SATISFACTION		Males Females	<u>Total</u>	DISTRICT	Males	Females	Total		
(1) I like to be		<u> Maics</u> <u>1 cmaics</u>	60.0	48.2	49.1	64.0	56.6		
(2) I get enjoyment			100.0	45.2	44.8	54.6	49.8		
(3) I feel great			80.0	43.0	42.6	53.5	48.3		
(4) I really like to go			40.0	29.8	33.3	43.4	38.5		
(5) learning is a lot of fun			80.0	45.6	41.2	50.9	46.1		
(6) I feel happy			80.0	64.1	64.7	76.0	70.4		
(7) I feel proud to be a student			80.0	65.4	57.3	76.0 74.5	66.1		
(7) Fleet producto be a stadem			00.0	00.4	37.3	74.5	00.1		
STUDENT DISSATISFACTION									
(1) I feel restless			20.0	50.0	52.6	44.9	48.7		
(2) there is nothing exciting to do			20.0	48.8	52.4	41.2	46.7		
(3) I feel bored			20.0	67.9	65.3	55.8	60.4		
(4) I feel sad			0.0	17.4	16.5	14.1	15.3		
(5) I feel lonely			0.0	17.6	14.7	13.3	14.1		
(6) I get upset			20.0	29.7	27.7	22.7	25.2		
(7) You are bossed around too much			20.0	34.7	31.5	23.3	27.4		
OPPORTUNITY TO LEARN				20.4	- 0.0	-0 -	740		
(1) I am happy with how well I do			0.08	66.1	70.0	78.5	74.3		
(2) I know the sorts of things I do well			100.0	82.3	85.2	89.7	87.4		
(3) I know how to cope with the work			100.0	73.8	74.3	79.3	76.9		
(4) I get satisfaction from the work I do			80.0	59.1	60.9	74.5	67.8		
(5) I feel good about my work			80.0	61.6	66.0	79.4	72.7		
(6) I can handle my school work			100.0	73.7	75.5	80.5	78.0		
(7) the work I do is important to me			80.0	62.8	61.8	79.6	70.7		
EXTENT TO WHICH SCHOOL IS USEFU	JL		400.0	05.4	04.0	04.0	07.0		
(1) I like to learn new things			100.0	85.4	84.3	91.2	87.8		
(2) I find my work interesting			80.0	45.2	42.9	56.3	49.7		
(3) I like all my subjects			80.0	35.0	35.6	48.0	41.8		
(4) I am genuinely interested in my work			80.0	50.6	48.4	62.4	55.5		
(5) I learn the things I need to know			80.0	64.8	68.5	75.0	71.9		
(6) my friends and I get together on our o	own time to discuss what we learned in class		0.0	16.2	13.2	19.1	16.2		
EXTENT TO WHICH STUDENT IDENTIF	IES WITH THE SCHOOL								
(1) I learn to get along with other people	ies with the school		100.0	85.6	84.5	89.9	87.2		
- · · · · · · · · · · · · · · · · ·	ents even though they may not be my friends		100.0	87.8	87.4	94.1	90.7		
(3) I have lots of friends	The even though they may het be my mende		100.0	82.5	87.9	92.3	90.1		
* *	ny class helps me get along with everyone		80.0	72.5	71.8	92.3 82.7	77.3		
(5) you have to get along even with students in the			60.0	53.7		57.4	53.3		
(6) I sometimes wish I were different that	· ·		20.0	53.7 41.4	48.8	39.5	36.8		
(b) i sometimes wish i were different that	ii i diii		20.0	41.4	33.9	39.5	30.0		
STUDENT' PERCEPTION OF THEIR OW	VN STATUS WITHIN THE SCHOOL								
(1) I know that people think a lot of me			80.0	53.3	63.2	69.0	66.1		
(2) people come to me for help			100.0	52.8	42.3	65.2	54.0		
(3) I feel important			80.0	56.4	60.1	63.4	61.8		
(4) people credit me for what I can do			100.0	66.0	65.3	73.3	69.3		
(5) teachers ask me to help out			80.0	46.1	44.9	52.0	48.5		
(6) people think I can do a lot of things			100.0	66.4	69.2	69.4	69.3		
STUDENTS' PERCEPTION OF TEACHE	RS								
(1) teachers treat me fairly in class			100.0	75.4	75.8	85.9	80.9		
(2) teachers listen to what I have to say			100.0	66.9	69.9	79.6	74.8		
(3) teachers are usually fair			100.0	68.3	71.1	78.5	74.9		
(4) teachers give me the marks I deserve	e		100.0	72.7	73.8	82.8	78.4		
(5) teachers help me to do my best			100.0	68.0	69.3	78.3	73.9		
(6) I like my teachers			60.0	71.1	70.9	84.3	77.7		
CALETY AND SECURITY									
SAFETY AND SECURITY (1) I feel safe from personal harm			100.0	76.0	70.0	02.0	90.0		
(1) I feel safe from personal harm			100.0	76.0	78.8	83.0	80.9		
(2) I'm afraid I might be hurt	ot		0.0	13.9	9.2	8.4	9.0		
(3) Students seem to hurt each other a le			20.0	32.0	25.5	24.8	25.2		
(4) Students pick on each other all the tir	ne		20.0	56.5	43.7	46.1	45.1		

Schools with 5 or fewer students will not be displayed.

Modification Date: Modification Time: 3/30/2004 9:45:41AM



Grade Twelve, 2000-01

(All values are percent agreeing with statements.)

District 1 - Labrador

Number of Students

				Number of Students			
School #: 018	Peenamin McKenzie, Sheshatshit	 [N=1]		[N=261]	[1	N=6,028]	
SCHOOL IS A PLACE WHERE	School data with 5	or fewer students		or reasons of confi		ROVINCE	
				DICTRICT			Tatal
STUDENT SATISFACTION		Males Females	<u>Total</u>	DISTRICT	<u>Males</u>	<u>Females</u>	<u>Total</u>
(1) I like to be				48.2	49.1	64.0	56.6
(2) I get enjoyment				45.2	44.8	54.6	49.8
(3) I feel great				43.0	42.6	53.5	48.3
(4) I really like to go				29.8	33.3	43.4	38.5
(5) learning is a lot of fun				45.6	41.2	50.9	46.1
(6) I feel happy				64.1	64.7	76.0	70.4
(7) I feel proud to be a student				65.4	57.3	74.5	66.1
STUDENT DISSATISFACTION							
(1) I feel restless				50.0	52.6	44.9	48.7
(2) there is nothing exciting to do				48.8	52.4	41.2	46.7
(3) I feel bored				67.9	65.3	55.8	60.4
(4) I feel sad				17.4	16.5	14.1	15.3
(5) I feel lonely				17.6	14.7	13.3	14.1
(6) I get upset				29.7	27.7	22.7	25.2
(7) You are bossed around too much				34.7	31.5	23.3	27.4
OPPORTUNITY TO LEARN							
(1) I am happy with how well I do				66.1	70.0	78.5	74.3
(2) I know the sorts of things I do well				82.3	85.2	89.7	87.4
(3) I know how to cope with the work				73.8	74.3	79.3	76.9
(4) I get satisfaction from the work I do	0			59.1	60.9	74.5	67.8
· · · ·	0						
(5) I feel good about my work				61.6	66.0	79.4	72.7
(6) I can handle my school work				73.7	75.5	80.5	78.0
(7) the work I do is important to me				62.8	61.8	79.6	70.7
EXTENT TO WHICH SCHOOL IS USE	EFUL						
(1) I like to learn new things				85.4	84.3	91.2	87.8
(2) I find my work interesting				45.2	42.9	56.3	49.7
(3) I like all my subjects				35.0	35.6	48.0	41.8
(4) I am genuinely interested in my wo	ork			50.6	48.4	62.4	55.5
(5) I learn the things I need to know				64.8	68.5	75.0	71.9
(6) my friends and I get together on or	ur own time to discuss what we learned in class			16.2	13.2	19.1	16.2
EXTENT TO WHICH STUDENT IDEN	TIFIES WITH THE SCHOOL						
(1) I learn to get along with other peop	ple			85.6	84.5	89.9	87.2
(2) I can get along with most of the stu	udents even though they may not be my friends			87.8	87.4	94.1	90.7
(3) I have lots of friends	, , ,			82.5	87.9	92.3	90.1
	in my class helps me get along with everyone			72.5	71.8	82.7	77.3
(5) you have to get along even with st				53.7	48.8	57.4	53.3
(6) I sometimes wish I were different t				41.4	33.9	39.5	36.8
(b) I sometimes wish I were different t	man i am			41.4	33.9	39.3	30.0
STUDENT' PERCEPTION OF THEIR (1) I know that people think a lot of me	OWN STATUS WITHIN THE SCHOOL			53.3	63.2	69.0	66.1
(2) people come to me for help	-			52.8	42.3	65.2	54.0
(3) I feel important				56.4	60.1	63.4	61.8
(4) people credit me for what I can do				66.0		73.3	69.3
					65.3		
(5) teachers ask me to help out(6) people think I can do a lot of things	S			46.1 66.4	44.9 69.2	52.0 69.4	48.5 69.3
-							
STUDENTS' PERCEPTION OF TEAC	HEK5					05.5	0
(1) teachers treat me fairly in class				75.4	75.8	85.9	80.9
(2) teachers listen to what I have to sa	ay			66.9	69.9	79.6	74.8
(3) teachers are usually fair				68.3	71.1	78.5	74.9
(4) teachers give me the marks I dese	erve			72.7	73.8	82.8	78.4
(5) teachers help me to do my best				68.0	69.3	78.3	73.9
(6) I like my teachers				71.1	70.9	84.3	77.7
SAFETY AND SECURITY							
(1) I feel safe from personal harm				76.0	78.8	83.0	80.9
(2) I'm afraid I might be hurt				13.9	9.2	8.4	9.0
(3) Students seem to hurt each other	a lot			32.0	25.5	24.8	25.2
(4) Students pick on each other all the				56.5	43.7	46.1	45.1
, , , , , , , , , , , , , , , , , , , ,							

Schools with 5 or fewer students will not be displayed.

Web Site: http://www.education.gov.nf.ca/sch_rep/2000/index.htm

10



Grade Twelve, 2000-01

(All values are percent agreeing with statements.)

District 1 - Labrador

Number of Students

School #: 001	St. Peter's All Grade, Black Tickle					
		<u>l=3]</u>	[N=261]	-	l=6,028]	
SCHOOL IS A PLACE WHERE	School data with 5 or fewer stu	idents withheld SCHOOL	for reasons of confi		ROVINCE	
STUDENT SATISFACTION	Males F	emales Total	<u>DISTRICT</u>	<u>Males</u>	<u>Females</u>	<u>Total</u>
(1) I like to be			48.2	49.1	64.0	56.6
(2) I get enjoyment			45.2	44.8	54.6	49.8
(3) I feel great			43.0	42.6	53.5	48.3
(4) I really like to go			29.8	33.3	43.4	38.5
(5) learning is a lot of fun			45.6	41.2	50.9	46.1
(6) I feel happy			64.1	64.7	76.0	70.4
(7) I feel proud to be a student			65.4	57.3	74.5	66.1
STUDENT DISSATISFACTION (1) I feel restless			50.0	52.6	44.9	48.7
(2) there is nothing exciting to do			48.8	52.4	41.2	46.7
(3) I feel bored			67.9	65.3	55.8	60.4
(4) I feel sad			17.4	16.5	14.1	15.3
(5) I feel lonely			17.6	14.7	13.3	14.1
(6) I get upset			29.7	27.7	22.7	25.2
(7) You are bossed around too much			34.7	31.5	23.3	27.4
OPPORTUNITY TO LEARN						
(1) I am happy with how well I do			66.1	70.0	78.5	74.3
(2) I know the sorts of things I do well			82.3	85.2	89.7	87.4
(3) I know how to cope with the work			73.8	74.3	79.3	76.9
(4) I get satisfaction from the work I do			59.1	60.9	74.5	67.8
(5) I feel good about my work			61.6	66.0	79.4	72.7
(6) I can handle my school work			73.7	75.5	80.5	78.0
(7) the work I do is important to me			62.8	61.8	79.6	70.7
EXTENT TO WHICH SCHOOL IS USEFU	L					
(1) I like to learn new things			85.4	84.3	91.2	87.8
(2) I find my work interesting			45.2	42.9	56.3	49.7
(3) I like all my subjects			35.0	35.6	48.0	41.8
(4) I am genuinely interested in my work(5) I learn the things I need to know			50.6 64.8	48.4 68.5	62.4 75.0	55.5 71.9
. ,	wn time to discuss what we learned in class		16.2	13.2	19.1	16.2
EXTENT TO WHICH STUDENT IDENTIFI	ES WITH THE SCHOOL					
(1) I learn to get along with other people	ES WITH THE SCHOOL		85.6	84.5	89.9	87.2
	nts even though they may not be my friends		87.8	87.4	94.1	90.7
(3) I have lots of friends	me even alleagh alley may her so my memae		82.5	87.9	92.3	90.1
(4) having different kinds of students in m	y class helps me get along with everyone		72.5	71.8	82.7	77.3
(5) you have to get along even with stude			53.7	48.8	57.4	53.3
(6) I sometimes wish I were different than	l am		41.4	33.9	39.5	36.8
STUDENT' PERCEPTION OF THEIR OW	N STATUS WITHIN THE SCHOOL					
(1) I know that people think a lot of me			53.3	63.2	69.0	66.1
(2) people come to me for help			52.8	42.3	65.2	54.0
(3) I feel important			56.4	60.1	63.4	61.8
(4) people credit me for what I can do			66.0	65.3	73.3	69.3
(5) teachers ask me to help out			46.1	44.9	52.0	48.5
(6) people think I can do a lot of things			66.4	69.2	69.4	69.3
STUDENTS' PERCEPTION OF TEACHER	RS			== 0		
(1) teachers treat me fairly in class			75.4	75.8	85.9	80.9
(2) teachers listen to what I have to say			66.9	69.9	79.6	74.8
(3) teachers are usually fair			68.3	71.1	78.5	74.9
(4) teachers give me the marks I deserve(5) teachers help me to do my best			72.7 68.0	73.8 69.3	82.8 78.3	78.4 73.9
(6) I like my teachers			71.1	70.9	76.3 84.3	73.9 77.7
.,						
SAFETY AND SECURITY (1) I feel safe from personal harm			76.0	78.8	83.0	80.9
(2) I'm afraid I might be hurt			13.9	9.2	8.4	9.0
(3) Students seem to hurt each other a lot	t		32.0	25.5	24.8	25.2
(4) Students pick on each other all the time	ne		56.5	43.7	46.1	45.1

Schools with 5 or fewer students will not be displayed.

Modification Time: 3/30/2004 Modification Date: 9:45:41AM Web Site: http://www.education.gov.nf.ca/sch_rep/2000/index.htm

11



Grade Twelve, 2000-01

(All values are percent agreeing with statements.)

District 2 - Northern Peninsula/Labrador South

Number of Students

School #: 050 SCHOOL IS A PLACE WHERE STUDENT SATISFACTION (1) I like to be	Basque Memorial, Red Bay School data with 8	[N=4]	201 116	[N=240]	1]	N=6,028]	
STUDENT SATISFACTION	School data with §	or fower students					
		SCHOOL		r reasons of conf		ROVINCE	
				DISTRICT			Total
		Males Females	<u>Total</u>	DISTRICT	<u>Males</u>	<u>Females</u>	Total
()				57.2	49.1	64.0	56.6
(2) I get enjoyment				56.6	44.8	54.6	49.8
(3) I feel great				54.3	42.6	53.5	48.3
(4) I really like to go				43.0	33.3	43.4	38.5
(5) learning is a lot of fun				54.0	41.2	50.9	46.1
(6) I feel happy				72.8	64.7	76.0	70.4
(7) I feel proud to be a student				67.7	57.3	74.5	66.1
STUDENT DISSATISFACTION							
(1) I feel restless				45.7	52.6	44.9	48.7
(2) there is nothing exciting to do				38.8	52.4	41.2	46.7
(3) I feel bored				50.6	65.3	55.8	60.4
(4) I feel sad				13.7	16.5	14.1	15.3
(5) I feel lonely				13.6	14.7	13.3	14.1
(6) I get upset				30.1	27.7	22.7	25.2
(7) You are bossed around too much				27.2	31.5	23.3	27.4
OPPORTUNITY TO LEARN							
(1) I am happy with how well I do				78.5	70.0	78.5	74.3
(2) I know the sorts of things I do well				88.0	85.2	89.7	87.4
(3) I know how to cope with the work				78.4	74.3	79.3	76.9
(4) I get satisfaction from the work I do				71.0	60.9	74.5	67.8
· , •							
(5) I feel good about my work				75.7	66.0	79.4	72.7
(6) I can handle my school work				83.0	75.5	80.5	78.0
(7) the work I do is important to me				78.6	61.8	79.6	70.7
EXTENT TO WHICH SCHOOL IS USEFUL				24.2	24.2	24.0	
(1) I like to learn new things				91.0	84.3	91.2	87.8
(2) I find my work interesting				58.0	42.9	56.3	49.7
(3) I like all my subjects				43.0	35.6	48.0	41.8
(4) I am genuinely interested in my work				59.9	48.4	62.4	55.5
(5) I learn the things I need to know				81.4	68.5	75.0	71.9
(6) my friends and I get together on our owr	n time to discuss what we learned in class			20.4	13.2	19.1	16.2
EXTENT TO WHICH STUDENT IDENTIFIES	S WITH THE SCHOOL						
(1) I learn to get along with other people				89.9	84.5	89.9	87.2
(2) I can get along with most of the students	s even though they may not be my friends			91.9	87.4	94.1	90.7
(3) I have lots of friends				89.8	87.9	92.3	90.1
(4) having different kinds of students in my	class helps me get along with everyone			80.3	71.8	82.7	77.3
(5) you have to get along even with student				59.4	48.8	57.4	53.3
(6) I sometimes wish I were different than I	•			36.1	33.9	39.5	36.8
` '				551.	00.0	00.0	00.0
STUDENT' PERCEPTION OF THEIR OWN (1) I know that people think a lot of me	STATUS WITHIN THE SCHOOL			65.4	63.2	69.0	66.1
(2) people come to me for help				58.6	42.3	65.2	54.0
(3) I feel important				69.2	60.1	63.4	61.8
(4) people credit me for what I can do				73.2	65.3	73.3	69.3
(5) teachers ask me to help out				55.7	44.9	52.0	48.5
(6) people think I can do a lot of things				66.4	69.2	69.4	69.3
STUDENTS' PERCEPTION OF TEACHERS							
(1) teachers treat me fairly in class	•			80.1	75.8	85.9	80.9
(2) teachers listen to what I have to say				78.8	69.9	79.6	74.8
• •							
(3) teachers are usually fair				79.3	71.1	78.5	74.9
(4) teachers give me the marks I deserve				81.3	73.8	82.8	78.4
(5) teachers help me to do my best				79.6	69.3	78.3	73.9
(6) I like my teachers				77.6	70.9	84.3	77.7
SAFETY AND SECURITY (1) I feel safe from personal harm				82.3	78.8	83.0	80.9
(2) I'm afraid I might be hurt				8.5	9.2	8.4	9.0
. ,							
(3) Students seem to hurt each other a lot				21.1	25.5	24.8	25.2
(4) Students pick on each other all the time				39.2	43.7	46.1	45.1

Schools with 5 or fewer students will not be displayed.

12



Grade Twelve, 2000-01

(All values are percent agreeing with statements.)

District 2 - Northern Peninsula/Labrador South

Number of Students

School #: 387	Bayview Regional Collegiate, St. Lunaire				Trainbor of Cidaonio			
3 3 3 3 3 3 3 3 3 3	2a, 110 11 1 togici iai 00 ilogiato, 0ti 2a ilaii 0		[N=17]		[N=240]	[N=6,028]	
SCHOOL IS A PLACE WHERE								
			SCHOOL				PROVINCE	
STUDENT SATISFACTION		· · · · · · · · · · · · · · · · · · ·	<u>Females</u>	<u>Total</u>	DISTRICT	<u>Males</u>	<u>Females</u>	<u>Total</u>
(1) I like to be		66.7	57.1	64.7	57.2	49.1	64.0	56.6
(2) I get enjoyment (3) I feel great		55.6	71.4	64.7	56.6	44.8	54.6	49.8
(4) I really like to go		37.5 33.3	57.1 28.6	50.0 35.3	54.3 43.0	42.6 33.3	53.5 43.4	48.3 38.5
(5) learning is a lot of fun		44.4	71.4	58.8	54.0	41.2	50.9	46.1
(6) I feel happy		66.7	100.0	82.4	72.8	64.7	76.0	70.4
(7) I feel proud to be a student		66.7	85.7	76.5	67.7	57.3	74.5	66.1
STUDENT DISSATISFACTION								
(1) I feel restless		77.8	28.6	52.9	45.7	52.6	44.9	48.7
(2) there is nothing exciting to do		44.4	42.9	41.2	38.8	52.4	41.2	46.7
(3) I feel bored		44.4	57.1	52.9	50.6	65.3	55.8	60.4
(4) I feel sad		0.0	33.3	12.5	13.7	16.5	14.1	15.3
(5) I feel lonely		11.1	33.3	18.8	13.6	14.7	13.3	14.1
(6) I get upset		11.1	42.9	23.5	30.1	27.7	22.7	25.2
(7) You are bossed around too m	nuch	22.2	14.3	17.6	27.2	31.5	23.3	27.4
OPPORTUNITY TO LEARN								
(1) I am happy with how well I do		66.7	71.4	70.6	78.5	70.0	78.5	74.3
(2) I know the sorts of things I do	well	66.7	100.0	82.4	88.0	85.2	89.7	87.4
(3) I know how to cope with the w	vork	66.7	100.0	82.4	78.4	74.3	79.3	76.9
(4) I get satisfaction from the wor	k I do	66.7	42.9	58.8	71.0	60.9	74.5	67.8
(5) I feel good about my work		55.6	71.4	64.7	75.7	66.0	79.4	72.7
(6) I can handle my school work		55.6	100.0	76.5	83.0	75.5	80.5	78.0
(7) the work I do is important to n	ne	55.6	85.7	70.6	78.6	61.8	79.6	70.7
EXTENT TO WHICH SCHOOL IS	SUSEFUL							
(1) I like to learn new things		87.5	100.0	93.8	91.0	84.3	91.2	87.8
(2) I find my work interesting		50.0	57.1	56.3	58.0	42.9	56.3	49.7
(3) I like all my subjects		22.2	42.9	35.3	43.0	35.6	48.0	41.8
(4) I am genuinely interested in m		33.3	57.1	47.1	59.9	48.4	62.4	55.5
(5) I learn the things I need to know (6) my friends and I get together		55.6	85.7	70.6	81.4	68.5	75.0	71.9
(b) my menus and i get together	on our own time to discuss what we learned in class	22.2	28.6	29.4	20.4	13.2	19.1	16.2
EXTENT TO WHICH STUDENT I								
(1) I learn to get along with other		100.0	85.7	88.2	89.9	84.5	89.9	87.2
	ne students even though they may not be my friends	88.9	85.7	88.2	91.9	87.4	94.1	90.7
(3) I have lots of friends (4) having different kinds of students	ents in my class helps me get along with everyone	100.0	85.7 71.4	94.1	89.8	87.9	92.3 82.7	90.1
(5) you have to get along even w		77.8 88.9	71.4	76.5 76.5	80.3 59.4	71.8 48.8	57.4	77.3 53.3
(6) I sometimes wish I were differ	•	33.3	57.1	41.2	36.1	33.9	39.5	36.8
(0) 1 0001		00.0	07.1		00.1	00.0	00.0	00.0
STUDENT' PERCEPTION OF TH (1) I know that people think a lot	IEIR OWN STATUS WITHIN THE SCHOOL	88.9	42.9	70.6	65.4	63.2	69.0	66.1
(2) people come to me for help	of file	66.9 44.4	42.9 85.7	70.6 64.7	58.6	42.3	65.2	54.0
(3) I feel important		66.7	50.0	62.5	69.2	60.1	63.4	61.8
(4) people credit me for what I ca	an do	66.7	71.4	70.6	73.2	65.3	73.3	69.3
(5) teachers ask me to help out		44.4	42.9	47.1	55.7	44.9	52.0	48.5
(6) people think I can do a lot of t	things	66.7	71.4	70.6	66.4	69.2	69.4	69.3
STUDENTS' PERCEPTION OF T	FACHERS							
(1) teachers treat me fairly in class		77.8	100.0	88.2	80.1	75.8	85.9	80.9
(2) teachers listen to what I have		66.7	100.0	82.4	78.8	69.9	79.6	74.8
(3) teachers are usually fair		88.9	100.0	94.1	79.3	71.1	78.5	74.9
(4) teachers give me the marks I	deserve	77.8	85.7	82.4	81.3	73.8	82.8	78.4
(5) teachers help me to do my be	est	77.8	100.0	88.2	79.6	69.3	78.3	73.9
(6) I like my teachers		66.7	100.0	82.4	77.6	70.9	84.3	77.7
SAFETY AND SECURITY								
(1) I feel safe from personal harm	ı	66.7	85.7	76.5	82.3	78.8	83.0	80.9
(2) I'm afraid I might be hurt		0.0	0.0	0.0	8.5	9.2	8.4	9.0
(3) Students seem to hurt each o		0.0	42.9	23.5	21.1	25.5	24.8	25.2
(4) Students pick on each other a	ail the time	55.6	71.4	64.7	39.2	43.7	46.1	45.1

Schools with 5 or fewer students will not be displayed.

13



Grade Twelve, 2000-01

(All values are percent agreeing with statements.)

District 2 - Northern Peninsula/Labrador South

Number of Students

					Number of Students			
School #: 027	Canon Richards High School, Flower's Cove		[N=26]		[N=240]		N=6,028]	
SCHOOL IS A PLACE WHERE			[14-20]		[N=240]	ı	11-0,020]	
SCHOOL IS A PLACE WHERE			SCHOOL			F	PROVINCE	
STUDENT SATISFACTION		Males	Females	Total	DISTRICT	Males	<u>Females</u>	Total
(1) I like to be		23.1	90.9	54.2	57.2	49.1	64.0	56.6
(2) I get enjoyment		30.8	72.7	50.0	56.6	44.8	54.6	49.8
(3) I feel great		15.4	100.0	54.2	54.3	42.6	53.5	48.3
(4) I really like to go		7.7	63.6	33.3	43.0	33.3	43.4	38.5
(5) learning is a lot of fun		50.0	80.0	63.6	54.0	41.2	50.9	46.1
(6) I feel happy		38.5	90.9	62.5	72.8	64.7	76.0	70.4
(7) I feel proud to be a student		30.8	90.9	58.3	67.7	57.3	74.5	66.1
STUDENT DISSATISFACTION								
(1) I feel restless		61.5	36.4	50.0	45.7	52.6	44.9	48.7
(2) there is nothing exciting to do		50.0	0.0	27.3	38.8	52.4	41.2	46.7
(3) I feel bored		53.8	36.4	45.8	50.6	65.3	55.8	60.4
(4) I feel sad		38.5	0.0	20.8	13.7	16.5	14.1	15.3
(5) I feel lonely		23.1	9.1	16.7	13.6	14.7	13.3	14.1
(6) I get upset		46.2	9.1	29.2	30.1	27.7	22.7	25.2
(7) You are bossed around too much		15.4	27.3	20.8	27.2	31.5	23.3	27.4
OPPORTUNITY TO LEARN								
OPPORTUNITY TO LEARN (1) I am happy with how well I do		53.8	80.0	65.2	78.5	70.0	78.5	74.3
(2) I know the sorts of things I do well		69.2	90.9	79.2	88.0	85.2	89.7	87.4
(3) I know how to cope with the work		53.8	81.8	66.7	78.4	74.3	79.3	76.9
(4) I get satisfaction from the work I do		46.2	90.9	66.7	71.0	60.9	74.5	67.8
· , •								
(5) I feel good about my work		50.0	81.8	65.2	75.7	66.0	79.4	72.7
(6) I can handle my school work(7) the work I do is important to me		50.0	81.8	65.2	83.0	75.5	80.5	78.0
(7) the work rad is important to me		58.3	100.0	78.3	78.6	61.8	79.6	70.7
EXTENT TO WHICH SCHOOL IS USEF	UL							
(1) I like to learn new things		75.0	100.0	87.0	91.0	84.3	91.2	87.8
(2) I find my work interesting		23.1	90.0	52.2	58.0	42.9	56.3	49.7
(3) I like all my subjects		38.5	72.7	54.2	43.0	35.6	48.0	41.8
(4) I am genuinely interested in my work		15.4	90.9	50.0	59.9	48.4	62.4	55.5
(5) I learn the things I need to know	and Control Program Hart and Lance I Condess	69.2	90.9	79.2	81.4	68.5	75.0	71.9
(6) my friends and i get together on our f	own time to discuss what we learned in class	0.0	40.0	17.4	20.4	13.2	19.1	16.2
EXTENT TO WHICH STUDENT IDENTIF								
(1) I learn to get along with other people		61.5	90.9	75.0	89.9	84.5	89.9	87.2
	ents even though they may not be my friends	76.9	90.9	83.3	91.9	87.4	94.1	90.7
(3) I have lots of friends		69.2	100.0	83.3	89.8	87.9	92.3	90.1
	my class helps me get along with everyone	61.5	100.0	79.2	80.3	71.8	82.7	77.3
(5) you have to get along even with stud	•	46.2	72.7	58.3	59.4	48.8	57.4	53.3
(6) I sometimes wish I were different tha	n I am	46.2	27.3	37.5	36.1	33.9	39.5	36.8
STUDENT' PERCEPTION OF THEIR OV	VN STATUS WITHIN THE SCHOOL							
(1) I know that people think a lot of me		41.7	81.8	60.9	65.4	63.2	69.0	66.1
(2) people come to me for help		30.8	60.0	43.5	58.6	42.3	65.2	54.0
(3) I feel important		46.2	90.9	66.7	69.2	60.1	63.4	61.8
(4) people credit me for what I can do		46.2	81.8	62.5	73.2	65.3	73.3	69.3
(5) teachers ask me to help out		46.2	63.6	54.2	55.7	44.9	52.0	48.5
(6) people think I can do a lot of things		53.8	81.8	66.7	66.4	69.2	69.4	69.3
STUDENTS' PERCEPTION OF TEACHE	ERS							
(1) teachers treat me fairly in class		61.5	90.9	75.0	80.1	75.8	85.9	80.9
(2) teachers listen to what I have to say		61.5	90.9	75.0	78.8	69.9	79.6	74.8
(3) teachers are usually fair		46.2	90.9	66.7	79.3	71.1	78.5	74.9
(4) teachers give me the marks I deserve	e	66.7	90.9	78.3	81.3	73.8	82.8	78.4
(5) teachers help me to do my best		76.9	100.0	87.5	79.6	69.3	78.3	73.9
(6) I like my teachers		46.2	90.9	66.7	77.6	70.9	84.3	77.7
SAFETY AND SECURITY								
(1) I feel safe from personal harm		69.2	100.0	83.3	82.3	78.8	83.0	80.9
(2) I'm afraid I might be hurt		7.7	9.1	8.3	8.5	9.2	8.4	9.0
(3) Students seem to hurt each other a le	ot	15.4	9.1	12.5	21.1	25.5	24.8	25.2
(4) Students pick on each other all the til		23.1	27.3	25.0	39.2	43.7	46.1	45.1
(,		20.1	2	20.0	55.2		10.1	10.1

Schools with 5 or fewer students will not be displayed.

3/30/2004

Modification Date:

9:45:41AM

Modification Time:

Web Site: http://www.education.gov.nf.ca/sch_rep/2000/index.htm

14



Grade Twelve, 2000-01

(All values are percent agreeing with statements.)

District 2 - Northern Peninsula/Labrador South

Number of Students

School #: 046	D.C. Young School, Port Hope Simpson					
		[N=9]	[N=240]	[N	l=6,028]	
SCHOOL IS A PLACE WHERE	School data with 5	or fewer students withheld fo SCHOOL	r reasons of conf		ROVINCE	
STUDENT SATISFACTION		Males Females Total	DISTRICT	Males	<u>Females</u>	Total
(1) I like to be		77.8	57.2	49.1	64.0	56.6
(2) I get enjoyment		100.0	56.6	44.8	54.6	49.8
(3) I feel great		66.7	54.3	42.6	53.5	48.3
(4) I really like to go		44.4	43.0	33.3	43.4	38.5
(5) learning is a lot of fun		77.8	54.0	41.2	50.9	46.1
(6) I feel happy		88.9	72.8	64.7	76.0	70.4
(7) I feel proud to be a student		77.8	67.7	57.3	74.5	66.1
STUDENT DISSATISFACTION						
(1) I feel restless		12.5	45.7	52.6	44.9	48.7
(2) there is nothing exciting to do		22.2	38.8	52.4	41.2	46.7
(3) I feel bored		33.3	50.6	65.3	55.8	60.4
(4) I feel sad		11.1	13.7	16.5	14.1	15.3
(5) I feel lonely		11.1	13.6	14.7	13.3	14.1
(6) I get upset		11.1	30.1	27.7	22.7	25.2
(7) You are bossed around too much		0.0	27.2	31.5	23.3	27.4
OPPORTUNITY TO LEARN						
(1) I am happy with how well I do		75.0	78.5	70.0	78.5	74.3
(2) I know the sorts of things I do well		100.0	88.0	85.2	89.7	87.4
(3) I know how to cope with the work		100.0	78.4	74.3	79.3	76.9
(4) I get satisfaction from the work I do		88.9	71.0	60.9	74.5	67.8
(5) I feel good about my work		100.0	75.7	66.0	79.4	72.7
(6) I can handle my school work		100.0	83.0	75.5	80.5	78.0
(7) the work I do is important to me		100.0	78.6	61.8	79.6	70.7
EXTENT TO WHICH SCHOOL IS USEFU	UL					
(1) I like to learn new things		100.0	91.0	84.3	91.2	87.8
(2) I find my work interesting		77.8	58.0	42.9	56.3	49.7
(3) I like all my subjects		66.7	43.0	35.6	48.0	41.8
(4) I am genuinely interested in my work		66.7	59.9	48.4	62.4	55.5
(5) I learn the things I need to know		100.0	81.4	68.5	75.0	71.9
(6) my friends and I get together on our	own time to discuss what we learned in class	22.2	20.4	13.2	19.1	16.2
EXTENT TO WHICH STUDENT IDENTIF	FIES WITH THE SCHOOL					
(1) I learn to get along with other people		100.0	89.9	84.5	89.9	87.2
(2) I can get along with most of the stude	ents even though they may not be my friends	88.9	91.9	87.4	94.1	90.7
(3) I have lots of friends		88.9	89.8	87.9	92.3	90.1
(4) having different kinds of students in r	ny class helps me get along with everyone	88.9	80.3	71.8	82.7	77.3
(5) you have to get along even with stud	ents you don't like	33.3	59.4	48.8	57.4	53.3
(6) I sometimes wish I were different tha	n I am	22.2	36.1	33.9	39.5	36.8
STUDENT' PERCEPTION OF THEIR OV	VN STATUS WITHIN THE SCHOOL					
(1) I know that people think a lot of me		44.4	65.4	63.2	69.0	66.1
(2) people come to me for help		66.7	58.6	42.3	65.2	54.0
(3) I feel important		66.7	69.2	60.1	63.4	61.8
(4) people credit me for what I can do		77.8	73.2	65.3	73.3	69.3
(5) teachers ask me to help out		100.0	55.7	44.9	52.0	48.5
(6) people think I can do a lot of things		66.7	66.4	69.2	69.4	69.3
STUDENTS' PERCEPTION OF TEACHE	ers				. –	
(1) teachers treat me fairly in class		100.0	80.1	75.8	85.9	80.9
(2) teachers listen to what I have to say		100.0	78.8	69.9	79.6	74.8
(3) teachers are usually fair		100.0	79.3	71.1	78.5	74.9
(4) teachers give me the marks I deserve	e	100.0	81.3	73.8	82.8	78.4
(5) teachers help me to do my best		88.9	79.6	69.3	78.3	73.9
(6) I like my teachers		100.0	77.6	70.9	84.3	77.7
SAFETY AND SECURITY		400.0	00.0	70.0	82.0	00.0
(1) I feel safe from personal harm		100.0	82.3	78.8	83.0	80.9
(2) I'm afraid I might be hurt	-4	0.0	8.5	9.2	8.4	9.0
(3) Students seem to hurt each other all		22.2	21.1	25.5	24.8	25.2
(4) Students pick on each other all the til	me	33.3	39.2	43.7	46.1	45.1

Schools with 5 or fewer students will not be displayed.

15

Modification Time: 3/30/2004 Modification Date:

9:45:41AM



Grade Twelve, 2000-01

(All values are percent agreeing with statements.)

District 2 - Northern Peninsula/Labrador South

Number of Students

					Number of Students			
School #: 052	Harriot Curtis Collegiate, St. Anthony		 [N=44]		[N=240]	1]	N=6,028]	
SCHOOL IS A PLACE WHERE			SCHOOL			D	ROVINCE	
		Malaa		Tatal	DICTRICT			Tatal
STUDENT SATISFACTION			<u>Females</u>	<u>Total</u>	DISTRICT	<u>Males</u>	<u>Females</u>	<u>Total</u>
(1) I like to be		23.8	60.9	43.2	57.2	49.1	64.0	56.6
(2) I get enjoyment		42.9	59.1	51.2	56.6	44.8	54.6	49.8
(3) I feel great		28.6	56.5	43.2	54.3	42.6	53.5	48.3
(4) I really like to go		25.0	34.8	30.2	43.0	33.3	43.4	38.5
(5) learning is a lot of fun		14.3	43.5	29.5	54.0	41.2	50.9	46.1
(6) I feel happy(7) I feel proud to be a student		47.6 45.0	73.9 72.7	61.4 59.5	72.8 67.7	64.7 57.3	76.0 74.5	70.4 66.1
(.)		10.0	,,	00.0	01.1	07.0	7 1.0	00.1
STUDENT DISSATISFACTION								
(1) I feel restless		71.4	47.8	59.1	45.7	52.6	44.9	48.7
(2) there is nothing exciting to do		66.7	47.8	56.8	38.8	52.4	41.2	46.7
(3) I feel bored		85.7	56.5	70.5	50.6	65.3	55.8	60.4
(4) I feel sad		14.3	4.5	9.3	13.7	16.5	14.1	15.3
(5) I feel lonely		14.3	13.0	13.6	13.6	14.7	13.3	14.1
(6) I get upset		42.9	21.7	31.8	30.1	27.7	22.7	25.2
(7) You are bossed around too much		42.9	21.7	31.8	27.2	31.5	23.3	27.4
OPPORTUNITY TO LEARN								
(1) I am happy with how well I do		71.4	90.9	81.4	78.5	70.0	78.5	74.3
(2) I know the sorts of things I do well		95.2	95.7	95.5	88.0	85.2	89.7	87.4
(3) I know how to cope with the work		81.0	87.0	84.1	78.4	74.3	79.3	76.9
(4) I get satisfaction from the work I do		76.2	73.9	75.0	71.0	60.9	74.5	67.8
(5) I feel good about my work		76.2	82.6	79.5	75.7	66.0	79.4	72.7
(6) I can handle my school work		76.2		84.1	83.0	75.5	80.5	78.0
(7) the work I do is important to me		65.0	91.3 81.8	73.8	78.6	61.8	79.6	70.7
(7) the work rad is important to me		03.0	01.0	73.0	70.0	01.0	7 9.0	70.7
EXTENT TO WHICH SCHOOL IS USEF	UL							
(1) I like to learn new things		85.7	91.3	88.6	91.0	84.3	91.2	87.8
(2) I find my work interesting		52.4	52.2	52.3	58.0	42.9	56.3	49.7
(3) I like all my subjects		28.6	30.4	29.5	43.0	35.6	48.0	41.8
(4) I am genuinely interested in my work		42.9	73.9	59.1	59.9	48.4	62.4	55.5
(5) I learn the things I need to know		71.4	77.3	74.4	81.4	68.5	75.0	71.9
(6) my friends and I get together on our	own time to discuss what we learned in class	20.0	18.2	19.0	20.4	13.2	19.1	16.2
EXTENT TO WHICH STUDENT IDENTIF	TIES WITH THE SCHOOL							
(1) I learn to get along with other people		85.7	91.3	88.6	89.9	84.5	89.9	87.2
	ents even though they may not be my friends	85.7	100.0	93.2	91.9	87.4	94.1	90.7
(3) I have lots of friends	one even alough aloy may not so my monuc	95.2	95.7	95.5	89.8	87.9	92.3	90.1
• •	my class helps me get along with everyone	71.4	82.6	77.3	80.3	71.8	82.7	77.3
(5) you have to get along even with stud		40.0	43.5	41.9	59.4	48.8	57.4	53.3
(6) I sometimes wish I were different that		42.9	27.3	34.9	36.1	33.9	39.5	36.8
(-,			20	0	55	00.0	00.0	00.0
STUDENT' PERCEPTION OF THEIR OV	VN STATUS WITHIN THE SCHOOL							
(1) I know that people think a lot of me		55.0	59.1	57.1	65.4	63.2	69.0	66.1
(2) people come to me for help		38.1	68.2	53.5	58.6	42.3	65.2	54.0
(3) I feel important		55.0	56.5	55.8	69.2	60.1	63.4	61.8
(4) people credit me for what I can do		66.7	82.6	75.0	73.2	65.3	73.3	69.3
(5) teachers ask me to help out		28.6	45.5	37.2	55.7	44.9	52.0	48.5
(6) people think I can do a lot of things		66.7	76.2	71.4	66.4	69.2	69.4	69.3
STUDENTS' PERCEPTION OF TEACHE	RS							
(1) teachers treat me fairly in class		76.2	82.6	79.5	80.1	75.8	85.9	80.9
(2) teachers listen to what I have to say		71.4	78.3	75.0	78.8	69.9	79.6	74.8
(3) teachers are usually fair		66.7	82.6	75.0	79.3	71.1	78.5	74.9
(4) teachers give me the marks I deserve	e	81.0	78.3	79.5	81.3	73.8	82.8	78.4
(5) teachers help me to do my best		55.0	65.2	60.5	79.6	69.3	78.3	73.9
(6) I like my teachers		66.7	87.0	77.3	77.6	70.9	84.3	77.7
SAFETY AND SECURITY		05.7	00.4	06.0	90.0	70.0	00.0	90.0
(1) I feel safe from personal harm (2) I'm afraid I might be hurt		85.7	86.4	86.0 0.0	82.3	78.8	83.0	80.9
(3) Students seem to hurt each other a	ot	0.0	0.0		8.5	9.2 25.5	8.4	9.0
(4) Students seem to nurt each other a li		0.0	21.7	11.4	21.1	25.5	24.8	25.2 45.1
(7) Students plok on each other all the ti	IIIG	33.3	30.4	31.8	39.2	43.7	46.1	45.1

Schools with 5 or fewer students will not be displayed.

3/30/2004

Modification Date:

9:45:41AM

Modification Time:

Web Site: http://www.education.gov.nf.ca/sch_rep/2000/index.htm

16



Grade Twelve, 2000-01

(All values are percent agreeing with statements.)

District 2 - Northern Peninsula/Labrador South

Number of Students

1 1 1 1 2 2 3 2 3 3 3 3 4 5 5 5 5 6 6 6 6 6 6	School #: 024	James Cook Memorial, Cook's Harbour					
SCHOOL SATISFACTION Mailes Emailes Internation			[N=2]	[N=240]	[]	l=6,028]	
(f) like to be	SCHOOL IS A PLACE WHERE	School data with 5 or		for reasons of conf		ROVINCE	
(f) like lo be	STUDENT SATISFACTION		Males Females Total	DISTRICT			Total
				·	· · · · · · · · · · · · · · · · · · ·		56.6
	* 7						49.8
4) realy like to go 43,0 33, 43,4 35 35,0 34,6 36,0 34,6 36,0 34,6 36,0 34,6 36,0 34,6 36,0 34,6 36,0 34,6 36,0 34,6 36,0 34,6 36,0 34,6 36,0 34,6 36,0 34,6 36,0 34,6 34							48.3
So So So So So So So So	· ·						
	- · ·						38.5
	, ,						46.1
STUDENT DISATISFACTION							70.4
1 Indirestations 45,7 52,6 44,9 44 44 44 44 44 44	(7) I feel proud to be a student			67.7	57.3	74.5	66.1
C2 There is nothing exciting to do \$38.8 \$22.4 41.2 4 4 4 4 4 4 4 4 4				45.7	50.0	44.0	40.7
Signate Sign	* *						48.7
							46.7
				50.6	65.3	55.8	60.4
	(4) I feel sad			13.7	16.5	14.1	15.3
	(5) I feel lonely			13.6	14.7	13.3	14.1
PPORTUNITY TO LEARN	(6) I get upset			30.1	27.7	22.7	25.2
1) Iam happy with how well I do 78.5 70.0 79.5 70.0 7	(7) You are bossed around too much			27.2	31.5	23.3	27.4
	OPPORTUNITY TO LEARN						
	(1) I am happy with how well I do			78.5	70.0	78.5	74.3
4) get satisfaction from the work I do 71,0 60,9 74,5 65 75,6 60,0 79,4 65 16e good about my work 83,0 75,5 80,5 75,6 80,5	(2) I know the sorts of things I do well			88.0	85.2	89.7	87.4
4) get satisfaction from the work I do 71,0 60,9 74,5 65 75,6 60,0 79,4 65 16e good about my work 83,0 75,5 80,5 75,6 80,5	· ·			78.4	74.3	79.3	76.9
							67.8
	.,						72.7
							78.0
1) like to learn new things 91.0 84.3 91.2 84 22 84 23 16 16 16 16 16 16 16 1	(7) the work I do is important to me			78.6	61.8	79.6	70.7
2) I find my work interesting		L		24.2	04.0	04.0	07.0
3 1 like all my subjects	. ,						87.8
4) I am genuinely interested in my work 59.9 48.4 62.4 67.5 75.0 75.0 75.0 18 am the things I need to know 6.0 my friends and I get together on our own time to discuss what we learned in class 20.4 13.2 19.1 1.0							49.7
(5) I learn the things I need to know (6) my friends and I get together on our own time to discuss what we learned in class 20.4 13.2 19.1 19.1 19.1 19.1 19.1 19.1 19.1 19							41.8
STUDENT PERCEPTION OF THEIR OWN STATUS WITHIN THE SCHOOL The with the students of me state and a last of me st							55.5
EXTENT TO WHICH STUDENT IDENTIFIES WITH THE SCHOOL (1) I learn to get along with other people 89.9 84.5 89.9 84.1 89.9 84.1 89.9 84.1 89.9 84.1 89.9 84.1 89.9 87.4 94.1 99.1 87.4 94.1 99.1 87.4 94.1 99.1 87.4 94.1 99.1 87.4 94.1 99.1 87.4 94.1 99.1 87.4 94.1 99.1 89.8 87.9 92.3 94.1 99.1 99.2	. ,			81.4	68.5	75.0	71.9
1) I learn to get along with other people 89.9 84.5 89.9 84.5 89.9 84.5 89.9 84.5 89.9 84.5 89.9 84.5 89.9 84.5 89.9 84.5 89.9 84.5 89.9 84.5 89.9 84.5 89.8 87.9 92.3 94.1 89.8 87.9 92.3 94.1 89.8 87.9 92.3 94.1 89.8 89.8 87.9 92.3 94.1 89.8 89.8 87.9 92.3 94.1 89.8 89.8 87.9 92.3 94.1 89.8 89.8 87.9 92.3 94.1 89.8 89.8 87.9 92.3 94.1 89.8 89.8 87.9 92.3 94.1 89.8 89.9 89.8 87.9 92.3 99.8 89.8 87.9 92.3 99.8 89.8 87.9 92.3 99.8 89.8 87.9 92.3 99.8 89.8 87.9 92.3 99.2 99.3 99.8 89.8 87.9 92.3 99.2 99.3 99.8 89.8 87.9 92.3 99.2 99.3 99.8 89.8 87.9 92.3 99.2	(6) my friends and I get together on our o	wn time to discuss what we learned in class		20.4	13.2	19.1	16.2
		ES WITH THE SCHOOL					
3) I have lots of friends 89.8 87.9 92.3 99.4 40 40 40 40 40 40 40	(1) I learn to get along with other people			89.9	84.5	89.9	87.2
(4) having different kinds of students in my class helps me get along with everyone 80.3 71.8 82.7 7 (5) you have to get along even with students you don't like 59.4 48.8 57.4 5 (6) I sometimes wish I were different than I am 36.1 33.9 39.5 3 STUDENT' PERCEPTION OF THEIR OWN STATUS WITHIN THE SCHOOL (1) I know that people think a lot of me 65.4 63.2 69.0 6 (2) people come to me for help 58.6 42.3 65.2 5 (3) I feel imnortant 69.2 60.1 63.4 6 (4) people credit me for what I can do 73.2 65.3 73.3 6 (5) teachers sak me to help out 55.7 44.9 52.0 4 (6) people think I can do a lot of things 66.4 69.2 69.4 6 STUDENTS' PERCEPTION OF TEACHERS (1) teachers treat me fairly in class 80.1 75.8 85.9 8 (2) teachers listen to what I have to say 78.8 69.9 79.6 7 (3) teachers are usually fair 79.3 71.1 78.5 7	(2) I can get along with most of the studer	nts even though they may not be my friends		91.9	87.4	94.1	90.7
(5) you have to get along even with students you don't like 59.4 48.8 57.4 5.6 (6) I sometimes wish I were different than I am 36.1 33.9 39.5 3 STUDENT' PERCEPTION OF THEIR OWN STATUS WITHIN THE SCHOOL (1) I know that people think a lot of me 65.4 63.2 69.0 6 (2) people come to me for help 58.6 42.3 65.2 5 (3) I feel important 69.2 60.1 63.4 6 (4) people credit me for what I can do 73.2 65.3 73.3 6 (5) teachers ask me to help out 55.7 44.9 52.0 4 (6) people think I can do a lot of things 66.4 69.2 69.4 6 STUDENTS' PERCEPTION OF TEACHERS (1) teachers treat me fairly in class 80.1 75.8 85.9 8 (2) teachers listen to what I have to say 78.8 69.9 79.6 7 (3) teachers are usually fair 79.3 71.1 78.5 7 (5) teachers help me to do my best 79.6 69.3 78.3 7 (5) teachers help me to do my best	(3) I have lots of friends			89.8	87.9	92.3	90.1
(5) you have to get along even with students you don't like 59.4 48.8 57.4 5 (6) I sometimes wish I were different than I am 36.1 33.9 39.5 3 STUDENT' PERCEPTION OF THEIR OWN STATUS WITHIN THE SCHOOL (1) I know that people think a lot of me 65.4 63.2 69.0 6 (2) people come to me for help 58.6 42.3 65.2 5 (3) I feel important 69.2 60.1 63.4 6 (4) people credit me for what I can do 73.2 65.3 73.3 6 (5) teachers ask me to help out 55.7 44.9 52.0 4 (6) people think I can do a lot of things 66.4 69.2 69.4 6 STUDENTS' PERCEPTION OF TEACHERS (1) teachers treat me fairly in class 80.1 75.8 85.9 8 (2) teachers listen to what I have to say 78.8 69.9 79.6 7 (3) teachers are usually fair 79.3 71.1 78.5 7 (5) teachers help me to do my best 79.6 69.3 78.3 7 (6) I like my tea	(4) having different kinds of students in m	y class helps me get along with everyone		80.3	71.8	82.7	77.3
STUDENT' PERCEPTION OF THEIR OWN STATUS WITHIN THE SCHOOL (1) I know that people think a lot of me	(5) you have to get along even with stude	ents you don't like				57.4	53.3
(1) I know that people think a lot of me 65.4 63.2 69.0 6 (2) people come to me for help 58.6 42.3 65.2 5 (3) I feel important 69.2 60.1 63.4 6 (4) people credit me for what I can do 73.2 65.3 73.3 6 (5) teachers ask me to help out 55.7 44.9 52.0 4 (6) people think I can do a lot of things 66.4 69.2 69.4 6 STUDENTS' PERCEPTION OF TEACHERS (1) teachers treat me fairly in class 80.1 75.8 85.9 8 (2) teachers listen to what I have to say 78.8 69.9 79.6 7 (3) teachers are usually fair 79.3 71.1 78.5 7 (4) teachers give me the marks I deserve 81.3 73.8 82.8 7 (5) teachers help me to do my best 79.6 69.3 78.3 7 (6) I like my teachers 77.6 70.9 84.3 7 (6) I leel safe from personal harm 82.3 78.8 83.0 8 (2) I'm afraid I might be hurt <	(6) I sometimes wish I were different than	ılam					36.8
(1) I know that people think a lot of me 65.4 63.2 69.0 6 (2) people come to me for help 58.6 42.3 65.2 5 (3) I feel important 69.2 60.1 63.4 6 (4) people credit me for what I can do 73.2 65.3 73.3 6 (5) teachers ask me to help out 55.7 44.9 52.0 4 (6) people think I can do a lot of things 66.4 69.2 69.4 6 STUDENTS' PERCEPTION OF TEACHERS (1) teachers treat me fairly in class 80.1 75.8 85.9 8 (2) teachers listen to what I have to say 78.8 69.9 79.6 77.6 (3) teachers are usually fair 79.3 71.1 78.5 7 (4) teachers give me the marks I deserve 81.3 73.8 82.8 7 (5) teachers help me to do my best 79.6 69.3 78.3 7 (6) I like my teachers 77.6 70.9 84.3 7 SAFETY AND SECURITY (1) I feel safe from personal harm 82.3 78.8 83.0 8	STUDENT' PERCEPTION OF THEIR OW	N STATUS WITHIN THE SCHOOL					
3) I feel important 69.2 60.1 63.4 6 64 69.2 60.5 73.3 6 64 69.2 65.3 73.3 6 65 65.3 73.3 6 65 65.5 73.3 6 65 65.5 73.3 6 65 65.5 73.3 6 65 65.5 73.3 6 65 65.5 73.3 6 65 65 65.5 73.3 6 65 65 65.5 73.3 6 65 65 65 65 65 65 65				65.4	63.2	69.0	66.1
3) feel important 69.2 60.1 63.4 6 (4) people credit me for what I can do 73.2 65.3 73.3 6 (5) teachers ask me to help out 55.7 44.9 52.0 4 (6) people think I can do a lot of things 66.4 69.2 69.4 6 STUDENTS' PERCEPTION OF TEACHERS (1) teachers treat me fairly in class 80.1 75.8 85.9 8 (2) teachers listen to what I have to say 78.8 69.9 79.6 7.0 (3) teachers are usually fair 79.3 71.1 78.5 7.0 (4) teachers give me the marks I deserve 81.3 73.8 82.8 7.0 (5) teachers help me to do my best 79.6 69.3 78.3 7.0 (6) I like my teachers 77.6 70.9 84.3 7.0 SAFETY AND SECURITY (1) I feel safe from personal harm 82.3 78.8 83.0 8 (2) I'm afraid I might be hurt 8.5 9.2 8.4 6.5 (3) Students seem to hurt each other a lot 21.1 25.5 24.8 22.5 24.8	(2) people come to me for help						54.0
(4) people credit me for what I can do 73.2 65.3 73.3 6 (5) teachers ask me to help out 55.7 44.9 52.0 4 (6) people think I can do a lot of things 66.4 69.2 69.4 6 STUDENTS' PERCEPTION OF TEACHERS (1) teachers treat me fairly in class 80.1 75.8 85.9 8 (2) teachers treat me fairly in class 80.1 75.8 85.9 8 (2) teachers listen to what I have to say 78.8 69.9 79.6 7 (3) teachers are usually fair 79.3 71.1 78.5 7 (4) teachers give me the marks I deserve 81.3 73.8 82.8 7 (5) teachers help me to do my best 79.6 69.3 78.3 7 (6) I like my teachers 77.6 70.9 84.3 7 SAFETY AND SECURITY (1) I feel safe from personal harm 82.3 78.8 83.0 8 (2) I'm afraid I might be hurt 8.5 9.2 8.4 2 (3) Students seem to hurt each other a lot 21.1 25.5 24.8 <	(3) I feel important				60.1		61.8
(5) teachers ask me to help out (6) people think I can do a lot of things STUDENTS' PERCEPTION OF TEACHERS (1) teachers treat me fairly in class (2) teachers listen to what I have to say (3) teachers are usually fair (4) teachers give me the marks I deserve (5) teachers help me to do my best (6) I like my teachers (7) teachers (8) I like my teachers (8) I like my teachers (9) I feel safe from personal harm (1) I feel safe from personal harm (2) I'm afraid I might be hurt (3) Students seem to hurt each other a lot (6) Extraction of things (8) Students seem to hurt each other a lot (8) Students seem to hurt each other a lot (9) I marks I deserve (9) I m	(4) people credit me for what I can do						69.3
(6) people think I can do a lot of things 66.4 69.2 69.4 69.2 STUDENTS' PERCEPTION OF TEACHERS (1) teachers treat me fairly in class 80.1 75.8 85.9 8 (2) teachers listen to what I have to say (3) teachers are usually fair (4) teachers give me the marks I deserve (5) teachers help me to do my best (6) I like my teachers THE SAFETY AND SECURITY (1) I feel safe from personal harm (2) I'm afraid I might be hurt (3) Students seem to hurt each other a lot 86.4 69.2 69.4 69.4 69.2 87.8 85.9 8 88.9 79.6 79.3 71.1 78.5 79.3 78.8 82.8 79.6 69.3 78.3 79.6 88.3 78.8 83.0 88 (2) I'm afraid I might be hurt (3) Students seem to hurt each other a lot							48.5
(1) teachers treat me fairly in class 80.1 75.8 85.9 8 (2) teachers listen to what I have to say 78.8 69.9 79.6 7 (3) teachers are usually fair 79.3 71.1 78.5 7 (4) teachers give me the marks I deserve 81.3 73.8 82.8 7 (5) teachers help me to do my best 79.6 69.3 78.3 7 (6) I like my teachers 77.6 70.9 84.3 7 SAFETY AND SECURITY (1) I feel safe from personal harm 82.3 78.8 83.0 8 (2) I'm afraid I might be hurt 8.5 9.2 8.4 9 (3) Students seem to hurt each other a lot 21.1 25.5 24.8 2	• •						69.3
(1) teachers treat me fairly in class 80.1 75.8 85.9 8 (2) teachers listen to what I have to say 78.8 69.9 79.6 7 (3) teachers are usually fair 79.3 71.1 78.5 7 (4) teachers give me the marks I deserve 81.3 73.8 82.8 7 (5) teachers help me to do my best 79.6 69.3 78.3 7 (6) I like my teachers 77.6 70.9 84.3 7 SAFETY AND SECURITY (1) I feel safe from personal harm 82.3 78.8 83.0 8 (2) I'm afraid I might be hurt 8.5 9.2 8.4 9 (3) Students seem to hurt each other a lot 21.1 25.5 24.8 2	STUDENTS' PERCEPTION OF TEACHER	RS					
(2) teachers listen to what I have to say 78.8 69.9 79.6 77.6 (3) teachers are usually fair 79.3 71.1 78.5 77.6 (4) teachers give me the marks I deserve 81.3 73.8 82.8 77.6 (5) teachers help me to do my best 79.6 69.3 78.3 77.6 (6) I like my teachers 77.6 70.9 84.3 77.8 SAFETY AND SECURITY (1) I feel safe from personal harm 82.3 78.8 83.0 80.0 <t< td=""><td></td><td></td><td></td><td>80 1</td><td>75 Q</td><td>85 Q</td><td>80.9</td></t<>				80 1	75 Q	85 Q	80.9
(3) teachers are usually fair 79.3 71.1 78.5 77.6 (4) teachers give me the marks I deserve 81.3 73.8 82.8 77.6 (5) teachers help me to do my best 79.6 69.3 78.3 77.6 (6) I like my teachers 77.6 70.9 84.3 77.8 SAFETY AND SECURITY (1) I feel safe from personal harm 82.3 78.8 83.0 80.0 (2) I'm afraid I might be hurt 8.5 9.2 8.4 9.2 (3) Students seem to hurt each other a lot 21.1 25.5 24.8 22.0							
(4) teachers give me the marks I deserve 81.3 73.8 82.8 77. (5) teachers help me to do my best 79.6 69.3 78.3 77. (6) I like my teachers 77.6 70.9 84.3 7 SAFETY AND SECURITY (1) I feel safe from personal harm 82.3 78.8 83.0 80.0 (2) I'm afraid I might be hurt 8.5 9.2 8.4 9.2 (3) Students seem to hurt each other a lot 21.1 25.5 24.8 2.2							74.8
(5) teachers help me to do my best 79.6 69.3 78.3 7. (6) I like my teachers 77.6 70.9 84.3 7. (7.6) I like my teachers 77.6 70.9 84.3 7. (8) I like my teachers 77.6 70.9 84.3 7. (9) I feel safe from personal harm 82.3 78.8 83.0 8 (2) I'm afraid I might be hurt 8.5 9.2 8.4 (3) Students seem to hurt each other a lot 21.1 25.5 24.8 2	• •						74.9
(6) I like my teachers 77.6 70.9 84.3 77 SAFETY AND SECURITY (1) I feel safe from personal harm 82.3 78.8 83.0 8 (2) I'm afraid I might be hurt 8.5 9.2 8.4 (3) Students seem to hurt each other a lot 21.1 25.5 24.8 2							78.4
SAFETY AND SECURITY (1) I feel safe from personal harm 82.3 78.8 83.0 8 (2) I'm afraid I might be hurt 8.5 9.2 8.4 9 (3) Students seem to hurt each other a lot 21.1 25.5 24.8 2							73.9 77.7
(1) I feel safe from personal harm 82.3 78.8 83.0 8 (2) I'm afraid I might be hurt 8.5 9.2 8.4 (3) Students seem to hurt each other a lot 21.1 25.5 24.8 2					. 0.0	0 1.0	
(2) I'm afraid I might be hurt 8.5 9.2 8.4 (3) Students seem to hurt each other a lot 21.1 25.5 24.8 2				82.3	78 R	83.0	80.9
(3) Students seem to hurt each other a lot 21.1 25.5 24.8 2	•						9.0
	- · ·	nt .					
(4) Students plok on each other all the time 39.2 43.7 46.1 4							25.2
30.2	(4) Students plok on each other all the tim	IC .		39.2	43.7	40.1	45.1

Schools with 5 or fewer students will not be displayed.

17



Grade Twelve, 2000-01

(All values are percent agreeing with statements.)

District 2 - Northern Peninsula/Labrador South

Number of Students

				Number of Students			
School #: 039	Mary Simms AG, Main Brook	 [N=5]		[N=240]	1]	N=6,028]	
SCHOOL IS A PLACE WHERE	School data with 5	or fewer students		or reasons of confi		DO\//NOF	
		SCHOOL		DIOTRICT		ROVINCE	
STUDENT SATISFACTION		Males Females	<u>Total</u>	DISTRICT	<u>Males</u>	<u>Females</u>	Total
(1) I like to be				57.2	49.1	64.0	56.6
(2) I get enjoyment				56.6	44.8	54.6	49.8
(3) I feel great				54.3	42.6	53.5	48.3
(4) I really like to go				43.0	33.3	43.4	38.5
(5) learning is a lot of fun				54.0	41.2	50.9	46.1
(6) I feel happy				72.8	64.7	76.0	70.4
(7) I feel proud to be a student				67.7	57.3	74.5	66.1
STUDENT DISSATISFACTION							
(1) I feel restless				45.7	52.6	44.9	48.7
(2) there is nothing exciting to do				38.8	52.4	41.2	46.7
(3) I feel bored				50.6	65.3	55.8	60.4
(4) I feel sad				13.7	16.5	14.1	15.3
(5) I feel lonely				13.6	14.7	13.3	14.1
(6) I get upset				30.1	27.7	22.7	25.2
(7) You are bossed around too much				27.2	31.5	23.3	27.4
OPPORTUNITY TO LEARN							
(1) I am happy with how well I do				78.5	70.0	78.5	74.3
(2) I know the sorts of things I do well				88.0	85.2	89.7	87.4
(3) I know how to cope with the work				78.4	74.3	79.3	76.9
(4) I get satisfaction from the work I do				71.0	60.9	74.5	67.8
(5) I feel good about my work				75.7	66.0	79.4	72.7
(6) I can handle my school work				83.0	75.5	80.5	78.0
(7) the work I do is important to me				78.6	61.8	79.6	70.7
EXTENT TO WHICH SCHOOL IS USEF	311						
(1) I like to learn new things	01			91.0	84.3	91.2	87.8
(2) I find my work interesting				58.0	42.9	56.3	49.7
(3) I like all my subjects				43.0	35.6	48.0	41.8
(4) I am genuinely interested in my work	,						
	N.			59.9	48.4	62.4	55.5
(5) I learn the things I need to know (6) my friends and I get together on our	own time to discuss what we learned in class			81.4 20.4	68.5 13.2	75.0 19.1	71.9 16.2
(o) my monde and right together on our	The state of the s			20.4	10.2	19.1	10.2
(1) I learn to get along with other people				89.9	84.5	89.9	87.2
· · · · · · · · · · · · · · · · · · ·	lents even though they may not be my friends			91.9	87.4	94.1	90.7
(3) I have lots of friends				89.8	87.9	92.3	90.1
, , ,	my class helps me get along with everyone			80.3	71.8	82.7	77.3
(5) you have to get along even with stud	dents you don't like			59.4	48.8	57.4	53.3
(6) I sometimes wish I were different that	an I am			36.1	33.9	39.5	36.8
STUDENT' PERCEPTION OF THEIR O	WN STATUS WITHIN THE SCHOOL						
(1) I know that people think a lot of me				65.4	63.2	69.0	66.1
(2) people come to me for help				58.6	42.3	65.2	54.0
(3) I feel important				69.2	60.1	63.4	61.8
(4) people credit me for what I can do				73.2	65.3	73.3	69.3
(5) teachers ask me to help out				55.7	44.9	52.0	48.5
(6) people think I can do a lot of things				66.4	69.2	69.4	69.3
STUDENTS' PERCEPTION OF TEACH	FRS						
(1) teachers treat me fairly in class	LING			80.1	75.8	85.9	80.9
` ,							
(2) teachers listen to what I have to say				78.8	69.9	79.6	74.8
(3) teachers are usually fair				79.3	71.1	78.5	74.9
(4) teachers give me the marks I deserv	/e			81.3	73.8	82.8	78.4
(5) teachers help me to do my best				79.6	69.3	78.3	73.9
(6) I like my teachers				77.6	70.9	84.3	77.7
SAFETY AND SECURITY							
(1) I feel safe from personal harm				82.3	78.8	83.0	80.9
(2) I'm afraid I might be hurt				8.5	9.2	8.4	9.0
(3) Students seem to hurt each other a	lot			21.1	25.5	24.8	25.2
(4) Students pick on each other all the t				39.2	43.7	46.1	45.1
(,	· · · ·			00. <u>L</u>	10.1	10.1	10.1

Schools with 5 or fewer students will not be displayed.

18



Grade Twelve, 2000-01

(All values are percent agreeing with statements.)

District 2 - Northern Peninsula/Labrador South

Number of Students

0-11 //- 000	Manustain Fallal Annahaman Fastana				Number of Students			
School #: 030	Mountain Feild Academy, Forteau		[N=21]		[N=240]	1]	N=6,028]	
SCHOOL IS A PLACE WHER	RE		SCHOOL	_		Р	ROVINCE	
STUDENT SATISFACTION		Males	<u>Females</u>	<u>Total</u>	DISTRICT	Males	<u>Females</u>	Total
(1) I like to be		33.3	36.4	35.0	57.2	49.1	64.0	56.6
(2) I get enjoyment		40.0	80.0	60.0	56.6	44.8	54.6	49.8
(3) I feel great		40.0	60.0	50.0	54.3	42.6	53.5	48.3
(4) I really like to go		44.4	20.0	31.6	43.0	33.3	43.4	38.5
(5) learning is a lot of fun		40.0	45.5	42.9	54.0	41.2	50.9	46.1
(6) I feel happy		60.0	81.8	71.4	72.8	64.7	76.0	70.4
(7) I feel proud to be a studer	nt	30.0	70.0	50.0	67.7	57.3	74.5	66.1
STUDENT DISSATISFACTIO	ON .							
(1) I feel restless		50.0	54.5	52.4	45.7	52.6	44.9	48.7
(2) there is nothing exciting to	o do	37.5	45.5	42.1	38.8	52.4	41.2	46.7
(3) I feel bored		55.6	63.6	60.0	50.6	65.3	55.8	60.4
(4) I feel sad		11.1	9.1	10.0	13.7	16.5	14.1	15.3
(5) I feel lonely		33.3	36.4	35.0	13.6	14.7	13.3	14.1
(6) I get upset		30.0	63.6	47.6	30.1	27.7	22.7	25.2
(7) You are bossed around to	po much	50.0	30.0	40.0	27.2	31.5	23.3	27.4
OPPORTUNITY TO LEARN								
(1) I am happy with how well		80.0	81.8	81.0	78.5	70.0	78.5	74.3
(2) I know the sorts of things		87.5	81.8	84.2	88.0	85.2	89.7	87.4
(3) I know how to cope with the		80.0	72.7	76.2	78.4	74.3	79.3	76.9
(4) I get satisfaction from the	work I do	80.0	54.5	66.7	71.0	60.9	74.5	67.8
(5) I feel good about my work	(60.0	54.5	57.1	75.7	66.0	79.4	72.7
(6) I can handle my school we	ork	70.0	54.5	61.9	83.0	75.5	80.5	78.0
(7) the work I do is important	to me	40.0	63.6	52.4	78.6	61.8	79.6	70.7
EXTENT TO WHICH SCHOO	L IS USEFUL							
(1) I like to learn new things		100.0	90.9	95.0	91.0	84.3	91.2	87.8
(2) I find my work interesting		42.9	80.0	64.7	58.0	42.9	56.3	49.7
(3) I like all my subjects		37.5	40.0	38.9	43.0	35.6	48.0	41.8
(4) I am genuinely interested		40.0	36.4	38.1	59.9	48.4	62.4	55.5
(5) I learn the things I need to		80.0	90.9	85.7	81.4	68.5	75.0	71.9
(6) my friends and I get toget	her on our own time to discuss what we learned in class	20.0	18.2	19.0	20.4	13.2	19.1	16.2
	NT IDENTIFIES WITH THE SCHOOL	00.0	00.0	05.7	20.0	04.5	00.0	07.0
(1) I learn to get along with of		80.0	90.9	85.7	89.9	84.5	89.9	87.2
	of the students even though they may not be my friends	100.0	100.0	100.0	91.9	87.4	94.1	90.7
(3) I have lots of friends		80.0	90.0	85.0	89.8	87.9	92.3	90.1
	students in my class helps me get along with everyone	90.0	70.0	80.0	80.3	71.8	82.7	77.3
	en with students you don't like	66.7	80.0	73.7	59.4	48.8	57.4	53.3
(6) I sometimes wish I were of	different than I am	33.3	72.7	55.0	36.1	33.9	39.5	36.8
STUDENT' PERCEPTION OF (1) I know that people think a	THEIR OWN STATUS WITHIN THE SCHOOL	70.0	63.6	66.7	65.4	63.2	69.0	66.1
(2) people come to me for he		70.0 85.7	63.6	72.2	58.6	63.2 42.3	65.2	54.0
(3) I feel important	np	66.7	90.0	72.2 78.9	69.2	60.1	63.4	61.8
(4) people credit me for what	Loop do							
		66.7	60.0	63.2	73.2	65.3	73.3	69.3
(5) teachers ask me to help of(6) people think I can do a lot		50.0 70.0	50.0 27.3	50.0 47.6	55.7 66.4	44.9 69.2	52.0 69.4	48.5 69.3
STUDENTS' PERCEPTION O	DF TEACHERS							
(1) teachers treat me fairly in		88.9	50.0	68.4	80.1	75.8	85.9	80.9
(2) teachers listen to what I h		60.0	63.6	61.9	78.8	69.9	79.6	74.8
(3) teachers are usually fair		80.0	60.0	70.0	79.3	71.1	78.5	74.9
(4) teachers give me the mar	ks I deserve	90.0	50.0	70.0	81.3	73.8	82.8	78.4
(5) teachers help me to do m		55.6	80.0	68.4	79.6	69.3	78.3	73.9
(6) I like my teachers	, 200.	70.0	63.6	66.7	77.6	70.9	84.3	77.7
SAFETY AND SECURITY								
(1) I feel safe from personal h	narm	60.0	81.8	71.4	82.3	78.8	83.0	80.9
(2) I'm afraid I might be hurt		20.0	27.3	23.8	8.5	9.2	8.4	9.0
(3) Students seem to hurt each	ch other a lot	12.5	50.0	33.3	21.1	25.5	24.8	25.2
(4) Students pick on each oth		62.5	60.0	61.1	39.2	43.7	46.1	45.1
()		02.0	30.0	· · · ·	33. <u>L</u>	.0.7		10.1

Schools with 5 or fewer students will not be displayed.

19



Grade Twelve, 2000-01

(All values are percent agreeing with statements.)

District 2 - Northern Peninsula/Labrador South

Number of Students

0.11.11.004	M · · · · · · · · · · · · · · · · · · ·				Number of Students			
School #: 384	Mountain View Collegiate, Roddickton		[N=19]		[N=240]	1]	N=6,028]	
SCHOOL IS A PLACE WHERE			SCHOOL			Р	ROVINCE	
STUDENT SATISFACTION		Males	Females	Total	DISTRICT	Males	Females	Total
(1) I like to be		12.5	80.0	50.0	57.2	49.1	64.0	56.6
(2) I get enjoyment		25.0	72.7	52.6	56.6	44.8	54.6	49.8
(3) I feel great		25.0	72.7	52.6	54.3	42.6	53.5	48.3
(4) I really like to go		50.0	63.6	57.9	43.0	33.3	43.4	38.5
(5) learning is a lot of fun		25.0	54.5	42.1	54.0	41.2	50.9	46.1
(6) I feel happy		75.0	100.0	89.5	72.8	64.7	76.0	70.4
(7) I feel proud to be a student		50.0	72.7	63.2	67.7	57.3	74.5	66.1
STUDENT DISSATISFACTION								
(1) I feel restless		71.4	40.0	52.9	45.7	52.6	44.9	48.7
(2) there is nothing exciting to do		50.0	45.5	47.4	38.8	52.4	41.2	46.7
(3) I feel bored		87.5	45.5	63.2	50.6	65.3	55.8	60.4
(4) I feel sad		12.5	9.1	10.5	13.7	16.5	14.1	15.3
(5) I feel lonely		0.0	9.1	5.3	13.6	14.7	13.3	14.1
(6) I get upset		37.5	30.0	33.3	30.1	27.7	22.7	25.2
(7) You are bossed around too m	uch	50.0	36.4	42.1	27.2	31.5	23.3	27.4
OPPORTUNITY TO LEARN (1) I am happy with how well I do		75.0	CO C	CO 4	70.5	70.0	70.5	74.0
117		75.0	63.6	68.4	78.5	70.0	78.5	74.3
(2) I know the sorts of things I do(3) I know how to cope with the w		87.5 75.0	90.9	89.5	88.0	85.2	89.7	87.4
		75.0	54.5	63.2	78.4	74.3	79.3	76.9
(4) I get satisfaction from the worl	K I do	62.5	54.5	57.9	71.0	60.9	74.5	67.8
(5) I feel good about my work		87.5	72.7	78.9	75.7	66.0	79.4	72.7
(6) I can handle my school work		100.0	72.7	84.2	83.0	75.5	80.5	78.0
(7) the work I do is important to m	ne	62.5	90.9	78.9	78.6	61.8	79.6	70.7
EXTENT TO WHICH SCHOOL IS (1) I like to learn new things	USEFUL	87.5	72.7	78.9	91.0	84.3	91.2	87.8
(2) I find my work interesting		25.0	27.3	26.3	58.0	42.9	56.3	49.7
(3) I like all my subjects		25.0	45.5	36.8	43.0	35.6	48.0	41.8
(4) I am genuinely interested in m	ny work	50.0	54.5	52.6	59.9	48.4	62.4	55.5
(5) I learn the things I need to kno		75.0	81.8	78.9	81.4	68.5	75.0	71.9
. ,	on our own time to discuss what we learned in class	0.0	27.3	15.8	20.4	13.2	19.1	16.2
EXTENT TO WHICH STUDENT I	DENTIFIES WITH THE SCHOOL							
(1) I learn to get along with other		100.0	90.9	94.7	89.9	84.5	89.9	87.2
(2) I can get along with most of th	ne students even though they may not be my friends	100.0	90.9	94.7	91.9	87.4	94.1	90.7
(3) I have lots of friends		100.0	100.0	100.0	89.8	87.9	92.3	90.1
(4) having different kinds of stude	ents in my class helps me get along with everyone	85.7	90.9	88.9	80.3	71.8	82.7	77.3
(5) you have to get along even wi	ith students you don't like	62.5	81.8	73.7	59.4	48.8	57.4	53.3
(6) I sometimes wish I were differ	ent than I am	12.5	36.4	26.3	36.1	33.9	39.5	36.8
STUDENT' PERCEPTION OF THE	EIR OWN STATUS WITHIN THE SCHOOL	75.0	AE E	57.0	65.4	60.0	60.0	66.4
(1) I know that people think a lot (2) people come to me for help	of file	75.0 50.0	45.5 54.5	57.9 52.6	65.4 58.6	63.2 42.3	69.0 65.2	66.1 54.0
(3) I feel important		62.5	63.6	63.2	69.2	42.3 60.1	63.4	61.8
(4) people credit me for what I ca	n do	50.0	72.7	63.2	73.2	65.3	73.3	69.3
(5) teachers ask me to help out	11 40	50.0	72.7 72.7	63.2	75.2 55.7	44.9	73.3 52.0	48.5
(6) people think I can do a lot of the	hings	62.5	45.5	52.6	66.4	69.2	69.4	69.3
STUDENTS' PERCEPTION OF T	EACHERS							
(1) teachers treat me fairly in class		62.5	90.9	78.9	80.1	75.8	85.9	80.9
(2) teachers listen to what I have		42.9	81.8	66.7	78.8	69.9	79.6	74.8
(3) teachers are usually fair	•	87.5	72.7	78.9	79.3	71.1	78.5	74.9
(4) teachers give me the marks I	deserve	62.5	81.8	73.7	81.3	73.8	82.8	78.4
(5) teachers help me to do my be		62.5	90.9	78.9	79.6	69.3	78.3	73.9
(6) I like my teachers		71.4	90.9	83.3	77.6	70.9	84.3	77.7
SAFETY AND SECURITY								
(1) I feel safe from personal harm	1	75.0	100.0	89.5	82.3	78.8	83.0	80.9
(2) I'm afraid I might be hurt		12.5	18.2	15.8	8.5	9.2	8.4	9.0
(3) Students seem to hurt each of		12.5	18.2	15.8	21.1	25.5	24.8	25.2
(4) Students pick on each other a	III the time	12.5	45.5	31.6	39.2	43.7	46.1	45.1

Schools with 5 or fewer students will not be displayed.

20



Grade Twelve, 2000-01

(All values are percent agreeing with statements.)

District 2 - Northern Peninsula/Labrador South

Number of Students

				Number of Students			
School #: 055	Our Lady of Labrador, West St. Modeste	 [N=5]		[N=240]	11	N=6,028]	
SCHOOL IS A PLACE WHERE	School data with 5 o	r fewer students			dentiality		
		SCHOOL			Р	ROVINCE	
STUDENT SATISFACTION		Males Females	<u>Total</u>	DISTRICT	<u>Males</u>	<u>Females</u>	<u>Total</u>
(1) I like to be				57.2	49.1	64.0	56.6
(2) I get enjoyment				56.6	44.8	54.6	49.8
(3) I feel great				54.3	42.6	53.5	48.3
(4) I really like to go				43.0	33.3	43.4	38.5
(5) learning is a lot of fun				54.0	41.2	50.9	46.1
(6) I feel happy(7) I feel proud to be a student				72.8 67.7	64.7 57.3	76.0 74.5	70.4 66.1
STUDENT DISSATISFACTION							
(1) I feel restless				45.7	52.6	44.9	48.7
(2) there is nothing exciting to do				38.8	52.4	41.2	46.7
(3) I feel bored				50.6	65.3	55.8	60.4
(4) I feel sad				13.7	16.5	14.1	15.3
(5) I feel lonely				13.6	14.7	13.3	14.1
(6) I get upset				30.1	27.7	22.7	25.2
(7) You are bossed around too much				27.2	31.5	23.3	27.4
OPPORTUNITY TO LEARN							
(1) I am happy with how well I do				78.5	70.0	78.5	74.3
(2) I know the sorts of things I do well				88.0	85.2	89.7	87.4
(3) I know how to cope with the work				78.4	74.3	79.3	76.9
(4) I get satisfaction from the work I do				71.0	60.9	74.5	67.8
(5) I feel good about my work				75.7	66.0	79.4	72.7
(6) I can handle my school work				83.0	75.5	80.5	78.0
(7) the work I do is important to me				78.6	61.8	79.6	70.7
EXTENT TO WHICH SCHOOL IS USEF	FUL						
(1) I like to learn new things				91.0	84.3	91.2	87.8
(2) I find my work interesting				58.0	42.9	56.3	49.7
(3) I like all my subjects				43.0	35.6	48.0	41.8
(4) I am genuinely interested in my work	k			59.9	48.4	62.4	55.5
(5) I learn the things I need to know (6) my friends and I get together on our	own time to discuss what we learned in class			81.4 20.4	68.5 13.2	75.0 19.1	71.9 16.2
(o) my menus and i get together on our	own time to discuss what we learned in class			20.4	13.2	19.1	10.2
(1) I learn to get along with other people				89.9	84.5	89.9	87.2
	dents even though they may not be my friends			91.9	87.4	94.1	90.7
(3) I have lots of friends	, , , , , , , , , , , , , , , , , , , ,			89.8	87.9	92.3	90.1
• •	my class helps me get along with everyone			80.3	71.8	82.7	77.3
(5) you have to get along even with stud				59.4	48.8	57.4	53.3
(6) I sometimes wish I were different that	· · · · · ·			36.1	33.9	39.5	36.8
STUDENT' PERCEPTION OF THEIR O	WN STATUS WITHIN THE SCHOOL						
(1) I know that people think a lot of me				65.4	63.2	69.0	66.1
(2) people come to me for help				58.6	42.3	65.2	54.0
(3) I feel important				69.2	60.1	63.4	61.8
(4) people credit me for what I can do				73.2	65.3	73.3	69.3
(5) teachers ask me to help out				55.7	44.9	52.0	48.5
(6) people think I can do a lot of things				66.4	69.2	69.4	69.3
STUDENTS' PERCEPTION OF TEACH	ERS						
(1) teachers treat me fairly in class				80.1	75.8	85.9	80.9
(2) teachers listen to what I have to say	1			78.8	69.9	79.6	74.8
(3) teachers are usually fair				79.3	71.1	78.5	74.9
(4) teachers give me the marks I deserve	ve			81.3	73.8	82.8	78.4
(5) teachers help me to do my best				79.6	69.3	78.3	73.9
(6) I like my teachers				77.6	70.9	84.3	77.7
SAFETY AND SECURITY				05 -		06.5	
(1) I feel safe from personal harm				82.3	78.8	83.0	80.9
(2) I'm afraid I might be hurt	to c			8.5	9.2	8.4	9.0
(3) Students seem to hurt each other a				21.1	25.5	24.8	25.2
(4) Students pick on each other all the t	ите			39.2	43.7	46.1	45.1

Schools with 5 or fewer students will not be displayed.

21

Modification Time:

3/30/2004

Modification Date:

9:45:41AM



Grade Twelve, 2000-01

(All values are percent agreeing with statements.)

District 2 - Northern Peninsula/Labrador South

Number of Students

0	B				Number of Students			
School #: 047	Roncalli Central High, Port Saunders		 [N=27]		[N=240]	1]	N=6,028]	
SCHOOL IS A PLACE WHERE	<u></u>		SCHOOL			P	ROVINCE	
STUDENT SATISEACTION		Malac	Females	<u>Total</u>	DISTRICT	<u>Males</u>	<u>Females</u>	<u>Total</u>
STUDENT SATISFACTION (1) I like to be		60.0	88.2	77.8	57.2	49.1	64.0	56.6
(2) I get enjoyment		40.0	64.7	55.6	56.6	44.8	54.6	49.8
(3) I feel great		50.0	81.3	69.2	54.3	42.6	53.5	48.3
(4) I really like to go		40.0	58.8	51.9	43.0	33.3	43.4	38.5
(5) learning is a lot of fun		40.0	82.4	66.7	54.0	41.2	50.9	46.1
(6) I feel happy		60.0	88.2	77.8	72.8	64.7	76.0	70.4
(7) I feel proud to be a student		50.0	94.1	77.8	67.7	57.3	74.5	66.1
STUDENT DISSATISFACTION	ı							
(1) I feel restless	I.	50.0	35.3	40.7	45.7	52.6	44.9	48.7
(2) I feel hazed	00	44.4	5.9	19.2	38.8	52.4	41.2	46.7
(3) I feel bored		60.0	23.5	37.0	50.6	65.3	55.8	60.4
(4) I feel sad (5) I feel lonely		30.0	23.5 5.9	25.9 7.4	13.7	16.5	14.1	15.3
(6) I get upset		10.0 50.0	23.5	33.3	13.6 30.1	14.7 27.7	13.3 22.7	14.1 25.2
(7) You are bossed around too	much	60.0	23.5 17.6	33.3	27.2	31.5	23.3	25.2 27.4
OPPORTUNITY TO LEARN								
(1) I am happy with how well I	do	70.0	93.8	84.6	78.5	70.0	78.5	74.3
(2) I know the sorts of things I		80.0	93.8	88.5	88.0	85.2	89.7	87.4
(3) I know how to cope with the		70.0	88.2	81.5	78.4	74.3	79.3	76.9
(4) I get satisfaction from the w		70.0	82.4	77.8	71.0	60.9	74.5	67.8
(5) I feel good about my work		80.0	88.2	85.2	75.7	66.0	79.4	72.7
(6) I can handle my school wor	k	60.0	93.8	80.8	83.0	75.5	80.5	78.0
(7) the work I do is important to	o me	50.0	88.2	74.1	78.6	61.8	79.6	70.7
EXTENT TO WHICH SCHOOL	IS USEFUL							
(1) I like to learn new things		90.0	94.1	92.6	91.0	84.3	91.2	87.8
(2) I find my work interesting		50.0	76.5	66.7	58.0	42.9	56.3	49.7
(3) I like all my subjects		30.0	76.5	59.3	43.0	35.6	48.0	41.8
(4) I am genuinely interested in		40.0	88.2	70.4	59.9	48.4	62.4	55.5
(5) I learn the things I need to I(6) my friends and I get together	er on our own time to discuss what we learned in class	90.0 10.0	88.2 29.4	88.9 22.2	81.4 20.4	68.5 13.2	75.0 19.1	71.9 16.2
EYTENT TO WHICH STUDENT	FIDENTIFIES WITH THE SCHOOL							
(1) I learn to get along with oth		90.0	94.1	92.6	89.9	84.5	89.9	87.2
	f the students even though they may not be my friends	70.0	94.1	85.2	91.9	87.4	94.1	90.7
(3) I have lots of friends		90.0	100.0	96.3	89.8	87.9	92.3	90.1
. ,	idents in my class helps me get along with everyone	77.8	93.8	88.0	80.3	71.8	82.7	77.3
(5) you have to get along even		40.0	76.5	63.0	59.4	48.8	57.4	53.3
(6) I sometimes wish I were dif		0.0	35.3	22.2	36.1	33.9	39.5	36.8
STUDENT' PERCEPTION OF 1	THEIR OWN STATUS WITHIN THE SCHOOL							
(1) I know that people think a lo	ot of me	66.7	82.4	76.9	65.4	63.2	69.0	66.1
(2) people come to me for help		30.0	70.6	55.6	58.6	42.3	65.2	54.0
(3) I feel important		70.0	94.1	85.2	69.2	60.1	63.4	61.8
(4) people credit me for what I		70.0	87.5	8.08	73.2	65.3	73.3	69.3
(5) teachers ask me to help ou(6) people think I can do a lot of		20.0 50.0	64.7 70.6	48.1 63.0	55.7 66.4	44.9 69.2	52.0 69.4	48.5 69.3
. ,				-			- 2	
STUDENTS' PERCEPTION OF (1) teachers treat me fairly in c		70.0	94.1	85.2	80.1	75.8	85.9	80.9
(2) teachers listen to what I have		70.0 70.0	94.1 88.2	85.2 81.5	78.8	75.8 69.9	85.9 79.6	80.9 74.8
(3) teachers are usually fair	10 to ouy	70.0 80.0	oo.∠ 94.1	88.9	76.6 79.3	71.1	79.6 78.5	74.8 74.9
(4) teachers give me the marks	s I deserve	80.0	88.2	85.2	81.3	73.8	82.8	78.4
(5) teachers help me to do my		70.0	82.4	77.8	79.6	69.3	78.3	73.9
(6) I like my teachers		40.0	94.1	74.1	77.6	70.9	84.3	77.7
SAFETY AND SECURITY								
(1) I feel safe from personal ha	ırm	50.0	88.2	74.1	82.3	78.8	83.0	80.9
(2) I'm afraid I might be hurt		10.0	18.8	15.4	8.5	9.2	8.4	9.0
(3) Students seem to hurt each		50.0	6.3	23.1	21.1	25.5	24.8	25.2
(4) Students pick on each othe	r all the time	50.0	46.7	48.0	39.2	43.7	46.1	45.1

Schools with 5 or fewer students will not be displayed.

. . . .

22



Grade Twelve, 2000-01

(All values are percent agreeing with statements.)

District 2 - Northern Peninsula/Labrador South

Number of Students

School #: 023	Sacred Heart AG, Conche						
		1	N=11]	[N=240]	1]	l=6,028]	
SCHOOL IS A PLACE WHERE	School data with 5	or fewer st	t <mark>udents withhe</mark> SCHOOL	eld for reasons of co	•	ROVINCE	
STUDENT SATISFACTION		Males I	Females Tota	<u>DISTRICT</u>	Males	<u>Females</u>	Total
(1) I like to be		22.2	36.4		49.1	64.0	56.6
(2) I get enjoyment		33.3	36.4	56.6	44.8	54.6	49.8
(3) I feel great		55.6	54.5	54.3	42.6	53.5	48.3
(4) I really like to go		33.3	36.4	43.0	33.3	43.4	38.5
(5) learning is a lot of fun		22.2	36.4	54.0	41.2	50.9	46.1
(6) I feel happy		37.5	50.0	72.8	64.7	76.0	70.4
(7) I feel proud to be a student		33.3	45.5	67.7	57.3	74.5	66.1
STUDENT DISSATISFACTION							
(1) I feel restless		66.7	63.6		52.6	44.9	48.7
(2) there is nothing exciting to do		83.3	75.0		52.4	41.2	46.7
(3) I feel bored		66.7	54.5		65.3	55.8	60.4
(4) I feel sad		25.0	20.0		16.5	14.1	15.3
(5) I feel lonely		37.5	30.0		14.7	13.3	14.1
(6) I get upset (7) You are bossed around too much		33.3 37.5	27.3 30.0		27.7 31.5	22.7 23.3	25.2 27.4
, ,		37.3	30.0	21.2	31.3	23.3	21.4
OPPORTUNITY TO LEARN (1) I am happy with how well I do		88.9	90.9	9 78.5	70.0	78.5	74.3
(2) I know the sorts of things I do well		100.0	100.0		85.2	89.7	87.4
(3) I know how to cope with the work		77.8	81.8		74.3	79.3	76.9
(4) I get satisfaction from the work I do		55.6	63.6		60.9	74.5	67.8
(5) I feel good about my work		55.6	63.6		66.0	79.4	72.7
(6) I can handle my school work		77.8	81.8		75.5	80.5	78.0
(7) the work I do is important to me		77.0 75.0	80.0		61.8	79.6	70.7
		70.0	55.5		0.10	. 0.0	
(1) I like to learn new things		07.5	00.0	04.0	04.0	04.0	07.0
(2) I find my work interesting		87.5 33.3	90.0 36.4		84.3 42.9	91.2 56.3	87.8 49.7
(3) I like all my subjects		33.3 11.1	27.3		35.6	48.0	49.7
(4) I am genuinely interested in my work		33.3	45.5		48.4	62.4	55.5
(5) I learn the things I need to know		55.6	63.6		68.5	75.0	71.9
(6) my friends and I get together on our own	n time to discuss what we learned in class	22.2	18.2		13.2	19.1	16.2
EXTENT TO WHICH STUDENT IDENTIFIES	S WITH THE SCHOOL						
(1) I learn to get along with other people	WITH THE SCHOOL	88.9	90.9	89.9	84.5	89.9	87.2
(2) I can get along with most of the students	s even though they may not be my friends	88.9	90.9		87.4	94.1	90.7
(3) I have lots of friends	, , , , , , , , , , , , , , , , , , , ,	88.9	90.9		87.9	92.3	90.1
(4) having different kinds of students in my of	class helps me get along with everyone	77.8	81.8		71.8	82.7	77.3
(5) you have to get along even with students	s you don't like	77.8	63.6		48.8	57.4	53.3
(6) I sometimes wish I were different than I a	am	62.5	50.0	36.1	33.9	39.5	36.8
STUDENT' PERCEPTION OF THEIR OWN S	STATUS WITHIN THE SCHOOL						
(1) I know that people think a lot of me	517.105 WHI M. 1112 5511652	77.8	81.8	65.4	63.2	69.0	66.1
(2) people come to me for help		44.4	54.5		42.3	65.2	54.0
(3) I feel important		66.7	72.7		60.1	63.4	61.8
(4) people credit me for what I can do		44.4	54.5	73.2	65.3	73.3	69.3
(5) teachers ask me to help out		55.6	63.6	55.7	44.9	52.0	48.5
(6) people think I can do a lot of things		66.7	72.7	66.4	69.2	69.4	69.3
STUDENTS' PERCEPTION OF TEACHERS			_				
(1) teachers treat me fairly in class		66.7	72.7		75.8	85.9	80.9
(2) teachers listen to what I have to say		75.0	80.0		69.9	79.6	74.8
(3) teachers are usually fair		66.7	72.7		71.1	78.5	74.9
(4) teachers give me the marks I deserve		66.7	72.7		73.8	82.8	78.4
(5) teachers help me to do my best		66.7	72.7		69.3	78.3	73.9
(6) I like my teachers		33.3	45.5	5 77.6	70.9	84.3	77.7
SAFETY AND SECURITY (1) I feel safe from personal harm		55.6	63.6	82.3	78.8	83.0	80.9
(2) I'm afraid I might be hurt		37.5	30.0		9.2	8.4	9.0
(3) Students seem to hurt each other a lot		50.0	50.0		25.5	24.8	25.2
(4) Students pick on each other all the time		66.7	63.6		43.7	46.1	45.1

Schools with 5 or fewer students will not be displayed.

23

Modification Time: 3/30/2004

2004 Modification Date:

9:45:41AM



Grade Twelve, 2000-01

(All values are percent agreeing with statements.)

District 2 - Northern Peninsula/Labrador South

Number of Students

					Number of Students			
School #: 043	St. Augustine's Central High, Plum Point		[N=36]		[N=240]		[N=6,028]	
SCHOOL IS A PLACE WHERE			SCHOOL			ı	PROVINCE	
		Malaa			DICTRICT			Tatal
STUDENT SATISFACTION			<u>Females</u>	<u>Total</u>	DISTRICT	<u>Males</u>	<u>Females</u>	<u>Total</u>
(1) I like to be		72.7	78.6	75.0	57.2	49.1	64.0	56.6
(2) I get enjoyment		68.2	85.7	75.0	56.6	44.8	54.6	49.8
(3) I feel great		71.4	75.0	72.7	54.3	42.6	53.5	48.3
(4) I really like to go		68.2	57.1	63.9	43.0	33.3	43.4	38.5
(5) learning is a lot of fun		81.0	71.4	77.1	54.0	41.2	50.9	46.1
(6) I feel happy		75.0	92.9	82.4	72.8	64.7	76.0	70.4
(7) I feel proud to be a student		81.8	100.0	88.9	67.7	57.3	74.5	66.1
STUDENT DISSATISFACTION								
(1) I feel restless		31.8	21.4	27.8	45.7	52.6	44.9	48.7
(2) there is nothing exciting to do		30.0	21.4	26.5	38.8	52.4	41.2	46.7
(3) I feel bored		42.9	7.7	29.4	50.6	65.3	55.8	60.4
(4) I feel sad		9.5	0.0	5.7	13.7	16.5	14.1	15.3
(5) I feel lonely		13.6	0.0	8.3	13.6	14.7	13.3	14.1
(6) I get upset		31.8	14.3	25.0	30.1	27.7	22.7	25.2
(7) You are bossed around too m	uch	4.8	7.1	5.7	27.2	31.5	23.3	27.4
OPPORTUNITY TO LEARN								
(1) I am happy with how well I do		81.8	84.6	82.9	78.5	70.0	78.5	74.3
(2) I know the sorts of things I do		90.9	85.7	88.9	88.0	85.2	89.7	87.4
(3) I know how to cope with the w		90.5	61.5	79.4	78.4	74.3	79.3	76.9
(4) I get satisfaction from the worl	k I do	81.8	78.6	80.6	71.0	60.9	74.5	67.8
(5) I feel good about my work		81.0	92.3	85.3	75.7	66.0	79.4	72.7
(6) I can handle my school work		100.0	92.9	97.1	83.0	75.5	80.5	78.0
(7) the work I do is important to m	ne	90.9	100.0	94.4	78.6	61.8	79.6	70.7
EXTENT TO WHICH SCHOOL IS	USEFUL							
(1) I like to learn new things		100.0	100.0	100.0	91.0	84.3	91.2	87.8
(2) I find my work interesting		68.2	85.7	75.0	58.0	42.9	56.3	49.7
(3) I like all my subjects		63.6	57.1	61.1	43.0	35.6	48.0	41.8
(4) I am genuinely interested in m	ny work	71.4	92.9	80.0	59.9	48.4	62.4	55.5
(5) I learn the things I need to kno	ow	90.5	92.9	91.4	81.4	68.5	75.0	71.9
(6) my friends and I get together of	on our own time to discuss what we learned in class	18.2	28.6	22.2	20.4	13.2	19.1	16.2
EXTENT TO WHICH STUDENT II	DENTIFIES WITH THE SCHOOL							
(1) I learn to get along with other	people	90.9	100.0	94.4	89.9	84.5	89.9	87.2
(2) I can get along with most of th	ne students even though they may not be my friends	90.9	100.0	94.4	91.9	87.4	94.1	90.7
(3) I have lots of friends		85.7	100.0	91.4	89.8	87.9	92.3	90.1
(4) having different kinds of stude	ents in my class helps me get along with everyone	86.4	78.6	83.3	80.3	71.8	82.7	77.3
(5) you have to get along even wi	ith students you don't like	72.7	50.0	63.9	59.4	48.8	57.4	53.3
(6) I sometimes wish I were differ	rent than I am	35.0	35.7	35.3	36.1	33.9	39.5	36.8
STUDENT' PERCEPTION OF TH	EIR OWN STATUS WITHIN THE SCHOOL							
(1) I know that people think a lot of		77.3	71.4	75.0	65.4	63.2	69.0	66.1
(2) people come to me for help		61.9	64.3	62.9	58.6	42.3	65.2	54.0
(3) I feel important		81.8	92.9	86.1	69.2	60.1	63.4	61.8
(4) people credit me for what I ca	n do	90.9	78.6	86.1	73.2	65.3	73.3	69.3
(5) teachers ask me to help out		61.9	71.4	65.7	55.7	44.9	52.0	48.5
(6) people think I can do a lot of the	hings	86.4	38.5	68.6	66.4	69.2	69.4	69.3
STUDENTS' PERCEPTION OF T	EACHERS							
(1) teachers treat me fairly in class		90.9	78.6	86.1	80.1	75.8	85.9	80.9
(2) teachers listen to what I have		90.9	85.7	88.9	78.8	69.9	79.6	74.8
(3) teachers are usually fair	•	90.9	85.7	88.9	79.3	71.1	78.5	74.9
(4) teachers give me the marks I	deserve	95.5	78.6	88.9	81.3	73.8	82.8	78.4
(5) teachers help me to do my be		81.8	100.0	88.9	79.6	69.3	78.3	73.9
(6) I like my teachers		95.5	92.9	94.4	77.6	70.9	84.3	77.7
SAFETY AND SECURITY								
(1) I feel safe from personal harm	1	90.9	92.9	91.7	82.3	78.8	83.0	80.9
(2) I'm afraid I might be hurt		4.8	0.0	2.9	8.5	9.2	8.4	9.0
(3) Students seem to hurt each of	ther a lot	9.5	28.6	17.1	21.1	25.5	24.8	25.2
(4) Students pick on each other a		14.3	21.4	17.1	39.2	43.7	46.1	45.1
(,		1 7.0	2		00. <u>L</u>	.0.7	10.1	.0.1

Schools with 5 or fewer students will not be displayed.

3/30/2004

Modification Date:

9:45:41AM

Modification Time:

Web Site: http://www.education.gov.nf.ca/sch_rep/2000/index.htm

24



Grade Twelve, 2000-01

(All values are percent agreeing with statements.)

District 2 - Northern Peninsula/Labrador South

Number of Students

(3) teachers are usually fair 50.0 79.3 71.1 78.5 74.9 (4) teachers give me the marks I deserve 83.3 81.3 73.8 82.8 78.4 (5) teachers help me to do my best 100.0 79.6 69.3 78.3 73.9 (6) I like my teachers 50.0 77.6 70.9 84.3 77.7 SAFETY AND SECURITY (1) I feel safe from personal harm 66.7 82.3 78.8 83.0 80.9 (2) I'm afraid I might be hurt 33.3 8.5 9.2 8.4 9.0	School #: 025	St. Joseph's All Grade, Croque					
SCHOOL SCHOOL Males Male			[N=6]	[N=240]	1]	l=6,028]	
(f) like to be (f) 72 40,1 60,0 60,0 60,0 60,0 40,0 50,0 60,0 40,0 50,0 60,0 40,0 50,0 60,0 40,0 50,0 40,0 50,0 40,0 50,0 40,0 50,0 40,0 50,0 40,0 50,0 40,0 50,0 40,0 50,0 40,0 50,0 40,0 50,0 40,0 50,0 40,0 50,0 40,0 50,0 40,0 50,0 5	SCHOOL IS A PLACE WHERE	School data with 5		for reasons of conf		ROVINCE	
(f) like to be (f) 72 40,1 60,0 60,0 60,0 60,0 40,0 50,0 60,0 40,0 50,0 60,0 40,0 50,0 60,0 40,0 50,0 40,0 50,0 40,0 50,0 40,0 50,0 40,0 50,0 40,0 50,0 40,0 50,0 40,0 50,0 40,0 50,0 40,0 50,0 40,0 50,0 40,0 50,0 40,0 50,0 40,0 50,0 5	STUDENT SATISFACTION		Males Females Total	DISTRICT	Males	Females	Total
				· · · · · · · · · · · · · · · · · · ·			
Simple graph Simp							
4) Floatijk Birt brog 0							
Separating is a lic of fune	· · · · · · · · · · · · · · · · · · ·						
Fig.							
	. ,						
(f) I fear Inselines							
	STUDENT DISSATISFACTION						
(3) Inclinating Inclination In	(1) I feel restless		80.0	45.7	52.6	44.9	48.7
	(2) there is nothing exciting to do		40.0	38.8	52.4	41.2	46.7
(§) Isel loneby (§6) give upset (§6) (§6) give upset (§6) (§6) give upset (§6) (§6) give upset (§6) (§6) (§6) (§6) (§6) (§6) (§6) (§6)	(3) I feel bored		33.3	50.6	65.3	55.8	60.4
	(4) I feel sad		50.0	13.7	16.5	14.1	15.3
(r) You are bassed around too much 66.7 27.2 31.5 23.3 27.4 OPPORTUNITY TO LEARN Total Man Plays with how well to 10 (2) I sam Plays with how well to 60.0 83.3 76.5 70.0 78.5 7.3.3 78.5 7.3.3 78.5 7.3.3 78.5 7.3.3 78.7 87.3 78.7 87.3 78.7 87.3 78.9 78.7 87.3 78.9 78.7 87.3 78.9 78.7 87.3 78.9 78.7 87.3 78.9 78.7 86.0 89.0 87.2 87.3 78.9 78.7 86.0 79.9 77.5 66.0 79.0 70.7 69.1 69.0 71.0 69.9 74.5 67.8 69.0 77.0 60.0 79.4 72.7 66.0 79.0 77.7 66.0 79.9 74.4 72.7 66.0 79.0 77.7 66.0 79.0 77.7 60.0 79.0 77.7 60.0 79.0 77.7 60.0 79.0 77.7 77.0 61.0	(5) I feel lonely		33.3	13.6	14.7	13.3	14.1
Name	(6) I get upset		50.0	30.1	27.7	22.7	25.2
1) In happy with how well id o 83.3 78.5 70.0 78.5 74.3 74.3 73.3 78.5 74.3 73.3 78.5 74.3 73.3 78.5 73.4 73.3 73.5 74.3 73.3 78.5 73	(7) You are bossed around too much		66.7	27.2	31.5	23.3	27.4
(3) Iknow how to cope with the work (9) 195 at 315 at 76.9 (1) 195 at 315 at 76.9 (1) 195 at 315 at 76.9 (1) 195 at 315 at 75.0 (1) 195 at 75.0 (1)	(1) I am happy with how well I do		83.3	78.5	70.0	78.5	74.3
(4) lges statisfaction from the work I do (5) I feel goad about my work (5) I feel goad about my work (5) I can handle my school work (7) the work I do is important to me (83.3 83.3 83.0 75.5 80.5 76.0 70.7 80.5 83.3 83.0 78.6 61.8 79.5 70.7 80.5 70.7 80.5 70.7 80.5 70.7 80.5 70.7 80.5 70.7 80.5 70.7 80.5 70.7 80.5 80.5 70.0 80.3 78.6 61.8 79.5 80.5 70.0 80.3 78.6 61.8 79.5 80.5 70.0 80.5 70.0 80.3 78.6 61.8 79.5 80.5 70.0 80.5 70.0 80.5 70.0 80.3 70.0 80.0 80.0 80.0 80.0 80.0 80.0 80.0	· ·						
			50.0	78.4	74.3	79.3	76.9
	(4) I get satisfaction from the work I do		50.0	71.0	60.9	74.5	67.8
The work I do is important to me	(5) I feel good about my work		66.7	75.7	66.0	79.4	72.7
	(6) I can handle my school work		83.3	83.0	75.5	80.5	78.0
(1) like to learn new things 66,7 91.0 84.3 91.2 87.8 (2) lifind my work interesting 80.0 58.0 42.9 56.3 49.7 (3) I like all my subjects 16.7 43.0 35.6 48.0 41.8 (4) I am genuriely interested in my work 66.7 59.9 48.4 62.4 55.5 (5) I learn the things I need to know 100.0 81.4 68.5 75.0 71.9 (6) my friends and I get together on our own time to discuss what we learned in class 33.3 20.4 13.2 19.1 16.2 EXTENT TO WHICH STUDENT IDENTIFIES WITH THE SCHOOL EXTENT TO WHICH STUDENT IDENTIFIES WITH THE SCHOOL Use of slong with most of the students even though they may not be my friends 80.3 89.9 84.5 89.9 87.2 (2) Loan get along with most of the students seven though they may not be my friends 80.0 91.9 87.4 94.1 90.7 (3) I have lots of friends 80.0 91.9 87.4 94.1 90.7 (3) I have lots of friends 83.3 89.8 87.9 92.3 90.1 <td< td=""><td>(7) the work I do is important to me</td><td></td><td>83.3</td><td>78.6</td><td>61.8</td><td>79.6</td><td>70.7</td></td<>	(7) the work I do is important to me		83.3	78.6	61.8	79.6	70.7
20 Infind my work interesting 80.0 58.0 42.9 56.3 49.7		JL					
16,7	. ,		66.7	91.0	84.3	91.2	87.8
4 I am genuinely interested in my work 66.7 59.9 48.4 68.5 75.0 71.9 (6) my friends and I get together on our own time to discuss what we learned in class 33.3 20.4 31.2 19.1 16.2 EXTENT TO WHICH STUDENT IDENTIFIES WITH THE SCHOOL	· · · · · · · · · · · · · · · · · · ·			58.0	42.9		
The property The	· · · · · · · · · · · · · · · · · · ·						
EXTENT TO WHICH STUDENT IDENTIFIES WITH THE SCHOOL 11 learn to get along with other people 83.3 89.9 84.5 89.9 87.2 (2) Learn get along with most of the students even though they may not be my friends 83.3 89.0 91.9 87.4 94.1 90.7 (3) Inave lots of friends 83.3 89.8 87.9 92.3 90.1 (4) having different kinds of students in my class helps me get along with everyone 83.3 80.3 71.8 82.7 77.3 (5) you have to get along even with students you don't like 83.3 59.4 48.8 57.4 53.3 (6) I sometimes wish I were different than I am 33.3 36.1 33.9 39.5 36.5 (7) I know that people think a lot of me 66.7 65.4 63.2 69.0 66.1 (2) people come to me for help 66.7 58.6 42.3 65.2 54.0 (3) I feel innortant 50.0 69.2 60.1 63.4 61.3 (4) people credit me for what I can do 66.7 73.2 65.3 73.3 69.3 (5) teachers ask me to help out 66.7 55.7 44.9 52.0 48.5 (6) people think I can do a lot of things 83.3 66.4 69.2 69.4 69.3 (7) I teachers treat me fairly in class 66.7 78.8 69.9 79.6 74.8 (8) (9) (9) (10)	. ,						
1) learn to get along with other people 83.3 89.9 84.5 89.9 87.2	(6) my friends and I get together on our o	own time to discuss what we learned in class	33.3	20.4	13.2	19.1	16.2
C2 can get along with most of the students even though they may not be my friends 80.0 91.9 87.4 94.1 90.7 (3) I have lots of friends 83.3 89.8 87.9 92.3 90.1 (4) having different kinds of students in my class helps me get along with everyone 83.3 80.3 71.8 82.7 77.3 (5) you have to get along even with students you don't like 83.3 59.4 48.8 57.4 53.3 50.0 48.8 57.4 53.3 50.0 50.				20.0	0.4.5		07.0
3 Nave lots of friends	- · · · · · · · · · · · · · · · ·						
(4) having different kinds of students in my class helps me get along with everyone 83.3 80.3 71.8 82.7 77.3 (5) you have to get along even with students you don't like 83.3 59.4 48.8 57.4 53.3 (6) I sometimes wish I were different than I am 33.3 36.1 33.9 39.5 36.8 STUDENT' PERCEPTION OF THEIR OWN STATUS WITHIN THE SCHOOL (11) I know that people think a lot of me 66.7 65.4 63.2 69.0 66.1 (2) people come to me for help 66.7 58.6 42.3 65.2 54.0 (3) I feel important 50.0 69.2 60.1 63.4 61.8 (4) people credit me for what I can do 66.7 73.2 65.3 73.3 69.3 (5) teachers ask me to help out 66.7 55.7 44.9 52.0 48.5 (6) people think I can do a lot of things 83.3 66.4 69.2 69.4 69.3 STUDENTS' PERCEPTION OF TEACHERS (1) teachers treat me fairly in class 66.7 80.1 75.8 85.9 80.9 (2) teachers listen to what I have to say 66.7<	.,	ents even though they may not be my friends					
(5) you have to get along even with students you don't like 83.3 59.4 48.8 57.4 53.3 (6) I sometimes wish I were different than I am 33.3 36.1 33.9 39.5 36.8 STUDENT' PERCEPTION OF THEIR OWN STATUS WITHIN THE SCHOOL (1) I know that people think a lot of me 66.7 65.4 63.2 69.0 66.1 (2) people come to me for help 66.7 58.6 42.3 65.2 54.0 (3) I feel imnortant 50.0 69.2 60.1 63.4 61.8 (4) people credit me for what I can do 66.7 73.2 65.3 73.3 69.3 (5) teachers ask me to help out 66.7 55.7 44.9 52.0 48.5 (5) teachers sak me to help out 66.7 55.7 44.9 52.0 48.5 (5) teachers treat me fairly in class 66.7 80.1 75.8 85.9 80.9 (2) teachers listen to what I have to say 66.7 78.8 69.9 79.6 74.8 (3) teachers are usually fair 50.0 79.3 71.1 78.5 74.9 (4) teachers sile me to							
STUDENT* PERCEPTION OF THEIR OWN STATUS WITHIN THE SCHOOL (1) I know that people think a lot of me 66.7 65.4 63.2 69.0 66.1 (2) people come to me for help 66.7 58.6 42.3 65.2 54.0 (3) I feel important 50.0 69.2 60.1 63.4 61.8 (4) people credit me for what I can do 66.7 73.2 65.3 73.3 69.3 (5) teachers ask me to help out 66.7 55.7 44.9 52.0 48.5 (6) people think I can do a lot of things 83.3 66.4 69.2 69.4 69.3 STUDENTS* PERCEPTION OF TEACHERS 66.7 78.8 69.9 79.6 (1) teachers treat me fairly in class 66.7 78.8 69.9 79.6 (2) teachers give me the marks I deserve 83.3 81.3 73.8 82.8 78.4 (3) teachers are usually fair 50.0 79.6 69.3 78.3 73.9 (4) teachers pive me the marks I deserve 83.3 81.3 73.8 82.8 78.4 (5) teachers help me to do my best 100.0 79.6 69.3 78.3 73.9 (6) I like my teachers 50.0 77.6 70.9 84.3 77.7							
STUDENT' PERCEPTION OF THEIR OWN STATUS WITHIN THE SCHOOL STUDENT' PERCEPTION OF THEIR OWN STATUS WITHIN THE SCHOOL STUDENT' PERCEPTION OF THEIR OWN STATUS WITHIN THE SCHOOL State of the power	. , ,	•					
(1) I know that people think a lot of me 66.7 65.4 63.2 69.0 66.1 (2) people come to me for help 66.7 58.6 42.3 65.2 54.0 (3) I feel innortant 50.0 69.2 60.1 63.4 61.8 (4) people credit me for what I can do 66.7 73.2 65.3 73.3 69.3 (5) teachers ask me to help out 66.7 55.7 44.9 52.0 48.5 (6) people think I can do a lot of things 83.3 66.4 69.2 69.4 69.3 STUDENTS' PERCEPTION OF TEACHERS (1) teachers treat me fairly in class 66.7 80.1 75.8 85.9 80.9 (2) teachers listen to what I have to say 66.7 78.8 69.9 79.6 74.8 (3) teachers are usually fair 50.0 79.3 71.1 78.5 74.9 (4) teachers give me the marks I deserve 83.3 81.3 73.8 82.8 78.4 (5) teachers help me to do my best 100.0 79.6 69.3 78.3 77.7 SAFETY AND SECURITY (1)	(6) I sometimes wish I were different that	n I am	33.3	36.1	33.9	39.5	36.8
(2) people come to me for help 66.7 58.6 42.3 65.2 54.0 (3) I feel important 50.0 69.2 60.1 63.4 61.8 (4) people credit me for what I can do 66.7 73.2 65.3 73.3 69.3 (5) teachers ask me to help out 66.7 55.7 44.9 52.0 48.5 (6) people think I can do a lot of things 83.3 66.4 69.2 69.4 69.3 STUDENTS' PERCEPTION OF TEACHERS (1) teachers treat me fairly in class 66.7 80.1 75.8 85.9 80.9 (2) teachers listen to what I have to say 66.7 78.8 69.9 79.6 74.8 (3) teachers are usually fair 50.0 79.3 71.1 78.5 74.9 (4) teachers give me the marks I deserve 83.3 81.3 73.8 82.8 78.4 (5) teachers help me to do my best 100.0 79.6 69.3 78.3 73.9 (6) I like my teachers 50.0 77.6 70.9 84.3 77.7 SAFETY AND SECURITY (1) I feel safe from		VN STATUS WITHIN THE SCHOOL	00.7	05.4	60.0	60.0	00.4
31 feel important 50.0 69.2 60.1 63.4 61.8 (4) people credit me for what I can do 66.7 73.2 65.3 73.3 69.3 (5) teachers ask me to help out 66.7 55.7 44.9 52.0 48.5 (6) people think I can do a lot of things 83.3 66.4 69.2 69.4 69.3 STUDENTS' PERCEPTION OF TEACHERS							
(4) people credit me for what I can do 66.7 73.2 65.3 73.3 69.3 (5) teachers ask me to help out 66.7 55.7 44.9 52.0 48.5 (6) people think I can do a lot of things 83.3 66.4 69.2 69.4 69.3 STUDENTS' PERCEPTION OF TEACHERS (1) teachers treat me fairly in class 66.7 80.1 75.8 85.9 80.9 (2) teachers listen to what I have to say 66.7 78.8 69.9 79.6 74.8 (3) teachers are usually fair 50.0 79.3 71.1 78.5 74.9 (4) teachers give me the marks I deserve 83.3 81.3 73.8 82.8 78.4 (5) teachers help me to do my best 100.0 79.6 69.3 78.3 73.9 (6) I like my teachers 50.0 77.6 70.9 84.3 77.7 SAFETY AND SECURITY (1) I feel safe from personal harm 66.7 82.3 78.8 83.0 80.9 (2) I'm afraid I might be hurt 33.3 8.5 9.2 8.4 9.0 (3) Student							
(5) teachers ask me to help out 66.7 55.7 44.9 52.0 48.5 (6) people think I can do a lot of things 83.3 66.4 69.2 69.4 69.3 STUDENTS' PERCEPTION OF TEACHERS (1) teachers treat me fairly in class 66.7 80.1 75.8 85.9 80.9 (2) teachers listen to what I have to say 66.7 78.8 69.9 79.6 74.8 (3) teachers are usually fair 50.0 79.3 71.1 78.5 74.9 (4) teachers give me the marks I deserve 83.3 81.3 73.8 82.8 78.4 (5) teachers help me to do my best 100.0 79.6 69.3 78.3 73.9 (6) I like my teachers 50.0 77.6 70.9 84.3 77.7 SAFETY AND SECURITY (1) I feel safe from personal harm 66.7 82.3 78.8 83.0 80.9 (2) I'm afraid I might be hurt 33.3 8.5 9.2 8.4 9.0 (3) Students seem to hurt each other a lot 33.3 21.1 25.5 24.8 25.2							
(6) people think I can do a lot of things 83.3 66.4 69.2 69.4 69.3 STUDENTS' PERCEPTION OF TEACHERS (1) teachers treat me fairly in class 66.7 80.1 75.8 85.9 80.9 (2) teachers listen to what I have to say 66.7 78.8 69.9 79.6 74.8 (3) teachers are usually fair 50.0 79.3 71.1 78.5 74.9 (4) teachers give me the marks I deserve 83.3 81.3 73.8 82.8 78.4 (5) teachers help me to do my best 100.0 79.6 69.3 78.3 73.9 (6) I like my teachers 50.0 77.6 70.9 84.3 77.7 SAFETY AND SECURITY (1) I feel safe from personal harm 66.7 82.3 78.8 83.0 80.9 (2) I'm afraid I might be hurt 33.3 8.5 9.2 8.4 9.0 (3) Students seem to hurt each other a lot 33.3 21.1 25.5 24.8 25.2							
STUDENTS' PERCEPTION OF TEACHERS							
(1) teachers treat me fairly in class 66.7 80.1 75.8 85.9 80.9 (2) teachers listen to what I have to say 66.7 78.8 69.9 79.6 74.8 (3) teachers are usually fair 50.0 79.3 71.1 78.5 74.9 (4) teachers give me the marks I deserve 83.3 81.3 73.8 82.8 78.4 (5) teachers help me to do my best 100.0 79.6 69.3 78.3 73.9 (6) I like my teachers 50.0 77.6 70.9 84.3 77.7 SAFETY AND SECURITY (1) I feel safe from personal harm 66.7 82.3 78.8 83.0 80.9 (2) I'm afraid I might be hurt 33.3 8.5 9.2 8.4 9.0 (3) Students seem to hurt each other a lot 33.3 21.1 25.5 24.8 25.2	.,,						
(2) teachers listen to what I have to say 66.7 78.8 69.9 79.6 74.8 (3) teachers are usually fair 50.0 79.3 71.1 78.5 74.9 (4) teachers give me the marks I deserve 83.3 81.3 73.8 82.8 78.4 (5) teachers help me to do my best 100.0 79.6 69.3 78.3 73.9 (6) I like my teachers 50.0 77.6 70.9 84.3 77.7 SAFETY AND SECURITY (1) I feel safe from personal harm 66.7 82.3 78.8 83.0 80.9 (2) I'm afraid I might be hurt 33.3 8.5 9.2 8.4 9.0 (3) Students seem to hurt each other a lot 33.3 21.1 25.5 24.8 25.2		:K5	20.7	00.4	75.0	05.0	00.0
(3) teachers are usually fair 50.0 79.3 71.1 78.5 74.9 (4) teachers give me the marks I deserve 83.3 81.3 73.8 82.8 78.4 (5) teachers help me to do my best 100.0 79.6 69.3 78.3 73.9 (6) I like my teachers 50.0 77.6 70.9 84.3 77.7 SAFETY AND SECURITY (1) I feel safe from personal harm 66.7 82.3 78.8 83.0 80.9 (2) I'm afraid I might be hurt 33.3 8.5 9.2 8.4 9.0 (3) Students seem to hurt each other a lot 33.3 21.1 25.5 24.8 25.2	• •						
(4) teachers give me the marks I deserve 83.3 81.3 73.8 82.8 78.4 (5) teachers help me to do my best 100.0 79.6 69.3 78.3 73.9 (6) I like my teachers 50.0 77.6 70.9 84.3 77.7 SAFETY AND SECURITY (1) I feel safe from personal harm 66.7 82.3 78.8 83.0 80.9 (2) I'm afraid I might be hurt 33.3 8.5 9.2 8.4 9.0 (3) Students seem to hurt each other a lot 33.3 21.1 25.5 24.8 25.2							
100.0 79.6 69.3 78.3 73.9 77.6 100.0 77.6 70.9 84.3 77.7 77.6 70.9 84.3 77.7 77.6 77.6 77.6 77.6 77.6 77.6 77.6 77.6 77.7 77.7 77.6 77.6 77.7		•					
(6) I like my teachers 50.0 77.6 70.9 84.3 77.7 SAFETY AND SECURITY (1) I feel safe from personal harm 66.7 82.3 78.8 83.0 80.9 (2) I'm afraid I might be hurt 33.3 8.5 9.2 8.4 9.0 (3) Students seem to hurt each other a lot 33.3 21.1 25.5 24.8 25.2	- · ·	U					
SAFETY AND SECURITY (1) I feel safe from personal harm (2) I'm afraid I might be hurt (3) Students seem to hurt each other a lot (4) I'm afraid I might be hurt (5) Students seem to hurt each other a lot							
(1) I feel safe from personal harm 66.7 82.3 78.8 83.0 80.9 (2) I'm afraid I might be hurt 33.3 8.5 9.2 8.4 9.0 (3) Students seem to hurt each other a lot 33.3 21.1 25.5 24.8 25.2			33.0			, .	
(2) I'm afraid I might be hurt 33.3 8.5 9.2 8.4 9.0 (3) Students seem to hurt each other a lot 33.3 21.1 25.5 24.8 25.2			66.7	82.3	78.8	83.0	80.9
(3) Students seem to hurt each other a lot 33.3 21.1 25.5 24.8 25.2	• •						
	- · ·	ot					
	· 				-		

Schools with 5 or fewer students will not be displayed.

25

Modification Time: 3/30/2004 Modification Date:

9:45:41AM



Grade Twelve, 2000-01

(All values are percent agreeing with statements.)

District 2 - Northern Peninsula/Labrador South

Number of Students

School #: 054	St. Lewis Academy, St. Lewis		Trainibor or Otadorito			
3011001 #. 03 4	of Lewis Academy, of Lewis	[N=3]	[N=240]	1]	N=6,028]	
SCHOOL IS A PLACE WHERE	School data with 5	or fewer students withheld to SCHOOL	for reasons of conf		ROVINCE	
STUDENT SATISFACTION		Males Females Total	DISTRICT	Males	Females	Total
(1) I like to be		iviales <u>l'elliales</u> <u>l'otal</u>	<u>57.2</u>	49.1		
* *					64.0	56.6
(2) I get enjoyment			56.6	44.8	54.6	49.8
(3) I feel great			54.3	42.6	53.5	48.3
(4) I really like to go			43.0	33.3	43.4	38.5
(5) learning is a lot of fun			54.0	41.2	50.9	46.1
(6) I feel happy			72.8	64.7	76.0	70.4
(7) I feel proud to be a student			67.7	57.3	74.5	66.1
STUDENT DISSATISFACTION (1) I feel restless			45.7	52.6	44.9	48.7
. ,			38.8	52.6 52.4	44.9	46.7
(2) I feel bared						
(3) I feel bored			50.6	65.3	55.8	60.4
(4) I feel sad			13.7	16.5	14.1	15.3
(5) I feel lonely			13.6	14.7	13.3	14.1
(6) I get upset			30.1	27.7	22.7	25.2
(7) You are bossed around too much			27.2	31.5	23.3	27.4
OPPORTUNITY TO LEARN			70 5	70.0	70 F	74.0
(1) I am happy with how well I do			78.5	70.0	78.5	74.3
(2) I know the sorts of things I do well			88.0	85.2	89.7	87.4
(3) I know how to cope with the work			78.4	74.3	79.3	76.9
(4) I get satisfaction from the work I do			71.0	60.9	74.5	67.8
(5) I feel good about my work			75.7	66.0	79.4	72.7
(6) I can handle my school work			83.0	75.5	80.5	78.0
(7) the work I do is important to me			78.6	61.8	79.6	70.7
EXTENT TO WHICH SCHOOL IS USEF	UL					
(1) I like to learn new things			91.0	84.3	91.2	87.8
(2) I find my work interesting			58.0	42.9	56.3	49.7
(3) I like all my subjects			43.0	35.6	48.0	41.8
(4) I am genuinely interested in my work	(59.9	48.4	62.4	55.5
(5) I learn the things I need to know			81.4	68.5	75.0	71.9
(6) my friends and I get together on our	own time to discuss what we learned in class		20.4	13.2	19.1	16.2
EXTENT TO WHICH STUDENT IDENTIF						
(1) I learn to get along with other people			89.9	84.5	89.9	87.2
	ents even though they may not be my friends		91.9	87.4	94.1	90.7
(3) I have lots of friends			89.8	87.9	92.3	90.1
	my class helps me get along with everyone		80.3	71.8	82.7	77.3
(5) you have to get along even with stud	•		59.4	48.8	57.4	53.3
(6) I sometimes wish I were different that	an I am		36.1	33.9	39.5	36.8
STUDENT' PERCEPTION OF THEIR OV	WN STATUS WITHIN THE SCHOOL		05.4	00.0		20.4
(1) I know that people think a lot of me			65.4	63.2	69.0	66.1
(2) Leading and the			58.6	42.3	65.2	54.0
(3) I feel important			69.2	60.1	63.4	61.8
(4) people credit me for what I can do			73.2	65.3	73.3	69.3
(5) teachers ask me to help out			55.7	44.9	52.0	48.5
(6) people think I can do a lot of things			66.4	69.2	69.4	69.3
STUDENTS' PERCEPTION OF TEACHE	ERS					
(1) teachers treat me fairly in class			80.1	75.8	85.9	80.9
(2) teachers listen to what I have to say			78.8	69.9	79.6	74.8
(3) teachers are usually fair			79.3	71.1	78.5	74.9
(4) teachers give me the marks I deserv	re		81.3	73.8	82.8	78.4
(5) teachers help me to do my best			79.6	69.3	78.3	73.9
(6) I like my teachers			77.6	70.9	84.3	77.7
SAFETY AND SECURITY						
(1) I feel safe from personal harm			82.3	78.8	83.0	80.9
(2) I'm afraid I might be hurt			8.5	9.2	8.4	9.0
(3) Students seem to hurt each other a l			21.1	25.5	24.8	25.2
(4) Students pick on each other all the ti	me		39.2	43.7	46.1	45.1

Schools with 5 or fewer students will not be displayed.

26



Grade Twelve, 2000-01

(All values are percent agreeing with statements.)

District 2 - Northern Peninsula/Labrador South

Number of Students

School #: 040	St. Mary's AG, Mary's Harbour					
	•	[N=5]	[N=240]	1]	l=6,028]	
SCHOOL IS A PLACE WHERE	School data with 5 o	or fewer students withheld SCHOOL	for reasons of conf		ROVINCE	
STUDENT SATISFACTION		Males Females Total	DISTRICT	<u>Males</u>	<u>Females</u>	Total
(1) I like to be			57.2	49.1	64.0	56.6
(2) I get enjoyment			56.6	44.8	54.6	49.8
(3) I feel great			54.3	42.6	53.5	48.3
(4) I really like to go			43.0	33.3	43.4	38.5
(5) learning is a lot of fun			54.0	41.2	50.9	46.1
(6) I feel happy			72.8	64.7	76.0	70.4
(7) I feel proud to be a student			67.7	57.3	74.5	66.1
STUDENT DISSATISFACTION						
(1) I feel restless			45.7	52.6	44.9	48.7
(2) there is nothing exciting to do			38.8	52.4	41.2	46.7
(3) I feel bored			50.6	65.3	55.8	60.4
(4) I feel sad			13.7	16.5	14.1	15.3
(5) I feel lonely			13.6	14.7	13.3	14.1
(6) I get upset			30.1	27.7	22.7	25.2
(7) You are bossed around too much			27.2	31.5	23.3	27.4
OPPORTUNITY TO LEARN						
(1) I am happy with how well I do			78.5	70.0	78.5	74.3
(2) I know the sorts of things I do well			88.0	85.2	89.7	87.4
(3) I know how to cope with the work			78.4	74.3	79.3	76.9
(4) I get satisfaction from the work I do			71.0	60.9	74.5	67.8
(5) I feel good about my work			75.7	66.0	79.4	72.7
(6) I can handle my school work			83.0	75.5	80.5	78.0
(7) the work I do is important to me			78.6	61.8	79.6	70.7
EXTENT TO WHICH SCHOOL IS USEFU	JL					
(1) I like to learn new things			91.0	84.3	91.2	87.8
(2) I find my work interesting			58.0	42.9	56.3	49.7
(3) I like all my subjects			43.0	35.6	48.0	41.8
(4) I am genuinely interested in my work			59.9	48.4	62.4	55.5
(5) I learn the things I need to know			81.4	68.5	75.0	71.9
(6) my friends and I get together on our c	own time to discuss what we learned in class		20.4	13.2	19.1	16.2
EXTENT TO WHICH STUDENT IDENTIF	IES WITH THE SCHOOL					
(1) I learn to get along with other people			89.9	84.5	89.9	87.2
· · · · · · · · · · · · · · · · · · ·	ents even though they may not be my friends		91.9	87.4	94.1	90.7
(3) I have lots of friends			89.8	87.9	92.3	90.1
	ny class helps me get along with everyone		80.3	71.8	82.7	77.3
(5) you have to get along even with stude	•		59.4	48.8	57.4	53.3
(6) I sometimes wish I were different than	n I am		36.1	33.9	39.5	36.8
STUDENT' PERCEPTION OF THEIR OW	N STATUS WITHIN THE SCHOOL					00.4
(1) I know that people think a lot of me			65.4	63.2	69.0	66.1
(2) people come to me for help			58.6	42.3	65.2	54.0
(3) I feel important			69.2	60.1	63.4	61.8
(4) people credit me for what I can do			73.2	65.3	73.3	69.3
(5) teachers ask me to help out			55.7	44.9	52.0	48.5
(6) people think I can do a lot of things			66.4	69.2	69.4	69.3
STUDENTS' PERCEPTION OF TEACHE	RS		20.4	75.0	25.0	
(1) teachers treat me fairly in class			80.1	75.8	85.9	80.9
(2) teachers listen to what I have to say			78.8	69.9	79.6	74.8
(3) teachers are usually fair			79.3	71.1	78.5	74.9
(4) teachers give me the marks I deserve	9		81.3	73.8	82.8	78.4
(5) teachers help me to do my best			79.6	69.3	78.3	73.9
(6) I like my teachers			77.6	70.9	84.3	77.7
SAFETY AND SECURITY (1) I feel safe from personal harm			92.2	70 0	92 A	90.0
(1) I feel safe from personal harm			82.3	78.8	83.0	80.9
(2) I'm afraid I might be hurt	nt		8.5	9.2	8.4	9.0
(3) Students seem to hurt each other all			21.1	25.5	24.8	25.2
(4) Students pick on each other all the tin	ne -		39.2	43.7	46.1	45.1

Schools with 5 or fewer students will not be displayed.

27



Grade Twelve, 2000-01

(All values are percent agreeing with statements.)

District 3 - Deer Lake/Corner Brook/St. Barbe

Number of Students

O als a all #2 000	5 5 4 4 4 4 5 4		Number of Students						
School #: 393	Bonne Bay Academy, Woody Point	[N=10]		[N=560]	1]	N=6,028]			
SCHOOL IS A PLACE WHERE	School data with 5 c			reasons of conf					
		SCHO				ROVINCE			
STUDENT SATISFACTION		Males Female		DISTRICT	<u>Males</u>	<u>Females</u>	Total		
(1) I like to be		28.6	30.0	60.2	49.1	64.0	56.6		
(2) I get enjoyment (3) I feel great		0.0 14.3	20.0 30.0	49.4 47.2	44.8 42.6	54.6 53.5	49.8 48.3		
(4) I really like to go		14.3	10.0	41.0	33.3	43.4	38.5		
(5) learning is a lot of fun		28.6	50.0	48.2	41.2	50.9	46.1		
(6) I feel happy		16.7	33.3	69.1	64.7	76.0	70.4		
(7) I feel proud to be a student		28.6	40.0	65.2	57.3	74.5	66.1		
STUDENT DISSATISFACTION									
(1) I feel restless		50.0	44.4	51.4	52.6	44.9	48.7		
(2) there is nothing exciting to do		57.1	70.0	47.7	52.4	41.2	46.7		
(3) I feel bored		100.0	80.0	61.4	65.3	55.8	60.4		
(4) I feel sad		57.1	40.0	17.4	16.5	14.1	15.3		
(5) I feel lonely		28.6	20.0	13.7	14.7	13.3	14.1		
(6) I get upset(7) You are bossed around too much		50.0 42.9	33.3 30.0	28.2 28.2	27.7 31.5	22.7 23.3	25.2 27.4		
(7) Tod are bessed around too much		42.9	30.0	20.2	31.3	20.0	21.4		
OPPORTUNITY TO LEARN (1) I am happy with how well I do		71.4	70.0	75.3	70.0	78.5	74.3		
(2) I know the sorts of things I do well		85.7	90.0	86.0	85.2	89.7	87.4		
(3) I know how to cope with the work		85.7	80.0	74.7	74.3	79.3	76.9		
(4) I get satisfaction from the work I do		28.6	50.0	66.9	60.9	74.5	67.8		
(5) I feel good about my work		42.9	60.0	73.2	66.0	79.4	72.7		
(6) I can handle my school work		42.9	50.0	72.4	75.5	80.5	78.0		
(7) the work I do is important to me		42.9	50.0	68.0	61.8	79.6	70.7		
EXTENT TO WHICH SCHOOL IS USEF	UL								
(1) I like to learn new things		57.1	60.0	85.8	84.3	91.2	87.8		
(2) I find my work interesting		42.9	50.0	49.4	42.9	56.3	49.7		
(3) I like all my subjects		28.6	40.0	37.6	35.6	48.0	41.8		
(4) I am genuinely interested in my work	3	57.1	60.0	57.0	48.4	62.4	55.5		
(5) I learn the things I need to know	own time to discuss what we learned in class	66.7	66.7	70.8	68.5	75.0	71.9		
(b) my friends and I get together on our	own time to discuss what we learned in class	28.6	20.0	16.0	13.2	19.1	16.2		
EXTENT TO WHICH STUDENT IDENTII		05.7	00.0	07.0	04.5	90.0	07.0		
(1) I learn to get along with other people	ents even though they may not be my friends	85.7 100.0	90.0 100.0	87.2 91.7	84.5 87.4	89.9 94.1	87.2 90.7		
(3) I have lots of friends	ents even though they may not be my menus	85.7	90.0	89.3	87.4 87.9	92.3	90.7		
	my class helps me get along with everyone	57.1	70.0	78.4	71.8	82.7	77.3		
(5) you have to get along even with stud		57.1	50.0	54.2	48.8	57.4	53.3		
(6) I sometimes wish I were different that	· ·	33.3	33.3	41.4	33.9	39.5	36.8		
STUDENT' PERCEPTION OF THEIR OV	WN STATUS WITHIN THE SCHOOL								
(1) I know that people think a lot of me		28.6	40.0	70.1	63.2	69.0	66.1		
(2) people come to me for help		14.3	20.0	57.1	42.3	65.2	54.0		
(3) I feel important		33.3	44.4	63.1	60.1	63.4	61.8		
(4) people credit me for what I can do		42.9	60.0	69.5	65.3	73.3	69.3		
(5) teachers ask me to help out		33.3	33.3	53.3	44.9	52.0	48.5		
(6) people think I can do a lot of things		33.3	44.4	70.1	69.2	69.4	69.3		
STUDENTS' PERCEPTION OF TEACHE	ERS	74.4	00.0	22.2		6- 6	22.5		
(1) teachers treat me fairly in class		71.4	80.0	83.6	75.8	85.9	80.9		
(2) teachers listen to what I have to say		42.9	60.0	74.7	69.9	79.6	74.8		
(3) teachers are usually fair(4) teachers give me the marks I deserv		57.1 57.1	70.0 70.0	77.5 80.3	71.1 73.8	78.5 82.8	74.9 78.4		
(5) teachers help me to do my best		42.9	70.0 60.0	73.6	73.6 69.3	62.6 78.3	73.9		
(6) I like my teachers		28.6	40.0	77.4	70.9	84.3	77.7		
SAFETY AND SECURITY									
(1) I feel safe from personal harm		71.4	70.0	82.9	78.8	83.0	80.9		
(2) I'm afraid I might be hurt		0.0	0.0	7.3	9.2	8.4	9.0		
(3) Students seem to hurt each other a l	ot	57.1	44.4	23.7	25.5	24.8	25.2		
(4) Students pick on each other all the ti	me	100.0	90.0	45.5	43.7	46.1	45.1		

Schools with 5 or fewer students will not be displayed.

28



Grade Twelve, 2000-01

(All values are percent agreeing with statements.)

District 3 - Deer Lake/Corner Brook/St. Barbe

Number of Students

					Number of Students			
School #: 388	Cow Head School Complex, Cow Head		[N=14]		[N=560]	1]	N=6,028]	
SCHOOL IS A PLACE WHERE			SCHOOL			P	ROVINCE	
OTUDENT CATIOEACTION		Moloo			DISTRICT			Total
STUDENT SATISFACTION			Females	<u>Total</u>	DISTRICT	Males 40.4	<u>Females</u>	<u>Total</u>
(1) I like to be		42.9	85.7	64.3	60.2	49.1	64.0	56.6
(2) I get enjoyment		71.4	71.4	71.4	49.4	44.8	54.6	49.8
(3) I feel great		42.9	42.9	42.9	47.2	42.6	53.5	48.3
(4) I really like to go		40.0	57.1	50.0	41.0	33.3	43.4	38.5
(5) learning is a lot of fun		57.1	57.1	57.1	48.2	41.2	50.9	46.1
(6) I feel happy		66.7	85.7	76.9	69.1	64.7	76.0	70.4
(7) I feel proud to be a student		66.7	71.4	69.2	65.2	57.3	74.5	66.1
STUDENT DISSATISFACTION								
(1) I feel restless		85.7	71.4	78.6	51.4	52.6	44.9	48.7
(2) there is nothing exciting to do		100.0	57.1	78.6	47.7	52.4	41.2	46.7
(3) I feel bored		85.7	83.3	84.6	61.4	65.3	55.8	60.4
(4) I feel sad		0.0	14.3	7.7	17.4	16.5	14.1	15.3
(5) I feel lonely		0.0	14.3	7.1	13.7	14.7	13.3	14.1
(6) I get upset		28.6	28.6	28.6	28.2	27.7	22.7	25.2
(7) You are bossed around too much		28.6	33.3	30.8	28.2	31.5	23.3	27.4
OPPORTUNITY TO LEARN								
(1) I am happy with how well I do		71.4	100.0	85.7	75.3	70.0	78.5	74.3
(2) I know the sorts of things I do well		85.7	85.7	85.7	86.0	85.2	89.7	87.4
(3) I know how to cope with the work		85.7	85.7	85.7	74.7	74.3	79.3	76.9
(4) I get satisfaction from the work I do		42.9	71.4	57.1	66.9	60.9	74.5	67.8
(5) I feel good about my work		85.7	85.7	85.7	73.2	66.0	79.4	72.7
(6) I can handle my school work		71.4	71.4	71.4	72.4	75.5	80.5	78.0
(7) the work I do is important to me		100.0	85.7	92.9	68.0	61.8	79.6	70.7
EXTENT TO WHICH SCHOOL IS USED								
(1) I like to learn new things	OL .	100.0	100.0	100.0	85.8	84.3	91.2	87.8
(2) I find my work interesting		71.4	71.4	71.4	49.4	42.9	56.3	49.7
(3) I like all my subjects		14.3	28.6	21.4	37.6	35.6	48.0	41.8
(4) I am genuinely interested in my work		16.7	71.4	46.2	57.0	48.4	62.4	55.5
(5) I learn the things I need to know		71.4	71.4	71.4	70.8	68.5	75.0	71.9
- · ·	own time to discuss what we learned in class	40.0	14.3	25.0	16.0	13.2	19.1	16.2
.,,								
EXTENT TO WHICH STUDENT IDENTIF								
(1) I learn to get along with other people		83.3	85.7	84.6	87.2	84.5	89.9	87.2
., .	ents even though they may not be my friends	100.0	85.7	92.9	91.7	87.4	94.1	90.7
(3) I have lots of friends		83.3	85.7	84.6	89.3	87.9	92.3	90.1
· · ·	my class helps me get along with everyone	100.0	85.7	92.9	78.4	71.8	82.7	77.3
(5) you have to get along even with stud	<u> </u>	40.0	16.7	27.3	54.2	48.8	57.4	53.3
(6) I sometimes wish I were different that	n I am	75.0	28.6	45.5	41.4	33.9	39.5	36.8
STUDENT' PERCEPTION OF THEIR OV	VN STATUS WITHIN THE SCHOOL							
(1) I know that people think a lot of me	01/11/00 11/11/11/11/11/2 00/10/02	40.0	71.4	58.3	70.1	63.2	69.0	66.1
(2) people come to me for help		28.6	100.0	64.3	57.1	42.3	65.2	54.0
(3) I feel important		57.1	42.9	50.0	63.1	60.1	63.4	61.8
(4) people credit me for what I can do		100.0	85.7	92.3	69.5	65.3	73.3	69.3
(5) teachers ask me to help out		57.1	85.7	71.4	53.3	44.9	52.0	48.5
(6) people think I can do a lot of things		57.1	71.4	64.3	70.1	69.2	69.4	69.3
()								
STUDENTS' PERCEPTION OF TEACHE	ERS							
(1) teachers treat me fairly in class		85.7	85.7	85.7	83.6	75.8	85.9	80.9
(2) teachers listen to what I have to say		71.4	85.7	78.6	74.7	69.9	79.6	74.8
(3) teachers are usually fair		66.7	71.4	69.2	77.5	71.1	78.5	74.9
(4) teachers give me the marks I deserve	e	71.4	100.0	85.7	80.3	73.8	82.8	78.4
(5) teachers help me to do my best		71.4	85.7	78.6	73.6	69.3	78.3	73.9
(6) I like my teachers		57.1	85.7	71.4	77.4	70.9	84.3	77.7
SAFETY AND SECURITY								
(1) I feel safe from personal harm		100.0	85.7	92.9	82.9	78.8	83.0	80.9
(2) I'm afraid I might be hurt		0.0	28.6	20.0	7.3	9.2	8.4	9.0
(3) Students seem to hurt each other a le	ot	16.7	42.9	30.8	23.7	25.5	24.8	25.2
(4) Students pick on each other all the ti		57.1	50.0	53.8	45.5	43.7	46.1	45.1
(, , , , , , , , , , , , , , , , , , ,		57.1	55.0	55.6	10.0	10.7	10.1	10.1

Schools with 5 or fewer students will not be displayed.

. . .

29



Grade Twelve, 2000-01

(All values are percent agreeing with statements.)

District 3 - Deer Lake/Corner Brook/St. Barbe

Number of Students

					Number of Students			
School #: 390	Elwood Regional High, Deer Lake		[N=86]		[N=560]	1]	N=6,028]	
SCHOOL IS A PLACE WHERE			SCHOOL			Р	ROVINCE	
STUDENT SATISFACTION		Males	Females	<u>Total</u>	DISTRICT	Males	Females	<u>Total</u>
(1) I like to be		37.2	59.0	47.6	60.2	49.1	64.0	56.6
(2) I get enjoyment		27.3	43.9	35.3	49.4	44.8	54.6	49.8
(3) I feel great		23.8	57.1	40.5	47.2	42.6	53.5	48.3
(4) I really like to go		19.0	38.1	28.6	41.0	33.3	43.4	38.5
(5) learning is a lot of fun		31.8	39.0	35.3	48.2	41.2	50.9	46.1
(6) I feel happy		60.5	78.6	69.4	69.1	64.7	76.0	70.4
(7) I feel proud to be a student		48.8	73.8	61.2	65.2	57.3	74.5	66.1
STUDENT DISSATISFACTION		55.0	40.0	54.0	54.4	50.0	44.0	40.7
(1) I feel restless	_	55.8	46.3	51.2	51.4	52.6	44.9	48.7
(2) I feel bared	0	64.3	42.9	53.6	47.7	52.4	41.2	46.7
(3) I feel bored		69.8	61.0	65.5	61.4	65.3	55.8	60.4
(4) I feel sad (5) I feel lonely		30.2 9.1	17.1	23.8 12.8	17.4 13.7	16.5	14.1	15.3 14.1
• •		38.1	16.7			14.7 27.7	13.3 22.7	25.2
(6) I get upset	nuch		22.0 25.0	30.1 29.8	28.2 28.2			25.2 27.4
(7) You are bossed around too n	писл	34.1	25.0	29.0	20.2	31.5	23.3	27.4
OPPORTUNITY TO LEARN (1) I am happy with how well I do	0	67.4	85.7	76.5	75.3	70.0	78.5	74.3
(2) I know the sorts of things I do		83.7	95.1	89.3	86.0	85.2	89.7	87.4
(3) I know how to cope with the		69.0	90.2	79.5	74.7	74.3	79.3	76.9
(4) I get satisfaction from the wo		46.5	80.5	63.1	66.9	60.9	74.5	67.8
(5) I feel good about my work		72.1	76.2	74.1	73.2	66.0	79.4	72.7
(6) I can handle my school work		65.1	85.7	75.3	72.4	75.5	80.5	78.0
(7) the work I do is important to		52.3	82.9	67.1	68.0	61.8	79.6	70.7
EXTENT TO WHICH SCHOOL IS	S USEFUL							
(1) I like to learn new things		79.1	92.9	85.9	85.8	84.3	91.2	87.8
(2) I find my work interesting		30.2	47.6	38.8	49.4	42.9	56.3	49.7
(3) I like all my subjects		20.9	42.9	31.8	37.6	35.6	48.0	41.8
(4) I am genuinely interested in r		40.5	70.0	54.9	57.0	48.4	62.4	55.5
(5) I learn the things I need to kr		68.2	81.0	74.4	70.8	68.5	75.0	71.9
(6) my friends and I get together	on our own time to discuss what we learned in class	20.0	19.5	19.8	16.0	13.2	19.1	16.2
EXTENT TO WHICH STUDENT (1) I learn to get along with other	IDENTIFIES WITH THE SCHOOL	81.0	88.1	84.5	87.2	84.5	89.9	87.2
	the students even though they may not be my friends	90.9	92.9	91.9	91.7	87.4	94.1	90.7
(3) I have lots of friends	and diddonic even though they may not be my monde	93.2	92.7	92.9	89.3	87.9	92.3	90.1
	lents in my class helps me get along with everyone	65.9	85.4	75.3	78.4	71.8	82.7	77.3
(5) you have to get along even w		40.9	61.9	51.2	54.2	48.8	57.4	53.3
(6) I sometimes wish I were diffe	•	34.1	45.2	39.5	41.4	33.9	39.5	36.8
STUDENT' PERCEPTION OF TH	HEIR OWN STATUS WITHIN THE SCHOOL							
(1) I know that people think a lot	of me	76.2	65.9	71.1	70.1	63.2	69.0	66.1
(2) people come to me for help		37.2	76.2	56.5	57.1	42.3	65.2	54.0
(3) I feel important		53.5	71.4	62.4	63.1	60.1	63.4	61.8
(4) people credit me for what I ca	an do	57.1	78.6	67.9	69.5	65.3	73.3	69.3
(5) teachers ask me to help out		44.2	54.8	49.4	53.3	44.9	52.0	48.5
(6) people think I can do a lot of	things	69.8	73.8	71.8	70.1	69.2	69.4	69.3
STUDENTS' PERCEPTION OF 1				- 0 -	95 -		05.5	05.5
(1) teachers treat me fairly in cla		69.8	83.3	76.5	83.6	75.8	85.9	80.9
(2) teachers listen to what I have	e io say	67.4	81.0	74.1	74.7	69.9	79.6	74.8
(3) teachers are usually fair	I decembe	64.3	81.0	72.6	77.5	71.1	78.5	74.9
(4) teachers give me the marks I		68.2	88.1	77.9	80.3	73.8	82.8	78.4
(5) teachers help me to do my be(6) I like my teachers	esi	72.7 62.5	78.0 83.3	75.3 73.2	73.6 77.4	69.3 70.9	78.3 84.3	73.9 77.7
•		52.5	-5.0	-		. 3.3		
SAFETY AND SECURITY (1) I feel safe from personal harr	m	75.0	72.0	7//	92 A	70 0	92 A	90.0
(1) I reel sare from personal nam (2) I'm afraid I might be hurt	II .	75.0 9.1	73.8 4.8	74.4 7.0	82.9 7.3	78.8 9.2	83.0 8.4	80.9 9.0
(3) Students seem to hurt each (other a lot	9.1 14.3	4.8 17.5	7.0 15.9	7.3 23.7	9.2 25.5	8.4 24.8	9.0 25.2
(4) Students pick on each other		33.3	45.0	39.0	23.7 45.5	43.7	24.6 46.1	25.2 45.1
(1) Students plok on each other	an are arre	33.3	40.0	J3.U	40.0	43.1	40.1	40. I

Schools with 5 or fewer students will not be displayed.

30



Grade Twelve, 2000-01

(All values are percent agreeing with statements.)

District 3 - Deer Lake/Corner Brook/St. Barbe

Number of Students

5 · · · · · · · · · · · · · · · · · · ·	Henry dea Assalance Henry dea	Number of Students							
School #: 075	Hampden Academy, Hampden	[N=12]		[N=560]	1]	N=6,028]			
SCHOOL IS A PLACE WHERE	School data with 5	or fewer students		or reasons of confi		ROVINCE			
STUDENT SATISFACTION		Males Females	Total	DISTRICT	Males	Females	Total		
(1) I like to be		88.9	75.0	60.2	49.1	64.0	56.6		
(2) I get enjoyment		66.7	66.7	49.4	44.8	54.6	49.8		
(3) I feel great		66.7	50.0	47.2	42.6	53.5	48.3		
(4) I really like to go		66.7	58.3	41.0	33.3	43.4	38.5		
(5) learning is a lot of fun		55.6	50.0	48.2	41.2	50.9	46.1		
(6) I feel happy		66.7	66.7	69.1	64.7	76.0	70.4		
(7) I feel proud to be a student		88.9	83.3	65.2	57.3	74.5	66.1		
STUDENT DISSATISFACTION									
(1) I feel restless		33.3	41.7	51.4	52.6	44.9	48.7		
(2) there is nothing exciting to do		44.4	50.0	47.7	52.4	41.2	46.7		
(3) I feel bored		33.3	50.0	61.4	65.3	55.8	60.4		
(4) I feel sad		11.1	8.3	17.4	16.5	14.1	15.3		
(5) I feel lonely		0.0	0.0	13.7	14.7	13.3	14.1		
(6) I get upset		44.4	41.7	28.2	27.7	22.7	25.2		
(7) You are bossed around too much		11.1	16.7	28.2	31.5	23.3	27.4		
OPPORTUNITY TO LEARN		88.9	02.2	75.0	70.0	70 F	74.0		
(1) I am happy with how well I do (2) I know the sorts of things I do well		66.9 77.8	83.3 83.3	75.3 86.0	70.0 85.2	78.5 89.7	74.3 87.4		
(3) I know how to cope with the work		77.8 77.8	66.7	74.7	74.3	79.3	76.9		
(4) I get satisfaction from the work I do		88.9	83.3	66.9	60.9	74.5	67.8		
(5) I feel good about my work		66.7	66.7	73.2		79.4	72.7		
(6) I can handle my school work					66.0				
(7) the work I do is important to me		77.8 88.9	83.3 75.0	72.4 68.0	75.5 61.8	80.5 79.6	78.0 70.7		
(7) the work rad is important to me		66.9	75.0	06.0	01.0	79.0	70.7		
EXTENT TO WHICH SCHOOL IS USER	FUL	00.0	00.0	05.0	04.0	04.0	07.0		
(1) I like to learn new things(2) I find my work interesting		88.9	83.3	85.8	84.3	91.2	87.8		
(3) I like all my subjects		88.9	83.3 41.7	49.4	42.9	56.3 48.0	49.7		
(4) I am genuinely interested in my wor	·k	33.3 77.8	66.7	37.6 57.0	35.6 48.4	46.0 62.4	41.8 55.5		
(5) I learn the things I need to know	N.	88.9	83.3	70.8	68.5	75.0	71.9		
- · ·	r own time to discuss what we learned in class	0.0	0.0	16.0	13.2	19.1	16.2		
EXTENT TO WHICH STUDENT IDENT	IFIES WITH THE SCHOOL								
(1) I learn to get along with other peopl		77.8	83.3	87.2	84.5	89.9	87.2		
- · · · - · · · · · · · · · · · · · · ·	dents even though they may not be my friends	100.0	100.0	91.7	87.4	94.1	90.7		
(3) I have lots of friends	0 , , ,	100.0	100.0	89.3	87.9	92.3	90.1		
(4) having different kinds of students in	my class helps me get along with everyone	88.9	91.7	78.4	71.8	82.7	77.3		
(5) you have to get along even with stu	dents you don't like	44.4	41.7	54.2	48.8	57.4	53.3		
(6) I sometimes wish I were different th	an I am	44.4	45.5	41.4	33.9	39.5	36.8		
STUDENT' PERCEPTION OF THEIR O	WN STATUS WITHIN THE SCHOOL								
(1) I know that people think a lot of me		88.9	83.3	70.1	63.2	69.0	66.1		
(2) people come to me for help		77.8	66.7	57.1	42.3	65.2	54.0		
(3) I feel important		77.8	75.0	63.1	60.1	63.4	61.8		
(4) people credit me for what I can do		66.7	66.7	69.5	65.3	73.3	69.3		
(5) teachers ask me to help out		66.7	66.7	53.3	44.9	52.0	48.5		
(6) people think I can do a lot of things		87.5	90.9	70.1	69.2	69.4	69.3		
STUDENTS' PERCEPTION OF TEACH	IERS								
(1) teachers treat me fairly in class		100.0	91.7	83.6	75.8	85.9	80.9		
(2) teachers listen to what I have to say	/	100.0	91.7	74.7	69.9	79.6	74.8		
(3) teachers are usually fair		88.9	83.3	77.5	71.1	78.5	74.9		
(4) teachers give me the marks I deser	ve	77.8	75.0	80.3	73.8	82.8	78.4		
(5) teachers help me to do my best		77.8	75.0	73.6	69.3	78.3	73.9		
(6) I like my teachers		100.0	91.7	77.4	70.9	84.3	77.7		
SAFETY AND SECURITY									
(1) I feel safe from personal harm		100.0	100.0	82.9	78.8	83.0	80.9		
(2) I'm afraid I might be hurt		0.0	0.0	7.3	9.2	8.4	9.0		
(3) Students seem to hurt each other a		12.5	18.2	23.7	25.5	24.8	25.2		
(4) Students pick on each other all the	time	55.6	58.3	45.5	43.7	46.1	45.1		

Schools with 5 or fewer students will not be displayed.

31



Grade Twelve, 2000-01

(All values are percent agreeing with statements.)

District 3 - Deer Lake/Corner Brook/St. Barbe

Number of Students

					Number of Students			
School #: 063	Herdman Collegiate, Corner Brook		[N=127]		[N=560]	1]	N=6,028]	
SCHOOL IS A PLACE WHERE			SCHOOL			P	ROVINCE	
STUDENT SATISFACTION		Malas	Females	<u>Total</u>	DISTRICT	Males	Females	<u>Total</u>
(1) I like to be		53.7	67.1	61.3	60.2			
(2) I get enjoyment		53. <i>1</i> 41.5	65.7	55.3	49.4	49.1 44.8	64.0 54.6	56.6 49.8
(3) I feel great		39.6	52.9	47.2	49.4 47.2	44.6 42.6	53.5	
(4) I really like to go			52.9 47.1	47.2 42.7	41.0		53.5 43.4	48.3 38.5
(5) learning is a lot of fun		37.0 39.6	53.6	42.7 47.5	48.2	33.3 41.2	50.9	36.5 46.1
(6) I feel happy		39.6 68.5	80.0	47.5 75.0	46.2 69.1	41.2 64.7	76.0	70.4
(7) I feel proud to be a student		55.6	77.1	67.7	65.2	57.3	74.5	66.1
STUDENT DISSATISFACTION								
(1) I feel restless		47.2	35.7	40.7	51.4	52.6	44.9	48.7
(2) there is nothing exciting to o	do	44.2	32.4	37.4	47.7	52.4	41.2	46.7
(3) I feel bored		62.3	59.2	60.5	61.4	65.3	55.8	60.4
(4) I feel sad		17.6	8.8	12.6	17.4	16.5	14.1	15.3
(5) I feel lonely		11.3	11.4	11.4	13.7	14.7	13.3	14.1
(6) I get upset		28.3	13.2	19.8	28.2	27.7	22.7	25.2
(7) You are bossed around too	much	35.8	11.6	22.1	28.2	31.5	23.3	27.4
OPPORTUNITY TO LEARN	4.	07.0	00.0	00.5	75.0	70.0	70.5	74.0
(1) I am happy with how well I (67.9	69.0	68.5	75.3	70.0	78.5	74.3
(2) I know the sorts of things I c		81.5	89.9	86.2	86.0	85.2	89.7	87.4
(3) I know how to cope with the		77.8	88.7	84.0	74.7	74.3	79.3	76.9
(4) I get satisfaction from the w	OFK I do	45.3	76.1	62.9	66.9	60.9	74.5	67.8
(5) I feel good about my work		74.1	79.7	77.2	73.2	66.0	79.4	72.7
(6) I can handle my school wor		72.2	84.3	79.0	72.4	75.5	80.5	78.0
(7) the work I do is important to	o me	64.2	74.6	70.2	68.0	61.8	79.6	70.7
EXTENT TO WHICH SCHOOL (1) I like to learn new things	IS USEFUL	77.8	84.3	81.5	85.8	84.3	91.2	87.8
(2) I find my work interesting		45.3	49.3	47.6	49.4	42.9	56.3	49.7
(3) I like all my subjects		22.2	50.0	37.9	49.4 37.6	35.6	48.0	41.8
(4) I am genuinely interested in	my work	43.4	66.2	56.5	57.0	48.4	62.4	55.5
(5) I learn the things I need to k	•	68.5	76.1	72.8	70.8	68.5	75.0	71.9
. ,	er on our own time to discuss what we learned in class	7.4	20.0	14.5	16.0	13.2	75.0 19.1	16.2
EXTENT TO WHICH STUDENT	DENTIFIES WITH THE SCHOOL							
(1) I learn to get along with other	er people	82.7	88.6	86.1	87.2	84.5	89.9	87.2
(2) I can get along with most of	the students even though they may not be my friends	85.2	94.3	90.3	91.7	87.4	94.1	90.7
(3) I have lots of friends		83.3	92.9	88.7	89.3	87.9	92.3	90.1
(4) having different kinds of stu	dents in my class helps me get along with everyone	66.7	85.9	77.6	78.4	71.8	82.7	77.3
(5) you have to get along even	with students you don't like	50.0	50.0	50.0	54.2	48.8	57.4	53.3
(6) I sometimes wish I were diff	erent than I am	37.7	52.1	46.0	41.4	33.9	39.5	36.8
	THEIR OWN STATUS WITHIN THE SCHOOL							
(1) I know that people think a lo		72.2	78.3	75.6	70.1	63.2	69.0	66.1
(2) people come to me for help		46.3	62.0	55.2	57.1	42.3	65.2	54.0
(3) I feel important		56.6	68.6	63.4	63.1	60.1	63.4	61.8
(4) people credit me for what I		65.4	68.6	67.2	69.5	65.3	73.3	69.3
(5) teachers ask me to help out(6) people think I can do a lot o		44.4 75.9	49.3 68.1	47.2 71.5	53.3 70.1	44.9 69.2	52.0 69.4	48.5 69.3
STUDENTS' PERCEPTION OF	TEACHEDS							
(1) teachers treat me fairly in cl		79.2	91.4	86.2	83.6	75.8	85.9	80.9
(2) teachers listen to what I have		61.1	81.4	72.6	74.7	69.9	79.6	74.8
(3) teachers are usually fair	70 to 3dy	79.2	83.1	72.6 81.5	74.7 77.5	71.1	79.6 78.5	74.6 74.9
(4) teachers give me the marks	: I deserve	79.2 83.0	85.9	84.7	80.3	71.1	76.5 82.8	74.9 78.4
(5) teachers help me to do my l		66.7	65.9 78.9	73.6	73.6	73.6 69.3	62.6 78.3	73.9
(6) I like my teachers		70.4	94.3	83.9	73.6 77.4	70.9	84.3	73.9 77.7
SAFETY AND SECURITY								
(1) I feel safe from personal ha	rm	79.6	83.1	81.6	82.9	78.8	83.0	80.9
(2) I'm afraid I might be hurt		5.7	8.8	7.4	7.3	9.2	8.4	9.0
(3) Students seem to hurt each	other a lot	25.9	21.4	23.4	23.7	25.5	24.8	25.2
(4) Students pick on each other	r all the time	50.0	42.9	46.0	45.5	43.7	46.1	45.1

Schools with 5 or fewer students will not be displayed.

32



Grade Twelve, 2000-01

(All values are percent agreeing with statements.)

District 3 - Deer Lake/Corner Brook/St. Barbe

Number of Students

					Number of Students			
School #: 081	Holland's Memorial, Norris Point		[N=23]		[N=560]	[1	N=6,028]	
SCHOOL IS A PLACE WHERE			SCHOOL				PROVINCE	
					DIOTRIOT			T
STUDENT SATISFACTION			<u>Females</u>	<u>Total</u>	DISTRICT	<u>Males</u>	<u>Females</u>	<u>Total</u>
(1) I like to be		45.5	58.3	52.2	60.2	49.1	64.0	56.6
(2) I get enjoyment		27.3	50.0	39.1	49.4	44.8	54.6	49.8
(3) I feel great		27.3	50.0	39.1	47.2	42.6	53.5	48.3
(4) I really like to go		27.3	45.5	36.4	41.0	33.3	43.4	38.5
(5) learning is a lot of fun		54.5	41.7	47.8	48.2	41.2	50.9	46.1
(6) I feel happy		27.3	83.3	56.5	69.1	64.7	76.0	70.4
(7) I feel proud to be a student		63.6	75.0	69.6	65.2	57.3	74.5	66.1
STUDENT DISSATISFACTION								
(1) I feel restless		63.6	36.4	50.0	51.4	52.6	44.9	48.7
(2) there is nothing exciting to (do	54.5	66.7	60.9	47.7	52.4	41.2	46.7
(3) I feel bored		72.7	72.7	72.7	61.4	65.3	55.8	60.4
(4) I feel sad		54.5	8.3	30.4	17.4	16.5	14.1	15.3
(5) I feel lonely		18.2	8.3	13.0	13.7	14.7	13.3	14.1
(6) I get upset		45.5	25.0	34.8	28.2	27.7	22.7	25.2
(7) You are bossed around too	much	36.4	50.0	43.5	28.2	31.5	23.3	27.4
OPPORTUNITY TO LEARN								
(1) I am happy with how well I		72.7	66.7	69.6	75.3	70.0	78.5	74.3
(2) I know the sorts of things I of		81.8	91.7	87.0	86.0	85.2	89.7	87.4
(3) I know how to cope with the		72.7	100.0	87.0	74.7	74.3	79.3	76.9
(4) I get satisfaction from the w	ork I do	72.7	100.0	85.7	66.9	60.9	74.5	67.8
(5) I feel good about my work		63.6	100.0	82.6	73.2	66.0	79.4	72.7
(6) I can handle my school wor	k	72.7	90.9	81.8	72.4	75.5	80.5	78.0
(7) the work I do is important to	o me	72.7	91.7	82.6	68.0	61.8	79.6	70.7
EXTENT TO WHICH SCHOOL	IS USEFUL							
I like to learn new things		90.9	81.8	86.4	85.8	84.3	91.2	87.8
(2) I find my work interesting		36.4	45.5	40.9	49.4	42.9	56.3	49.7
(3) I like all my subjects		27.3	25.0	26.1	37.6	35.6	48.0	41.8
(4) I am genuinely interested in	my work	54.5	75.0	65.2	57.0	48.4	62.4	55.5
(5) I learn the things I need to k	rnow	81.8	75.0	78.3	70.8	68.5	75.0	71.9
(6) my friends and I get together	er on our own time to discuss what we learned in class	18.2	33.3	26.1	16.0	13.2	19.1	16.2
EXTENT TO WHICH STUDENT	DENTIFIES WITH THE SCHOOL							
(1) I learn to get along with other	er people	81.8	91.7	87.0	87.2	84.5	89.9	87.2
(2) I can get along with most of	the students even though they may not be my friends	100.0	100.0	100.0	91.7	87.4	94.1	90.7
(3) I have lots of friends		90.9	91.7	91.3	89.3	87.9	92.3	90.1
(4) having different kinds of stu	dents in my class helps me get along with everyone	81.8	66.7	73.9	78.4	71.8	82.7	77.3
(5) you have to get along even	with students you don't like	81.8	41.7	60.9	54.2	48.8	57.4	53.3
(6) I sometimes wish I were diff	erent than I am	27.3	41.7	34.8	41.4	33.9	39.5	36.8
STUDENT' PERCEPTION OF 1	THEIR OWN STATUS WITHIN THE SCHOOL							
(1) I know that people think a lo		45.5	58.3	52.2	70.1	63.2	69.0	66.1
(2) people come to me for help		36.4	83.3	60.9	57.1	42.3	65.2	54.0
(3) I feel important		45.5	58.3	52.2	63.1	60.1	63.4	61.8
(4) people credit me for what I	can do	63.6	66.7	65.2	69.5	65.3	73.3	69.3
(5) teachers ask me to help out	t e	45.5	75.0	60.9	53.3	44.9	52.0	48.5
(6) people think I can do a lot o	f things	81.8	33.3	56.5	70.1	69.2	69.4	69.3
STUDENTS' PERCEPTION OF	TEACHERS							
(1) teachers treat me fairly in cl		70.0	81.8	76.2	83.6	75.8	85.9	80.9
(2) teachers listen to what I have		63.6	41.7	52.2	74.7	69.9	79.6	74.8
(3) teachers are usually fair		72.7	66.7	69.6	77.5	71.1	78.5	74.9
(4) teachers give me the marks	s I deserve	63.6	75.0	69.6	80.3	73.8	82.8	78.4
(5) teachers help me to do my	best	81.8	58.3	69.6	73.6	69.3	78.3	73.9
(6) I like my teachers		45.5	58.3	52.2	77.4	70.9	84.3	77.7
SAFETY AND SECURITY								
(1) I feel safe from personal ha	rm	72.7	91.7	82.6	82.9	78.8	83.0	80.9
(2) I'm afraid I might be hurt		9.1	0.0	4.3	7.3	9.2	8.4	9.0
(3) Students seem to hurt each	other a lot	18.2	25.0	21.7	23.7	25.5	24.8	25.2
(4) Students pick on each other	r all the time	36.4	25.0	30.4	45.5	43.7	46.1	45.1

Schools with 5 or fewer students will not be displayed.

33



Grade Twelve, 2000-01

(All values are percent agreeing with statements.)

District 3 - Deer Lake/Corner Brook/St. Barbe

Number of Students

School is a PLACE WHERE	School #: 072	Holy Cross All Grade School, Daniel's Harbour							
STUDENT SATISFACTION		,		[N=560]	1]	N=6,028]			
10 like to bo 429 602 401 604 605 608	SCHOOL IS A PLACE WHERE	School data with 5 c		or reasons of cor		ROVINCE			
2 10 10 10 10 10 10 10 10 10 10	STUDENT SATISFACTION		Males Females Total	DISTRICT	<u>Males</u>	<u>Females</u>	<u>Total</u>		
Simple priest 429 472 426 535 433 545 516 178 178 189 189 199 286 410 333 434 335 516 189 189 199 412 412 509 416 516 189 189 516 189 189 517 482 412 509 416 516 189 189 516 189 189 517 518			42.9	60.2	49.1	64.0			
3 feet grigate	(2) I get enjoyment			49.4	44.8	54.6	49.8		
File light place to go 28.8 41.0 33. 43.0 36.0 36.1 36.0 36.0 36.1 36.0	(3) I feel great		42.9	47.2	42.6	53.5	48.3		
Sile land page 19 19 19 19 19 19 19 1	· ·								
	- · · · - · · · · · · · · · · · · · · ·								
The field proud to be a sudsmit 71,4 65,2 73, 74,5 66,1	. ,								
1) International process of 15,14 52,0 43,9 48,7 48,7 48,7 48,7 48,7 48,7 48,7 48,7 48,7 48,7 48,7 48,8 48,7	() () ()								
1) International process of 15,14 52,0 43,9 48,7 48,7 48,7 48,7 48,7 48,7 48,7 48,7 48,7 48,7 48,7 48,8 48,7	STUDENT DISSATISFACTION								
2 monthing exciting to do 71,4 47,7 52,4 47,2 48,7 53,6 164,6 53,5 58,8 64,4 64,1 64,5 64,4 64,1 64,4			28.6	51.4	52 6	44 9	48 7		
4 Isels aad (5 Isel Isolay (14 15 15 15 15 15 15 15 15 15 15									
143 137 147 133 147 147 133 147 147 133 147									
(f) You air bossed around to omuch 28.6 28.2 31.5 23.3 27.4 OPPORTUNITY TO LEARN TUBBLE AIR COLUMN TO STATE AIR COLUMN TO STA	• •								
New Part Not With Not Well I do									
1) Iman pappy with how well do 85,7 75,3 70,0 78,5 74,3 74,0 74,6 74,7 74,7 74,7 74,5 74,5 74,6 74	. ,		20.0	20.2	31.3	23.3	21.4		
3 Iknow how to cope with the work 67.4 74.7 74.3 79.3 76.9 69.0 69.6 69.0 74.5 67.6 69.0 69.0 74.5 67.6 69.0 69.0 74.5 67.6 69.0 69.0 74.5 67.6 69.0 69.0 74.5 67.6 69.0 69.0 74.5 67.6 69.0 69.0 74.5 67.5 69.0 69.0 74.5 77.5 69.0 77.5			85.7	75.3	70.0	78.5	74.3		
3 Iknow how to cope with the work 60 60.9 60.9 74.5 76.9 60.9 60.9 74.5 76.5 61.9	(2) I know the sorts of things I do well		85.7	86.0	85.2	89.7	87.4		
6 1961 anistriaction from the work I do 6 1961 anistriaction from the work I do 1911 anistriaction from the Popole	· ·								
	•								
Fig. 1	· / •								
Page	` ,								
	• •								
1) like to learn new things 100,0 85,8 84,3 81,2 87,8 2) lift may move interesting 28,6 49,4 42,9 56,3 49,7 (3) like all my subjects 14,3 37,6 35,6 48,0 41,8 (4) I am genuinely interested in my work 14,3 37,6 35,6 48,0 41,8 (4) I am genuinely interested in my work 14,3 16,0 13,2 19,1 16,2 19,1	(7) the work i do is important to me		57.1	68.0	61.8	79.6	70.7		
21 find my work interesting 28.6 49.4 42.9 56.3 49.7 49.7 51.3 49.7 51.3 18 ke all my subjects 14.3 37.6 35.6 48.0 41.8 51.5 51		JL	400.0	05.0	04.0	04.0	07.0		
(3) Ilike all my subjects 14.3 37.6 35.6 48.0 41.8 (4) I am genuley interested in my work 71.4 57.0 48.4 62.4 55.5 (5) I learn the things I need to know 71.4 70.8 68.5 75.0 71.9 (6) my friends and I get together on our own time to discuss what we learned in class 14.3 16.0 13.2 19.1 16.2 EXTENT TO WHICH STUDENT IDENTIFIES WITH THE SCHOOL Up I learn to get along with other people 83.3 87.2 84.5 89.9 87.2 (2) I can get along with most of the students even though they may not be my friends 100.0 91.7 87.4 94.1 90.7 (3) I have lots of friends 100.0 89.3 87.9 92.3 90.1 (4) having different kinds of students in my class helps me get along with everyone 71.4 78.4 71.8 82.7 77.3 (5) you have to get along even with students you don't like 42.9 54.2 48.8 57.4 53.3 (5) I have loss the get different than I am 42.9 70.1 62.2 69.0 66.1 (5) I have loss as wish I were di	- · ·								
(4) In genuinely interested in my work 71,4 57,0 48,4 62,4 55,6 (5) I learn the things I need to know 71,4 70,8 68,5 75,0 71,9 (6) my friends and I get together on our own time to discuss what we learned in class 14,3 16,0 13,2 19,1 16,2 EXTENT TO WHICH STUDENT IDENTIFIES WITH THE SCHOOL (1) I learn to get along with other people 83,3 87,2 24,5 89,9 87,2 (2) I can get along with nots of the students even though they may not be my friends 100,0 89,3 87,9 92,3 90,1 (3) I have lots of friends 100,0 89,3 87,9 92,3 90,1 (4) having different kinds of students in my class helps me get along with everyone 71,4 78,4 71,8 82,7 77,3 (5) you have to get along even with students you don't like 42,9 54,2 48,8 57,4 53,8 (5) you have to get along even with students you don't like 42,9 57,1 63,2 68,6 STUDENT' PERCEPTION OF THEIR OWN STATUS WITHIN THE SCHOOL 70,1 63,2 70,1 63,2 68,0 (1) I know that	· · · · · · · · · · · · · · · · · · ·								
(5) I learn the things I need to know 71.4 70.8 68.5 75.0 71.9 (6) my friends and I get together on our own time to discuss what we learned in class 14.3 16.0 13.2 19.1 16.2 EXTENT TO Whilch STUDENT IDENTIFIES WITH THE SCHOOL Use of graph of the students even though they may not be my friends 100.0 91.7 87.4 94.1 90.7 (3) I have lots of friends 100.0 89.3 87.9 92.3 90.1 (4) having different kinds of students in my class helps me get along with everyone 71.4 78.4 71.8 82.7 77.3 (5) you have to get along even with students you don't like 42.9 54.2 48.8 57.4 53.3 (6) I sometimes wish I were different than I am 42.9 54.2 48.8 57.4 53.3 (5) I sometimes wish I were different than I am 42.9 57.1 42.3 65.2 66.1 (6) I sometimes wish I were different than I am 42.9 57.1 42.3 65.2 65.3 68.8 STUDENT PERCEPTION OF THEIR OWN STATUS WITHIN THE SCHOOL									
Standard get together on our own time to discuss what we learned in class 14.3 16.0 13.2 19.1 16.2	· · · · · · · · · · · · · · · · · · ·								
STENT TO WHICH STUDENT IDENTIFIES WITH THE SCHOOL (1) learn to get along with other people 83.3 87.2 84.5 89.9 87.2 (2) can get along with most of the students even though they may not be my friends 100.0 91.7 87.4 94.1 90.7 90.1 90.1 90.1 90.1 90.2 90.1 90.1 90.1 90.2 90.1 90.1 90.2 90.1 90.1 90.2 90.1 90.1 90.2 90.1 90.2 90.1 90.1 90.2 90.2 90.1 90.2 90.2 90.1 90.2 90.2 90.1 90.2	- · ·								
(1) I learn to get along with other people 83.3 87.2 84.5 89.9 87.2 (2) I can get along with most of the students even though they may not be my friends 100.0 91.7 87.4 94.1 90.7 (3) I have lots of friends 100.0 89.3 87.9 92.3 90.1 (4) having different kinds of students in my class helps me get along with everyone 71.4 78.4 71.8 82.7 77.3 (5) you have to get along even with students you don't like 42.9 54.2 48.8 57.4 53.3 (6) I sometimes wish I were different than I am 82.6 41.4 33.9 39.5 368.8 STUDENT' PERCEPTION OF THEIR OWN STATUS WITHIN THE SCHOOL (1) I know that people think a lot of me 42.9 70.1 63.2 69.0 66.1 (2) people come to me for help 42.9 57.1 42.3 65.2 54.0 (3) I feel important 57.1 69.5 65.3 73.3 69.3 (4) people credit me for what I can do 57.1 69.5 65.3 73.3 69.3 (5) teachers ask me to help out 57.1 53.3 49	(6) my friends and I get together on our (own time to discuss what we learned in class	14.3	16.0	13.2	19.1	16.2		
C2 can get along with most of the students even though they may not be my friends 100.0 91.7 87.4 94.1 90.7 (3) I have lots of friends 100.0 89.3 87.9 92.3 90.1 40 having different kinds of students in my class helps me get along with everyone 71.4 78.4 71.8 82.7 77.3 75.3 75.0 75.3 75.2 75.3 7			02.2	97.0	04.5	90.0	07.0		
3 Nave lots of friends 100.0 89.3 87.9 92.3 90.1 4 Naving different kinds of students in my class helps me get along with everyone 71.4 78.4 71.8 82.7 77.3 5 you have to get along even with students you don't like 42.9 54.2 48.8 57.4 53.3 6 I sometimes wish I were different than I am 28.6 41.4 33.9 39.5 36.8 5 STUDENT PERCEPTION OF THEIR OWN STATUS WITHIN THE SCHOOL 7 1 I know that people think a lot of me 42.9 70.1 63.2 69.0 66.1 7 2 2 2 2 2 2 2 8 2 2 3 3 3 3 3 8 2 3 3 3 3 8 3 3 3 3 3 8 3 3 3 3 3 8 3 3 3 3 8 3 3 3 3 8 2 3 3 8 2 3 3 8 2 3 3 8 2 3 3 8 2 3 3 8 2 3 3 8 2 3 3 8 2 3 3 8 2 3 3 8 3 3 3 8 3 3 3 8 3 3 3 8 3 3 3 8 3 3 3 8 3 3 3 8 3 3 3 8 3 3 3 8 3 3 3 8 3 3 3 8 3 8 3 3 8 3 3 8 3 3 8 3 3 8 3 3 8 3 3 8 3 3 8 3 3 8 3 3 8 3 3 8 3 3 8 3 3 8 3 3 8 3 8 3 3 8 3 8 3 3 8									
(4) having different kinds of students in my class helps me get along with everyone 71.4 78.4 71.8 82.7 77.3 (5) you have to get along even with students you don't like 42.9 54.2 48.8 57.4 53.3 (6) I sometimes wish I were different than I am 28.6 41.4 33.9 39.5 36.8 STUDENT' PERCEPTION OF THEIR OWN STATUS WITHIN THE SCHOOL (1) I know that people think a lot of me 42.9 70.1 63.2 69.0 66.1 (2) people come to me for help 42.9 57.1 42.3 65.2 54.0 (3) I feel important 57.1 69.5 65.3 73.3 69.3 (4) people credit me for what I can do 57.1 69.5 65.3 73.3 69.3 (5) teachers ask me to help out 57.1 59.5 65.3 73.3 69.3 48.5 (6) people think I can do a lot of things 57.1 70.1 69.2 69.4 69.3 STUDENTS' PERCEPTION OF TEACHERS (1) teachers treat me fairly in class 85.7 83.6 75.8 85.9 80.9 (2) teachers listen to what I have t	. ,	ents even though they may not be my menus							
(5) you have to get along even with students you don't like 42.9 54.2 48.8 57.4 53.3 (6) I sometimes wish I were different than I am 28.6 41.4 33.9 39.5 36.8 STUDENT' PERCEPTION OF THEIR OWN STATUS WITHIN THE SCHOOL (1) I know that people think a lot of me 42.9 70.1 63.2 69.0 66.1 (2) people come to me for help 42.9 57.1 42.3 65.2 54.0 (3) I feel important 57.1 63.1 60.1 63.4 61.8 (4) people credit me for what I can do 57.1 69.5 65.3 73.3 69.3 (5) teachers sak me to help out 57.1 53.3 44.9 52.0 48.5 (6) people think I can do a lot of things 57.1 53.3 44.9 52.0 48.5 (5) teachers sak me to help out 57.1 53.3 44.9 52.0 48.5 STUDENTS' PERCEPTION OF TEACHERS (1) teachers treat me fairly in class 85.7 83.6 75.8 85.9 80.9 (2) teachers listen to what I have to say 85.7 74.7 <td< td=""><td></td><td>and the state of t</td><td></td><td></td><td></td><td></td><td></td></td<>		and the state of t							
STUDENT' PERCEPTION OF THEIR OWN STATUS WITHIN THE SCHOOL	· ·								
STUDENT' PERCEPTION OF THEIR OWN STATUS WITHIN THE SCHOOL (1) I know that people think a lot of me 42.9 70.1 63.2 69.0 66.1 (2) people come to me for help 42.9 57.1 42.3 65.2 54.0 (3) I feel important 57.1 63.1 60.1 63.4 61.8 (4) people credit me for what I can do 57.1 69.5 65.3 73.3 69.3 (5) teachers ask me to help out 57.1 53.3 44.9 52.0 48.5 (6) people think I can do a lot of things 57.1 70.1 69.2 69.4 69.3 STUDENTS' PERCEPTION OF TEACHERS (1) teachers treat me fairly in class 85.7 74.7 69.9 79.6 74.8 (2) teachers listen to what I have to say 85.7 74.7 69.9 79.6 74.8 (3) teachers are usually fair 100.0 77.5 71.1 78.5 74.9 (4) teachers give me the marks I deserve 100.0 80.3 73.8 82.8 78.4 (5) teachers help		•							
(1) I know that people think a lot of me 42.9 70.1 63.2 69.0 66.1 (2) people come to me for help 42.9 57.1 42.3 65.2 54.0 (3) I feel imbortant 57.1 63.1 60.1 63.4 61.8 (4) people credit me for what I can do 57.1 69.5 65.3 73.3 69.3 (5) teachers ask me to help out 57.1 53.3 44.9 52.0 48.5 (6) people think I can do a lot of things 57.1 70.1 69.2 69.4 69.3 STUDENTS' PERCEPTION OF TEACHERS (1) teachers treat me fairly in class 85.7 83.6 75.8 85.9 80.9 (2) teachers listen to what I have to say 85.7 74.7 69.9 79.6 74.8 (3) teachers are usually fair 100.0 77.5 71.1 78.5 74.9 (4) teachers give me the marks I deserve 100.0 80.3 73.8 82.8 78.4 (5) teachers help me to do my best 85.7 73.6 69.3 78.3 73.2 (6) I like my teachers 71.4 77.4	(6) I sometimes wish I were different tha	n I am	28.6	41.4	33.9	39.5	36.8		
(2) people come to me for help 42.9 57.1 42.3 65.2 54.0 (3) I feel important 57.1 63.1 60.1 63.4 61.8 (4) people credit me for what I can do 57.1 69.5 65.3 73.3 69.3 (5) teachers ask me to help out 57.1 53.3 44.9 52.0 48.5 (6) people think I can do a lot of things 57.1 70.1 69.2 69.4 69.3 STUDENTS' PERCEPTION OF TEACHERS (1) teachers treat me fairly in class 85.7 83.6 75.8 85.9 80.9 (2) teachers listen to what I have to say 85.7 74.7 69.9 79.6 74.8 (3) teachers are usually fair 100.0 77.5 71.1 78.5 74.9 (4) teachers give me the marks I deserve 100.0 80.3 73.8 82.8 78.4 (5) teachers help me to do my best 85.7 73.6 69.3 78.3 73.9 (6) I like my teachers 71.4 77.4 70.9 84.3 77.7 SAFETY AND SECURITY (1) I ma		VN STATUS WITHIN THE SCHOOL	40.0	70.4	00.0		00.4		
3 feel important 57.1 63.1 60.1 63.4 61.8 4 people credit me for what I can do 57.1 69.5 65.3 73.3 69.3 5 teachers ask me to help out 57.1 53.3 44.9 52.0 48.5 6 people think I can do a lot of things 57.1 70.1 69.2 69.4 69.3 STUDENTS' PERCEPTION OF TEACHERS									
(4) people credit me for what I can do 57.1 69.5 65.3 73.3 69.3 (5) teachers ask me to help out 57.1 53.3 44.9 52.0 48.5 (6) people think I can do a lot of things 57.1 70.1 69.2 69.4 69.3 STUDENTS' PERCEPTION OF TEACHERS (1) teachers treat me fairly in class 85.7 83.6 75.8 85.9 80.9 (2) teachers listen to what I have to say 85.7 74.7 69.9 79.6 74.8 (3) teachers are usually fair 100.0 77.5 71.1 78.5 74.9 (4) teachers give me the marks I deserve 100.0 80.3 73.8 82.8 78.4 (5) teachers help me to do my best 85.7 73.6 69.3 78.3 73.9 (6) I like my teachers 71.4 77.4 70.9 84.3 77.7 SAFETY AND SECURITY (1) I feel safe from personal harm 100.0 82.9 78.8 83.0 80.9 (2) I'm afraid I might be hurt 0.0 7.3 9.2 8.4 9.0 <t< td=""><td></td><td></td><td></td><td></td><td></td><td></td><td></td></t<>									
(5) teachers ask me to help out 57.1 53.3 44.9 52.0 48.5 (6) people think I can do a lot of things 57.1 70.1 69.2 69.4 69.3 STUDENTS' PERCEPTION OF TEACHERS (1) teachers treat me fairly in class 85.7 83.6 75.8 85.9 80.9 (2) teachers listen to what I have to say 85.7 74.7 69.9 79.6 74.8 (3) teachers are usually fair 100.0 77.5 71.1 78.5 74.9 (4) teachers give me the marks I deserve 100.0 80.3 73.8 82.8 78.4 (5) teachers help me to do my best 85.7 73.6 69.3 78.3 73.9 (6) I like my teachers 71.4 77.4 70.9 84.3 77.7 SAFETY AND SECURITY (1) I feel safe from personal harm 100.0 82.9 78.8 83.0 80.9 (2) I'm afraid I might be hurt 0.0 7.3 9.2 8.4 9.0 (3) Students seem to hurt each other a lot 0.0 23.7 25.5 24.8 25.2 <td></td> <td></td> <td></td> <td></td> <td></td> <td></td> <td></td>									
(6) people think I can do a lot of things 57.1 70.1 69.2 69.4 69.3 STUDENTS' PERCEPTION OF TEACHERS (1) teachers treat me fairly in class 85.7 83.6 75.8 85.9 80.9 (2) teachers listen to what I have to say 85.7 74.7 69.9 79.6 74.8 (3) teachers are usually fair 100.0 77.5 71.1 78.5 74.9 (4) teachers give me the marks I deserve 100.0 80.3 73.8 82.8 78.4 (5) teachers help me to do my best 85.7 73.6 69.3 78.3 73.9 (6) I like my teachers 71.4 77.4 70.9 84.3 77.7 SAFETY AND SECURITY (1) I feel safe from personal harm 100.0 82.9 78.8 83.0 80.9 (2) I'm afraid I might be hurt 0.0 7.3 9.2 8.4 9.0 (3) Students seem to hurt each other a lot 0.0 23.7 25.5 24.8 25.2									
STUDENTS' PERCEPTION OF TEACHERS Students treat me fairly in class Students to what I have to say Students are usually fair Students are usually fair Students are usually fair Students give me the marks I deserve Students the marks I deserve Students the method on my best Students help me to do my best Students help me	•				44.9		48.5		
(1) teachers treat me fairly in class 85.7 83.6 75.8 85.9 80.9 (2) teachers listen to what I have to say 85.7 74.7 69.9 79.6 74.8 (3) teachers are usually fair 100.0 77.5 71.1 78.5 74.9 (4) teachers give me the marks I deserve 100.0 80.3 73.8 82.8 78.4 (5) teachers help me to do my best 85.7 73.6 69.3 78.3 73.9 (6) I like my teachers 71.4 77.4 70.9 84.3 77.7 SAFETY AND SECURITY (1) I feel safe from personal harm 100.0 82.9 78.8 83.0 80.9 (2) I'm afraid I might be hurt 0.0 7.3 9.2 8.4 9.0 (3) Students seem to hurt each other a lot 0.0 23.7 25.5 24.8 25.2	(6) people think I can do a lot of things		57.1	70.1	69.2	69.4	69.3		
(2) teachers listen to what I have to say 85.7 74.7 69.9 79.6 74.8 (3) teachers are usually fair 100.0 77.5 71.1 78.5 74.9 (4) teachers give me the marks I deserve 100.0 80.3 73.8 82.8 78.4 (5) teachers help me to do my best 85.7 73.6 69.3 78.3 73.9 (6) I like my teachers 71.4 77.4 70.9 84.3 77.7 SAFETY AND SECURITY (1) I feel safe from personal harm 100.0 82.9 78.8 83.0 80.9 (2) I'm afraid I might be hurt 0.0 7.3 9.2 8.4 9.0 (3) Students seem to hurt each other a lot 0.0 23.7 25.5 24.8 25.2		RS							
(3) teachers are usually fair 100.0 77.5 71.1 78.5 74.9 (4) teachers give me the marks I deserve 100.0 80.3 73.8 82.8 78.4 (5) teachers help me to do my best 85.7 73.6 69.3 78.3 73.9 (6) I like my teachers 71.4 77.4 70.9 84.3 77.7 SAFETY AND SECURITY (1) I feel safe from personal harm 100.0 82.9 78.8 83.0 80.9 (2) I'm afraid I might be hurt 0.0 7.3 9.2 8.4 9.0 (3) Students seem to hurt each other a lot 0.0 23.7 25.5 24.8 25.2	•								
(4) teachers give me the marks I deserve 100.0 80.3 73.8 82.8 78.4 (5) teachers help me to do my best 85.7 73.6 69.3 78.3 73.9 (6) I like my teachers 71.4 77.4 70.9 84.3 77.7 SAFETY AND SECURITY (1) I feel safe from personal harm 100.0 82.9 78.8 83.0 80.9 (2) I'm afraid I might be hurt 0.0 7.3 9.2 8.4 9.0 (3) Students seem to hurt each other a lot 0.0 23.7 25.5 24.8 25.2	- · ·								
(5) teachers help me to do my best 85.7 73.6 69.3 78.3 73.9 (6) I like my teachers 71.4 77.4 70.9 84.3 77.7 SAFETY AND SECURITY (1) I feel safe from personal harm 100.0 82.9 78.8 83.0 80.9 (2) I'm afraid I might be hurt 0.0 7.3 9.2 8.4 9.0 (3) Students seem to hurt each other a lot 0.0 23.7 25.5 24.8 25.2	• •								
(6) I like my teachers 71.4 77.4 70.9 84.3 77.7 SAFETY AND SECURITY (1) I feel safe from personal harm 100.0 82.9 78.8 83.0 80.9 (2) I'm afraid I might be hurt 0.0 7.3 9.2 8.4 9.0 (3) Students seem to hurt each other a lot 0.0 23.7 25.5 24.8 25.2	(4) teachers give me the marks I deserve	е	100.0	80.3	73.8	82.8	78.4		
SAFETY AND SECURITY (1) I feel safe from personal harm 100.0 82.9 78.8 83.0 80.9 (2) I'm afraid I might be hurt 0.0 7.3 9.2 8.4 9.0 (3) Students seem to hurt each other a lot 0.0 23.7 25.5 24.8 25.2	(5) teachers help me to do my best		85.7	73.6	69.3	78.3	73.9		
(1) I feel safe from personal harm 100.0 82.9 78.8 83.0 80.9 (2) I'm afraid I might be hurt 0.0 7.3 9.2 8.4 9.0 (3) Students seem to hurt each other a lot 0.0 23.7 25.5 24.8 25.2	(6) I like my teachers		71.4	77.4	70.9	84.3	77.7		
(2) I'm afraid I might be hurt 0.0 7.3 9.2 8.4 9.0 (3) Students seem to hurt each other a lot 0.0 23.7 25.5 24.8 25.2									
(3) Students seem to hurt each other a lot 0.0 23.7 25.5 24.8 25.2	•								
	- · ·				9.2	8.4	9.0		
(4) Students pick on each other all the time 14.3 45.5 43.7 46.1 45.1	(3) Students seem to hurt each other a le	ot	0.0	23.7	25.5	24.8	25.2		
	(4) Students pick on each other all the til	me	14.3	45.5	43.7	46.1	45.1		

Schools with 5 or fewer students will not be displayed.

34



Grade Twelve, 2000-01

(All values are percent agreeing with statements.)

District 3 - Deer Lake/Corner Brook/St. Barbe

Number of Students

		Number of Students							
School #: 089	Jakeman AG, Trout River	[N=3]		[N=560]	1]	N=6,028]			
SCHOOL IS A PLACE WHERE.	School data with	5 or fewer students				DOMINOE			
		SCHOOL		DISTRICT		ROVINCE	.		
STUDENT SATISFACTION		Males Females	<u>Total</u>	DISTRICT	<u>Males</u>	<u>Females</u>	Total		
(1) I like to be				60.2	49.1	64.0	56.6		
(2) I get enjoyment				49.4	44.8	54.6	49.8		
(3) I feel great				47.2	42.6	53.5	48.3		
(4) I really like to go				41.0	33.3	43.4	38.5		
(5) learning is a lot of fun				48.2	41.2	50.9	46.1		
(6) I feel happy				69.1	64.7	76.0	70.4		
(7) I feel proud to be a student				65.2	57.3	74.5	66.1		
STUDENT DISSATISFACTION									
(1) I feel restless				51.4	52.6	44.9	48.7		
(2) there is nothing exciting to do	0			47.7	52.4	41.2	46.7		
(3) I feel bored				61.4	65.3	55.8	60.4		
(4) I feel sad				17.4	16.5	14.1	15.3		
(5) I feel lonely				13.7	14.7	13.3	14.1		
(6) I get upset				28.2	27.7	22.7	25.2		
(7) You are bossed around too r	much			28.2	31.5	23.3	27.4		
OPPORTUNITY TO LEARN									
(1) I am happy with how well I de	0			75.3	70.0	78.5	74.3		
(2) I know the sorts of things I do				86.0	85.2	89.7	87.4		
(3) I know how to cope with the				74.7	74.3	79.3	76.9		
(4) I get satisfaction from the wo				66.9					
. , .	JIK I GO				60.9	74.5	67.8		
(5) I feel good about my work				73.2	66.0	79.4	72.7		
(6) I can handle my school work				72.4	75.5	80.5	78.0		
(7) the work I do is important to	me			68.0	61.8	79.6	70.7		
EXTENT TO WHICH SCHOOL IS	S USEFUL								
(1) I like to learn new things				85.8	84.3	91.2	87.8		
(2) I find my work interesting				49.4	42.9	56.3	49.7		
(3) I like all my subjects				37.6	35.6	48.0	41.8		
(4) I am genuinely interested in	my work			57.0	48.4	62.4	55.5		
(5) I learn the things I need to kr	now			70.8	68.5	75.0	71.9		
(6) my friends and I get together	r on our own time to discuss what we learned in class			16.0	13.2	19.1	16.2		
EXTENT TO WHICH STUDENT	IDENTIFIES WITH THE SCHOOL								
(1) I learn to get along with othe	r people			87.2	84.5	89.9	87.2		
(2) I can get along with most of t	the students even though they may not be my friends			91.7	87.4	94.1	90.7		
(3) I have lots of friends				89.3	87.9	92.3	90.1		
` '	dents in my class helps me get along with everyone			78.4	71.8	82.7	77.3		
(5) you have to get along even v				54.2	48.8	57.4	53.3		
(6) I sometimes wish I were diffe	· · · · · · · · · · · · · · · · · · ·								
(6) I sometimes wish I were diffe	erent than ram			41.4	33.9	39.5	36.8		
STUDENT' PERCEPTION OF TI (1) I know that people think a lot	HEIR OWN STATUS WITHIN THE SCHOOL			70.1	63.2	69.0	66.1		
(2) people come to me for help				57.1	42.3	65.2	54.0		
(3) I feel important				63.1	60.1	63.4	61.8		
	an da								
(4) people credit me for what I c	an do			69.5	65.3	73.3	69.3		
(5) teachers ask me to help out(6) people think I can do a lot of	things			53.3 70.1	44.9 69.2	52.0 69.4	48.5 69.3		
(/ 1				-					
STUDENTS' PERCEPTION OF				00.0	7- ^	05.0	60.5		
(1) teachers treat me fairly in cla				83.6	75.8	85.9	80.9		
(2) teachers listen to what I have	e to say			74.7	69.9	79.6	74.8		
(3) teachers are usually fair				77.5	71.1	78.5	74.9		
(4) teachers give me the marks	I deserve			80.3	73.8	82.8	78.4		
(5) teachers help me to do my b	est			73.6	69.3	78.3	73.9		
(6) I like my teachers				77.4	70.9	84.3	77.7		
SAFETY AND SECURITY									
(1) I feel safe from personal har	m			82.9	78.8	83.0	80.9		
(2) I'm afraid I might be hurt				7.3	9.2	8.4	9.0		
(3) Students seem to hurt each	other a lot			23.7	25.5	24.8	25.2		
(4) Students pick on each other	all the time			45.5	43.7	46.1	45.1		

Schools with 5 or fewer students will not be displayed.

35



Grade Twelve, 2000-01

(All values are percent agreeing with statements.)

District 3 - Deer Lake/Corner Brook/St. Barbe

Number of Students

					Number of Students			
School #: 088	Main River Academy, Sop's Arm		[N=12]		[N=560]	1]	N=6,028]	
SCHOOL IS A PLACE WHERE			SCHOOL	_		Р	ROVINCE	
STUDENT SATISFACTION		Males	Females	<u>Total</u>	DISTRICT	Males	Females	<u>Total</u>
(1) I like to be		66.7	83.3	75.0	60.2	49.1	64.0	56.6
(2) I get enjoyment		66.7	66.7	66.7	49.4	44.8	54.6	49.8
(3) I feel great		50.0	33.3	41.7	47.2	42.6	53.5	48.3
(4) I really like to go		60.0	33.3	45.5	41.0	33.3	43.4	38.5
(5) learning is a lot of fun		66.7	66.7	66.7	48.2	41.2	50.9	46.1
(6) I feel happy		50.0	33.3	41.7	69.1	64.7	76.0	70.4
(7) I feel proud to be a student		50.0	33.3	41.7	65.2	57.3	74.5	66.1
STUDENT DISSATISFACTION								
(1) I feel restless		33.3	33.3	33.3	51.4	52.6	44.9	48.7
(2) there is nothing exciting to d	lo	33.3	50.0	41.7	47.7	52.4	41.2	46.7
(3) I feel bored		33.3	66.7	50.0	61.4	65.3	55.8	60.4
(4) I feel sad		16.7	33.3	25.0	17.4	16.5	14.1	15.3
(5) I feel lonely		16.7	16.7	16.7	13.7	14.7	13.3	14.1
(6) I get upset		33.3	16.7	25.0	28.2	27.7	22.7	25.2
(7) You are bossed around too	much	16.7	66.7	41.7	28.2	31.5	23.3	27.4
OPPORTUNITY TO LEARN	4.	50.0	00.0	00.7	75.0	70.0	70.5	74.0
(1) I am happy with how well I o		50.0	83.3	66.7	75.3	70.0	78.5	74.3
(2) I know the sorts of things I d		83.3	66.7	75.0 83.3	86.0	85.2	89.7	87.4
(3) I know how to cope with the(4) I get satisfaction from the w		83.3	83.3		74.7	74.3	79.3	76.9
. , •	OIK I do	83.3	83.3	83.3	66.9	60.9	74.5	67.8
(5) I feel good about my work		83.3	66.7	75.0	73.2	66.0	79.4	72.7
(6) I can handle my school work		83.3	100.0	91.7	72.4	75.5	80.5	78.0
(7) the work I do is important to	me	83.3	83.3	83.3	68.0	61.8	79.6	70.7
EXTENT TO WHICH SCHOOL (1) I like to learn new things	IS USEFUL	100.0	100.0	100.0	85.8	84.3	91.2	87.8
(2) I find my work interesting		83.3	66.7	75.0	49.4	42.9	56.3	49.7
(3) I like all my subjects		83.3	50.0	66.7	37.6	35.6	48.0	41.8
(4) I am genuinely interested in	my work	83.3	100.0	91.7	57.0	48.4	62.4	55.5
(5) I learn the things I need to k		83.3	33.3	58.3	70.8	68.5	75.0	71.9
. ,	er on our own time to discuss what we learned in class	16.7	16.7	16.7	16.0	13.2	19.1	16.2
EXTENT TO WHICH STUDENT	IDENTIFIES WITH THE SCHOOL							
(1) I learn to get along with other	er people	100.0	100.0	100.0	87.2	84.5	89.9	87.2
(2) I can get along with most of	the students even though they may not be my friends	100.0	83.3	91.7	91.7	87.4	94.1	90.7
(3) I have lots of friends		83.3	66.7	75.0	89.3	87.9	92.3	90.1
(4) having different kinds of stud	dents in my class helps me get along with everyone	83.3	83.3	83.3	78.4	71.8	82.7	77.3
(5) you have to get along even	with students you don't like	50.0	66.7	58.3	54.2	48.8	57.4	53.3
(6) I sometimes wish I were diff	erent than I am	16.7	33.3	25.0	41.4	33.9	39.5	36.8
	HEIR OWN STATUS WITHIN THE SCHOOL							
(1) I know that people think a lo	or or me	66.7	66.7	66.7	70.1	63.2	69.0	66.1
(2) people come to me for help		50.0	50.0	50.0	57.1	42.3	65.2	54.0
(3) I feel important		66.7	50.0	58.3	63.1	60.1	63.4	61.8
(4) people credit me for what I		83.3	33.3	58.3	69.5	65.3	73.3	69.3
(5) teachers ask me to help out(6) people think I can do a lot of		66.7 66.7	50.0 66.7	58.3 66.7	53.3 70.1	44.9 69.2	52.0 69.4	48.5 69.3
STUDENTS' PERCEPTION OF	TEACHEDS							
(1) teachers treat me fairly in cl		83.3	83.3	83.3	83.6	75.8	85.9	80.9
(2) teachers listen to what I hav		83.3	83.3	83.3	74.7	69.9	79.6	74.8
(3) teachers are usually fair	0 to 5uy	83.3	66.7	os.s 75.0	74.7 77.5	71.1	79.6 78.5	74.6 74.9
(4) teachers give me the marks	I deserve	83.3	83.3	75.0 83.3	80.3	71.1	76.5 82.8	74.9 78.4
(5) teachers help me to do my b		66.7	66.7	66.7	73.6	73.6 69.3	62.6 78.3	73.9
(6) I like my teachers		66.7	66.7	66.7	73.6 77.4	70.9	84.3	73.9 77.7
SAFETY AND SECURITY								
(1) I feel safe from personal har	rm	83.3	100.0	91.7	82.9	78.8	83.0	80.9
(2) I'm afraid I might be hurt		0.0	0.0	0.0	7.3	9.2	8.4	9.0
(3) Students seem to hurt each	other a lot	50.0	66.7	58.3	23.7	25.5	24.8	25.2
(4) Students pick on each other	all the time	66.7	83.3	75.0	45.5	43.7	46.1	45.1

Schools with 5 or fewer students will not be displayed.

36



Grade Twelve, 2000-01

(All values are percent agreeing with statements.)

District 3 - Deer Lake/Corner Brook/St. Barbe

Number of Students

Oak and #2 000	December 2 Academy December 2				Number of Students			
School #: 083	Pasadena Academy, Pasadena		[N=51]		[N=560]	1]	N=6,028]	
SCHOOL IS A PLACE WHERE			SCHOOL			P	ROVINCE	
STUDENT SATISFACTION		Males	<u>Females</u>	<u>Total</u>	DISTRICT	<u>Males</u>	<u>Females</u>	<u>Total</u>
(1) I like to be		47.8	71.4	60.8	60.2	49.1	64.0	56.6
(2) I get enjoyment		30.4	50.0	41.2	49.4	44.8	54.6	49.8
(3) I feel great		26.1	39.3	33.3	47.2	42.6	53.5	48.3
(4) I really like to go		39.1	39.3	39.2	41.0	33.3	43.4	38.5
(5) learning is a lot of fun		47.8	50.0	49.0	48.2	41.2	50.9	46.1
(6) I feel happy		60.9	75.0	68.6	69.1	64.7	76.0	70.4
(7) I feel proud to be a student		52.2	71.4	62.7	65.2	57.3	74.5	66.1
STUDENT DISSATISFACTION (1) I feel restless		78.3	53.6	64.7	51.4	52.6	44.9	48.7
(2) there is nothing exciting to do		69.6	46.4	56.9	47.7	52.4	44.9	46.7
(3) I feel bored		78.3	64.3	70.6	61.4	65.3	55.8	60.4
(4) I feel sad		13.0	7.1	9.8	17.4	16.5	14.1	15.3
(5) I feel lonely		4.3	7.1	5.9	13.7	14.7	13.3	14.1
(6) I get upset		21.7	17.9	19.6	28.2	27.7	22.7	25.2
(7) You are bossed around too much		34.8	28.6	31.4	28.2	31.5	23.3	27.4
OPPORTUNITY TO LEARN								
(1) I am happy with how well I do		73.9	82.1	78.4	75.3	70.0	78.5	74.3
(2) I know the sorts of things I do well		87.0	85.7	86.3	86.0	85.2	89.7	87.4
(3) I know how to cope with the work		60.9	63.0	62.0	74.7	74.3	79.3	76.9
(4) I get satisfaction from the work I d	0	56.5	81.5	70.0	66.9	60.9	74.5	67.8
(5) I feel good about my work		39.1	82.1	62.7	73.2	66.0	79.4	72.7
(6) I can handle my school work		56.5	75.0	66.7	72.4	75.5	80.5	78.0
(7) the work I do is important to me		47.8	67.9	58.8	68.0	61.8	79.6	70.7
EXTENT TO WHICH SCHOOL IS USI	EFUL							
(1) I like to learn new things		69.6	89.3	80.4	85.8	84.3	91.2	87.8
(2) I find my work interesting		27.3	46.4	38.0	49.4	42.9	56.3	49.7
(3) I like all my subjects	ork	17.4	39.3	29.4	37.6	35.6	48.0	41.8
(4) I am genuinely interested in my w(5) I learn the things I need to know	UIK	30.4	50.0	41.2	57.0 70.8	48.4	62.4 75.0	55.5
. ,	ur own time to discuss what we learned in class	65.2 4.3	67.9 25.0	66.7 15.7	70.8 16.0	68.5 13.2	75.0 19.1	71.9 16.2
(1) I learn to get along with other peop		91.3	92.9	92.2	87.2	84.5	89.9	87.2
	udents even though they may not be my friends	91.3 95.7	92.9 92.9	94.1	91.7	64.5 87.4	69.9 94.1	90.7
(3) I have lots of friends	duents even though they may not be my menus	95.7 91.3	92.9 89.3	94.1	89.3	87.4 87.9	94.1	90.7
* *	in my class helps me get along with everyone	60.9	92.9	78.4	78.4	71.8	92.3 82.7	77.3
(5) you have to get along even with si		47.8	92.9	72.5	54.2	48.8	57.4	53.3
(6) I sometimes wish I were different to	•	17.4	39.3	29.4	41.4	33.9	39.5	36.8
STUDENT' DEDCEDTION OF THEIR	OWN STATUS WITHIN THE SCHOOL							
(1) I know that people think a lot of me		73.9	75.0	74.5	70.1	63.2	69.0	66.1
(2) people come to me for help		36.4	82.1	62.0	57.1	42.3	65.2	54.0
(3) I feel important		47.8	71.4	60.8	63.1	60.1	63.4	61.8
(4) people credit me for what I can do)	69.6	75.0	72.5	69.5	65.3	73.3	69.3
(5) teachers ask me to help out		43.5	53.6	49.0	53.3	44.9	52.0	48.5
(6) people think I can do a lot of thing	S	52.2	60.7	56.9	70.1	69.2	69.4	69.3
STUDENTS' PERCEPTION OF TEAC	HERS							
(1) teachers treat me fairly in class		78.3	89.3	84.3	83.6	75.8	85.9	80.9
(2) teachers listen to what I have to sa	ay	73.9	78.6	76.5	74.7	69.9	79.6	74.8
(3) teachers are usually fair		73.9	85.7	80.4	77.5	71.1	78.5	74.9
(4) teachers give me the marks I dese	erve	82.6	85.7	84.3	80.3	73.8	82.8	78.4
(5) teachers help me to do my best		73.9	75.0	74.5	73.6	69.3	78.3	73.9
(6) I like my teachers		87.0	75.0	80.4	77.4	70.9	84.3	77.7
SAFETY AND SECURITY (1) I feel safe from personal harm		87.0	92.9	00.2	82.9	78.8	83.0	80 O
(2) I'm afraid I might be hurt		0.0	92.9 7.1	90.2 3.9	82.9 7.3	78.8 9.2	83.0 8.4	80.9 9.0
(3) Students seem to hurt each other	a lot	30.4	28.6	3.9 29.4	7.3 23.7	9.2 25.5	8.4 24.8	9.0 25.2
(4) Students pick on each other all the		43.5	26.6 71.4	58.8	23.7 45.5	23.5 43.7	24.6 46.1	25.2 45.1
(., otacomo piot on occin ocnor all the	c	40.0	/ 1. *1	50.0	70.0	70.1	70.1	- -J. I

Schools with 5 or fewer students will not be displayed.

37



Grade Twelve, 2000-01

(All values are percent agreeing with statements.)

District 3 - Deer Lake/Corner Brook/St. Barbe

Number of Students

					Number of Students			
School #: 068	Regina High School, Corner Brook		 [N=145]		[N=560]	1]	N=6,028]	
SCHOOL IS A PLACE WHERE			SCHOOL			Р	ROVINCE	
STUDENT SATISFACTION		Males	<u>Females</u>	<u>Total</u>	DISTRICT	Males	Females	Total
(1) I like to be		60.6	60.0	60.6	60.2	49.1	64.0	56.6
(2) I get enjoyment		39.7	50.7	44.8	49.4	44.8	54.6	49.8
(3) I feel great		50.0	53.6	52.1	47.2	42.6	53.5	48.3
(4) I really like to go		42.3	42.0	42.6	41.0	33.3	43.4	38.5
(5) learning is a lot of fun		39.4	54.3	47.2	48.2	41.2	50.9	46.1
(6) I feel happy		62.5	73.9	68.1	69.1	64.7	76.0	70.4
(7) I feel proud to be a student		56.3	72.7	64.5	65.2	57.3	74.5	66.1
STUDENT DISSATISFACTION								
(1) I feel restless		64.8	59.7	61.9	51.4	52.6	44.9	48.7
(2) there is nothing exciting to do		51.4	41.2	46.8	47.7	52.4	41.2	46.7
(3) I feel bored		63.0	64.3	63.2	61.4	65.3	55.8	60.4
(4) I feel sad		16.4	26.5	21.1	17.4	16.5	14.1	15.3
(5) I feel lonely		23.6	18.6	21.0	13.7	14.7	13.3	14.1
(6) I get upset		33.3	40.6	37.3	28.2	27.7	22.7	25.2
(7) You are bossed around too much		31.4	30.4	30.7	28.2	31.5	23.3	27.4
OPPORTUNITY TO LEARN		 0.4	70.4		0		-0 -	740
(1) I am happy with how well I do		70.4	79.4	75.0	75.3	70.0	78.5	74.3
(2) I know the sorts of things I do well		80.6	88.6	84.6	86.0	85.2	89.7	87.4
(3) I know how to cope with the work		63.4	60.9	62.4	74.7	74.3	79.3	76.9
(4) I get satisfaction from the work I do		56.2	68.1	61.5	66.9	60.9	74.5	67.8
(5) I feel good about my work		61.6	73.9	67.8	73.2	66.0	79.4	72.7
(6) I can handle my school work		68.6	54.4	61.2	72.4	75.5	80.5	78.0
(7) the work I do is important to me		41.7	72.9	57.3	68.0	61.8	79.6	70.7
EXTENT TO WHICH SCHOOL IS USEF	:UL	04.5	04.4	07.0	05.0	04.0	04.0	07.0
(1) I like to learn new things		84.5	91.4	87.3	85.8	84.3	91.2	87.8
(2) I find my work interesting		43.7	59.4	51.8	49.4	42.9	56.3	49.7
(3) I like all my subjects		40.0	41.4	40.4	37.6	35.6	48.0	41.8
(4) I am genuinely interested in my work	K	43.1	56.5	50.0	57.0	48.4	62.4	55.5
(5) I learn the things I need to know	own time to discuss what we learned in class	57.7	70.0	64.1	70.8	68.5	75.0	71.9
(6) my menus and r get together on our	own time to discuss what we learned in class	7.1	14.5	11.4	16.0	13.2	19.1	16.2
(1) I learn to get along with other people		83.1	88.2	85.7	87.2	84.5	89.9	87.2
	lents even though they may not be my friends	83.6	95.7	89.6	91.7	87.4	94.1	90.7
(3) I have lots of friends	ichts even though they may not be my menus	81.9	88.6	85.3	89.3	87.9	92.3	90.1
* *	my class helps me get along with everyone	70.8	85.1	77.9	78.4	71.8	92.3 82.7	77.3
(5) you have to get along even with stud		47.9	63.6	55.0	54.2	48.8	57.4	53.3
(6) I sometimes wish I were different that		50.7	44.3	47.5	41.4	33.9	39.5	36.8
(0) i sometimes wish i were different the	arram	30.7	44.3	47.5	41.4	33.9	39.3	30.0
STUDENT' PERCEPTION OF THEIR O	WN STATUS WITHIN THE SCHOOL							
(1) I know that people think a lot of me		64.8	69.7	67.4	70.1	63.2	69.0	66.1
(2) people come to me for help		42.9	64.3	53.9	57.1	42.3	65.2	54.0
(3) I feel important		66.7	59.7	63.6	63.1	60.1	63.4	61.8
(4) people credit me for what I can do		61.6	73.9	67.8	69.5	65.3	73.3	69.3
(5) teachers ask me to help out		41.1	61.8	51.4	53.3	44.9	52.0	48.5
(6) people think I can do a lot of things		70.0	75.0	72.7	70.1	69.2	69.4	69.3
STUDENTS' PERCEPTION OF TEACH	ERS	90.6	07.4	92.0	92.6	7F 0	9F 0	90.0
(1) teachers treat me fairly in class		80.6	87.1	83.9	83.6	75.8	85.9 70.6	80.9
(2) teachers listen to what I have to say		72.6	79.7	76.2	74.7	69.9	79.6	74.8
(3) teachers are usually fair	10	73.6	81.4	77.6	77.5	71.1	78.5	74.9
(4) teachers give me the marks I deserv	VC	69.4	85.5	77.5	80.3	73.8	82.8	78.4
(5) teachers help me to do my best(6) I like my teachers		66.7 75.7	80.9 79.7	73.0 77.9	73.6 77.4	69.3 70.9	78.3 84.3	73.9 77.7
•		70.7				. 5.5	3 1.0	
SAFETY AND SECURITY (1) I feel safe from personal harm		80.3	85.1	82.7	82.9	78.8	83.0	80.9
(1) I feel safe from personal narm (2) I'm afraid I might be hurt		80.3 8.3	85.1 12.9	82.7 10.5	82.9 7.3	78.8 9.2	83.0 8.4	80.9 9.0
(3) Students seem to hurt each other a	lot	23.6	32.9	28.0	7.3 23.7	9.2 25.5	8.4 24.8	9.0 25.2
(4) Students seem to nurt each other all the t			32.9 48.6	28.0 41.3	23.7 45.5	25.5 43.7	24.8 46.1	25.2 45.1
(7) Students plot on each other all the t		33.3	40.0	41.3	45.5	43./	40.1	45.1

Schools with 5 or fewer students will not be displayed.

38



Grade Twelve, 2000-01

(All values are percent agreeing with statements.)

District 3 - Deer Lake/Corner Brook/St. Barbe

Number of Students

School #: 079	St. James AG, Lark Harbour						
		[N=12]		[N=560]	1]	N=6,028]	
SCHOOL IS A PLACE WHERE	School data with 5	or fewer students SCHOOL		or reasons of conf		ROVINCE	
STUDENT SATISFACTION		Males Females	<u>Total</u>	DISTRICT	<u>Males</u>	<u>Females</u>	Total
(1) I like to be		66.7	75.0	60.2	49.1	64.0	56.6
(2) I get enjoyment		55.6	58.3	49.4	44.8	54.6	49.8
(3) I feel great		44.4	41.7	47.2	42.6	53.5	48.3
(4) I really like to go		22.2	33.3	41.0	33.3	43.4	38.5
(5) learning is a lot of fun		55.6	66.7	48.2	41.2	50.9	46.1
(6) I feel happy		44.4	58.3	69.1	64.7	76.0	70.4
(7) I feel proud to be a student		77.8	83.3	65.2	57.3	74.5	66.1
STUDENT DISSATISFACTION							
(1) I feel restless		33.3	33.3	51.4	52.6	44.9	48.7
(2) there is nothing exciting to do		33.3	33.3	47.7	52.4	41.2	46.7
(3) I feel bored		22.2	33.3	61.4	65.3	55.8	60.4
(4) I feel sad		33.3	25.0	17.4	16.5	14.1	15.3
(5) I feel lonely		33.3	25.0	13.7	14.7	13.3	14.1
(6) I get upset		22.2	25.0	28.2	27.7	22.7	25.2
(7) You are bossed around too much		33.3	33.3	28.2	31.5	23.3	27.4
OPPORTUNITY TO LEARN (1) I am happy with how well I do		77.8	83.3	75.3	70.0	78.5	74.3
(2) I know the sorts of things I do well		88.9	91.7	86.0	85.2	89.7	87.4
(3) I know how to cope with the work		88.9	91.7	74.7	74.3	79.3	76.9
(4) I get satisfaction from the work I do		88.9	91.7	66.9	60.9	74.5	67.8
(5) I feel good about my work		88.9	91.7	73.2	66.0	79.4	72.7
(6) I can handle my school work		77.8	83.3	72.4	75.5	80.5	78.0
(7) the work I do is important to me		100.0	100.0	68.0	61.8	79.6	70.7
EXTENT TO WHICH SCHOOL IS USEF	111						
(1) I like to learn new things		88.9	91.7	85.8	84.3	91.2	87.8
(2) I find my work interesting		88.9	83.3	49.4	42.9	56.3	49.7
(3) I like all my subjects		77.8	58.3	37.6	35.6	48.0	41.8
(4) I am genuinely interested in my work	K	88.9	91.7	57.0	48.4	62.4	55.5
(5) I learn the things I need to know		66.7	66.7	70.8	68.5	75.0	71.9
(6) my friends and I get together on our	own time to discuss what we learned in class	33.3	33.3	16.0	13.2	19.1	16.2
EXTENT TO WHICH STUDENT IDENTI	FIES WITH THE SCHOOL						
(1) I learn to get along with other people		77.8	83.3	87.2	84.5	89.9	87.2
. ,	lents even though they may not be my friends	88.9	91.7	91.7	87.4	94.1	90.7
(3) I have lots of friends		88.9	91.7	89.3	87.9	92.3	90.1
	my class helps me get along with everyone	77.8	83.3	78.4	71.8	82.7	77.3
(5) you have to get along even with stud		62.5	63.6	54.2	48.8	57.4	53.3
(6) I sometimes wish I were different that	an I am	22.2	25.0	41.4	33.9	39.5	36.8
STUDENT' PERCEPTION OF THEIR O	WN STATUS WITHIN THE SCHOOL						
(1) I know that people think a lot of me		77.8	75.0	70.1	63.2	69.0	66.1
(2) people come to me for help		77.8	66.7	57.1	42.3	65.2	54.0
(3) I feel important		66.7	66.7	63.1	60.1	63.4	61.8
(4) people credit me for what I can do		44.4	50.0	69.5	65.3	73.3	69.3
(5) teachers ask me to help out(6) people think I can do a lot of things		66.7 66.7	75.0 66.7	53.3 70.1	44.9 69.2	52.0 69.4	48.5 69.3
.,		00.7	00.7	70.1	09.2	09.4	09.3
STUDENTS' PERCEPTION OF TEACH (1) teachers treat me fairly in class	ERS	77.8	75.0	83.6	75.8	85.9	80.9
(2) teachers listen to what I have to say		88.9	91.7	74.7	69.9	79.6	74.8
(3) teachers are usually fair		66.7	66.7	74.7 77.5	71.1	78.5	74.9
(4) teachers give me the marks I deserve	/e	77.8	83.3	80.3	73.8	82.8	78.4
(5) teachers help me to do my best	.•	77.8	83.3	73.6	69.3	78.3	73.9
(6) I like my teachers		66.7	75.0	77.4	70.9	84.3	77.7
SAFETY AND SECURITY							
(1) I feel safe from personal harm		55.6	66.7	82.9	78.8	83.0	80.9
(2) I'm afraid I might be hurt		11.1	8.3	7.3	9.2	8.4	9.0
(3) Students seem to hurt each other a	lot	11.1	8.3	23.7	25.5	24.8	25.2
(4) Students pick on each other all the t		44.4	41.7	45.5	43.7	46.1	45.1

Schools with 5 or fewer students will not be displayed.

39



Grade Twelve, 2000-01

(All values are percent agreeing with statements.)

District 3 - Deer Lake/Corner Brook/St. Barbe

Number of Students

					Number of Students			
School #: 074	Templeton Collegiate, Gillams		[N=58]		[N=560]	1]	N=6,028]	
SCHOOL IS A PLACE WHERE			SCHOOL			Р	ROVINCE	
STUDENT SATISFACTION		Males	Females	<u>Total</u>	DISTRICT	Males	Females	Total
(1) I like to be		70.6	75.0	72.4	60.2	49.1	64.0	56.6
(2) I get enjoyment		61.8	83.3	70.7	49.4	44.8	54.6	49.8
(3) I feel great		67.6	62.5	65.5	47.2	42.6	53.5	48.3
(4) I really like to go		44.1	66.7	53.4	41.0	33.3	43.4	38.5
(5) learning is a lot of fun		45.5	70.8	56.1	48.2	41.2	50.9	46.1
(6) I feel happy		76.5	79.2	77.6	69.1	64.7	76.0	70.4
(7) I feel proud to be a student		60.6	73.9	66.1	65.2	57.3	74.5	66.1
STUDENT DISSATISFACTION								
(1) I feel restless	I.	55.9	34.8	47.4	51.4	52.6	44.9	48.7
(2) there is nothing exciting to d	10	48.4	29.2	40.0	47.7	52.4	41.2	46.7
(3) I feel bored		52.9	37.5	46.6	61.4	65.3	55.8	60.4
(4) I feel sad (5) I feel lonely		8.8 14.7	4.3	7.0	17.4 13.7	16.5	14.1	15.3
(6) I get upset		23.5	4.3	10.5 24.1	28.2	14.7 27.7	13.3 22.7	14.1 25.2
(7) You are bossed around too	much	23.5 27.3	25.0 16.7	24.1	28.2	31.5	23.3	25.2 27.4
	much	21.5	10.7	22.0	20.2	31.3	23.3	21.4
OPPORTUNITY TO LEARN	I.	24.0	70.0		77.0	70.0	70.	740
(1) I am happy with how well I o		84.8	79.2	82.5	75.3	70.0	78.5	74.3
(2) I know the sorts of things I d		81.8	87.0	83.9	86.0	85.2	89.7	87.4
(3) I know how to cope with the		70.6	83.3	75.9	74.7	74.3	79.3	76.9
(4) I get satisfaction from the wo	OTK I GO	72.7	82.6	76.8	66.9	60.9	74.5	67.8
(5) I feel good about my work		67.6	91.7	77.6	73.2	66.0	79.4	72.7
(6) I can handle my school work		75.8	75.0	75.4	72.4	75.5	80.5	78.0
(7) the work I do is important to	me	76.5	82.6	78.9	68.0	61.8	79.6	70.7
EXTENT TO WHICH SCHOOL I (1) I like to learn new things	IS USEFUL	93.9	07.5	91.2	85.8	04.2	91.2	87.8
(2) I find my work interesting		93.9 48.5	87.5 58.3	91.2 52.6	65.6 49.4	84.3 42.9	56.3	67.6 49.7
(3) I like all my subjects		39.4	56.5	46.4	49.4 37.6	35.6	48.0	49.7
(4) I am genuinely interested in	my work	67.6	79.2	72.4	57.0	48.4	62.4	55.5
(5) I learn the things I need to k	•	76.5	79.2	77.6	70.8	68.5	75.0	71.9
	er on our own time to discuss what we learned in class	14.7	26.1	19.3	16.0	13.2	19.1	16.2
EXTENT TO WHICH STUDENT	IDENTIFIES WITH THE SCHOOL							
(1) I learn to get along with other	er people	97.1	83.3	91.4	87.2	84.5	89.9	87.2
(2) I can get along with most of	the students even though they may not be my friends	88.2	91.3	89.5	91.7	87.4	94.1	90.7
(3) I have lots of friends		94.1	91.7	93.1	89.3	87.9	92.3	90.1
(4) having different kinds of stud	dents in my class helps me get along with everyone	79.4	83.3	81.0	78.4	71.8	82.7	77.3
(5) you have to get along even	· · · · · · · · · · · · · · · · · · ·	52.9	54.2	53.4	54.2	48.8	57.4	53.3
(6) I sometimes wish I were diffe	erent than I am	53.1	26.1	41.8	41.4	33.9	39.5	36.8
	HEIR OWN STATUS WITHIN THE SCHOOL		76 5	 -	- ·		0.5	oc :
(1) I know that people think a lo	or or me	70.6	78.3	73.7	70.1	63.2	69.0	66.1
(2) Leading artest		52.9	87.0	66.7	57.1	42.3	65.2	54.0
(3) I feel important	4-	76.5	69.6	73.7	63.1	60.1	63.4	61.8
(4) people credit me for what I c(5) teachers ask me to help out		75.8	95.8	84.2	69.5	65.3	73.3	69.3
(6) people think I can do a lot of		61.8 79.4	70.8 79.2	65.5 79.3	53.3 70.1	44.9 69.2	52.0 69.4	48.5 69.3
STUDENTS' PERCEPTION OF	TEACHERS							
(1) teachers treat me fairly in cla		85.3	95.7	89.5	83.6	75.8	85.9	80.9
(2) teachers listen to what I hav		70.6	78.3	73.7	74.7	69.9	79.6	74.8
(3) teachers are usually fair		70.6	87.5	77.6	77.5	71.1	78.5	74.9
(4) teachers give me the marks	I deserve	69.7	91.3	78.6	80.3	73.8	82.8	78.4
(5) teachers help me to do my b		58.8	87.0	70.2	73.6	69.3	78.3	73.9
(6) I like my teachers		76.5	91.7	82.8	77.4	70.9	84.3	77.7
SAFETY AND SECURITY								
(1) I feel safe from personal har	rm	87.9	87.5	87.7	82.9	78.8	83.0	80.9
(2) I'm afraid I might be hurt		5.9	8.7	7.0	7.3	9.2	8.4	9.0
(3) Students seem to hurt each		12.1	22.7	16.4	23.7	25.5	24.8	25.2
(4) Students pick on each other	all the time	36.4	58.3	45.6	45.5	43.7	46.1	45.1

Schools with 5 or fewer students will not be displayed.

40



(All values are percent agreeing with statements.)

District 4 - Cormack Trail

Number of Students

0	A I M 111 (2) 1 1 2 1 1 B				Number of Students			
School #: 091	A.J Matthews/St. John Central, Burgeo		[N=16]		[N=408]	[1	N=6,028]	
SCHOOL IS A PLACE WHERE			SCHOOL			F	PROVINCE	
STUDENT SATISFACTION		Males	Females	<u>Total</u>	DISTRICT	Males	Females	Total
(1) I like to be		50.0	90.0	75.0	58.9	49.1	64.0	56.6
(2) I get enjoyment		50.0	50.0	50.0	55.4	44.8	54.6	49.8
(3) I feel great		33.3	50.0	43.8	49.2	42.6	53.5	48.3
(4) I really like to go		16.7	40.0	31.3	36.9	33.3	43.4	38.5
(5) learning is a lot of fun		50.0	50.0	50.0	50.4	41.2	50.9	46.1
(6) I feel happy		100.0	80.0	87.5	71.8	64.7	76.0	70.4
(7) I feel proud to be a student		83.3	80.0	81.3	69.3	57.3	74.5	66.1
STUDENT DISSATISFACTION			40.0		4- 0	50.0	44.0	40.7
(1) I feel restless		33.3	40.0	37.5	47.0	52.6	44.9	48.7
(2) there is nothing exciting to do		33.3	22.2	26.7	46.0	52.4	41.2	46.7
(3) I feel bored		50.0	30.0	37.5	61.0	65.3	55.8	60.4
(4) I feel sad		16.7	0.0	6.7	16.8	16.5	14.1	15.3
(5) I feel lonely		16.7	0.0	6.7	15.0	14.7	13.3	14.1
(6) I get upset		16.7	10.0	12.5	22.1	27.7	22.7	25.2
(7) You are bossed around too much		33.3	20.0	25.0	30.4	31.5	23.3	27.4
OPPORTUNITY TO LEARN (1) I am happy with how well I do		66.7	80.0	75.0	76.6	70.0	78.5	74.3
(2) I know the sorts of things I do well		100.0	80.0	87.5	88.3	85.2	89.7	87.4
(3) I know how to cope with the work		100.0	90.0	93.8	81.5	74.3	79.3	76.9
(4) I get satisfaction from the work I do		83.3	80.0	81.3	71.1	60.9	74.5	67.8
(5) I feel good about my work		83.3	80.0	81.3	74.5	66.0	79.4	72.7
(6) I can handle my school work		83.3	100.0	93.3	82.4	75.5	80.5	78.0
(7) the work I do is important to me		66.7	80.0	75.0	75.8	61.8	79.6	70.7
EXTENT TO WHICH SCHOOL IS USER	FUL							
(1) I like to learn new things		66.7	100.0	87.5	88.6	84.3	91.2	87.8
(2) I find my work interesting		50.0	90.0	75.0	53.0	42.9	56.3	49.7
(3) I like all my subjects		33.3	30.0	31.3	41.0	35.6	48.0	41.8
(4) I am genuinely interested in my wor	k	66.7	90.0	81.3	56.1	48.4	62.4	55.5
(5) I learn the things I need to know		83.3	100.0	92.9	75.5	68.5	75.0	71.9
(6) my friends and I get together on our	r own time to discuss what we learned in class	0.0	30.0	18.8	16.5	13.2	19.1	16.2
(1) I learn to get along with other people		100.0	100.0	100.0	88.5	84.5	89.9	87.2
	dents even though they may not be my friends	100.0	100.0	100.0	89.8	87.4	94.1	90.7
(3) I have lots of friends	dents even though they may not be my menas	100.0	100.0	100.0	91.8	87.9	92.3	90.1
	my class helps me get along with everyone	100.0	90.0	93.8	80.9	71.8	82.7	77.3
(5) you have to get along even with stu		100.0	100.0	100.0	51.3	48.8	57.4	53.3
(6) I sometimes wish I were different th	•	66.7	33.3	46.7	37.3	33.9	39.5	36.8
STUDENT' PERCEPTION OF THEIR O	WN STATUS WITHIN THE SCHOOL							
(1) I know that people think a lot of me	CCO TITIME THE OUTOOL	66.7	70.0	68.8	68.8	63.2	69.0	66.1
(2) people come to me for help		50.0	60.0	56.3	56.7	42.3	65.2	54.0
(3) I feel important		83.3	70.0	75.0	64.9	60.1	63.4	61.8
(4) people credit me for what I can do		100.0	70.0	81.3	71.2	65.3	73.3	69.3
(5) teachers ask me to help out		33.3	33.3	33.3	49.5	44.9	52.0	48.5
(6) people think I can do a lot of things		66.7	90.0	81.3	72.3	69.2	69.4	69.3
STUDENTS' PERCEPTION OF TEACH	ERS							
(1) teachers treat me fairly in class		83.3	100.0	93.8	82.2	75.8	85.9	80.9
(2) teachers listen to what I have to say	1	100.0	100.0	100.0	76.7	69.9	79.6	74.8
(3) teachers are usually fair		100.0	100.0	100.0	75.2	71.1	78.5	74.9
(4) teachers give me the marks I deser	ve	100.0	90.0	93.8	79.4	73.8	82.8	78.4
(5) teachers help me to do my best		83.3	80.0	81.3	77.3	69.3	78.3	73.9
(6) I like my teachers		100.0	90.0	93.8	79.0	70.9	84.3	77.7
SAFETY AND SECURITY (1) I feel safe from personal harm		83.3	100.0	93.8	80.7	78.8	83.0	80.9
(2) I'm afraid I might be hurt		0.0	100.0	6.3	9.5	9.2	8.4	9.0
(3) Students seem to hurt each other a	lot	33.3	0.0	14.3	28.4	25.5	24.8	25.2
(4) Students pick on each other all the		50.0	20.0	31.3	54.9	43.7	46.1	45.1
()		00.0	_0.0	01.0	3 1.0			.5.1

Schools with 5 or fewer students will not be displayed.

3/30/2004

Modification Date:

9:45:41AM

Modification Time:

Web Site: http://www.education.gov.nf.ca/sch_rep/2000/index.htm



Grade Twelve, 2000-01

(All values are percent agreeing with statements.)

District 4 - Cormack Trail

Number of Students

0 1 400	All O All O . L . O . D.			Number of Students			
School #: 102	All Saints All-Grade, Grey River	 [N=4]		[N=408]	1]	J=6,028]	
SCHOOL IS A PLACE WHERE	School data with 5 of				dentiality	ROVINCE	
STUDENT SATISFACTION		Males Females	- <u>Total</u>	DISTRICT	Males	Females	Total
STUDENT SATISFACTION (1) I like to be		iviales i emales	<u>10tai</u>	58.9	49.1	64.0	56.6
(2) I get enjoyment				55.4	44.8	54.6	49.8
(3) I feel great				49.2	42.6	53.5	48.3
(4) I really like to go				36.9	33.3	43.4	38.5
(5) learning is a lot of fun				50.4	41.2	50.9	46.1
(6) I feel happy				71.8	64.7	76.0	70.4
(7) I feel proud to be a student				69.3	57.3	74.5	66.1
STUDENT DISSATISFACTION							
(1) I feel restless				47.0	52.6	44.9	48.7
(2) there is nothing exciting to do				46.0	52.4	41.2	46.7
(3) I feel bored				61.0	65.3	55.8	60.4
(4) I feel sad				16.8	16.5	14.1	15.3
(5) I feel lonely				15.0	14.7	13.3	14.1
(6) I get upset				22.1	27.7	22.7	25.2
(7) You are bossed around too much				30.4	31.5	23.3	27.4
OPPORTUNITY TO LEARN				70.0	70.0	70.5	740
(1) I am happy with how well I do				76.6	70.0	78.5	74.3
(2) I know the sorts of things I do well				88.3	85.2	89.7	87.4
(3) I know how to cope with the work				81.5	74.3	79.3	76.9
(4) I get satisfaction from the work I do				71.1	60.9	74.5	67.8
(5) I feel good about my work				74.5	66.0	79.4	72.7
(6) I can handle my school work				82.4	75.5	80.5	78.0
(7) the work I do is important to me				75.8	61.8	79.6	70.7
EXTENT TO WHICH SCHOOL IS USEFUL (1) I like to learn new things	-			88.6	84.3	91.2	87.8
(2) I find my work interesting				53.0	42.9	56.3	49.7
(3) I like all my subjects				41.0	35.6	48.0	41.8
(4) I am genuinely interested in my work				56.1	48.4	62.4	55.5
(5) I learn the things I need to know				75.5	68.5	75.0	71.9
- · ·	vn time to discuss what we learned in class			16.5	13.2	19.1	16.2
EXTENT TO WHICH STUDENT IDENTIFIE	ES WITH THE SCHOOL						
(1) I learn to get along with other people				88.5	84.5	89.9	87.2
(2) I can get along with most of the student	ts even though they may not be my friends			89.8	87.4	94.1	90.7
(3) I have lots of friends				91.8	87.9	92.3	90.1
(4) having different kinds of students in my	class helps me get along with everyone			80.9	71.8	82.7	77.3
(5) you have to get along even with studen	nts you don't like			51.3	48.8	57.4	53.3
(6) I sometimes wish I were different than I	l am			37.3	33.9	39.5	36.8
STUDENT' PERCEPTION OF THEIR OWN	STATUS WITHIN THE SCHOOL						
(1) I know that people think a lot of me				68.8	63.2	69.0	66.1
(2) people come to me for help				56.7	42.3	65.2	54.0
(3) I feel important				64.9	60.1	63.4	61.8
(4) people credit me for what I can do				71.2	65.3	73.3	69.3
(5) teachers ask me to help out				49.5	44.9	52.0	48.5
(6) people think I can do a lot of things				72.3	69.2	69.4	69.3
STUDENTS' PERCEPTION OF TEACHER: (1) teachers treat me fairly in class	s			82.2	75.8	85.9	80.9
(1) teachers treat me fairly in class (2) teachers listen to what I have to say				82.2 76.7	75.8 69.9	85.9 79.6	80.9 74.8
(3) teachers are usually fair				76.7 75.2	71.1	79.6 78.5	74.0 74.9
(4) teachers give me the marks I deserve				75.2 79.4	73.8	76.5 82.8	74.9 78.4
(5) teachers help me to do my best				79.4 77.3	69.3	78.3	73.9
(6) I like my teachers				79.0	70.9	84.3	77.7
SAFETY AND SECURITY							
(1) I feel safe from personal harm				80.7	78.8	83.0	80.9
(2) I'm afraid I might be hurt				9.5	9.2	8.4	9.0
(3) Students seem to hurt each other a lot				28.4	25.5	24.8	25.2
(4) Students pick on each other all the time				54.9	43.7	46.1	45.1

Schools with 5 or fewer students will not be displayed.

3/30/2004

Modification Date:

9:45:41AM

Modification Time:

Web Site: http://www.education.gov.nf.ca/sch_rep/2000/index.htm



(All values are percent agreeing with statements.)

District 4 - Cormack Trail


Number of Students

43

Only and 11/2 400	Assumption High Oaksel Otenhandille Ocean				Number of Students			
School #: 122	Assumption High School, Stephenville Crossi	ng	[N=22]		[N=408]	1]	N=6,028]	
SCHOOL IS A PLACE WHERE			SCHOOL			P	ROVINCE	
STUDENT SATISFACTION		Males	<u>Females</u>	<u>Total</u>	DISTRICT	<u>Males</u>	<u>Females</u>	<u>Total</u>
(1) I like to be		46.7	100.0	63.6	58.9	49.1	64.0	56.6
(2) I get enjoyment		40.0	100.0	59.1	55.4	44.8	54.6	49.8
(3) I feel great		46.7	100.0	63.6	49.2	42.6	53.5	48.3
(4) I really like to go		26.7	71.4	40.9	36.9	33.3	43.4	38.5
(5) learning is a lot of fun		53.3	85.7	63.6	50.4	41.2	50.9	46.1
(6) I feel happy		60.0	100.0	72.7	71.8	64.7	76.0	70.4
(7) I feel proud to be a student		73.3	85.7	77.3	69.3	57.3	74.5	66.1
STUDENT DISSATISFACTION (1) I feel restless		60.0	14.3	45.5	47.0	52.6	44.9	48.7
(2) there is nothing exciting to do		20.0	0.0	45.5 13.6	47.0 46.0	52.6 52.4	44.9 41.2	46.7 46.7
(3) I feel bored		53.3	0.0	36.4	61.0	65.3	55.8	60.4
(4) I feel sad		14.3	0.0	9.5	16.8	16.5	14.1	15.3
(5) I feel lonely		20.0	28.6	22.7	15.0	14.7	13.3	14.1
(6) I get upset		20.0	0.0	13.6	22.1	27.7	22.7	25.2
(7) You are bossed around too much		13.3	14.3	13.6	30.4	31.5	23.3	27.4
OPPORTUNITY TO LEARN		71 1	100.0	70.0	76.6	70.0	70 F	74.0
(1) I am happy with how well I do (2) I know the sorts of things I do well		71.4 80.0	100.0 85.7	78.9 81.8	76.6 88.3	70.0 85.2	78.5 89.7	74.3 87.4
(3) I know how to cope with the work		100.0	100.0	100.0	81.5	74.3	79.3	76.9
(4) I get satisfaction from the work I do		53.3	83.3	61.9	71.1	60.9	79.5 74.5	67.8
(5) I feel good about my work		71.4		66.7	74.5			72.7
(6) I can handle my school work		80.0	57.1 100.0	86.4	82.4	66.0 75.5	79.4 80.5	78.0
(7) the work I do is important to me		73.3	100.0	81.8	75.8	61.8	79.6	70.7
(7) the work rad is important to the		73.3	100.0	01.0	73.0	01.0	79.0	70.7
EXTENT TO WHICH SCHOOL IS USEFU (1) I like to learn new things	JL	80.0	100.0	86.4	88.6	04.2	91.2	07.0
(2) I find my work interesting		60.0	100.0 100.0	72.7	53.0	84.3 42.9	56.3	87.8 49.7
(3) I like all my subjects		35.7	28.6	33.3	41.0	35.6	48.0	41.8
(4) I am genuinely interested in my work		57.1	57.1	57.1	56.1	48.4	62.4	55.5
(5) I learn the things I need to know		80.0	100.0	86.4	75.5	68.5	75.0	71.9
	own time to discuss what we learned in class	21.4	0.0	14.3	16.5	13.2	19.1	16.2
EXTENT TO WHICH STUDENT IDENTIF								
(1) I learn to get along with other people	ies with the school	86.7	100.0	90.9	88.5	84.5	89.9	87.2
	ents even though they may not be my friends	80.0	100.0	86.4	89.8	87.4	94.1	90.7
(3) I have lots of friends	me even alough aloy may not be my menue	80.0	100.0	86.4	91.8	87.9	92.3	90.1
• •	ny class helps me get along with everyone	86.7	100.0	90.9	80.9	71.8	82.7	77.3
(5) you have to get along even with stude		53.3	42.9	50.0	51.3	48.8	57.4	53.3
(6) I sometimes wish I were different than	•	42.9	28.6	38.1	37.3	33.9	39.5	36.8
(1) I know that people think a lot of me	IN STATUS WITHIN THE SCHOOL	60.0	100.0	72.7	68.8	63.2	69.0	66.1
(2) people come to me for help		46.7	100.0	63.6	56.7	42.3	65.2	54.0
(3) I feel important		86.7	100.0	90.9	64.9	60.1	63.4	61.8
(4) people credit me for what I can do		71.4	100.0	81.0	71.2	65.3	73.3	69.3
(5) teachers ask me to help out		60.0	100.0	72.7	49.5	44.9	52.0	48.5
(6) people think I can do a lot of things		73.3	85.7	77.3	72.3	69.2	69.4	69.3
STUDENTS' PERCEPTION OF TEACHE	RS							
(1) teachers treat me fairly in class	-	73.3	100.0	81.8	82.2	75.8	85.9	80.9
(2) teachers listen to what I have to say		73.3	100.0	81.8	76.7	69.9	79.6	74.8
(3) teachers are usually fair		80.0	85.7	81.8	75.2	71.1	78.5	74.9
(4) teachers give me the marks I deserve		86.7	100.0	90.9	79.4	73.8	82.8	78.4
(5) teachers help me to do my best		80.0	85.7	81.8	77.3	69.3	78.3	73.9
(6) I like my teachers		66.7	100.0	77.3	79.0	70.9	84.3	77.7
SAFETY AND SECURITY								
(1) I feel safe from personal harm		73.3	100.0	81.8	80.7	78.8	83.0	80.9
(2) I'm afraid I might be hurt		0.0	0.0	0.0	9.5	9.2	8.4	9.0
(3) Students seem to hurt each other a lo		20.0	14.3	18.2	28.4	25.5	24.8	25.2
(4) Students pick on each other all the tir	me	26.7	14.3	22.7	54.9	43.7	46.1	45.1

Schools with 5 or fewer students will not be displayed.

Modification Time: 3/30/2004 Modification Date: 9:45:41AM Web Site: http://www.education.gov.nf.ca/sch_rep/2000/index.htm



(All values are percent agreeing with statements.)

District 4 - Cormack Trail

Number of Students

Name				Number of Students	١			5
SCHOOL STUDENT SATISFACTION Males Females Total DISTRICT Males Total Males Females Total DISTRICT Males Total Mal		=6,028]	[]	[N=408]		[N=20]		School #: 397 Belanger Memorial School, Upper Ferry
(1) like to be (2) get enjoyment (2) liget enjoyment (3) lifeel great (4) lifeel great (5) lifeel great (6)		ROVINCE	P			SCHOOL		SCHOOL IS A PLACE WHERE
(1) like to be (2) get enjoyment (2) liget enjoyment (3) lifeel great (4) lifeel great (5) lifeel great (6)	otal	Females	Males	DISTRICT	Total	Females	Males	STUDENT SATISFACTION
(3) I feel great (4) I really like to go (5) Learning is a lot of fun (6) I really like to go (5) Learning is a lot of fun (6) I really like to go (7) Learning is a lot of fun (8) I really like to go (9) Learning is a lot of fun (9) Learning is a l	56.6	64.0		<u></u>				
(4) I really like to go (5) learning is a lot of fun (6) I feel happy (7) I feel proud to be a student (8) I feel happy (7) I feel proud to be a student (8) I feel happy (7) I feel proud to be a student (9) I feel proud to be a student (1) I feel restless (76.9 71.4 75.0 47.0 52.6 44.9 48.2 2 there is nothing exciting to do (8) I feel sord (3) I feel bored (4) I feel sad (5) I feel lonely (6) I get upset (7) You are bossed around too much (8) I get upset (1) I am happy with how well I do (8) I get upset (1) I am happy with how well I do (2) I know the sorts of things I do well (3) I know the sorts of things I do well (3) I feel good about my work (6) I get opod bout my work (6) I get opod bout my work (6) I can handle my school work (7) the work I do is important to me 15. 85.7 70.0 88.6 84.3 91.2 85 EXERTIT TO WHICH SCHOOL IS USEFUL (1) I like to learn new things	19.8	54.6	44.8	55.4	40.0	57.1	30.8	(2) I get enjoyment
(5) learning is a lot of fun (6) I feel happy (7) I feel proud to be a student (8) I feel happy (7) I feel proud to be a student (8) If eel proud to be a student (8) If eel proud to be a student (1) I feel restless (2) there is nothing exciting to do (3) I feel bored (4) I feel sad (4) I feel sad (4) I feel lonely (5) I feel lonely (6) I get upset (7) You are bossed around too much (1) I am happy with how well I do (2) I know the sorts of things I do well (3) I know how to cope with the work (4) I get satisfaction from the work (5) I feel good about my work (6) I get apset (7) I feel good about my work (6) I get apset (7) I feel good about my work (8) I get apset (8) I feel good about my work (6) I get apset (7) I know how to cope with the work (8) I get apset (8) I feel good about my work (6) I get apset (7) I know how to cope with the work (8) I get apset (8) I feel good about my work (8) I get apset (8) I feel good about my work (8) I get apset (8) I feel good about my work (8) I get apset (8) I feel good about my work (8) I get apset (8) I feel good about my work (8) I get apset (8) I feel good about my work (8) I get apset (8) I feel good about my work (8) I get apset (8) I feel good about my work (8) I get apset (9) I know how to cope with the work (9) I get apset (1) I like to learn new things (1) I like to learn new things	18.3	53.5	42.6	49.2	40.0	57.1	30.8	(3) I feel great
(6) I feel happy (7) I feel proud to be a student (8) 38.5 85.7 55.0 69.3 57.3 74.5 66.7 (7) I feel proud to be a student (8) 38.5 85.7 55.0 69.3 57.3 74.5 66.7 (7) I feel proud to be a student (8) 38.5 85.7 55.0 69.3 57.3 74.5 66.7 (7) I feel proud to be a student (8) 38.5 85.7 55.0 69.3 57.3 74.5 66.7 (7) I feel proud to be a student (9) 38.5 85.7 55.0 69.3 57.3 74.5 66.7 (7) I feel proud to be a student (9) 38.5 85.7 55.0 69.3 57.3 74.5 66.7 (7) I feel proud to be a student (9) 38.5 85.7 55.0 69.3 57.3 74.5 66.7 (7) I feel proud to be a student (9) 38.5 85.7 55.0 69.3 57.3 74.5 66.7 (7) I feel proud to be a student (9) 38.5 85.7 85.0 69.2 71.4 75.0 47.0 47.0 52.6 44.9 48.9 48.9 (8) I feel bored (9) 39.5 85.3 85.2 89.7 87.0 (9) 39.5 85.3 85.2 89.7 87.0 (9) 39.5 85.3 85.2 89.7 87.0 (9) 39.5 85.3 85.2 89.7 87.0 (9) 39.5 85.3 85.2 89.7 87.0 (9) 39.5 85.3 85.2 89.7 87.0 (9) 39.5 85.3 85.2 89.7 87.0 (9) 39.5 85.3 85.2 89.7 87.0 (9) 39.5 85.3 85.2 89.7 87.0 (9) 39.5 85.3 85.2 89.7 87.0 (9) 39.5 85.3 85.2 89.7 87.0 (9) 39.5 85.3 85.2 89.7 87.0 (9) 39.5 85.3 85.2 89.7 87.0 (9) 39.5 85.3 85.2 89.7 87.0 (9) 39.5 85.3 85.2 89.7 87.0 (9) 39.5 85.3 85.2 89.7 87.0 (9) 39.5 85.3 85.2 89.7 87.0 (9) 39.5 85.0 74.5 66.0 79.4 77.0 (9) 39.5 85.0 74.5 66.0 79.4 77.0 (9) 39.5 85.7 87.0 (9) 39.5 85.0 (9) 39.5 85.7 87.0 (9) 39.5 85.7 87.0 (9) 39.5 85.0 (9) 39.5	38.5	43.4	33.3	36.9	30.0	57.1	15.4	(4) I really like to go
STUDENT DISSATISFACTION (1) feel restless 76.9 71.4 75.0 47.0 52.6 44.9 48 48 49 48 49 49 49 4	16.1	50.9	41.2	50.4	30.0	28.6	30.8	(5) learning is a lot of fun
STUDENT DISSATISFACTION	70.4	76.0	64.7	71.8	57.9	85.7	41.7	(6) I feel happy
(1) I feel restless (76.9 71.4 75.0 47.0 52.6 44.9 48.9 (2) there is nothing exciting to do 69.2 71.4 70.0 46.0 52.4 41.2 48.0 (3) I feel bored 75.0 57.1 68.4 61.0 65.3 55.8 60.0 (4) I feel sad 41.7 14.3 31.6 16.8 16.5 14.1 18.0 (5) I feel lonely 16.7 14.3 15.8 15.0 14.7 13.3 14.0 (6) I get upset 23.1 42.9 30.0 22.1 27.7 22.7 25.0 (7) You are bossed around too much 69.2 42.9 60.0 30.4 31.5 23.3 27.0 (2) I know the sorts of things I do well 83.3 100.0 89.5 88.3 85.2 89.7 83.0 (3) I know how to cope with the work 69.2 100.0 80.0 81.5 74.3 79.3 76.0 (5) I feel good about my work 23.1 85.7 45.0 74.5 66.0 79.4 72.0 (6) I can handle my school work 53.8 83.3 63.2 82.4 75.5 80.5 78.0 (7) the work I do is important to me 53.8 85.7 65.0 75.8 61.8 79.6 70.0 EXTENT TO WHICH SCHOOL IS USEFUL (1) I like to learn new things	66.1	74.5	57.3	69.3	55.0	85.7	38.5	(7) I feel proud to be a student
(2) there is nothing exciting to do (3) I feel bored (75.0 57.1 68.4 61.0 65.3 55.8 60.4 1 feel sad (4) I feel sad (4) I feel sad (5) I feel lonely (6) I get upset (7) You are bossed around too much (7) You are bossed around too much (8) I am pappy with how well I do (2) I know the sorts of things I do well (3) I know how to cope with the work (4) I get satisfaction from the work I do (5) I feel good about my work (5) I feel good about my work (6) I can handle my school work (7) You work I do is important to me (1) I like to learn new things (6) I get upset (7) You are bossed around too much (6) S.2 71.4 70.0 88.6 84.3 91.2 87.7 87.0 87.0 87.0 87.0 87.0 87.0 87.0	10.7	44.0	F2 6	47.0	75.0	71.1	76.0	
(3) I feel bored (75.0 57.1 68.4 61.0 65.3 55.8 60 (4) I feel sad 41.7 14.3 31.6 16.8 16.5 14.1 15 (5) I feel lonely 16.7 14.3 15.8 15.0 14.7 13.3 14 (6) I get upset 23.1 42.9 30.0 22.1 27.7 22.7 25 (7) You are bossed around too much 69.2 42.9 60.0 30.4 31.5 23.3 27 (7) You are bossed around too much 69.2 42.9 60.0 30.4 31.5 23.3 27 (7) You are bossed around too much 69.2 100.0 80.0 76.6 70.0 78.5 74 (2) I know the sorts of things I do well 83.3 100.0 89.5 88.3 85.2 89.7 87 (2) I know thow to cope with the work 69.2 100.0 80.0 81.5 74.3 79.3 76 (4) I get satisfaction from the work I do 46.2 85.7 60.0 71.1 60.9 74.5 67 (5) I feel good about my work 23.1 85.7 45.0 74.5 66.0 79.4 72 (6) I can handle my school work 53.8 83.3 63.2 82.4 75.5 80.5 76 (7) the work I do is important to me 53.8 85.7 65.0 75.8 61.8 79.6 70 (7) the work I do is important to me	18.7							
(4) I feel sad 41.7 14.3 31.6 16.8 16.5 14.1 15.6 (5) I feel lonely 16.7 14.3 15.8 15.0 14.7 13.3 14.6 (6) I get upset 23.1 42.9 30.0 22.1 27.7 22.8 22.7 20.								· · · · · · · · · · · · · · · · · · ·
(5) I feel lonely (6) I get upset (7) You are bossed around too much (9) 2 42.9 60.0 30.4 31.5 23.3 27 OPPORTUNITY TO LEARN (1) I am happy with how well I do (2) I know the sorts of things I do well (3) I know how to cope with the work (4) I get satisfaction from the work I do (5) I feel good about my work (5) I feel good about my work (6) I can handle my school work (7) I the work I do is important to me (8) I feel good about my work (8) I feel good about my school work (8) I can handle my school work (8) I feel good about my work (8) I feel good about my school work (9) I feel good about my work (1) I feel good about my work (2) I feel good about my work (3) I feel good about my work (4) I feel good about my work (5) I feel good about my work (6) I feel good about my work (7) I feel good about my work (8) I feel good about my work (8) I feel good about my work (9) I feel good about my work (1) I feel good about	15.3							
(6) I get upset (7) You are bossed around too much (8) I get upset (7) You are bossed around too much (9) 2 42.9 60.0 30.4 31.5 23.3 27 OPPORTUNITY TO LEARN (1) I am happy with how well I do (2) I know the sorts of things I do well (3) I know how to cope with the work (4) I get satisfaction from the work I do (5) I feel good about my work (6) I can handle my school work (7) the work I do is important to me EXTENT TO WHICH SCHOOL IS USEFUL (1) I like to learn new things 23.1 42.9 30.0 22.1 27.7 22.7 25.66.0 30.4 31.5 23.3 27 27.7 22.7 25.7 25.7 25.7 25 28.1 27.7 22.7 25 29.2 100.0 80.0 30.4 31.5 23.3 27 29.2 100.0 80.0 76.6 70.0 78.5 74 20.1 1 60.9 74.5 66 20.1 27.7 22.7 25 20.2 100.0 80.0 76.6 70.0 78.5 74 20.1 2 2 3 1 85.7 60.0 71.1 60.9 74.5 66 20.2 100.0 80.0 81.5 74 20.3 1 85.7 45.0 74.5 66.0 79.4 72 20.4 75.5 80.5 78 20.5 76.0 75.8 61.8 79.6 70 20.7 1 1 1 1 1 1 1 1 1 1 1 1 1 1 1 1 1 1 1	14.1							
(7) You are bossed around too much 69.2 42.9 60.0 30.4 31.5 23.3 27 OPPORTUNITY TO LEARN (1) I am happy with how well I do 69.2 100.0 80.0 76.6 70.0 78.5 74 (2) I know the sorts of things I do well 83.3 100.0 89.5 88.3 85.2 89.7 87 (3) I know how to cope with the work 69.2 100.0 80.0 81.5 74.3 79.3 76 (4) I get satisfaction from the work I do 46.2 85.7 60.0 71.1 60.9 74.5 66.0 79.4 72 (5) I feel good about my work 23.1 85.7 45.0 74.5 66.0 79.4 72 (6) I can handle my school work 53.8 83.3 63.2 82.4 75.5 80.5 78 (7) the work I do is important to me 53.8 85.7 65.0 75.8 61.8 79.6 70 EXTENT TO WHICH SCHOOL IS USEFUL (1) I like to learn new things	25.2							
OPPORTUNITY TO LEARN (1) I am happy with how well I do (2) I know the sorts of things I do well (3) I know how to cope with the work (4) I get satisfaction from the work I do (5) I feel good about my work (6) I can handle my school work (7) the work I do is important to me EXTENT TO WHICH SCHOOL IS USEFUL (1) I like to learn new things 69.2 100.0 80.0 81.5 74.3 79.3 76 (69.2 100.0 80.0 81.5 74.3 79.3 76 (60.0 71.1 60.9 74.5 66.0 79.4 72 (60.0 79.4 72 (60.0 79.4 72 (70.0 88.6 84.3 91.2 87 (70.0 88.6 84.3 91.2 87 (70.0 88.6 84.3 91.2 87	27.4							· · · · · ·
(1) I am happy with how well I do 69.2 100.0 80.0 76.6 70.0 78.5 74.0 74.0 75.5 74.0 75.5 74.0 75.5 75.0 75.0 75.0 75.0 75.0 75.0 75		20.0	00	551.1	00.0		00.2	
(2) I know the sorts of things I do well 83.3 100.0 89.5 88.3 85.2 89.7 87 (3) I know how to cope with the work 69.2 100.0 80.0 81.5 74.3 79.3 76 (4) I get satisfaction from the work I do 46.2 85.7 60.0 71.1 60.9 74.5 67 (5) I feel good about my work 23.1 85.7 45.0 74.5 66.0 79.4 72 (6) I can handle my school work 53.8 83.3 63.2 82.4 75.5 80.5 78 (7) the work I do is important to me 53.8 85.7 65.0 75.8 61.8 79.6 70 EXTENT TO WHICH SCHOOL IS USEFUL (1) I like to learn new things 61.5 85.7 70.0 88.6 84.3 91.2 87	74.0	70 F	70.0	76.6	90.0	100.0	60.0	
(3) I know how to cope with the work (69.2 100.0 80.0 81.5 74.3 79.3 76 (4) I get satisfaction from the work I do 46.2 85.7 60.0 71.1 60.9 74.5 67 (5) I feel good about my work 23.1 85.7 45.0 74.5 66.0 79.4 72 (6) I can handle my school work 53.8 83.3 63.2 82.4 75.5 80.5 78 (7) the work I do is important to me 53.8 85.7 65.0 75.8 61.8 79.6 70 EXTENT TO WHICH SCHOOL IS USEFUL (1) I like to learn new things 61.5 85.7 70.0 88.6 84.3 91.2 87	4.3 37.4							
(4) I get satisfaction from the work I do 46.2 85.7 60.0 71.1 60.9 74.5 67 (5) I feel good about my work 23.1 85.7 45.0 74.5 66.0 79.4 72 (6) I can handle my school work 53.8 83.3 63.2 82.4 75.5 80.5 78 (7) the work I do is important to me 53.8 85.7 65.0 75.8 61.8 79.6 70 EXTENT TO WHICH SCHOOL IS USEFUL (1) I like to learn new things 61.5 85.7 70.0 88.6 84.3 91.2 87	76.9							- 1 1 - 1 - 1 - 1 - 1 - 1 - 1 - 1 - 1 -
(5) I feel good about my work (6) I can handle my school work (7) the work I do is important to me (8) EXTENT TO WHICH SCHOOL IS USEFUL (1) I like to learn new things (1) I feel good about my work (2) 45.0 (3) 74.5 (6) 0 79.4 (7) 45.0 (8) 45.0 (7) 45.0 (7) 45.0 (7) 45.0 (8) 45.0 (7) 45.0 (7) 45.0 (8) 66.0 (7) 4.5 (8) 66.0 (7) 4.5 (8) 66.0 (7) 4.7 (8) 66.0 (7) 66.0 (67.8							
(6) I can handle my school work 53.8 83.3 63.2 82.4 75.5 80.5 78 (7) the work I do is important to me 53.8 85.7 65.0 75.8 61.8 79.6 70 EXTENT TO WHICH SCHOOL IS USEFUL (1) I like to learn new things 61.5 85.7 70.0 88.6 84.3 91.2 87								· · · ·
(7) the work I do is important to me 53.8 85.7 65.0 75.8 61.8 79.6 70 EXTENT TO WHICH SCHOOL IS USEFUL (1) I like to learn new things 61.5 85.7 70.0 88.6 84.3 91.2 87								•
EXTENT TO WHICH SCHOOL IS USEFUL (1) I like to learn new things 61.5 85.7 70.0 88.6 84.3 91.2 87	70.7							
(1) I like to learn new things 61.5 85.7 70.0 88.6 84.3 91.2 87	0.7	79.0	01.0	73.0	03.0	65.7	55.6	
		04.0	04.0	00.0	70.0	05.7	04.5	
(2) Fillia my work interesting 15.4 85.7 40.0 53.0 42.9 56.3 48	37.8							· · ·
(2) Llike all my subjects 00.4 E7.4 0E.0 44.0 0E.0 40.0 44	19.7							· · · · · · · · · · · · · · · · · · ·
	11.8							
	55.5 71.9							
	16.2							• •
(b) my mondo and right together on our amount to decide what no located in class	0.2	13.1	10.2	10.0	11.1	10.7	0.5	(a) my monac and right together on our amiliant to allocate much me tourned in state
EXTENT TO WHICH STUDENT IDENTIFIES WITH THE SCHOOL (1) I learn to get along with other people 76.9 100.0 85.0 88.5 84.5 89.9 87	37.2	89.9	84 5	88 5	85 O	100.0	76.9	
	90.7							
	90.1							
· · · · · · · · · · · · · · · · · · ·	77.3							
	53.3							
	36.8							, , , , , , , , , , , , , , , , , , , ,
STUDENT' PERCEPTION OF THEIR OWN STATUS WITHIN THE SCHOOL								STUDENT' DEDCEDTION OF THEIR OWN STATUS WITHIN THE SCHOOL
	66.1	69 N	63.2	68.8	60.0	100.0	38.5	
	54.0							
	31.8							171
	59.3							
	18.5							
	69.3							
STUDENTS' PERCEPTION OF TEACHERS								STUDENTS' PERCEPTION OF TEACHERS
(1) teachers treat me fairly in class 76.9 85.7 80.0 82.2 75.8 85.9 80.0	30.9	85.9	75.8	82.2	80.0	85.7	76.9	(1) teachers treat me fairly in class
	74.8	79.6	69.9	76.7	65.0	85.7	53.8	· · ·
	74.9	78.5	71.1	75.2	60.0	85.7	46.2	
	78.4							•
	73.9							
(6) I like my teachers 46.2 85.7 60.0 79.0 70.9 84.3 77	77.7	84.3	70.9	79.0	60.0	85.7	46.2	(6) I like my teachers
SAFETY AND SECURITY (4) I feel oofs from personal horm	20.0	00.0	70.0	00.7	70.0	05.7	75.0	
	30.9							
	9.0							
	25.2							
(4) Students pick on each other all the time 41.7 57.1 47.4 54.9 43.7 46.1 45	15.1	46.1	43./	54.9	47.4	5/.1	41./	(+) Students pick on each other all the time

Schools with 5 or fewer students will not be displayed.

3/30/2004

Modification Date:

9:45:41AM

Modification Time:

Web Site: http://www.education.gov.nf.ca/sch_rep/2000/index.htm



(All values are percent agreeing with statements.)

District 4 - Cormack Trail

Number of Students

45

0.1.1.1.004	EA BULLANK I				Number of Students			
School #: 394	E.A. Butler, McKay's		[N=30]		[N=408]	1]	N=6,028]	
SCHOOL IS A PLACE WHERE			SCHOOL			P	ROVINCE	
STUDENT SATISFACTION		Males	Females	<u>Total</u>	DISTRICT	Males	Females	Total
(1) I like to be		33.3	40.0	36.7	58.9	49.1	64.0	56.6
(2) I get enjoyment		46.7	26.7	36.7	55.4	44.8	54.6	49.8
(3) I feel great		26.7	26.7	26.7	49.2	42.6	53.5	48.3
(4) I really like to go		20.0	40.0	30.0	36.9	33.3	43.4	38.5
(5) learning is a lot of fun		20.0	40.0	30.0	50.4	41.2	50.9	46.1
(6) I feel happy		60.0	60.0	60.0	71.8	64.7	76.0	70.4
(7) I feel proud to be a student		26.7	86.7	56.7	69.3	57.3	74.5	66.1
STUDENT DISSATISFACTION								
(1) I feel restless		53.3	57.1	55.2	47.0	52.6	44.9	48.7
(2) there is nothing exciting to c	do	57.1	46.7	51.7	46.0	52.4	41.2	46.7
(3) I feel bored		80.0	80.0	80.0	61.0	65.3	55.8	60.4
(4) I feel sad		33.3	13.3	23.3	16.8	16.5	14.1	15.3
(5) I feel lonely		13.3	13.3	13.3	15.0	14.7	13.3	14.1
(6) I get upset		33.3	20.0	26.7	22.1	27.7	22.7	25.2
(7) You are bossed around too	much	20.0	26.7	23.3	30.4	31.5	23.3	27.4
OPPORTUNITY TO LEARN	No.	60.0	70.6	60.0	76.6	70.0	70 E	74.2
(1) I am happy with how well I o		60.0 80.0	78.6 86.7	69.0	76.6 88.3	70.0 85.2	78.5 89.7	74.3 87.4
(2) I know the sorts of things I o				83.3				
(3) I know how to cope with the		93.3	66.7	80.0	81.5	74.3	79.3	76.9
(4) I get satisfaction from the w	OFK I DO	66.7	66.7	66.7	71.1	60.9	74.5	67.8
(5) I feel good about my work		46.7	78.6	62.1	74.5	66.0	79.4	72.7
(6) I can handle my school worl		66.7	64.3	65.5	82.4	75.5	80.5	78.0
(7) the work I do is important to	me	73.3	66.7	70.0	75.8	61.8	79.6	70.7
EXTENT TO WHICH SCHOOL (1) I like to learn new things	IS USEFUL	73.3	96.7	90.0	88.6	04.0	91.2	07.0
			86.7	80.0		84.3		87.8
(2) I find my work interesting		26.7	40.0	33.3	53.0	42.9	56.3	49.7
(3) I like all my subjects	mu work	20.0	40.0	30.0	41.0	35.6	48.0	41.8
(4) I am genuinely interested in		26.7	40.0	33.3	56.1	48.4	62.4	55.5
(5) I learn the things I need to k		60.0	53.3	56.7	75.5	68.5	75.0	71.9
(6) my mends and i get togethe	er on our own time to discuss what we learned in class	13.3	20.0	16.7	16.5	13.2	19.1	16.2
EXTENT TO WHICH STUDENT (1) I learn to get along with other	DENTIFIES WITH THE SCHOOL TO DESCRIBE	53.3	73.3	63.3	88.5	84.5	89.9	87.2
	the students even though they may not be my friends	60.0	85.7	72.4	89.8	87.4	94.1	90.7
(3) I have lots of friends	and diddonic even allough and may not be my monde	93.3	93.3	93.3	91.8	87.9	92.3	90.1
. ,	dents in my class helps me get along with everyone	46.7	66.7	56.7	80.9	71.8	82.7	77.3
(5) you have to get along even		13.3	46.7	30.0	51.3	48.8	57.4	53.3
(6) I sometimes wish I were diff	•	20.0	28.6	24.1	37.3	33.9	39.5	36.8
		20.0	20.0		0.10	00.0	00.0	00.0
(1) I know that people think a lo	THEIR OWN STATUS WITHIN THE SCHOOL	00.0	90.0	90.0	60.0	62.2	60.0	66.4
	or or me	80.0	80.0	80.0	68.8	63.2	69.0	66.1
(2) people come to me for help		46.7	53.3	50.0	56.7	42.3	65.2	54.0
(3) I feel important	and the	66.7	53.3	60.0	64.9	60.1	63.4	61.8
(4) people credit me for what I		64.3	73.3	69.0	71.2	65.3	73.3	69.3
(5) teachers ask me to help out(6) people think I can do a lot o		60.0 46.7	20.0 66.7	40.0 56.7	49.5 72.3	44.9 69.2	52.0 69.4	48.5 69.3
STUDENTS' PERCEPTION OF	TEACHERS							
(1) teachers treat me fairly in cl		57.1	80.0	69.0	82.2	75.8	85.9	80.9
(2) teachers listen to what I have		60.0	86.7	73.3	76.7	69.9	79.6	74.8
(3) teachers are usually fair	-0 to ouy	66.7	73.3	73.3 70.0	76.7 75.2	71.1	79.6 78.5	74.6 74.9
(4) teachers give me the marks	I deserve	66.7	73.3 60.0	63.3	75.2 79.4	73.8	76.5 82.8	74.9 78.4
(5) teachers help me to do my l		71.4	80.0	75.9	79.4 77.3	73.6 69.3	62.6 78.3	76.4 73.9
(6) I like my teachers	Jest	60.0	66.7	63.3	79.0	70.9	84.3	73.9 77.7
SAFETY AND SECURITY								
(1) I feel safe from personal ha	rm	73.3	80.0	76.7	80.7	78.8	83.0	80.9
(2) I'm afraid I might be hurt		6.7	13.3	10.0	9.5	9.2	8.4	9.0
(3) Students seem to hurt each	other a lot	26.7	21.4	24.1	28.4	25.5	24.8	25.2
(4) Students pick on each other		40.0	80.0	60.0	54.9	43.7	46.1	45.1
,		- 0.0	00.0	50.0	07.0	.5.7	70.1	FO. 1

Schools with 5 or fewer students will not be displayed.

Modification Time: 3/30/2004 Modification Date: 9:45:41AM Web Site: http://www.education.gov.nf.ca/sch_rep/2000/index.htm



(All values are percent agreeing with statements.)

District 4 - Cormack Trail

Number of Students

					Number of Students			
School #: 092	Grandy's River Collegiate, Burnt Islands		[N=27]		[N=408]	1]	N=6,028]	
SCHOOL IS A PLACE WHERE.			SCHOOL			E	ROVINCE	
CTUDENT CATICEACTION		Malac	Females		DISTRICT			Total
STUDENT SATISFACTION (1) I like to be		25.0	50.0	<u>Total</u> 34.6	58.9	Males 40.1	Females 64.0	Total
(2) I get enjoyment		43.8	70.0	53.8	56.9 55.4	49.1 44.8	64.0 54.6	56.6 49.8
(3) I feel great		56.3	70.0	61.5	49.2	42.6	53.5	
(4) I really like to go		35.3		37.0	36.9		43.4	48.3
(5) learning is a lot of fun		29.4	40.0 50.0	37.0	50.4	33.3 41.2	50.9	38.5 46.1
(6) I feel happy		70.6	80.0	37.0 74.1	50.4 71.8	41.2 64.7	76.0	70.4
(7) I feel proud to be a student		50.0	70.0	57.7	69.3	57.3	74.5	66.1
STUDENT DISSATISFACTION								
(1) I feel restless		47.1	50.0	48.1	47.0	52.6	44.9	48.7
(2) there is nothing exciting to d	0	81.3	30.0	61.5	46.0	52.4	41.2	46.7
(3) I feel bored		50.0	60.0	53.8	61.0	65.3	55.8	60.4
(4) I feel sad		23.5	22.2	23.1	16.8	16.5	14.1	15.3
(5) I feel lonely		23.5	20.0	22.2	15.0	14.7	13.3	14.1
(6) I get upset		23.5	20.0	22.2	22.1	27.7	22.7	25.2
(7) You are bossed around too i	much	43.8	20.0	34.6	30.4	31.5	23.3	27.4
OPPORTUNITY TO LEARN		52.9	70.0	59.3	76.6	70.0	70 F	74.0
(1) I am happy with how well I d(2) I know the sorts of things I d		52.9 81.3	70.0 90.0		76.6 88.3	70.0 85.2	78.5	74.3 87.4
. ,				84.6 76.9			89.7	
(3) I know how to cope with the		81.3	70.0		81.5	74.3	79.3	76.9
(4) I get satisfaction from the wo	JIK I do	62.5	80.0	69.2	71.1	60.9	74.5	67.8
(5) I feel good about my work		70.6	70.0	70.4	74.5	66.0	79.4	72.7
(6) I can handle my school work		50.0	100.0	69.2	82.4	75.5	80.5	78.0
(7) the work I do is important to	me	82.4	80.0	81.5	75.8	61.8	79.6	70.7
EXTENT TO WHICH SCHOOL I (1) I like to learn new things	S USEFUL	88.2	100.0	92.3	88.6	84.3	91.2	87.8
(2) I find my work interesting		37.5	70.0	50.0	53.0	42.9	56.3	49.7
(3) I like all my subjects		25.0	40.0	30.8	41.0	35.6	48.0	41.8
(4) I am genuinely interested in	my work	50.0	100.0	68.0	56.1	48.4	62.4	55.5
(5) I learn the things I need to ki		70.6	80.0	74.1	75.5	68.5	75.0	71.9
` '	r on our own time to discuss what we learned in class	17.6	20.0	18.5	16.5	13.2	19.1	16.2
EXTENT TO WHICH STUDENT	IDENTIFIES WITH THE SCHOOL							
(1) I learn to get along with othe	r people	81.3	100.0	88.5	88.5	84.5	89.9	87.2
(2) I can get along with most of	the students even though they may not be my friends	75.0	100.0	84.6	89.8	87.4	94.1	90.7
(3) I have lots of friends		88.2	100.0	92.6	91.8	87.9	92.3	90.1
(4) having different kinds of stud	dents in my class helps me get along with everyone	81.3	100.0	88.0	80.9	71.8	82.7	77.3
(5) you have to get along even v	with students you don't like	37.5	88.9	56.0	51.3	48.8	57.4	53.3
(6) I sometimes wish I were diffe	erent than I am	43.8	30.0	38.5	37.3	33.9	39.5	36.8
	HEIR OWN STATUS WITHIN THE SCHOOL							
(1) I know that people think a lot	t of the	31.3	60.0	42.3	68.8	63.2	69.0	66.1
(2) people come to me for help		25.0	40.0	30.8	56.7	42.3	65.2	54.0
(3) I feel important	an da	41.2	70.0	51.9	64.9	60.1	63.4	61.8
(4) people credit me for what I c		47.1	70.0	55.6	71.2	65.3	73.3	69.3
(5) teachers ask me to help out(6) people think I can do a lot of		37.5 64.7	33.3 70.0	36.0 66.7	49.5 72.3	44.9 69.2	52.0 69.4	48.5 69.3
STUDENTS' PERCEPTION OF	TEACHERS							
(1) teachers treat me fairly in cla		62.5	100.0	76.9	82.2	75.8	85.9	80.9
(2) teachers listen to what I have		56.3	100.0	73.1	76.7	69.9	79.6	74.8
(3) teachers are usually fair		64.7	70.0	66.7	75.2	71.1	78.5	74.9
(4) teachers give me the marks	I deserve	64.7	100.0	76.9	79.4	73.8	82.8	78.4
(5) teachers help me to do my b		75.0	80.0	76.9	77.3	69.3	78.3	73.9
(6) I like my teachers		52.9	100.0	70.4	79.0	70.9	84.3	77.7
SAFETY AND SECURITY								
(1) I feel safe from personal har	m	88.2	100.0	92.6	80.7	78.8	83.0	80.9
(2) I'm afraid I might be hurt		23.5	0.0	14.8	9.5	9.2	8.4	9.0
(3) Students seem to hurt each		31.3	20.0	26.9	28.4	25.5	24.8	25.2
(4) Students pick on each other	all the time	70.6	60.0	66.7	54.9	43.7	46.1	45.1

Schools with 5 or fewer students will not be displayed.

3/30/2004

Modification Date:

9:45:41AM

Modification Time:

Web Site: http://www.education.gov.nf.ca/sch_rep/2000/index.htm



Grade Twelve, 2000-01

(All values are percent agreeing with statements.)

District 4 - Cormack Trail

Number of Students

			Number of Students			
School #: 463	Pathfinder/Directions Alternative School, Stephenvill		[N. 400]			
COLLOCA DI ACE WILEDE	[N=2] School data with 5 or fewer studen	to withhold f	[N=408]	-	N=6,028]	
SCHOOL IS A PLACE WHERE	School data with 5 of fewer students		or reasons or conii		ROVINCE	
STUDENT SATISFACTION	Males Female	es <u>Total</u>	DISTRICT	<u>Males</u>	<u>Females</u>	<u>Total</u>
(1) I like to be			58.9	49.1	64.0	56.6
(2) I get enjoyment			55.4	44.8	54.6	49.8
(3) I feel great			49.2	42.6	53.5	48.3
(4) I really like to go			36.9	33.3	43.4	38.5
(5) learning is a lot of fun			50.4	41.2	50.9	46.1
(6) I feel happy(7) I feel proud to be a student			71.8 69.3	64.7 57.3	76.0 74.5	70.4 66.1
STUDENT DISSATISFACTION						
(1) I feel restless			47.0	52.6	44.9	48.7
(2) there is nothing exciting to do			46.0	52.4	41.2	46.7
(3) I feel bored			61.0	65.3	55.8	60.4
(4) I feel sad			16.8	16.5	14.1	15.3
(5) I feel lonely			15.0	14.7	13.3	14.1
(6) I get upset			22.1	27.7	22.7	25.2
(7) You are bossed around too much			30.4	31.5	23.3	27.4
OPPORTUNITY TO LEARN			70.0	70.0	70.5	74.0
(1) I am happy with how well I do (2) I know the sorts of things I do well			76.6 88.3	70.0 85.2	78.5 89.7	74.3 87.4
(3) I know how to cope with the work			81.5	74.3	79.3	76.9
(4) I get satisfaction from the work I do			71.1	60.9	74.5	67.8
(5) I feel good about my work			74.5		79.4	72.7
(6) I can handle my school work			82.4	66.0	79.4 80.5	78.0
(7) the work I do is important to me			75.8	75.5 61.8	79.6	70.7
(7) the work i do to important to me			75.0	01.0	79.0	70.7
(1) I like to learn new things	-		88.6	84.3	91.2	87.8
(2) I find my work interesting			53.0	42.9	56.3	49.7
(3) I like all my subjects			41.0	35.6	48.0	41.8
(4) I am genuinely interested in my work			56.1	48.4	62.4	55.5
(5) I learn the things I need to know			75.5	68.5	75.0	71.9
(6) my friends and I get together on our ov	vn time to discuss what we learned in class		16.5	13.2	19.1	16.2
EXTENT TO WHICH STUDENT IDENTIFIE	ES WITH THE SCHOOL					
(1) I learn to get along with other people			88.5	84.5	89.9	87.2
· · · · · · · · · · · · · · · · · · ·	its even though they may not be my friends		89.8	87.4	94.1	90.7
(3) I have lots of friends			91.8	87.9	92.3	90.1
(4) having different kinds of students in my			80.9	71.8	82.7	77.3
(5) you have to get along even with studer			51.3	48.8	57.4	53.3
(6) I sometimes wish I were different than	Iam		37.3	33.9	39.5	36.8
STUDENT' PERCEPTION OF THEIR OWN	N STATUS WITHIN THE SCHOOL		22.2	co =	66.5	
(1) I know that people think a lot of me			68.8	63.2	69.0	66.1
(2) people come to me for help (3) I feel important			56.7	42.3 60.1	65.2 63.4	54.0 61.8
(4) people credit me for what I can do			64.9 71.2	65.3	73.3	69.3
(5) teachers ask me to help out			49.5	44.9	73.3 52.0	48.5
(6) people think I can do a lot of things			72.3	69.2	69.4	69.3
STUDENTS' PERCEPTION OF TEACHER	s					
(1) teachers treat me fairly in class	· -		82.2	75.8	85.9	80.9
(2) teachers listen to what I have to say			76.7	69.9	79.6	74.8
(3) teachers are usually fair			75.2	71.1	78.5	74.9
(4) teachers give me the marks I deserve			79.4	73.8	82.8	78.4
(5) teachers help me to do my best			77.3	69.3	78.3	73.9
(6) I like my teachers			79.0	70.9	84.3	77.7
SAFETY AND SECURITY						
(1) I feel safe from personal harm			80.7	78.8	83.0	80.9
(2) I'm afraid I might be hurt			9.5	9.2	8.4	9.0
(3) Students seem to hurt each other a lot(4) Students pick on each other all the time			28.4	25.5	24.8	25.2
(+) Students pick on each other all the time	5		54.9	43.7	46.1	45.1

Schools with 5 or fewer students will not be displayed.

47



W

Grade Twelve, 2000-01

(All values are percent agreeing with statements.)

District 4 - Cormack Trail

Number of Students

Cab a a l #1 440	Discondith, Control High Bissondith,				Number of Students			
School #: 110	Piccadilly Central High, Piccadilly		[N=54]		[N=408]	1]	N=6,028]	
SCHOOL IS A PLACE WHERE			SCHOOL			Р	ROVINCE	
STUDENT SATISFACTION		<u>Males</u>	<u>Females</u>	<u>Total</u>	DISTRICT	<u>Males</u>	<u>Females</u>	<u>Total</u>
(1) I like to be		55.2	33.3	45.3	58.9	49.1	64.0	56.6
(2) I get enjoyment		58.6	45.8	52.8	55.4	44.8	54.6	49.8
(3) I feel great		46.7	25.0	37.0	49.2	42.6	53.5	48.3
(4) I really like to go		43.3	20.8	33.3	36.9	33.3	43.4	38.5
(5) learning is a lot of fun		66.7	45.8	57.4	50.4	41.2	50.9	46.1
(6) I feel happy		66.7	58.3	63.0	71.8	64.7	76.0	70.4
(7) I feel proud to be a student		56.7	62.5	59.3	69.3	57.3	74.5	66.1
STUDENT DISSATISFACTION (1) I feel restless		46.7	50.0	48.1	47.0	52.6	44.9	48.7
(2) there is nothing exciting to do		55.2	50.0	52.8	46.0	52.4	41.2	46.7
(3) I feel bored		76.7	66.7	72.2	61.0	65.3	55.8	60.4
(4) I feel sad		13.3	26.1	18.9	16.8	16.5	14.1	15.3
(5) I feel lonely		16.7	26.1	20.8	15.0	14.7	13.3	14.1
(6) I get upset		37.9	13.0	26.9	22.1	27.7	22.7	25.2
(7) You are bossed around too much		43.3	33.3	38.9	30.4	31.5	23.3	27.4
OPPORTUNITY TO LEARN								
(1) I am happy with how well I do		73.3	83.3	77.8	76.6	70.0	78.5	74.3
(2) I know the sorts of things I do well		86.7	87.0	86.8	88.3	85.2	89.7	87.4
(3) I know how to cope with the work		62.1	83.3	71.7	81.5	74.3	79.3	76.9
(4) I get satisfaction from the work I do		66.7	75.0	70.4	71.1	60.9	74.5	67.8
(5) I feel good about my work		73.3	79.2	75.9	74.5	66.0	79.4	72.7
(6) I can handle my school work		83.3	79.2	81.5	82.4	75.5	80.5	78.0
(7) the work I do is important to me		66.7	87.5	75.9	75.8	61.8	79.6	70.7
EXTENT TO WHICH SCHOOL IS USEF (1) I like to learn new things	UL	86.7	79.2	83.3	88.6	84.3	91.2	87.8
(2) I find my work interesting		40.0	45.8	63.3 42.6	53.0	42.9	56.3	49.7
(3) I like all my subjects		44.8	45.8 45.8	45.3	41.0	35.6	48.0	49.7
(4) I am genuinely interested in my worl	k	43.3	43.5	43.4	56.1	48.4	62.4	55.5
(5) I learn the things I need to know		63.3	79.2	70.4	75.5	68.5	75.0	71.9
	own time to discuss what we learned in class	10.0	16.7	13.0	16.5	13.2	19.1	16.2
EXTENT TO WHICH STUDENT IDENTI								
(1) I learn to get along with other people		86.2	83.3	84.9	88.5	84.5	89.9	87.2
· · · · · · · · · · · · · · · · · · ·	lents even though they may not be my friends	93.3	87.5	90.7	89.8	87.4	94.1	90.7
(3) I have lots of friends	and also below and sold also with a common	96.6	83.3	90.6	91.8	87.9	92.3	90.1
	my class helps me get along with everyone	83.3	66.7	75.9	80.9	71.8	82.7	77.3
(5) you have to get along even with stud(6) I sometimes wish I were different that		53.3 33.3	37.5 45.8	46.3 38.9	51.3 37.3	48.8	57.4 39.5	53.3 36.8
(b) i sometimes wish i were different the	aii i aiii	33.3	45.6	36.9	37.3	33.9	39.5	30.0
STUDENT' PERCEPTION OF THEIR O	WN STATUS WITHIN THE SCHOOL	00 =	00.0	07.0	00.0	00.0	00.0	00 1
(1) I know that people think a lot of me		66.7	69.6	67.9	68.8	63.2	69.0	66.1
(2) people come to me for help		46.7	54.2	50.0	56.7	42.3	65.2	54.0
(3) I feel important(4) people credit me for what I can do		66.7	41.7	55.6 64.8	64.9 71.2	60.1 65.3	63.4 73.3	61.8 69.3
(5) teachers ask me to help out		60.0 36.7	70.8 41.7	38.9	49.5	44.9	73.3 52.0	48.5
(6) people think I can do a lot of things		82.8	62.5	73.6	72.3	69.2	69.4	69.3
STUDENTS' PERCEPTION OF TEACH	ERS							
(1) teachers treat me fairly in class		73.3	75.0	74.1	82.2	75.8	85.9	80.9
(2) teachers listen to what I have to say		60.0	58.3	59.3	76.7	69.9	79.6	74.8
(3) teachers are usually fair		63.3	58.3	61.1	75.2	71.1	78.5	74.9
(4) teachers give me the marks I deserve	/e	70.0	70.8	70.4	79.4	73.8	82.8	78.4
(5) teachers help me to do my best		69.0	79.2	73.6	77.3	69.3	78.3	73.9
(6) I like my teachers		63.3	75.0	68.5	79.0	70.9	84.3	77.7
SAFETY AND SECURITY		07.0	75.	74.0	22.7	70.0	60.6	00.0
(1) I feel safe from personal harm		67.9	75.0	71.2	80.7	78.8	83.0	80.9
(2) I'm afraid I might be hurt(3) Students seem to hurt each other a	lot	10.3	0.0	5.8	9.5	9.2	8.4	9.0
(4) Students seem to null each other all the t		20.0 56.7	16.7 66.7	18.5 61.1	28.4 54.9	25.5 43.7	24.8 46.1	25.2 45.1
(1) Studente piek on each other all the t		30.7	00.7	01.1	J 4 .3	40.1	4 0. I	43.1

Schools with 5 or fewer students will not be displayed.

. . .

48



Grade Twelve, 2000-01

(All values are percent agreeing with statements.)

District 4 - Cormack Trail

				Number of Students			
School #: 113	St. Boniface All Grade, Ramea	[N=14]		[N=408]	[]	N=6,028]	
SCHOOL IS A PLACE WHERE	School data with 5	or fewer students SCHOOL		or reasons of confi		ROVINCE	
STUDENT SATISFACTION		Males Females	<u>Total</u>	DISTRICT	Males	Females	Total
(1) I like to be		70.0	57.1	58.9	49.1	64.0	56.6
(2) I get enjoyment		80.0	64.3	55.4	44.8	54.6	49.8
(3) I feel great		40.0	35.7	49.2	42.6	53.5	48.3
(4) I really like to go		50.0	42.9	36.9	33.3	43.4	38.5
(5) learning is a lot of fun		33.3	30.8	50.4	41.2	50.9	46.1
(6) I feel happy		70.0	50.0	71.8	64.7	76.0	70.4
(7) I feel proud to be a student		80.0	64.3	69.3	57.3	74.5	66.1
STUDENT DISSATISFACTION		00.0	40.0	47.0	50.0	44.0	40.7
(1) I feel restless		22.2	46.2	47.0	52.6	44.9	48.7
(2) I feel board		40.0	57.1	46.0	52.4	41.2	46.7
(3) I feel bored (4) I feel sad		60.0 10.0	71.4 14.3	61.0 16.8	65.3 16.5	55.8 14.1	60.4 15.3
(5) I feel lonely		20.0	28.6	15.0	14.7	13.3	14.1
(6) I get upset		50.0	53.8	22.1	27.7	22.7	25.2
(7) You are bossed around too much	1	40.0	42.9	30.4	31.5	23.3	27.4
,		40.0	72.0	50.4	01.0	20.0	27.4
OPPORTUNITY TO LEARN (1) I am happy with how well I do		70.0	64.3	76.6	70.0	78.5	74.3
(2) I know the sorts of things I do well	II	100.0	100.0	88.3	85.2	89.7	87.4
(3) I know how to cope with the work		80.0	71.4	81.5	74.3	79.3	76.9
(4) I get satisfaction from the work I of	do	88.9	69.2	71.1	60.9	74.5	67.8
(5) I feel good about my work		70.0	71.4	74.5	66.0	79.4	72.7
(6) I can handle my school work		80.0	78.6	82.4	75.5	80.5	78.0
(7) the work I do is important to me		100.0	85.7	75.8	61.8	79.6	70.7
EXTENT TO WHICH SCHOOL IS US	EFUL						
(1) I like to learn new things		100.0	100.0	88.6	84.3	91.2	87.8
(2) I find my work interesting		66.7	46.2	53.0	42.9	56.3	49.7
(3) I like all my subjects	and a	50.0	35.7	41.0	35.6	48.0	41.8
(4) I am genuinely interested in my w	OTK	90.0	64.3	56.1	48.4	62.4	55.5
(5) I learn the things I need to know(6) my friends and I get together on one	our own time to discuss what we learned in class	80.0 20.0	71.4 15.4	75.5 16.5	68.5 13.2	75.0 19.1	71.9 16.2
		2010		. 6.6			
(1) I learn to get along with other peo		100.0	100.0	88.5	84.5	89.9	87.2
· · · · · · · · · · · · · · · · · · ·	tudents even though they may not be my friends	100.0	100.0	89.8	87.4	94.1	90.7
(3) I have lots of friends	tadents even though they may not be my mends	80.0	85.7	91.8	87.4 87.9	92.3	90.1
* *	in my class helps me get along with everyone	90.0	71.4	80.9	71.8	82.7	77.3
(5) you have to get along even with s		80.0	71.4	51.3	48.8	57.4	53.3
(6) I sometimes wish I were different		70.0	64.3	37.3	33.9	39.5	36.8
STUDENT' PERCEPTION OF THEIR	OWN STATUS WITHIN THE SCHOOL						
(1) I know that people think a lot of m		60.0	57.1	68.8	63.2	69.0	66.1
(2) people come to me for help		50.0	42.9	56.7	42.3	65.2	54.0
(3) I feel important		77.8	61.5	64.9	60.1	63.4	61.8
(4) people credit me for what I can do	0	80.0	64.3	71.2	65.3	73.3	69.3
(5) teachers ask me to help out		60.0	53.8	49.5	44.9	52.0	48.5
(6) people think I can do a lot of thing	gs	70.0	64.3	72.3	69.2	69.4	69.3
STUDENTS' PERCEPTION OF TEAC	CHERS						
(1) teachers treat me fairly in class		90.0	78.6	82.2	75.8	85.9	80.9
(2) teachers listen to what I have to s	say	90.0	71.4	76.7	69.9	79.6	74.8
(3) teachers are usually fair		70.0	64.3	75.2	71.1	78.5	74.9
(4) teachers give me the marks I des	erve	90.0	84.6	79.4	73.8	82.8	78.4
(5) Like my tapphara		80.0	71.4	77.3	69.3	78.3	73.9
(6) I like my teachers		80.0	71.4	79.0	70.9	84.3	77.7
SAFETY AND SECURITY (1) I feel safe from personal harm		80.0	85.7	80.7	78.8	83.0	80.9
(2) I'm afraid I might be hurt		10.0	7.1	9.5	9.2	8.4	9.0
(3) Students seem to hurt each other	r a lot	0.0	0.0	28.4	25.5	24.8	25.2
(4) Students pick on each other all th		30.0	28.6	54.9	43.7	46.1	45.1
, , , , , , , , , , , , , , , , , , , ,		22.0					

Schools with 5 or fewer students will not be displayed.

3/30/2004

Modification Date:

9:45:41AM

Modification Time:

Web Site: http://www.education.gov.nf.ca/sch_rep/2000/index.htm



Grade Twelve, 2000-01

(All values are percent agreeing with statements.)

District 4 - Cormack Trail

Number of Students

					Number of Students			
School #: 099	St. James Regional High School, Channe	l-Port aux E	3 [N=62]		[N=408]	11	N=6,028]	
SCHOOL IS A PLACE WHERE			<u>[14-02]</u>		[14-100]	ľ	1-0,020]	
			SCHOOL			Р	ROVINCE	
STUDENT SATISFACTION		<u>Males</u>	<u>Females</u>	<u>Total</u>	DISTRICT	<u>Males</u>	<u>Females</u>	<u>Total</u>
(1) I like to be		67.9	87.1	78.0	58.9	49.1	64.0	56.6
(2) I get enjoyment		53.6	58.1	55.9	55.4	44.8	54.6	49.8
(3) I feel great		42.9	55.2	49.1	49.2	42.6	53.5	48.3
(4) I really like to go		33.3	38.7	36.2	36.9	33.3	43.4	38.5
(5) learning is a lot of fun		48.1	54.8	51.7	50.4	41.2	50.9	46.1
(6) I feel happy		70.4	86.7	78.9	71.8	64.7	76.0	70.4
(7) I feel proud to be a student		73.1	96.8	86.0	69.3	57.3	74.5	66.1
STUDENT DISSATISFACTION								
(1) I feel restless		41.4	41.9	41.7	47.0	52.6	44.9	48.7
(2) there is nothing exciting to do		48.3	40.6	44.3	46.0	52.4	41.2	46.7
(3) I feel bored		71.4	50.0	60.3	61.0	65.3	55.8	60.4
(4) I feel sad		7.1	6.1	6.6	16.8	16.5	14.1	15.3
(5) I feel lonely		10.7 14.3	3.2 19.4	6.8 16.9	15.0 22.1	14.7 27.7	13.3 22.7	14.1 25.2
(6) I get upset(7) You are bossed around too much		21.4	25.8	23.7	30.4	31.5	23.3	27.4
(7) Tou are bossed around too much		21.4	25.6	23.7	30.4	31.3	23.3	21.4
OPPORTUNITY TO LEARN (1) I am happy with how well I do		82.8	90.3	86.7	76.6	70.0	78.5	74.3
(2) I know the sorts of things I do well		93.1	100.0	96.7	88.3	70.0 85.2	89.7	87.4
(3) I know how to cope with the work		81.5	84.4	83.1	81.5	74.3	79.3	76.9
(4) I get satisfaction from the work I do		82.1	75.8	78.7	71.1	60.9	74.5	67.8
(5) I feel good about my work		89.3	83.9	86.4	74.5	66.0	79.4	72.7
(6) I can handle my school work		89.3	100.0	95.0	82.4	75.5	79.4 80.5	78.0
(7) the work I do is important to me		71.4	90.3	95.0 81.4	75.8	61.8	79.6	70.7
(7) the work I do is important to me		71.4	90.3	01.4	75.0	01.0	7 9.0	10.1
EXTENT TO WHICH SCHOOL IS USEFUL	L	06.4	02.0	05.1	00.6	04.2	04.0	07.0
(1) I like to learn new things(2) I find my work interesting		96.4	93.9	95.1 66.7	88.6	84.3 42.9	91.2 56.3	87.8 49.7
(3) I like all my subjects		64.3	68.8 59.4	57.4	53.0 41.0		48.0	49.7 41.8
(4) I am genuinely interested in my work		55.2 72.4	59.4 68.8	70.5	41.0 56.1	35.6 48.4	46.0 62.4	41.6 55.5
(5) I learn the things I need to know		82.1	87.1	70.5 84.7	75.5	68.5	75.0	71.9
	wn time to discuss what we learned in class	17.2	21.2	19.4	16.5	13.2	19.1	16.2
(o,,oao aa : got togotilo: o oa. o	10 1000000	17.2	21.2	10.4	10.0	10.2	13.1	10.2
EXTENT TO WHICH STUDENT IDENTIFIE	ES WITH THE SCHOOL	06.6	06.0	06.7	00 5	04.5	90.0	07.0
(1) I learn to get along with other people	nts even though they may not be my friends	96.6	96.9	96.7	88.5	84.5	89.9	87.2
(3) I have lots of friends	its even though they may not be my menus	93.1	96.9	95.1	89.8	87.4	94.1 92.3	90.7 90.1
(4) having different kinds of students in m	y class helps me get along with everyone	100.0	93.3	96.6	91.8	87.9		
(5) you have to get along even with stude		89.7 44.8	90.3 56.3	90.0 50.8	80.9 51.3	71.8 48.8	82.7 57.4	77.3 53.3
(6) I sometimes wish I were different than		28.6	40.6	35.0	37.3	33.9	39.5	36.8
(b) i sometimes wish i were different than	Tan	20.0	40.0	33.0	37.3	33.9	39.3	30.0
STUDENT' PERCEPTION OF THEIR OW	N STATUS WITHIN THE SCHOOL							
(1) I know that people think a lot of me		70.4	86.2	78.6	68.8	63.2	69.0	66.1
(2) people come to me for help		46.2	79.3	63.6	56.7	42.3	65.2	54.0
(3) I feel important		51.9	67.7	60.3	64.9	60.1	63.4	61.8
(4) people credit me for what I can do		74.1	83.3	78.9	71.2	65.3	73.3	69.3
(5) teachers ask me to help out		58.6	54.8	56.7	49.5	44.9	52.0	48.5
(6) people think I can do a lot of things		75.0	78.6	76.8	72.3	69.2	69.4	69.3
STUDENTS' PERCEPTION OF TEACHER	RS		c= -	04.0	22.2		65 5	co =
(1) teachers treat me fairly in class		86.2	97.0	91.9	82.2	75.8	85.9	80.9
(2) teachers listen to what I have to say		86.2	93.9	90.3	76.7	69.9	79.6	74.8
(3) teachers are usually fair		69.0	87.9	79.0	75.2 70.4	71.1	78.5	74.9
(4) teachers give me the marks I deserve		89.7	87.9	88.7	79.4	73.8	82.8	78.4
(5) teachers help me to do my best		84.6	90.6	87.9 05.1	77.3	69.3	78.3	73.9
(6) I like my teachers		93.1	96.9	95.1	79.0	70.9	84.3	77.7
SAFETY AND SECURITY			05.5		ac -		0.5	05.5
(1) I feel safe from personal harm		89.3	90.6	90.0	80.7	78.8	83.0	80.9
(2) I'm afraid I might be hurt		3.4	12.1	8.1	9.5	9.2	8.4	9.0
(3) Students seem to hurt each other a lot		10.3	20.0	15.3	28.4	25.5	24.8	25.2
(4) Students pick on each other all the time	ie	55.2	46.9	50.8	54.9	43.7	46.1	45.1

Schools with 5 or fewer students will not be displayed.

Modification Time:

3/30/2004 Modification Date: 9:45:41AM Web Site: http://www.education.gov.nf.ca/sch_rep/2000/index.htm



(All values are percent agreeing with statements.)

District 4 - Cormack Trail

Number of Students

51

0 1 440					Number of Students			
School #: 116	St. Joseph's High, St. George's		[N=14]		[N=408]	1]	N=6,028]	
SCHOOL IS A PLACE WHERE			SCHOOL			P	ROVINCE	
STUDENT SATISFACTION		Males	Females	<u>Total</u>	DISTRICT	Males	Females	Total
(1) I like to be		75.0	66.7	71.4	58.9	49.1	64.0	56.6
(2) I get enjoyment		75.0	50.0	64.3	55.4	44.8	54.6	49.8
(3) I feel great		62.5	66.7	64.3	49.2	42.6	53.5	48.3
(4) I really like to go		50.0	33.3	42.9	36.9	33.3	43.4	38.5
(5) learning is a lot of fun		37.5	33.3	35.7	50.4	41.2	50.9	46.1
(6) I feel happy		75.0	83.3	78.6	71.8	64.7	76.0	70.4
(7) I feel proud to be a student		75.0	100.0	85.7	69.3	57.3	74.5	66.1
STUDENT DISSATISFACTION		25.0	40.7	04.4	47.0	50.0	44.0	40.7
(1) I feel restless		25.0	16.7	21.4 46.2	47.0 46.0	52.6 52.4	44.9 41.2	48.7 46.7
(2) there is nothing exciting to do(3) I feel bored		50.0 87.5	40.0 33.3	46.2 64.3	61.0	65.3	55.8	46.7 60.4
(4) I feel sad		12.5	0.0	7.7	16.8	16.5	14.1	15.3
(5) I feel lonely		12.5	40.0	23.1	15.0	14.7	13.3	14.1
(6) I get upset		25.0	0.0	14.3	22.1	27.7	22.7	25.2
(7) You are bossed around too much		50.0	0.0	33.3	30.4	31.5	23.3	27.4
		-						
OPPORTUNITY TO LEARN (1) I am happy with how well I do		75.0	100.0	85.7	76.6	70.0	78.5	74.3
(2) I know the sorts of things I do well		87.5	66.7	78.6	88.3	85.2	89.7	87.4
(3) I know how to cope with the work		75.0	100.0	85.7	81.5	74.3	79.3	76.9
(4) I get satisfaction from the work I do		62.5	83.3	71.4	71.1	60.9	74.5	67.8
(5) I feel good about my work		62.5	83.3	71.4	74.5	66.0	79.4	72.7
(6) I can handle my school work		62.5	100.0	78.6	82.4	75.5	80.5	78.0
(7) the work I do is important to me		62.5	66.7	64.3	75.8	61.8	79.6	70.7
EXTENT TO WHICH SCHOOL IS USER	-UL							
(1) I like to learn new things		87.5	100.0	92.9	88.6	84.3	91.2	87.8
(2) I find my work interesting		62.5	66.7	64.3	53.0	42.9	56.3	49.7
(3) I like all my subjects		25.0	40.0	30.8	41.0	35.6	48.0	41.8
(4) I am genuinely interested in my wor	k	50.0	83.3	64.3	56.1	48.4	62.4	55.5
(5) I learn the things I need to know		57.1	100.0	75.0	75.5	68.5	75.0	71.9
(6) my friends and I get together on our	own time to discuss what we learned in class	12.5	20.0	15.4	16.5	13.2	19.1	16.2
(1) I learn to get along with other people		87.5	100.0	92.9	88.5	84.5	89.9	87.2
	dents even though they may not be my friends	87.5	100.0	92.9	89.8	87.4	94.1	90.7
(3) I have lots of friends	dents even though they may not be my mends	87.5	100.0	92.9	91.8	87.9	92.3	90.1
. ,	my class helps me get along with everyone	75.0	100.0	85.7	80.9	71.8	82.7	77.3
(5) you have to get along even with stu		37.5	0.0	21.4	51.3	48.8	57.4	53.3
(6) I sometimes wish I were different th	•	50.0	50.0	50.0	37.3	33.9	39.5	36.8
STUDENT' PERCEPTION OF THEIR O	WN STATUS WITHIN THE SCHOOL							
(1) I know that people think a lot of me	OTATOO WITHIN THE GOHOUL	87.5	83.3	85.7	68.8	63.2	69.0	66.1
(2) people come to me for help		75.0	83.3	78.6	56.7	42.3	65.2	54.0
(3) I feel important		75.0	100.0	85.7	64.9	60.1	63.4	61.8
(4) people credit me for what I can do		50.0	100.0	71.4	71.2	65.3	73.3	69.3
(5) teachers ask me to help out		37.5	60.0	46.2	49.5	44.9	52.0	48.5
(6) people think I can do a lot of things		87.5	50.0	71.4	72.3	69.2	69.4	69.3
STUDENTS' PERCEPTION OF TEACH	ERS							
(1) teachers treat me fairly in class		50.0	100.0	71.4	82.2	75.8	85.9	80.9
(2) teachers listen to what I have to say	1	62.5	66.7	64.3	76.7	69.9	79.6	74.8
(3) teachers are usually fair		37.5	66.7	50.0	75.2	71.1	78.5	74.9
(4) teachers give me the marks I deser	ve	50.0	66.7	57.1	79.4	73.8	82.8	78.4
(5) Like my tapphara		50.0	100.0	71.4	77.3	69.3	78.3	73.9
(6) I like my teachers		25.0	83.3	50.0	79.0	70.9	84.3	77.7
SAFETY AND SECURITY (1) I feel safe from personal harm		87.5	100.0	92.9	80.7	78.8	83.0	80.9
(2) I'm afraid I might be hurt		12.5	0.0	7.7	9.5	9.2	8.4	9.0
(3) Students seem to hurt each other a	lot	12.5	33.3	21.4	28.4	25.5	24.8	25.2
(4) Students pick on each other all the		25.0	66.7	42.9	54.9	43.7	46.1	45.1
, , , , , , , , , , , , , , , , , , , ,		_0.0	JJ.,		J			

Schools with 5 or fewer students will not be displayed.

Modification Time: 3/30/2004 Modification Date: 9:45:41AM Web Site: http://www.education.gov.nf.ca/sch_rep/2000/index.htm



W

Grade Twelve, 2000-01

(All values are percent agreeing with statements.)

District 4 - Cormack Trail

Number of Students

					Number of Students			
School #: 119	Stephenville High, Stephenville		[N=143]		[N=408]	1]	N=6,028]	
SCHOOL IS A PLACE WHERE			SCHOOL			P	ROVINCE	
STUDENT SATISFACTION		Males	Females	<u>Total</u>	DISTRICT	Males	Females	Total
(1) I like to be		72.3	58.1	64.3	58.9	49.1	64.0	56.6
(2) I get enjoyment		67.7	54.8	59.9	55.4	44.8	54.6	49.8
(3) I feel great		58.5	50.0	54.0	49.2	42.6	53.5	48.3
(4) I really like to go		46.0	34.7	39.4	36.9	33.3	43.4	38.5
(5) learning is a lot of fun		56.5	59.7	57.8	50.4	41.2	50.9	46.1
(6) I feel happy		76.7	74.3	75.4	71.8	64.7	76.0	70.4
(7) I feel proud to be a student		68.3	70.4	68.9	69.3	57.3	74.5	66.1
STUDENT DISSATISFACTION								
(1) I feel restless		51.6	43.1	47.8	47.0	52.6	44.9	48.7
(2) there is nothing exciting to d	lo	52.3	35.1	43.3	46.0	52.4	41.2	46.7
(3) I feel bored		60.6	57.5	58.9	61.0	65.3	55.8	60.4
(4) I feel sad		17.7	19.2	19.1	16.8	16.5	14.1	15.3
(5) I feel lonely		12.9	9.6	11.8	15.0	14.7	13.3	14.1
(6) I get upset		20.0	19.2	20.7	22.1	27.7	22.7	25.2
(7) You are bossed around too	much	34.4	24.7	29.5	30.4	31.5	23.3	27.4
OPPORTUNITY TO LEARN (1) I am happy with how well I d	in a	73.1	79.2	75.7	76.6	70.0	78.5	74.3
(2) I know the sorts of things I d		89.6	84.7	87.2	88.3	85.2	89.7	87.4
(3) I know how to cope with the		80.3	83.8	82.3	81.5	74.3	79.3	76.9
(4) I get satisfaction from the wo		71.6	73.0	71.8	71.1	60.9	74.5	67.8
· · · =	one i do							
(5) I feel good about my work		77.6	75.7	76.6	74.5	66.0	79.4	72.7
(6) I can handle my school work(7) the work I do is important to		81.3	86.5	84.2	82.4	75.5	80.5	78.0
(7) the work r do is important to	iiie	75.8	72.2	73.3	75.8	61.8	79.6	70.7
EXTENT TO WHICH SCHOOL I (1) I like to learn new things	IS USEFUL	89.6	91.9	90.8	88.6	84.3	91.2	87.8
(2) I find my work interesting		56.1	47.9	51.8	53.0	42.9	56.3	49.7
(3) I like all my subjects		43.1	40.5	41.4	41.0	35.6	48.0	41.8
(4) I am genuinely interested in	my work	59.1	51.4	54.6	56.1	48.4	62.4	55.5
(5) I learn the things I need to k	· ·	80.6	71.2	75.4	75.5	68.5	75.0	71.9
. ,	er on our own time to discuss what we learned in class	9.2	24.7	17.3	16.5	13.2	19.1	16.2
	IDENTIFIES WITH THE SCHOOL							
(1) I learn to get along with other		89.4	88.9	88.5	88.5	84.5	89.9	87.2
(2) I can get along with most of	the students even though they may not be my friends	94.0	87.8	90.2	89.8	87.4	94.1	90.7
(3) I have lots of friends		87.9	94.6	90.8	91.8	87.9	92.3	90.1
(4) having different kinds of stud	dents in my class helps me get along with everyone	78.3	83.3	80.5	80.9	71.8	82.7	77.3
(5) you have to get along even	with students you don't like	53.8	57.1	54.7	51.3	48.8	57.4	53.3
(6) I sometimes wish I were diffe	erent than I am	45.5	30.6	37.9	37.3	33.9	39.5	36.8
	HEIR OWN STATUS WITHIN THE SCHOOL	07.7	07.0	07.0	00.0	00.0	00.0	00.4
(1) I know that people think a lo	of the	67.7	67.6	67.2	68.8	63.2	69.0	66.1
(2) people come to me for help		55.4	64.4	59.3	56.7	42.3	65.2	54.0
(3) I feel important		64.6	71.4	67.6	64.9	60.1	63.4	61.8
(4) people credit me for what I o		70.3	76.7	73.2	71.2	65.3	73.3	69.3
(5) teachers ask me to help out(6) people think I can do a lot of		48.4 76.6	56.2 75.0	52.2 75.7	49.5 72.3	44.9 69.2	52.0 69.4	48.5 69.3
STUDENTS' PERCEPTION OF	TEACHERS							
(1) teachers treat me fairly in cla		82.1	86.3	84.4	82.2	75.8	85.9	80.9
(2) teachers listen to what I hav		77.3	79.5	78.6	76.7	69.9	79.6	74.8
(3) teachers are usually fair		89.2	76.7	82.7	75.2	71.1	78.5	74.9
(4) teachers give me the marks	I deserve	76.9	83.6	80.6	79.4	73.8	82.8	78.4
(5) teachers help me to do my b		75.0	74.3	74.6	77.3	69.3	78.3	73.9
(6) I like my teachers		83.3	86.3	85.0	79.0	70.9	84.3	77.7
SAFETY AND SECURITY								
(1) I feel safe from personal har	m	75.4	74.0	74.6	80.7	78.8	83.0	80.9
(2) I'm afraid I might be hurt		4.7	18.9	12.9	9.5	9.2	8.4	9.0
(3) Students seem to hurt each		34.9	56.2	46.7	28.4	25.5	24.8	25.2
(4) Students pick on each other	all the time	60.9	67.1	64.5	54.9	43.7	46.1	45.1

Schools with 5 or fewer students will not be displayed.

52



Grade Twelve, 2000-01

(All values are percent agreeing with statements.)

District 5 - Baie Verte/Central/Connaigre

Number of Students

					Number of Students			
School #: 125	Baie Verte High School, Baie Verte		[N=52]		[N=650]	1]	N=6,028]	
SCHOOL IS A PLACE WHERE			SCHOOL			Р	ROVINCE	
STUDENT SATISFACTION		Males	Females	Total	DISTRICT	Males	Females	Total
(1) I like to be		51.9	62.5	56.9	54.4	49.1	64.0	56.6
(2) I get enjoyment		32.1	52.2	41.2	43.1	44.8	54.6	49.8
(3) I feel great		35.7	50.0	42.3	44.6	42.6	53.5	48.3
(4) I really like to go		21.4	43.5	31.4	34.3	33.3	43.4	38.5
(5) learning is a lot of fun		50.0	52.4	51.0	47.1	41.2	50.9	46.1
(6) I feel happy		71.4	81.0	75.5	69.9	64.7	76.0	70.4
(7) I feel proud to be a student		55.6	77.3	65.3	64.6	57.3	74.5	66.1
STUDENT DISSATISFACTION								
(1) I feel restless		60.7	41.7	51.9	49.0	52.6	44.9	48.7
(2) there is nothing exciting to do		50.0	37.5	44.2	51.3	52.4	41.2	46.7
(3) I feel bored		70.4	41.7	56.9	60.4	65.3	55.8	60.4
(4) I feel sad		11.5	0.0	6.4	15.6	16.5	14.1	15.3
(5) I feel lonely		14.8	9.1	12.2	13.2	14.7	13.3	14.1
(6) I get upset		21.4	21.7	21.6	23.4	27.7	22.7	25.2
(7) You are bossed around too much		33.3	13.0	24.0	28.2	31.5	23.3	27.4
OPPORTUNITY TO LEARN								
(1) I am happy with how well I do		82.1	95.8	88.5	79.5	70.0	78.5	74.3
(2) I know the sorts of things I do well		85.7	95.8	90.4	88.9	85.2	89.7	87.4
(3) I know how to cope with the work		89.3	86.4	88.0	78.6	74.3	79.3	76.9
(4) I get satisfaction from the work I do		67.9	79.2	73.1	70.8	60.9	74.5	67.8
(5) I feel good about my work		71.4	79.2	75.0	73.5	66.0	79.4	72.7
(6) I can handle my school work		78.6	86.4	82.0	81.1	75.5	80.5	78.0
(7) the work I do is important to me		74.1	91.7	82.4	74.6	61.8	79.6	70.7
EXTENT TO WHICH SCHOOL IS USEFU	IL							
(1) I like to learn new things		96.4	95.7	96.1	90.6	84.3	91.2	87.8
(2) I find my work interesting		50.0	65.2	56.9	47.1	42.9	56.3	49.7
(3) I like all my subjects		46.4	50.0	48.1	42.1	35.6	48.0	41.8
(4) I am genuinely interested in my work		64.3	78.3	70.6	55.5	48.4	62.4	55.5
(5) I learn the things I need to know		76.9	82.6	79.6	73.3	68.5	75.0	71.9
(6) my friends and I get together on our o	wn time to discuss what we learned in class	14.8	25.0	19.6	17.4	13.2	19.1	16.2
EXTENT TO WHICH STUDENT IDENTIF	ES WITH THE SCHOOL							
(1) I learn to get along with other people		89.3	83.3	86.5	87.1	84.5	89.9	87.2
(2) I can get along with most of the stude	nts even though they may not be my friends	92.9	91.3	92.2	90.2	87.4	94.1	90.7
(3) I have lots of friends		85.7	91.7	88.5	89.3	87.9	92.3	90.1
(4) having different kinds of students in m	ny class helps me get along with everyone	75.0	79.2	76.9	77.7	71.8	82.7	77.3
(5) you have to get along even with stude	ents you don't like	59.3	69.6	64.0	57.6	48.8	57.4	53.3
(6) I sometimes wish I were different than	n I am	37.0	39.1	38.0	35.4	33.9	39.5	36.8
STUDENT' PERCEPTION OF THEIR OW	N STATUS WITHIN THE SCHOOL							
(1) I know that people think a lot of me		54.2	50.0	52.2	62.6	63.2	69.0	66.1
(2) people come to me for help		59.3	45.8	52.9	53.5	42.3	65.2	54.0
(3) I feel important		50.0	54.2	52.0	57.7	60.1	63.4	61.8
(4) people credit me for what I can do		60.7	69.6	64.7	69.5	65.3	73.3	69.3
(5) teachers ask me to help out		30.8	30.4	30.6	45.2	44.9	52.0	48.5
(6) people think I can do a lot of things		66.7	52.4	60.4	67.0	69.2	69.4	69.3
STUDENTS' PERCEPTION OF TEACHE	RS							
(1) teachers treat me fairly in class		92.9	87.5	90.4	80.4	75.8	85.9	80.9
(2) teachers listen to what I have to say		60.7	79.2	69.2	72.2	69.9	79.6	74.8
(3) teachers are usually fair		78.6	95.8	86.5	75.7	71.1	78.5	74.9
(4) teachers give me the marks I deserve		89.3	100.0	94.2	82.7	73.8	82.8	78.4
(5) teachers help me to do my best		82.1	95.8	88.5	76.6	69.3	78.3	73.9
(6) I like my teachers		78.6	91.3	84.3	79.6	70.9	84.3	77.7
SAFETY AND SECURITY		 -	400 -	00.0	22.2	70 -	00.5	00.5
(1) I feel safe from personal harm		78.6	100.0	88.2	82.6	78.8	83.0	80.9
(2) I'm afraid I might be hurt		11.5	0.0	6.1	8.8	9.2	8.4	9.0
(3) Students seem to hurt each other a lo		15.4	8.7	12.2	20.7	25.5	24.8	25.2
(4) Students pick on each other all the tin	ne e	38.5	34.8	36.7	42.6	43.7	46.1	45.1

Schools with 5 or fewer students will not be displayed.

3/30/2004

Modification Date:

9:45:41AM

Modification Time:

Web Site: http://www.education.gov.nf.ca/sch_rep/2000/index.htm



Grade Twelve, 2000-01

(All values are percent agreeing with statements.)

District 5 - Baie Verte/Central/Connaigre

Number of Students

					Number of Students			
School #: 132	Botwood Collegiate, Botwood		[N=52]		[N=650]	[1	N=6,028]	
SCHOOL IS A PLACE WHERE	. 		SCHOOL			F	PROVINCE	
CTUDENT CATICEACTION		Moloo	Females	Total	DISTRICT		Females	Total
STUDENT SATISFACTION						<u>Males</u>		<u>Total</u>
(1) I like to be		39.1	65.0	51.1	54.4	49.1	64.0	56.6
(2) I get enjoyment		21.7	42.1	32.6	43.1	44.8	54.6	49.8
(3) I feel great		27.3	45.0	37.2	44.6	42.6	53.5	48.3
(4) I really like to go		8.7	35.0	20.5	34.3	33.3	43.4	38.5
(5) learning is a lot of fun		27.3	60.0	44.2	47.1	41.2	50.9	46.1
(6) I feel happy		52.2	55.0	54.5	69.9	64.7	76.0	70.4
(7) I feel proud to be a student		45.5	85.0	62.8	64.6	57.3	74.5	66.1
STUDENT DISSATISFACTION		50.0	500	50.0	40.0	50.0	44.0	40.7
(1) I feel restless	L.	52.2	50.0	50.0	49.0	52.6	44.9	48.7
(2) there is nothing exciting to (10	72.7	55.0	65.1	51.3	52.4	41.2	46.7
(3) I feel bored		73.9	45.0	59.1	60.4	65.3	55.8	60.4
(4) I feel sad		40.9	20.0	32.6	15.6	16.5	14.1	15.3
(5) I feel lonely		9.1	10.5	11.9	13.2	14.7	13.3	14.1
(6) I get upset		39.1	15.0	29.5	23.4	27.7	22.7	25.2
(7) You are bossed around too	much	40.0	20.0	31.7	28.2	31.5	23.3	27.4
OPPORTUNITY TO LEARN								
(1) I am happy with how well I o		65.2	65.0	65.9	79.5	70.0	78.5	74.3
(2) I know the sorts of things I of		91.3	94.7	90.7	88.9	85.2	89.7	87.4
(3) I know how to cope with the		52.2	85.0	68.2	78.6	74.3	79.3	76.9
(4) I get satisfaction from the w	ork I do	50.0	75.0	60.5	70.8	60.9	74.5	67.8
(5) I feel good about my work		52.2	60.0	56.8	73.5	66.0	79.4	72.7
(6) I can handle my school wor	k	68.2	80.0	72.1	81.1	75.5	80.5	78.0
(7) the work I do is important to	me	47.6	90.0	66.7	74.6	61.8	79.6	70.7
EXTENT TO WHICH SCHOOL	IS USEFUL							
(1) I like to learn new things		69.6	100.0	84.1	90.6	84.3	91.2	87.8
(2) I find my work interesting		39.1	50.0	43.2	47.1	42.9	56.3	49.7
(3) I like all my subjects		17.4	35.0	25.0	42.1	35.6	48.0	41.8
(4) I am genuinely interested in	my work	26.1	75.0	47.7	55.5	48.4	62.4	55.5
(5) I learn the things I need to k	rnow	56.5	57.9	55.8	73.3	68.5	75.0	71.9
(6) my friends and I get together	er on our own time to discuss what we learned in class	0.0	30.0	14.3	17.4	13.2	19.1	16.2
EXTENT TO WHICH STUDENT	IDENTIFIES WITH THE SCHOOL							
(1) I learn to get along with other	er people	87.0	75.0	81.8	87.1	84.5	89.9	87.2
(2) I can get along with most of	the students even though they may not be my friends	63.6	90.0	76.7	90.2	87.4	94.1	90.7
(3) I have lots of friends		82.6	95.0	88.6	89.3	87.9	92.3	90.1
(4) having different kinds of stu	dents in my class helps me get along with everyone	85.7	60.0	73.8	77.7	71.8	82.7	77.3
(5) you have to get along even	with students you don't like	39.1	35.0	36.4	57.6	48.8	57.4	53.3
(6) I sometimes wish I were diff	erent than I am	47.6	40.0	42.9	35.4	33.9	39.5	36.8
STUDENT' PERCEPTION OF T	THEIR OWN STATUS WITHIN THE SCHOOL							
(1) I know that people think a lo		22.7	60.0	41.9	62.6	63.2	69.0	66.1
(2) people come to me for help		31.8	40.0	34.9	53.5	42.3	65.2	54.0
(3) I feel important		45.5	55.0	51.2	57.7	60.1	63.4	61.8
(4) people credit me for what I	can do	57.1	65.0	59.5	69.5	65.3	73.3	69.3
(5) teachers ask me to help out	t	34.8	40.0	38.6	45.2	44.9	52.0	48.5
(6) people think I can do a lot o	f things	68.2	70.0	69.0	67.0	69.2	69.4	69.3
STUDENTS' PERCEPTION OF	TEACHERS							
(1) teachers treat me fairly in cl		68.2	84.2	73.8	80.4	75.8	85.9	80.9
(2) teachers listen to what I have		56.5	85.0	70.5	72.2	69.9	79.6	74.8
(3) teachers are usually fair	- · /	69.6	70.0	70.5	75.7	71.1	78.5	74.9
(4) teachers give me the marks	: I deserve	71.4	80.0	76.2	82.7	73.8	82.8	78.4
(5) teachers help me to do my l		69.6	75.0	70.5	76.6	69.3	78.3	73.9
(6) I like my teachers		73.9	85.0	77.3	79.6	70.9	84.3	77.7
SAFETY AND SECURITY								
(1) I feel safe from personal ha	rm	78.3	80.0	79.5	82.6	78.8	83.0	80.9
(2) I'm afraid I might be hurt		4.5	10.0	9.3	8.8	9.2	8.4	9.0
(3) Students seem to hurt each	other a lot	13.0	55.0	34.1	20.7	25.5	24.8	25.2
(4) Students pick on each other		47.8	60.0	54.1 54.5	42.6	43.7	46.1	45.1
(1) Studente piek en Gaen ettle		41.0	50.0	J 4 .J	42.0	40.1	4 0.1	7 3.1

Schools with 5 or fewer students will not be displayed.

3/30/2004

Modification Date:

9:45:41AM

Modification Time:

Web Site: http://www.education.gov.nf.ca/sch_rep/2000/index.htm



Grade Twelve, 2000-01

(All values are percent agreeing with statements.)

District 5 - Baie Verte/Central/Connaigre

Number of Students

-					Number of Students			
School #: 153	Cape John Collegiate, LaScie		[N=30]		[N=650]	1]	N=6,028]	
SCHOOL IS A PLACE WHERE			SCHOOL			Р	ROVINCE	
STUDENT SATISFACTION		Males	Females	Total	DISTRICT	Males	Females	Total
(1) I like to be		40.0	78.9	65.5	54.4	49.1	64.0	56.6
(2) I get enjoyment		44.4	70.9	62.1	43.1	44.8	54.6	49.8
(3) I feel great		50.0	80.0	70.0	44.6	42.6	53.5	48.3
(4) I really like to go		44.4	68.4	60.7	34.3	33.3	43.4	38.5
(5) learning is a lot of fun		60.0	77.8	71.4	47.1	41.2	50.9	46.1
(6) I feel happy		70.0	80.0	76.7	69.9	64.7	76.0	70.4
(7) I feel proud to be a student		50.0	100.0	85.7	64.6	57.3	74.5	66.1
STUDENT DISSATISFACTION								
(1) I feel restless		30.0	15.0	20.0	49.0	52.6	44.9	48.7
(2) there is nothing exciting to do		40.0	21.1	27.6	51.3	52.4	41.2	46.7
(3) I feel bored		40.0	45.0	43.3	60.4	65.3	55.8	60.4
(4) I feel sad		20.0	10.5	13.8	15.6	16.5	14.1	15.3
(5) I feel lonely		44.4	15.8	25.0	13.2	14.7	13.3	14.1
(6) I get upset		30.0	26.3	27.6	23.4	27.7	22.7	25.2
(7) You are bossed around too much		37.5	5.3	14.8	28.2	31.5	23.3	27.4
OPPORTUNITY TO LEARN								
(1) I am happy with how well I do		87.5	88.9	88.5	79.5	70.0	78.5	74.3
(2) I know the sorts of things I do well		77.8	100.0	93.1	88.9	85.2	89.7	87.4
(3) I know how to cope with the work		80.0	95.0	90.0	78.6	74.3	79.3	76.9
(4) I get satisfaction from the work I do		66.7	90.0	82.8	70.8	60.9	74.5	67.8
(5) I feel good about my work		60.0	95.0	83.3	73.5	66.0	79.4	72.7
(6) I can handle my school work		70.0	95.0	86.7	81.1	75.5	80.5	78.0
(7) the work I do is important to me		55.6	100.0	86.2	74.6	61.8	79.6	70.7
EXTENT TO WHICH SCHOOL IS USEF	UL							
(1) I like to learn new things		80.0	100.0	93.3	90.6	84.3	91.2	87.8
(2) I find my work interesting		40.0	85.0	70.0	47.1	42.9	56.3	49.7
(3) I like all my subjects		70.0	94.7	86.2	42.1	35.6	48.0	41.8
(4) I am genuinely interested in my worl	K	66.7	90.0	82.8	55.5	48.4	62.4	55.5
(5) I learn the things I need to know	and the state of t	75.0	95.0	89.3	73.3	68.5	75.0	71.9
(6) my friends and I get together on our	own time to discuss what we learned in class	30.0	42.1	37.9	17.4	13.2	19.1	16.2
EXTENT TO WHICH STUDENT IDENTI (1) I learn to get along with other people		60.0	100.0	86.7	87.1	84.5	89.9	87.2
	lents even though they may not be my friends	88.9	94.7	92.9	90.2			90.7
(3) I have lots of friends	ients even though they may not be my menus					87.4	94.1	
	my class helps me get along with everyone	60.0	89.5	79.3	89.3	87.9	92.3	90.1
(5) you have to get along even with stud		50.0 40.0	95.0 50.0	80.0 46.7	77.7 57.6	71.8 48.8	82.7 57.4	77.3 53.3
(6) I sometimes wish I were different that		30.0	21.1	24.1	35.4	33.9	39.5	36.8
(0) I sometimes wish I were different the	aii i aiii	30.0	21.1	24.1	33.4	33.9	39.3	30.0
STUDENT' PERCEPTION OF THEIR O	WN STATUS WITHIN THE SCHOOL	50.0	53. 0	FF 0	00.0	00.0	00.0	00.4
(1) I know that people think a lot of me		50.0	57.9	55.2	62.6	63.2	69.0	66.1
(2) Lead in a start		10.0	70.0	50.0	53.5	42.3	65.2	54.0
(3) I feel important		60.0	73.7	69.0	57.7	60.1	63.4	61.8
(4) people credit me for what I can do		60.0	85.0	76.7	69.5	65.3	73.3	69.3
(5) teachers ask me to help out		44.4	75.0	65.5	45.2	44.9	52.0	48.5
(6) people think I can do a lot of things		50.0	75.0	66.7	67.0	69.2	69.4	69.3
STUDENTS' PERCEPTION OF TEACH	ERS	70.0	05.0	96.7	90.4	75.0	05.0	00.0
(1) teachers treat me fairly in class		70.0	95.0	86.7	80.4	75.8	85.9	80.9
(2) teachers listen to what I have to say(3) teachers are usually fair		70.0	100.0	90.0	72.2 75.7	69.9	79.6	74.8
(3) teachers are usually fair (4) teachers give me the marks I deserved.	10	70.0	95.0 94.7	86.7 89.7	75.7 82.7	71.1 73.8	78.5 82.8	74.9 78.4
(5) teachers help me to do my best	v C	80.0			82.7 76.6		82.8 78.3	
(6) I like my teachers		88.9 77.8	100.0 95.0	96.6 89.7	76.6 79.6	69.3 70.9	78.3 84.3	73.9 77.7
•			-	-		- -	-	•
SAFETY AND SECURITY		60.0	90.0	72.2	90.6	70.0	02.0	90.0
(1) I feel safe from personal harm		60.0	80.0	73.3	82.6	78.8	83.0	80.9
(2) I'm afraid I might be hurt(3) Students seem to hurt each other a	lot	20.0	10.5	13.8	8.8	9.2 25.5	8.4	9.0
(4) Students seem to nurt each other all the t		11.1	10.5	10.7	20.7	25.5	24.8	25.2 45.1
(+) Students pick on each other all the t	anne	60.0	36.8	44.8	42.6	43.7	46.1	45.1

Schools with 5 or fewer students will not be displayed.

Web Site: http://www.education.gov.nf.ca/sch_rep/2000/index.htm

55

Modification Time: 3/30/200

3/30/2004

Modification Date:

9:45:41AM



Grade Twelve, 2000-01

(All values are percent agreeing with statements.)

District 5 - Baie Verte/Central/Connaigre

Number of Students

					Number of Students			
School #: 406	Conrad Fitzgerald Academy, English Harb		[N. 40]		[N. 050]			
			[N=18]		[N=650]	ון	N=6,028]	
SCHOOL IS A PLACE WHERE			0011001			-	DOMNOE	
		Mala	SCHOOL	T. ()	DIOTRIOT		ROVINCE	T 1
STUDENT SATISFACTION (1) Like to be			Females 42.0	<u>Total</u>	DISTRICT	Males 40.4	<u>Females</u>	<u>Total</u>
(1) I like to be (2) I get enjoyment		18.2 10.0	42.9 14.3	27.8 11.8	54.4 43.1	49.1 44.8	64.0 54.6	56.6 49.8
(3) I feel great		18.2	0.0	11.1	44.6	42.6	53.5	48.3
(4) I really like to go		9.1	16.7	11.8	34.3	33.3	43.4	38.5
(5) learning is a lot of fun		0.0	71.4	27.8	47.1	41.2	50.9	46.1
(6) I feel happy		54.5	85.7	66.7	69.9	64.7	76.0	70.4
(7) I feel proud to be a student		60.0	71.4	64.7	64.6	57.3	74.5	66.1
CTUDENT DISCATISEA CTION								
STUDENT DISSATISFACTION (1) I feel restless		45.5	71.4	55.6	49.0	52.6	44.9	48.7
(2) there is nothing exciting to do		50.0	66.7	56.3	51.3	52.4	41.2	46.7
(3) I feel bored		72.7	71.4	72.2	60.4	65.3	55.8	60.4
(4) I feel sad		18.2	14.3	16.7	15.6	16.5	14.1	15.3
(5) I feel lonely		18.2	0.0	11.1	13.2	14.7	13.3	14.1
(6) I get upset		36.4	14.3	27.8	23.4	27.7	22.7	25.2
(7) You are bossed around too much		54.5	28.6	44.4	28.2	31.5	23.3	27.4
OPPORTUNITY TO LEARN								
(1) I am happy with how well I do		90.9	85.7	88.9	79.5	70.0	78.5	74.3
(2) I know the sorts of things I do well		72.7	100.0	83.3	88.9	85.2	89.7	87.4
(3) I know how to cope with the work		81.8	85.7	83.3	78.6	74.3	79.3	76.9
(4) I get satisfaction from the work I do		54.5	85.7	66.7	70.8	60.9	74.5	67.8
(5) I feel good about my work		72.7	85.7	77.8	73.5	66.0	79.4	72.7
(6) I can handle my school work		90.9	85.7	88.9	81.1	75.5	80.5	78.0
(7) the work I do is important to me		72.7	57.1	66.7	74.6	61.8	79.6	70.7
EXTENT TO WHICH COLLOOL IS HOFF!								
EXTENT TO WHICH SCHOOL IS USEFU (1) I like to learn new things	JL .	81.8	71.4	77.8	90.6	84.3	91.2	87.8
(2) I find my work interesting		36.4	57.1	44.4	47.1	42.9	56.3	49.7
(3) I like all my subjects		36.4	14.3	27.8	42.1	35.6	48.0	41.8
(4) I am genuinely interested in my work		63.6	42.9	55.6	55.5	48.4	62.4	55.5
(5) I learn the things I need to know		90.9	42.9	72.2	73.3	68.5	75.0	71.9
(6) my friends and I get together on our of	own time to discuss what we learned in class	18.2	14.3	16.7	17.4	13.2	19.1	16.2
EVIENT TO WHICH STUDENT IDENTIF	IES WITH THE SCHOOL							
(1) I learn to get along with other people	IES WITH THE SCHOOL	81.8	71.4	77.8	87.1	84.5	89.9	87.2
	ents even though they may not be my friends	81.8	71.4	77.8	90.2	87.4	94.1	90.7
(3) I have lots of friends		90.9	100.0	94.4	89.3	87.9	92.3	90.1
(4) having different kinds of students in n	ny class helps me get along with everyone	81.8	71.4	77.8	77.7	71.8	82.7	77.3
(5) you have to get along even with stude	ents you don't like	63.6	71.4	66.7	57.6	48.8	57.4	53.3
(6) I sometimes wish I were different than	n I am	18.2	57.1	33.3	35.4	33.9	39.5	36.8
STUDENTI DED CEDTION OF THEIR OW	IN STATUS WITHIN THE SCHOOL							
STUDENT' PERCEPTION OF THEIR OW (1) I know that people think a lot of me	IN STATUS WITHIN THE SCHOOL	80.0	28.6	58.8	62.6	63.2	69.0	66.1
(2) people come to me for help		63.6	42.9	55.6	53.5	42.3	65.2	54.0
(3) I feel important		54.5	14.3	38.9	57.7	60.1	63.4	61.8
(4) people credit me for what I can do		81.8	66.7	76.5	69.5	65.3	73.3	69.3
(5) teachers ask me to help out		45.5	71.4	55.6	45.2	44.9	52.0	48.5
(6) people think I can do a lot of things		54.5	42.9	50.0	67.0	69.2	69.4	69.3
STUDENTS' PERCEPTION OF TEACHE	De .							
(1) teachers treat me fairly in class	K5	100.0	85.7	94.4	80.4	75.8	85.9	80.9
(2) teachers listen to what I have to say		81.8	100.0	88.9	72.2	69.9	79.6	74.8
(3) teachers are usually fair		90.9	57.1	77.8	75.7	71.1	78.5	74.9
(4) teachers give me the marks I deserve		100.0	71.4	88.9	82.7	73.8	82.8	78.4
(5) teachers help me to do my best		90.0	71.4	82.4	76.6	69.3	78.3	73.9
(6) I like my teachers		90.9	85.7	88.9	79.6	70.9	84.3	77.7
CAEETY AND SECURITY								
SAFETY AND SECURITY (1) I feel safe from personal harm		72.7	85.7	77.8	82.6	78.8	83.0	80.9
(2) I'm afraid I might be hurt		9.1	14.3	11.1	8.8	9.2	8.4	9.0
(3) Students seem to hurt each other a lo	ot	0.0	14.3	5.6	20.7	25.5	24.8	25.2
(4) Students pick on each other all the tir		18.2	57.1	33.3	42.6	43.7	46.1	45.1

Schools with 5 or fewer students will not be displayed.

3/30/2004

Modification Date:

9:45:41AM

Modification Time:

Web Site: http://www.education.gov.nf.ca/sch_rep/2000/index.htm



Grade Twelve, 2000-01

(All values are percent agreeing with statements.)

District 5 - Baie Verte/Central/Connaigre

Number of Students

School #: 405	Cottrell's Cove Academy, Cottrell's Cove					
		[N=6]	[N=650]	1]	N=6,028]	
SCHOOL IS A PLACE WHERE	School data with 5 o	r fewer students withheld SCHOOL	for reasons of conf		ROVINCE	
STUDENT SATISFACTION		Males Females Total	DISTRICT	<u>Males</u>	<u>Females</u>	<u>Total</u>
(1) I like to be		100.0	54.4	49.1	64.0	56.6
(2) I get enjoyment		66.7	43.1	44.8	54.6	49.8
(3) I feel great		83.3	44.6	42.6	53.5	48.3
(4) I really like to go		83.3	34.3	33.3	43.4	38.5
(5) learning is a lot of fun		83.3	47.1	41.2	50.9	46.1
(6) I feel happy		83.3	69.9	64.7	76.0	70.4
(7) I feel proud to be a student		100.0	64.6	57.3	74.5	66.1
STUDENT DISSATISFACTION						
(1) I feel restless		0.0	49.0	52.6	44.9	48.7
(2) there is nothing exciting to do		50.0	51.3	52.4	41.2	46.7
(3) I feel bored		0.0	60.4	65.3	55.8	60.4
(4) I feel sad		0.0	15.6	16.5	14.1	15.3
(5) I feel lonely		0.0	13.2	14.7	13.3	14.1
(6) I get upset(7) You are bossed around too much		0.0 0.0	23.4	27.7	22.7	25.2 27.4
· /		0.0	28.2	31.5	23.3	21.4
OPPORTUNITY TO LEARN (1) I am happy with how well I do		100.0	79.5	70.0	78.5	74.3
(2) I know the sorts of things I do well		100.0	88.9	85.2	89.7	87.4
(3) I know how to cope with the work		100.0	78.6	74.3	79.3	76.9
(4) I get satisfaction from the work I do		100.0	70.8	60.9	74.5	67.8
(5) I feel good about my work		100.0	73.5	66.0	79.4	72.7
(6) I can handle my school work		100.0	81.1	75.5	80.5	78.0
(7) the work I do is important to me		100.0	74.6	61.8	79.6	70.7
EXTENT TO WHICH SCHOOL IS USEFU	IL.					
(1) I like to learn new things		100.0	90.6	84.3	91.2	87.8
(2) I find my work interesting		100.0	47.1	42.9	56.3	49.7
(3) I like all my subjects		66.7	42.1	35.6	48.0	41.8
(4) I am genuinely interested in my work		100.0	55.5	48.4	62.4	55.5
(5) I learn the things I need to know		100.0	73.3	68.5	75.0	71.9
(6) my friends and I get together on our o	wn time to discuss what we learned in class	33.3	17.4	13.2	19.1	16.2
EXTENT TO WHICH STUDENT IDENTIFI	IES WITH THE SCHOOL					
(1) I learn to get along with other people		100.0	87.1	84.5	89.9	87.2
. ,	nts even though they may not be my friends	100.0	90.2	87.4	94.1	90.7
(3) I have lots of friends		83.3	89.3	87.9	92.3	90.1
(4) having different kinds of students in m	ny class helps me get along with everyone	83.3	77.7	71.8	82.7	77.3
(5) you have to get along even with stude	•	66.7	57.6	48.8	57.4	53.3
(6) I sometimes wish I were different than	n I am	0.0	35.4	33.9	39.5	36.8
STUDENT' PERCEPTION OF THEIR OW	N STATUS WITHIN THE SCHOOL					
(1) I know that people think a lot of me		83.3	62.6	63.2	69.0	66.1
(2) people come to me for help		83.3	53.5	42.3	65.2	54.0
(3) I feel important		83.3	57.7	60.1	63.4	61.8
(4) people credit me for what I can do		100.0	69.5	65.3	73.3	69.3
(5) teachers ask me to help out		83.3	45.2	44.9	52.0	48.5
(6) people think I can do a lot of things		100.0	67.0	69.2	69.4	69.3
STUDENTS' PERCEPTION OF TEACHER (1) teachers treat me fairly in class	RS	100.0	80.4	75.8	85.9	80.9
(2) teachers listen to what I have to say		100.0	72.2	75.8 69.9	65.9 79.6	74.8
(3) teachers are usually fair		100.0	75.7	71.1	79.6 78.5	74.8
(4) teachers give me the marks I deserve		100.0	82.7	73.8	82.8	78.4
(5) teachers help me to do my best		100.0	76.6	69.3	78.3	73.9
(6) I like my teachers		100.0	79.6	70.9	84.3	77.7
SAFETY AND SECURITY						
(1) I feel safe from personal harm		100.0	82.6	78.8	83.0	80.9
(2) I'm afraid I might be hurt		0.0	8.8	9.2	8.4	9.0
(3) Students seem to hurt each other a lo	ıt .	16.7	20.7	25.5	24.8	25.2
(4) Students pick on each other all the time	ne	20.0	42.6	43.7	46.1	45.1

Schools with 5 or fewer students will not be displayed.

57



Grade Twelve, 2000-01

(All values are percent agreeing with statements.)

District 5 - Baie Verte/Central/Connaigre

Number of Students

					Number of Students			
School #: 162	Dorset Collegiate, Pilley's Island		[N=30]		[N=650]	1]	N=6,028]	
SCHOOL IS A PLACE WHERE	E		SCHOOL			Р	ROVINCE	
STUDENT SATISFACTION		Males	Females	<u>Total</u>	DISTRICT	Males	Females	Total
(1) I like to be		33.3	44.4	40.0	54.4	49.1	64.0	56.6
(2) I get enjoyment		25.0	27.8	26.7	43.1	44.8	54.6	49.8
(3) I feel great		33.3	38.9	36.7	44.6	42.6	53.5	48.3
(4) I really like to go		27.3	16.7	20.7	34.3	33.3	43.4	38.5
(5) learning is a lot of fun		50.0	27.8	36.7	47.1	41.2	50.9	46.1
(6) I feel happy		66.7	77.8	73.3	69.9	64.7	76.0	70.4
(7) I feel proud to be a student		50.0	66.7	60.0	64.6	57.3	74.5	66.1
STUDENT DISSATISFACTION	ı							
(1) I feel restless	T.	58.3	50.0	53.3	49.0	52.6	44.9	48.7
(2) there is nothing exciting to	do	25.0	66.7	50.0	51.3	52.4	41.2	46.7
(3) I feel bored		58.3	77.8	70.0	60.4	65.3	55.8	60.4
(4) I feel sad (5) I feel lonely		16.7 0.0	11.1	13.3	15.6 13.2	16.5	14.1	15.3 14.1
(6) I get upset		25.0	16.7 27.8	10.0 26.7	23.4	14.7 27.7	13.3 22.7	25.2
(7) You are bossed around too	o much	25.0 41.7	27.8 29.4	26.7 34.5	23.4 28.2	31.5	23.3	25.2 27.4
	,d	41.7	25.4	04.0	20.2	01.0	20.0	21.7
OPPORTUNITY TO LEARN	do	00.7	00.0	70.7	70.5	70.0	70.5	74.0
(1) I am happy with how well I(2) I know the sorts of things I		66.7 66.7	83.3 94.4	76.7 83.3	79.5 88.9	70.0 85.2	78.5 89.7	74.3 87.4
(3) I know how to cope with the		66.7	72.2	70.0	78.6	74.3	79.3	76.9
(4) I get satisfaction from the w		58.3	88.9	76.7	70.8	60.9	74.5	67.8
(5) I feel good about my work	TOTAL GO	66.7	94.4	83.3	73.5	66.0	79.4	72.7
(6) I can handle my school wor	rk	91.7	88.9	90.0	73.5 81.1	75.5	79.4 80.5	78.0
(7) the work I do is important to		50.0	66.7	60.0	74.6	61.8	79.6	70.7
EXTENT TO WHICH SCHOOL	. IS USEFUL							
(1) I like to learn new things		83.3	94.4	90.0	90.6	84.3	91.2	87.8
(2) I find my work interesting		16.7	33.3	26.7	47.1	42.9	56.3	49.7
(3) I like all my subjects		33.3	44.4	40.0	42.1	35.6	48.0	41.8
(4) I am genuinely interested in	n my work	41.7	50.0	46.7	55.5	48.4	62.4	55.5
(5) I learn the things I need to		66.7	72.2	70.0	73.3	68.5	75.0	71.9
(6) my friends and I get together	er on our own time to discuss what we learned in class	0.0	22.2	13.3	17.4	13.2	19.1	16.2
	T IDENTIFIES WITH THE SCHOOL	75.0	04.4	06.7	07.4	04.5	90.0	07.0
(1) I learn to get along with most of	f the students even though they may not be my friends	75.0	94.4	86.7	87.1	84.5	89.9	87.2
(3) I have lots of friends	i the students even though they may not be my menus	91.7	94.4	93.3 96.7	90.2	87.4 87.9	94.1 92.3	90.7 90.1
. ,	udents in my class helps me get along with everyone	91.7 75.0	100.0 94.4	96.7 86.7	89.3 77.7	71.8	92.3 82.7	77.3
(5) you have to get along even		75.0 75.0	66.7	70.0	57.6	48.8	57.4	53.3
(6) I sometimes wish I were dif	•	33.3	38.9	36.7	35.4	33.9	39.5	36.8
.,								
(1) I know that people think a le	THEIR OWN STATUS WITHIN THE SCHOOL	58.3	83.3	73.3	62.6	63.2	69.0	66.1
(2) people come to me for help		50.0	94.4	76.7	53.5	42.3	65.2	54.0
(3) I feel important	,	41.7	61.1	53.3	57.7	60.1	63.4	61.8
(4) people credit me for what I	can do	66.7	77.8	73.3	69.5	65.3	73.3	69.3
(5) teachers ask me to help ou		58.3	77.8	70.0	45.2	44.9	52.0	48.5
(6) people think I can do a lot of		75.0	83.3	80.0	67.0	69.2	69.4	69.3
STUDENTS' PERCEPTION OF	TEACHERS							
(1) teachers treat me fairly in c	class	75.0	88.9	83.3	80.4	75.8	85.9	80.9
(2) teachers listen to what I ha	ve to say	50.0	77.8	66.7	72.2	69.9	79.6	74.8
(3) teachers are usually fair		66.7	94.1	82.8	75.7	71.1	78.5	74.9
(4) teachers give me the marks		72.7	100.0	89.7	82.7	73.8	82.8	78.4
(5) teachers help me to do my	best	41.7	83.3	66.7	76.6	69.3	78.3	73.9
(6) I like my teachers		50.0	88.9	73.3	79.6	70.9	84.3	77.7
SAFETY AND SECURITY (1) I feel safe from personal ha	orm.	00.0	77.0	80 O	92.6	70.0	92.0	90.0
(2) I'm afraid I might be hurt	XIIII	83.3	77.8 11.1	80.0 6.7	82.6	78.8	83.0	80.9
(3) Students seem to hurt each	o other a lot	0.0 25.0	11.1 11.1	6.7 16.7	8.8 20.7	9.2 25.5	8.4 24.8	9.0 25.2
(4) Students pick on each other		25.0 66.7	50.0	56.7	42.6	43.7	24.6 46.1	25.2 45.1
(.) Olddorno piok on odon otne		00.7	50.0	50.1	74.0	73.1	70.1	٦٥.١

Schools with 5 or fewer students will not be displayed.

Web Site: http://www.education.gov.nf.ca/sch_rep/2000/index.htm

58

Modification Time: 3/30

3/30/2004

Modification Date:

9:45:41AM



Grade Twelve, 2000-01

(All values are percent agreeing with statements.)

District 5 - Baie Verte/Central/Connaigre

Number of Students

School #: 141	Exploits Valley High - Maple, Grand Falls-\	Vindsor			- Trainbor or Otadorito			
	, , , , , , , , , , , , , , , , , , , ,		[N=167]		[N=650]	['	N=6,028]	
SCHOOL IS A PLACE WHERE								
			SCHOOL				PROVINCE	
STUDENT SATISFACTION			<u>Females</u>	<u>Total</u>	DISTRICT	<u>Males</u>	<u>Females</u>	<u>Total</u>
(1) I like to be (2) I get enjoyment		47.0 42.7	57.0 35.0	51.2 38.4	54.4 43.1	49.1 44.8	64.0 54.6	56.6 49.8
(3) I feel great		42.7	36.3	39.8	44.6	44.6 42.6	53.5	48.3
(4) I really like to go		30.1	23.1	26.2	34.3	33.3	43.4	38.5
(5) learning is a lot of fun		31.3	52.5	41.6	47.1	41.2	50.9	46.1
(6) I feel happy		68.3	73.8	69.7	69.9	64.7	76.0	70.4
(7) I feel proud to be a student		51.8	56.3	54.8	64.6	57.3	74.5	66.1
STUDENT DISSATISFACTION								
(1) I feel restless		59.0	52.6	55.5	49.0	52.6	44.9	48.7
(2) there is nothing exciting to do		59.8	50.6	56.1	51.3	52.4	41.2	46.7
(3) I feel bored		67.9	67.5	67.7	60.4	65.3	55.8	60.4
(4) I feel sad		20.3	15.4	17.5	15.6	16.5	14.1	15.3
(5) I feel lonely		7.3	12.7	11.0	13.2	14.7	13.3	14.1
(6) I get upset		18.3	17.5	18.3	23.4	27.7	22.7	25.2
(7) You are bossed around too much		28.0	28.8	29.1	28.2	31.5	23.3	27.4
OPPORTUNITY TO LEARN								
(1) I am happy with how well I do		82.1	72.7	77.4	79.5	70.0	78.5	74.3
(2) I know the sorts of things I do well		86.6	89.9	88.3	88.9	85.2	89.7	87.4
(3) I know how to cope with the work		78.0	77.2	78.0	78.6	74.3	79.3	76.9
(4) I get satisfaction from the work I do		55.4	66.3	61.4	70.8	60.9	74.5	67.8
(5) I feel good about my work		72.3	75.0	72.9	73.5	66.0	79.4	72.7
(6) I can handle my school work(7) the work I do is important to me		80.7 62.7	76.3 79.7	77.7 70.9	81.1 74.6	75.5 61.8	80.5 79.6	78.0 70.7
(7) the work rad is important to me		02.7	13.1	70.9	74.0	01.0	79.0	70.7
EXTENT TO WHICH SCHOOL IS USEF	UL							
(1) I like to learn new things		85.4	91.3	88.5	90.6	84.3	91.2	87.8
(2) I find my work interesting		35.4	44.3	39.6	47.1	42.9	56.3	49.7
(3) I like all my subjects(4) I am genuinely interested in my work	,	37.0	43.8	40.2	42.1	35.6	48.0	41.8
(5) I learn the things I need to know		44.6 73.2	51.3 58.2	47.6 66.3	55.5 73.3	48.4 68.5	62.4 75.0	55.5 71.9
· ·	own time to discuss what we learned in class	11.1	15.0	13.4	17.4	13.2	19.1	16.2
(1) I learn to get along with other people		81.5	91.3	86.6	87.1	84.5	89.9	87.2
	ents even though they may not be my friends	86.9	95.0	90.4	90.2	87.4	94.1	90.7
(3) I have lots of friends	one even mough may may be so my monde	88.1	89.9	88.6	89.3	87.9	92.3	90.1
(4) having different kinds of students in i	my class helps me get along with everyone	64.6	80.5	72.2	77.7	71.8	82.7	77.3
(5) you have to get along even with stud	dents you don't like	38.6	69.6	53.9	57.6	48.8	57.4	53.3
(6) I sometimes wish I were different that	an I am	30.1	39.0	34.4	35.4	33.9	39.5	36.8
STUDENT' PERCEPTION OF THEIR OV	MAI STATUS WITHIN THE SCHOOL							
(1) I know that people think a lot of me	WN STATUS WITHIN THE SCHOOL	63.9	66.3	65.7	62.6	63.2	69.0	66.1
(2) people come to me for help		44.6	73.8	58.4	53.5	42.3	65.2	54.0
(3) I feel important		55.4	57.5	55.4	57.7	60.1	63.4	61.8
(4) people credit me for what I can do		65.1	71.8	67.7	69.5	65.3	73.3	69.3
(5) teachers ask me to help out		36.6	29.1	32.9	45.2	44.9	52.0	48.5
(6) people think I can do a lot of things		71.1	63.3	67.3	67.0	69.2	69.4	69.3
STUDENTS' PERCEPTION OF TEACHE	ERS							
(1) teachers treat me fairly in class		79.5	78.8	79.4	80.4	75.8	85.9	80.9
(2) teachers listen to what I have to say		71.1	66.3	68.9	72.2	69.9	79.6	74.8
(3) teachers are usually fair		69.5	76.3	73.3	75.7	71.1	78.5	74.9
(4) teachers give me the marks I deserv	ve .	72.3	83.8	77.1	82.7	73.8	82.8	78.4
(5) teachers help me to do my best		75.3	74.7	75.3	76.6	69.3	78.3	73.9
(6) I like my teachers		80.5	77.9	79.0	79.6	70.9	84.3	77.7
SAFETY AND SECURITY								
(1) I feel safe from personal harm		84.1	78.8	81.2	82.6	78.8	83.0	80.9
(2) I'm afraid I might be hurt		4.9	10.1	8.5	8.8	9.2	8.4	9.0
(3) Students seem to hurt each other a l		17.9	26.6	22.3	20.7	25.5	24.8	25.2
(4) Students pick on each other all the ti	ime	34.9	49.4	43.0	42.6	43.7	46.1	45.1

Schools with 5 or fewer students will not be displayed.

3/30/2004

Modification Date:

9:45:41AM

Modification Time:

Web Site: http://www.education.gov.nf.ca/sch_rep/2000/index.htm



Grade Twelve, 2000-01

(All values are percent agreeing with statements.)

District 5 - Baie Verte/Central/Connaigre

Number of Students

School #: 412	Holy Cross All Grade, St. Alban's				Trainibor of Otadonio			
03.103	, 0.0007 0.000, 07		[N=48]		[N=650]	[1	N=6,028]	
SCHOOL IS A PLACE WHERE.								
			SCHOOL		DIOTRICT		PROVINCE	T. (.)
STUDENT SATISFACTION		-	Females 72.2	Total	DISTRICT	Males 40.1	<u>Females</u>	<u>Total</u>
(1) I like to be (2) I get enjoyment		35.3	73.3	60.4	54.4	49.1	64.0	56.6
(3) I feel great		29.4 41.2	65.5 65.5	53.2 57.4	43.1 44.6	44.8 42.6	54.6 53.5	49.8 48.3
(4) I really like to go		23.5	58.6	46.8	34.3	33.3	43.4	38.5
(5) learning is a lot of fun		17.6	56.7	43.8	47.1	41.2	50.9	46.1
(6) I feel happy		70.6	86.2	80.9	69.9	64.7	76.0	70.4
(7) I feel proud to be a student		58.8	86.7	77.1	64.6	57.3	74.5	66.1
OTUDENT DISCATISEA OTION								
STUDENT DISSATISFACTION (1) I feel restless		70.6	27.6	42.6	49.0	52.6	44.9	48.7
(2) there is nothing exciting to d	0	52.9	40.0	45.8	51.3	52.4	41.2	46.7
(3) I feel bored		70.6	37.0	48.9	60.4	65.3	55.8	60.4
(4) I feel sad		12.5	10.3	10.9	15.6	16.5	14.1	15.3
(5) I feel lonely		23.5	3.6	10.9	13.2	14.7	13.3	14.1
(6) I get upset		11.8	10.0	10.4	23.4	27.7	22.7	25.2
(7) You are bossed around too	much	35.3	3.4	14.9	28.2	31.5	23.3	27.4
OPPORTUNITY TO LEARN								
(1) I am happy with how well I d	0	70.6	79.3	76.6	79.5	70.0	78.5	74.3
(2) I know the sorts of things I d		76.5	93.1	87.2	88.9	85.2	89.7	87.4
(3) I know how to cope with the		76.5	80.0	79.2	78.6	74.3	79.3	76.9
(4) I get satisfaction from the wo	ork I do	47.1	90.0	75.0	70.8	60.9	74.5	67.8
(5) I feel good about my work		64.7	83.3	77.1	73.5	66.0	79.4	72.7
(6) I can handle my school work	i i	88.2	83.3	85.4	81.1	75.5	80.5	78.0
(7) the work I do is important to	me	64.7	89.7	80.9	74.6	61.8	79.6	70.7
EVIENT TO WHICH SCHOOL I	e neerin							
(1) I like to learn new things	SUSEFUL	88.2	100.0	95.8	90.6	84.3	91.2	87.8
(2) I find my work interesting		29.4	69.0	55.3	47.1	42.9	56.3	49.7
(3) I like all my subjects		17.6	55.2	42.6	42.1	35.6	48.0	41.8
(4) I am genuinely interested in	mv work	35.3	72.4	59.6	55.5	48.4	62.4	55.5
(5) I learn the things I need to ki		76.5	86.7	83.3	73.3	68.5	75.0	71.9
(6) my friends and I get together	r on our own time to discuss what we learned in class	5.9	23.3	16.7	17.4	13.2	19.1	16.2
EVTENT TO WHICH STUDENT	IDENTIFIES WITH THE SCHOOL							
(1) I learn to get along with othe		76.5	93.3	87.5	87.1	84.5	89.9	87.2
	the students even though they may not be my friends	88.2	100.0	95.8	90.2	87.4	94.1	90.7
(3) I have lots of friends	,,,,,	94.1	100.0	97.9	89.3	87.9	92.3	90.1
• •	dents in my class helps me get along with everyone	88.2	100.0	95.8	77.7	71.8	82.7	77.3
(5) you have to get along even v		47.1	63.3	56.3	57.6	48.8	57.4	53.3
(6) I sometimes wish I were diffe	erent than I am	31.3	41.4	37.0	35.4	33.9	39.5	36.8
(1) I know that people think a lot	HEIR OWN STATUS WITHIN THE SCHOOL	37.5	83.3	68.1	62.6	63.2	69.0	66.1
(2) people come to me for help	. 01 1110	58.8	60.0	60.4	53.5	42.3	65.2	54.0
(3) I feel important		58.8	69.0	66.0	57.7	60.1	63.4	61.8
(4) people credit me for what I c	an do	70.6	76.7	75.0	69.5	65.3	73.3	69.3
(5) teachers ask me to help out		52.9	48.3	51.1	45.2	44.9	52.0	48.5
(6) people think I can do a lot of	things	82.4	70.0	75.0	67.0	69.2	69.4	69.3
STUDENTS' PERCEPTION OF	TEACHERS							
(1) teachers treat me fairly in cla		76.5	90.0	85.4	80.4	75.8	85.9	80.9
(2) teachers listen to what I have		82.4	86.7	85.4	72.2	69.9	79.6	74.8
(3) teachers are usually fair	· <i>y</i>	76.5	82.8	80.9	75.7	71.1	78.5	74.9
(4) teachers give me the marks	I deserve	88.2	86.7	87.5	82.7	73.8	82.8	78.4
(5) teachers help me to do my b		70.6	90.0	83.3	76.6	69.3	78.3	73.9
(6) I like my teachers		82.4	86.7	85.4	79.6	70.9	84.3	77.7
SAFETY AND SECURITY								
(1) I feel safe from personal har	m	76.5	96.6	89.4	82.6	78.8	83.0	80.9
(2) I'm afraid I might be hurt		6.3	3.4	4.3	8.8	9.2	8.4	9.0
(3) Students seem to hurt each	other a lot	5.9	3.4	4.3	20.7	25.5	24.8	25.2
(4) Students pick on each other		11.8	10.3	10.6	42.6	43.7	46.1	45.1

Schools with 5 or fewer students will not be displayed.

60



Grade Twelve, 2000-01

(All values are percent agreeing with statements.)

District 5 - Baie Verte/Central/Connaigre

Number of Students

					Number of Students			
School #: 171	Indian River High School, Springdale		[N=57]		[N=650]	[1	N=6,028]	
SCHOOL IS A PLACE WHERE			CCLICOL			-	DOWNOE	
			SCHOOL				ROVINCE	
STUDENT SATISFACTION			<u>Females</u>	<u>Total</u>	DISTRICT	<u>Males</u>	<u>Females</u>	<u>Total</u>
(1) I like to be		46.7	84.6	64.3	54.4	49.1	64.0	56.6
(2) I get enjoyment		48.3	66.7	57.1	43.1	44.8	54.6	49.8
(3) I feel great		41.4	59.3	50.0	44.6	42.6	53.5	48.3
(4) I really like to go		36.7	66.7	50.9	34.3	33.3	43.4	38.5
(5) learning is a lot of fun		43.3	55.6	49.1	47.1	41.2	50.9	46.1
(6) I feel happy		60.0	74.1	66.7	69.9	64.7	76.0	70.4
(7) I feel proud to be a student		56.7	92.6	73.7	64.6	57.3	74.5	66.1
STUDENT DISSATISFACTION								
(1) I feel restless		46.7	33.3	40.4	49.0	52.6	44.9	48.7
(2) Here is nothing exciting to do		60.0	38.5	50.0	51.3	52.4	41.2	46.7
(3) I feel bored		50.0	44.4	47.4	60.4	65.3	55.8	60.4
(4) I feel sad		10.3	11.5	10.9	15.6	16.5	14.1	15.3
(5) I feel lonely		10.3	14.8	12.5	13.2	14.7	13.3	14.1
(6) I get upset	st.	20.0	22.2	21.1	23.4	27.7	22.7	25.2
(7) You are bossed around too m	nuch	30.0	11.1	21.1	28.2	31.5	23.3	27.4
OPPORTUNITY TO LEARN		50.0	04.5	00.0	70.5	70.0	70.5	740
(1) I am happy with how well I do		58.6	81.5	69.6	79.5	70.0	78.5	74.3
(2) I know the sorts of things I do		86.7	92.6	89.5	88.9	85.2	89.7	87.4
(3) I know how to cope with the w(4) I get satisfaction from the wor		73.3	77.8	75.4	78.6	74.3	79.3	76.9
(,)	KTUU	63.3	88.9	75.4	70.8	60.9	74.5	67.8
(5) I feel good about my work		55.2	76.9	65.5	73.5	66.0	79.4	72.7
(6) I can handle my school work		70.0	77.8	73.7	81.1	75.5	80.5	78.0
(7) the work I do is important to n	ne	70.0	88.9	78.9	74.6	61.8	79.6	70.7
EXTENT TO WHICH SCHOOL IS	USEFUL		400.0		•••		0.4.0	
(1) I like to learn new things		86.7	100.0	92.9	90.6	84.3	91.2	87.8
(2) I find my work interesting		33.3	66.7	49.1	47.1	42.9	56.3	49.7
(3) I like all my subjects	ov work	43.3	55.6	49.1	42.1	35.6	48.0	41.8
(4) I am genuinely interested in m	•	46.7	70.4	57.9	55.5	48.4	62.4	55.5
(5) I learn the things I need to know (6) my friends and I get together		70.0	88.9	78.9	73.3	68.5	75.0	71.9
(6) my menus and i get together	on our own time to discuss what we learned in class	13.3	22.2	17.5	17.4	13.2	19.1	16.2
(1) Llearn to get along with other		00.0	02.2	01.1	07.4	04.5	90.0	07.0
(1) I learn to get along with most of the	ne students even though they may not be my friends	90.0	92.3	91.1	87.1	84.5	89.9	87.2
(3) I have lots of friends	le students even though they may not be my mends	96.7	96.3	96.5	90.2	87.4	94.1	90.7
	ents in my class helps me get along with everyone	86.7	92.6	89.5	89.3	87.9	92.3	90.1
(5) you have to get along even w		86.7 56.7	88.9 60.0	87.7 58.2	77.7 57.6	71.8 48.8	82.7 57.4	77.3 53.3
(6) I sometimes wish I were differ		26.7	51.9	38.6	35.4	33.9	39.5	36.8
(b) i sometimes wish i were differ	entuaniani	20.7	51.9	30.0	35.4	33.9	39.5	30.0
STUDENT' PERCEPTION OF TH (1) I know that people think a lot	EIR OWN STATUS WITHIN THE SCHOOL	66.7	74.1	70.2	62.6	62.2	69.0	66.1
(2) people come to me for help	of file	66.7 26.7	66.7	70.2 45.6		63.2 42.3	65.2	54.0
(3) I feel important		26.7 56.7	59.3	45.6 57.9	53.5 57.7	42.3 60.1	63.4	61.8
(4) people credit me for what I ca	an do	56.7	88.9	71.9	69.5	65.3	73.3	69.3
(5) teachers ask me to help out	iii do	40.0	66.7	52.6	45.2	44.9	73.3 52.0	48.5
(6) people think I can do a lot of t	things	56.7	69.2	62.5	67.0	69.2	69.4	69.3
STUDENTS' PERCEPTION OF T	EACHEDS							
(1) teachers treat me fairly in class		76.7	88.9	82.5	80.4	75.8	85.9	80.9
(2) teachers listen to what I have		70.7	85.2	62.5 77.2	72.2	75.8 69.9	65.9 79.6	74.8
(3) teachers are usually fair	to our	70.0	88.9	77.2 78.9	72.2 75.7	71.1	79.6 78.5	74.6 74.9
(4) teachers give me the marks I	deserve	83.3	96.3	89.5	82.7	73.8	82.8	74.9 78.4
(5) teachers help me to do my be		60.0	96.3 85.2	71.9	76.6	69.3	78.3	73.9
(6) I like my teachers		70.0	96.3	82.5	79.6	70.9	84.3	73.9 77.7
SAFETY AND SECURITY								
(1) I feel safe from personal harm	1	70.0	88.9	78.9	82.6	78.8	83.0	80.9
(2) I'm afraid I might be hurt		0.0	3.7	1.8	8.8	9.2	8.4	9.0
(3) Students seem to hurt each o	other a lot	13.3	14.8	14.0	20.7	25.5	24.8	25.2
(4) Students pick on each other a		46.7	37.0	42.1	42.6	43.7	46.1	45.1
(,		10.1	51.0		12.0	10.7	10.1	.0.1

Schools with 5 or fewer students will not be displayed.

3/30/2004

Modification Date:

9:45:41AM

Modification Time:

Web Site: http://www.education.gov.nf.ca/sch_rep/2000/index.htm



Grade Twelve, 2000-01

(All values are percent agreeing with statements.)

District 5 - Baie Verte/Central/Connaigre

Number of Students

				Number of Students			
School #: 151	John Watkins Academy, Hermitage	 [N=10]		[N=650]	11	N=6,028]	
SCHOOL IS A PLACE WHERE	School data with 5				dentiality	ROVINCE	
STUDENT SATISFACTION		Males Females	<u>Total</u>	DISTRICT	Males	Females	Total
(1) I like to be		<u>iviales</u> <u>i emales</u>	88.9	54.4	49.1	64.0	56.6
(2) I get enjoyment			60.0	43.1	44.8	54.6	49.8
(3) I feel great			60.0	44.6	42.6	53.5	48.3
(4) I really like to go			55.6	34.3	33.3	43.4	38.5
(5) learning is a lot of fun			80.0	47.1	41.2	50.9	46.1
(6) I feel happy			66.7	69.9	64.7	76.0	70.4
(7) I feel proud to be a student			70.0	64.6	57.3	74.5	66.1
STUDENT DISSATISFACTION							
(1) I feel restless			40.0	49.0	52.6	44.9	48.7
(2) there is nothing exciting to do			40.0	51.3	52.4	41.2	46.7
(3) I feel bored			50.0	60.4	65.3	55.8	60.4
(4) I feel sad			44.4	15.6	16.5	14.1	15.3
(5) I feel lonely			40.0	13.2	14.7	13.3	14.1
(6) I get upset			44.4	23.4	27.7	22.7	25.2
(7) You are bossed around too much			44.4	28.2	31.5	23.3	27.4
OPPORTUNITY TO LEARN							
(1) I am happy with how well I do			90.0	79.5	70.0	78.5	74.3
(2) I know the sorts of things I do well	1		100.0	88.9	85.2	89.7	87.4
(3) I know how to cope with the work			60.0	78.6	74.3	79.3	76.9
(4) I get satisfaction from the work I d	do		90.0	70.8	60.9	74.5	67.8
(5) I feel good about my work			90.0	73.5	66.0	79.4	72.7
(6) I can handle my school work			90.0	81.1	75.5	80.5	78.0
(7) the work I do is important to me			90.0	74.6	61.8	79.6	70.7
EXTENT TO WHICH SCHOOL IS US	EFUL						
(1) I like to learn new things			90.0	90.6	84.3	91.2	87.8
(2) I find my work interesting			70.0	47.1	42.9	56.3	49.7
(3) I like all my subjects			70.0	42.1	35.6	48.0	41.8
(4) I am genuinely interested in my w	rork		70.0	55.5	48.4	62.4	55.5
(5) I learn the things I need to know			88.9	73.3	68.5	75.0	71.9
(6) my friends and I get together on o	our own time to discuss what we learned in class		37.5	17.4	13.2	19.1	16.2
EXTENT TO WHICH STUDENT IDEN	ITIFIES WITH THE SCHOOL						
(1) I learn to get along with other peo	ple		90.0	87.1	84.5	89.9	87.2
(2) I can get along with most of the st	tudents even though they may not be my friends		80.0	90.2	87.4	94.1	90.7
(3) I have lots of friends			80.0	89.3	87.9	92.3	90.1
(4) having different kinds of students	in my class helps me get along with everyone		80.0	77.7	71.8	82.7	77.3
(5) you have to get along even with s	students you don't like		80.0	57.6	48.8	57.4	53.3
(6) I sometimes wish I were different	than I am		60.0	35.4	33.9	39.5	36.8
	OWN STATUS WITHIN THE SCHOOL						
(1) I know that people think a lot of m	ne		60.0	62.6	63.2	69.0	66.1
(2) people come to me for help			70.0	53.5	42.3	65.2	54.0
(3) I feel important			60.0	57.7	60.1	63.4	61.8
(4) people credit me for what I can do			90.0	69.5	65.3	73.3	69.3
(5) teachers ask me to help out			62.5	45.2	44.9	52.0	48.5
(6) people think I can do a lot of thing	gs		70.0	67.0	69.2	69.4	69.3
STUDENTS' PERCEPTION OF TEAC	CHERS						
(1) teachers treat me fairly in class			88.9	80.4	75.8	85.9	80.9
(2) teachers listen to what I have to s	ay		88.9	72.2	69.9	79.6	74.8
(3) teachers are usually fair			80.0	75.7	71.1	78.5	74.9
(4) teachers give me the marks I dese	erve		60.0	82.7	73.8	82.8	78.4
(5) teachers help me to do my best			100.0	76.6	69.3	78.3	73.9
(6) I like my teachers			90.0	79.6	70.9	84.3	77.7
SAFETY AND SECURITY							_
(1) I feel safe from personal harm			90.0	82.6	78.8	83.0	80.9
(2) I'm afraid I might be hurt			37.5	8.8	9.2	8.4	9.0
(3) Students seem to hurt each other			33.3	20.7	25.5	24.8	25.2
(4) Students pick on each other all the	e time		60.0	42.6	43.7	46.1	45.1

Schools with 5 or fewer students will not be displayed.

62



Grade Twelve, 2000-01

(All values are percent agreeing with statements.)

District 5 - Baie Verte/Central/Connaigre

Number of Students

					Number of Students			
School #: 149	King Academy, Harbour Breton		[N=27]		[N=650]	1]	N=6,028]	
SCHOOL IS A PLACE WHERE			SCHOOL			Р	ROVINCE	
STUDENT SATISFACTION		Males	Females	<u>Total</u>	DISTRICT	Males	Females	<u>Total</u>
(1) I like to be		20.0	50.0	33.3	54.4	49.1	64.0	56.6
(2) I get enjoyment		20.0	33.3	25.9	43.1	44.8	54.6	49.8
(3) I feel great		33.3	50.0	40.7	44.6	42.6	53.5	48.3
(4) I really like to go		26.7	33.3	29.6	34.3	33.3	43.4	38.5
(5) learning is a lot of fun		33.3	75.0	51.9	47.1	41.2	50.9	46.1
(6) I feel happy		60.0	66.7	63.0	69.9	64.7	76.0	70.4
(7) I feel proud to be a student		35.7	66.7	50.0	64.6	57.3	74.5	66.1
STUDENT DISSATISFACTION								
(1) I feel restless		64.3	41.7	53.8	49.0	52.6	44.9	48.7
(2) there is nothing exciting to do		53.3	45.5	50.0	51.3	52.4	41.2	46.7
(3) I feel bored		80.0	50.0	66.7	60.4	65.3	55.8	60.4
(4) I feel sad		13.3	8.3	11.1	15.6	16.5	14.1	15.3
(5) I feel lonely		0.0	8.3	3.8	13.2	14.7	13.3	14.1
(6) I get upset		46.7	16.7	33.3	23.4	27.7	22.7	25.2
(7) You are bossed around too m	nuch	35.7	16.7	26.9	28.2	31.5	23.3	27.4
OPPORTUNITY TO LEARN (1) I am happy with how well I do		73.3	91.7	81.5	79.5	70.0	78.5	74.3
(2) I know the sorts of things I do		86.7	100.0	92.6	88.9	85.2	89.7	87.4
(3) I know how to cope with the v		92.3	75.0	84.0	78.6	74.3	79.3	76.9
(4) I get satisfaction from the wor		60.0	83.3	70.4	70.8	60.9	74.5	67.8
(5) I feel good about my work		60.0	83.3	70.4	73.5	66.0	79.4	72.7
(6) I can handle my school work		80.0	81.8	80.8	81.1	75.5	80.5	78.0
(7) the work I do is important to r	ne	60.0	91.7	74.1	74.6	61.8	79.6	70.7
EXTENT TO WHICH SCHOOL IS	SUSEFUL							
(1) I like to learn new things		85.7	100.0	92.3	90.6	84.3	91.2	87.8
(2) I find my work interesting		26.7	83.3	51.9	47.1	42.9	56.3	49.7
(3) I like all my subjects		33.3	33.3	33.3	42.1	35.6	48.0	41.8
(4) I am genuinely interested in r	-	33.3	91.7	59.3	55.5	48.4	62.4	55.5
(5) I learn the things I need to kn		66.7	83.3	74.1	73.3	68.5	75.0	71.9
(6) my friends and I get together	on our own time to discuss what we learned in class	6.7	41.7	22.2	17.4	13.2	19.1	16.2
EXTENT TO WHICH STUDENT I (1) I learn to get along with other		93.3	100.0	96.3	87.1	84.5	89.9	97.2
	ne students even though they may not be my friends	93.3	100.0	96.3 96.2	90.2	64.5 87.4	69.9 94.1	87.2 90.7
(3) I have lots of friends	le students even though they may not be my mends	93.3	100.0	96.2		87.4 87.9	92.3	90.7
* *	ents in my class helps me get along with everyone	60.0	83.3	90.3 70.4	89.3 77.7	71.8	92.3 82.7	77.3
(5) you have to get along even w		66.7	72.7	69.2	57.6	48.8	57.4	53.3
(6) I sometimes wish I were diffe		46.7	50.0	48.1	35.4	33.9	39.5	36.8
()		40.7	30.0	40.1	00.4	00.0	00.0	00.0
	IEIR OWN STATUS WITHIN THE SCHOOL	57.4	50.0	-7 7	60.6	00.0	00.0	00.4
(1) I know that people think a lot	or me	57.1	58.3	57.7	62.6	63.2	69.0	66.1
(2) Linearism		33.3	58.3	44.4	53.5	42.3	65.2	54.0
(3) I feel important(4) people credit me for what I ca	do	60.0	58.3	59.3	57.7	60.1	63.4	61.8
	an do	73.3	75.0	74.1	69.5	65.3	73.3	69.3
(5) teachers ask me to help out(6) people think I can do a lot of	things	33.3 66.7	66.7 66.7	48.1 66.7	45.2 67.0	44.9 69.2	52.0 69.4	48.5 69.3
STUDENTS' PERCEPTION OF T	EACHERS							
(1) teachers treat me fairly in class		73.3	75.0	74.1	80.4	75.8	85.9	80.9
(2) teachers listen to what I have		66.7	81.8	73.1	72.2	69.9	79.6	74.8
(3) teachers are usually fair	•	86.7	66.7	77.8	75.7	71.1	78.5	74.9
(4) teachers give me the marks I	deserve	73.3	83.3	77.8	82.7	73.8	82.8	78.4
(5) teachers help me to do my be		60.0	91.7	74.1	76.6	69.3	78.3	73.9
(6) I like my teachers		40.0	91.7	63.0	79.6	70.9	84.3	77.7
SAFETY AND SECURITY			405.5		95 -		06.5	05 -
(1) I feel safe from personal harn	n	80.0	100.0	88.9	82.6	78.8	83.0	80.9
(2) I'm afraid I might be hurt	there a let	7.1	8.3	7.7	8.8	9.2	8.4	9.0
(3) Students seem to hurt each of		21.4	16.7	19.2	20.7	25.5	24.8	25.2
(4) Students pick on each other a	an ure ume	60.0	33.3	48.1	42.6	43.7	46.1	45.1

Schools with 5 or fewer students will not be displayed.

. . .

63



Grade Twelve, 2000-01

(All values are percent agreeing with statements.)

District 5 - Baie Verte/Central/Connaigre

Number of Students

					Number of Students			
School #: 403	Lakeside Academy, Buchans		[N=18]		[N=650]	[]	N=6,028]	
SCHOOL IS A PLACE WHERE			SCHOOL			r	PROVINCE	
		Malaa			DICTRICT			T-4-1
STUDENT SATISFACTION			<u>Females</u>	<u>Total</u>	DISTRICT	Males	<u>Females</u>	<u>Total</u>
(1) I like to be		0.0	70.0	38.9	54.4	49.1	64.0	56.6
(2) I get enjoyment		25.0	60.0	44.4	43.1	44.8	54.6	49.8
(3) I feel great		14.3	30.0	23.5	44.6	42.6	53.5	48.3
(4) I really like to go		0.0	30.0	16.7	34.3	33.3	43.4	38.5
(5) learning is a lot of fun		12.5	40.0	27.8	47.1	41.2	50.9	46.1
(6) I feel happy		37.5	70.0	55.6	69.9	64.7	76.0	70.4
(7) I feel proud to be a student		62.5	80.0	72.2	64.6	57.3	74.5	66.1
STUDENT DISSATISFACTION			=0.0		40.0		44.0	40.7
(1) I feel restless		37.5	50.0	44.4	49.0	52.6	44.9	48.7
(2) there is nothing exciting to do		75.0	50.0	61.1	51.3	52.4	41.2	46.7
(3) I feel bored		87.5	55.6	70.6	60.4	65.3	55.8	60.4
(4) I feel sad		12.5	10.0	11.1	15.6	16.5	14.1	15.3
(5) I feel lonely		12.5	20.0	16.7	13.2	14.7	13.3	14.1
(6) I get upset		25.0	20.0	22.2	23.4	27.7	22.7	25.2
(7) You are bossed around too much		37.5	40.0	38.9	28.2	31.5	23.3	27.4
OPPORTUNITY TO LEARN								
(1) I am happy with how well I do		87.5	80.0	83.3	79.5	70.0	78.5	74.3
(2) I know the sorts of things I do well		100.0	90.0	94.4	88.9	85.2	89.7	87.4
(3) I know how to cope with the work		75.0	66.7	70.6	78.6	74.3	79.3	76.9
(4) I get satisfaction from the work I do		87.5	80.0	83.3	70.8	60.9	74.5	67.8
(5) I feel good about my work		87.5	80.0	83.3	73.5	66.0	79.4	72.7
(6) I can handle my school work		75.0	80.0	77.8	81.1	75.5	80.5	78.0
(7) the work I do is important to me		62.5	70.0	66.7	74.6	61.8	79.6	70.7
EXTENT TO WHICH SCHOOL IS USEFUL	-							
(1) I like to learn new things		100.0	100.0	100.0	90.6	84.3	91.2	87.8
(2) I find my work interesting		25.0	40.0	33.3	47.1	42.9	56.3	49.7
(3) I like all my subjects		0.0	30.0	16.7	42.1	35.6	48.0	41.8
(4) I am genuinely interested in my work		25.0	33.3	29.4	55.5	48.4	62.4	55.5
(5) I learn the things I need to know		87.5	60.0	72.2	73.3	68.5	75.0	71.9
(6) my friends and I get together on our ow	vn time to discuss what we learned in class	12.5	20.0	16.7	17.4	13.2	19.1	16.2
EXTENT TO WHICH STUDENT IDENTIFIE	ES WITH THE SCHOOL							
(1) I learn to get along with other people		87.5	100.0	94.4	87.1	84.5	89.9	87.2
	ts even though they may not be my friends	75.0	100.0	88.2	90.2	87.4	94.1	90.7
(3) I have lots of friends		87.5	80.0	83.3	89.3	87.9	92.3	90.1
(4) having different kinds of students in my		37.5	70.0	55.6	77.7	71.8	82.7	77.3
(5) you have to get along even with studen	•	37.5	80.0	61.1	57.6	48.8	57.4	53.3
(6) I sometimes wish I were different than I	I am	25.0	30.0	27.8	35.4	33.9	39.5	36.8
STUDENT' PERCEPTION OF THEIR OWN	STATUS WITHIN THE SCHOOL							
(1) I know that people think a lot of me		37.5	50.0	44.4	62.6	63.2	69.0	66.1
(2) people come to me for help		25.0	70.0	50.0	53.5	42.3	65.2	54.0
(3) I feel important		62.5	40.0	50.0	57.7	60.1	63.4	61.8
(4) people credit me for what I can do		75.0	66.7	70.6	69.5	65.3	73.3	69.3
(5) teachers ask me to help out		37.5	20.0	27.8	45.2	44.9	52.0	48.5
(6) people think I can do a lot of things		50.0	30.0	38.9	67.0	69.2	69.4	69.3
STUDENTS' PERCEPTION OF TEACHER	s	_						
(1) teachers treat me fairly in class		62.5	90.0	77.8	80.4	75.8	85.9	80.9
(2) teachers listen to what I have to say		87.5	50.0	66.7	72.2	69.9	79.6	74.8
(3) teachers are usually fair		87.5	80.0	83.3	75.7	71.1	78.5	74.9
(4) teachers give me the marks I deserve		100.0	60.0	77.8	82.7	73.8	82.8	78.4
(5) teachers help me to do my best		100.0	90.0	94.4	76.6	69.3	78.3	73.9
(6) I like my teachers		75.0	100.0	88.9	79.6	70.9	84.3	77.7
SAFETY AND SECURITY								
(1) I feel safe from personal harm		100.0	50.0	72.2	82.6	78.8	83.0	80.9
(2) I'm afraid I might be hurt		12.5	40.0	27.8	8.8	9.2	8.4	9.0
(3) Students seem to hurt each other a lot		37.5	60.0	50.0	20.7	25.5	24.8	25.2
(4) Students pick on each other all the time	e	37.5	70.0	55.6	42.6	43.7	46.1	45.1

Schools with 5 or fewer students will not be displayed.

64



Grade Twelve, 2000-01

(All values are percent agreeing with statements.)

District 5 - Baie Verte/Central/Connaigre

Number of Students

					Number of Students			
School #: 402	Leo Burke Academy, Bishop's Falls		[N=54]		[N=650]	[1	N=6,028]	
SCHOOL IS A PLACE WHERE			SCHOOL				PROVINCE	
					DIOTRIOT			T
STUDENT SATISFACTION			<u>Females</u>	<u>Total</u>	DISTRICT	<u>Males</u>	<u>Females</u>	<u>Total</u>
(1) I like to be		36.7	79.2	55.6	54.4	49.1	64.0	56.6
(2) I get enjoyment		30.0	58.3	42.6	43.1	44.8	54.6	49.8
(3) I feel great		26.7	54.2	38.9	44.6	42.6	53.5	48.3
(4) I really like to go		24.1	50.0	35.8	34.3	33.3	43.4	38.5
(5) learning is a lot of fun		34.5	41.7	37.7	47.1	41.2	50.9	46.1
(6) I feel happy		58.6	87.5	71.7	69.9	64.7	76.0	70.4
(7) I feel proud to be a student		37.9	66.7	50.9	64.6	57.3	74.5	66.1
STUDENT DISSATISFACTION								
(1) I feel restless		73.3	58.3	66.7	49.0	52.6	44.9	48.7
(2) there is nothing exciting to do		57.1	50.0	53.8	51.3	52.4	41.2	46.7
(3) I feel bored		69.0	58.3	64.2	60.4	65.3	55.8	60.4
(4) I feel sad		16.7	16.7	16.7	15.6	16.5	14.1	15.3
(5) I feel lonely		20.7	18.2	19.6	13.2	14.7	13.3	14.1
(6) I get upset		33.3	26.1	30.2	23.4	27.7	22.7	25.2
(7) You are bossed around too mud	ch	33.3	25.0	29.6	28.2	31.5	23.3	27.4
OPPORTUNITY TO LEARN								
(1) I am happy with how well I do		83.3	91.7	87.0	79.5	70.0	78.5	74.3
(2) I know the sorts of things I do w	rell	86.2	83.3	84.9	88.9	85.2	89.7	87.4
(3) I know how to cope with the wor	rk	72.4	87.5	79.2	78.6	74.3	79.3	76.9
(4) I get satisfaction from the work	l do	60.0	82.6	69.8	70.8	60.9	74.5	67.8
(5) I feel good about my work		50.0	87.5	66.7	73.5	66.0	79.4	72.7
(6) I can handle my school work		70.0	83.3	75.9	81.1	75.5	80.5	78.0
(7) the work I do is important to me		53.3	87.5	68.5	74.6	61.8	79.6	70.7
EXTENT TO WHICH SCHOOL IS U	ICECIII							
(1) I like to learn new things	SEPUL	83.3	100.0	90.7	90.6	84.3	91.2	87.8
(2) I find my work interesting		30.0	45.8	37.0	47.1	42.9	56.3	49.7
(3) I like all my subjects								
	work	18.5	54.2	35.3	42.1	35.6	48.0	41.8
(4) I am genuinely interested in my		31.0	54.2	41.5	55.5	48.4	62.4	55.5
(5) I learn the things I need to know	o our own time to discuss what we learned in class	60.0 3.4	70.8 16.7	64.8 9.4	73.3 17.4	68.5 13.2	75.0 19.1	71.9 16.2
(b) my mends and i get together on	Tour own time to discuss what we learned in class	3.4	10.7	9.4	17.4	13.2	19.1	10.2
EXTENT TO WHICH STUDENT IDE		05.5	07.5	75.5	07.4	04.5	00.0	07.0
(1) I learn to get along with other pe	•	65.5	87.5	75.5	87.1	84.5	89.9	87.2
	students even though they may not be my friends	76.7	87.5	81.5	90.2	87.4	94.1	90.7
(3) I have lots of friends		82.8	83.3	83.0	89.3	87.9	92.3	90.1
· · ·	ts in my class helps me get along with everyone	51.9	83.3	66.7	77.7	71.8	82.7	77.3
(5) you have to get along even with		51.7	83.3	66.0	57.6	48.8	57.4	53.3
(6) I sometimes wish I were differer	nt than I am	33.3	33.3	33.3	35.4	33.9	39.5	36.8
	R OWN STATUS WITHIN THE SCHOOL							
(1) I know that people think a lot of	me	51.9	58.3	54.9	62.6	63.2	69.0	66.1
(2) people come to me for help		26.7	58.3	40.7	53.5	42.3	65.2	54.0
(3) I feel important		40.0	62.5	50.0	57.7	60.1	63.4	61.8
(4) people credit me for what I can	do	57.1	73.9	64.7	69.5	65.3	73.3	69.3
(5) teachers ask me to help out		44.8	41.7	43.4	45.2	44.9	52.0	48.5
(6) people think I can do a lot of thin	ngs	63.3	65.2	64.2	67.0	69.2	69.4	69.3
STUDENTS' PERCEPTION OF TEA	ACHERS							
(1) teachers treat me fairly in class		48.3	87.0	65.4	80.4	75.8	85.9	80.9
(2) teachers listen to what I have to	say	48.3	75.0	60.4	72.2	69.9	79.6	74.8
(3) teachers are usually fair		55.2	70.8	62.3	75.7	71.1	78.5	74.9
(4) teachers give me the marks I de	eserve	75.0	95.8	84.6	82.7	73.8	82.8	78.4
(5) teachers help me to do my best		56.7	75.0	64.8	76.6	69.3	78.3	73.9
(6) I like my teachers		60.0	91.3	73.6	79.6	70.9	84.3	77.7
SAFETY AND SECURITY								
(1) I feel safe from personal harm		73.3	91.7	81.5	82.6	78.8	83.0	80.9
(2) I'm afraid I might be hurt		20.0	4.2	13.0	8.8	9.2	8.4	9.0
(3) Students seem to hurt each other	er a lot	50.0	37.5	44.4	20.7	25.5	24.8	25.2
(4) Students pick on each other all		53.3	50.0	51.9	42.6	43.7	46.1	45.1
(, ===================================		55.5	55.0	01.0	12.0	10.7	10.1	10.1

Schools with 5 or fewer students will not be displayed.

65



Grade Twelve, 2000-01

(All values are percent agreeing with statements.)

District 5 - Baie Verte/Central/Connaigre

Number of Students

School #: 128	Long Island Academy, Beaumont					
		[N=5]	[N=650]	1]	l=6,028]	
SCHOOL IS A PLACE WHERE	School data with 5 or few	er students withheld SCHOOL	I for reasons of confi	•	ROVINCE	
STUDENT SATISFACTION	M	ales Females Total	DISTRICT	Males	<u>Females</u>	Total
(1) I like to be	_		54.4	49.1	64.0	56.6
(2) I get enjoyment			43.1	44.8	54.6	49.8
(3) I feel great			44.6	42.6	53.5	48.3
(4) I really like to go			34.3	33.3	43.4	38.5
(5) learning is a lot of fun			47.1	41.2	50.9	46.1
(6) I feel happy			69.9	64.7	76.0	70.4
(7) I feel proud to be a student			64.6	57.3	74.5	66.1
STUDENT DISSATISFACTION						
(1) I feel restless			49.0	52.6	44.9	48.7
(2) there is nothing exciting to do			51.3	52.4	41.2	46.7
(3) I feel bored			60.4	65.3	55.8	60.4
(4) I feel sad			15.6	16.5	14.1	15.3
(5) I feel lonely			13.2	14.7	13.3	14.1
(6) I get upset			23.4	27.7	22.7	25.2
(7) You are bossed around too much			28.2	31.5	23.3	27.4
OPPORTUNITY TO LEARN						
(1) I am happy with how well I do			79.5	70.0	78.5	74.3
(2) I know the sorts of things I do well			88.9	85.2	89.7	87.4
(3) I know how to cope with the work			78.6	74.3	79.3	76.9
(4) I get satisfaction from the work I do			70.8	60.9	74.5	67.8
(5) I feel good about my work			73.5	66.0	79.4	72.7
(6) I can handle my school work			81.1	75.5	80.5	78.0
(7) the work I do is important to me			74.6	61.8	79.6	70.7
EXTENT TO WHICH SCHOOL IS USEFU						
(1) I like to learn new things	' L		90.6	84.3	91.2	87.8
(2) I find my work interesting			47.1	42.9	56.3	49.7
(3) I like all my subjects			42.1	35.6	48.0	41.8
(4) I am genuinely interested in my work			55.5	48.4	62.4	55.5
(5) I learn the things I need to know			73.3	68.5	75.0	71.9
. ,	wn time to discuss what we learned in class		17.4	13.2	19.1	16.2
EXTENT TO WHICH STUDENT IDENTIFI	IES WITH THE SCHOOL					
(1) I learn to get along with other people	ES WITH THE SCHOOL		87.1	84.5	89.9	87.2
	nts even though they may not be my friends		90.2	87.4	94.1	90.7
(3) I have lots of friends	the even though they may het be my monde		89.3	87.9	92.3	90.1
* *	ny class helps me get along with everyone		77.7	71.8	82.7	77.3
(5) you have to get along even with stude			57.6	48.8	57.4	53.3
(6) I sometimes wish I were different than	· ·		35.4	33.9	39.5	36.8
(b) I sometimes wish I were different triain	i i am		55.4	33.3	33.3	30.0
STUDENT' PERCEPTION OF THEIR OW (1) I know that people think a lot of me	N STATUS WITHIN THE SCHOOL		62.6	63.2	60.0	66.1
(2) people come to me for help			62.6 53.5	42.3	69.0 65.2	66.1 54.0
(3) I feel important			57.7	60.1	63.4	61.8
(4) people credit me for what I can do			69.5	65.3	73.3	69.3
(5) teachers ask me to help out			45.2	44.9	52.0	48.5
(6) people think I can do a lot of things			67.0	69.2	69.4	69.3
() .			00	00.2		00.0
STUDENTS' PERCEPTION OF TEACHER (1) teachers treat me fairly in class	къ		00.4	7F 0	0F 0	90.0
• •			80.4	75.8	85.9	80.9
(2) teachers listen to what I have to say			72.2	69.9	79.6	74.8
(3) teachers are usually fair(4) teachers give me the marks I deserve			75.7	71.1	78.5	74.9
(5) teachers help me to do my best			82.7 76.6	73.8 69.3	82.8 78.3	78.4 73.9
(6) I like my teachers			76.6 79.6	70.9	76.3 84.3	73.9 77.7
			75.0	10.3	57.0	
SAFETY AND SECURITY (1) I feel safe from personal harm			82.6	78.8	83.0	80.9
(2) I'm afraid I might be hurt			8.8	9.2	8.4	9.0
(3) Students seem to hurt each other a lo	t		20.7	25.5	24.8	25.2
(4) Students pick on each other all the time	ne		42.6	43.7	46.1	45.1

Schools with 5 or fewer students will not be displayed.

66



Grade Twelve, 2000-01

(All values are percent agreeing with statements.)

District 5 - Baie Verte/Central/Connaigre

Number of Students

					Number of Students			
School #: 158	MSB Regional Academy, Middle Arm		[N=15]		[N=650]		N=6,028]	
SCHOOL IS A PLACE WHERE			SCHOOL				PROVINCE	
		Mala			DIOTRIOT			T
STUDENT SATISFACTION			<u>Females</u>	<u>Total</u>	DISTRICT	<u>Males</u>	<u>Females</u>	<u>Total</u>
(1) I like to be		37.5	100.0	66.7	54.4	49.1	64.0	56.6
(2) I get enjoyment		50.0	42.9	46.7	43.1	44.8	54.6	49.8
(3) I feel great		50.0	42.9	46.7	44.6	42.6	53.5	48.3
(4) I really like to go		50.0	28.6	40.0	34.3	33.3	43.4	38.5
(5) learning is a lot of fun		50.0	57.1	53.3	47.1	41.2	50.9	46.1
(6) I feel happy		50.0	57.1	53.3	69.9	64.7	76.0	70.4
(7) I feel proud to be a student		62.5	28.6	46.7	64.6	57.3	74.5	66.1
STUDENT DISSATISFACTION		57. 4	40.0	50.0	40.0	50.0	44.0	40.7
(1) I feel restless		57.1	42.9	50.0	49.0	52.6	44.9	48.7
(2) there is nothing exciting to do		87.5	71.4	80.0	51.3	52.4	41.2	46.7
(3) I feel bored		75.0	57.1	66.7	60.4	65.3	55.8	60.4
(4) I feel sad		12.5	42.9	26.7	15.6	16.5	14.1	15.3
(5) I feel lonely		37.5	28.6	33.3	13.2	14.7	13.3	14.1
(6) I get upset		37.5	28.6	33.3	23.4	27.7	22.7	25.2
(7) You are bossed around too much	1	50.0	57.1	53.3	28.2	31.5	23.3	27.4
OPPORTUNITY TO LEARN		05.7	F7.4	74.4	70.5	70.0	70.5	740
(1) I am happy with how well I do		85.7	57.1	71.4	79.5	70.0	78.5	74.3
(2) I know the sorts of things I do we		100.0	85.7	93.3	88.9	85.2	89.7	87.4
(3) I know how to cope with the work		87.5	66.7	78.6	78.6	74.3	79.3	76.9
(4) I get satisfaction from the work I	uo	87.5	42.9	66.7	70.8	60.9	74.5	67.8
(5) I feel good about my work		75.0	71.4	73.3	73.5	66.0	79.4	72.7
(6) I can handle my school work		100.0	100.0	100.0	81.1	75.5	80.5	78.0
(7) the work I do is important to me		62.5	100.0	80.0	74.6	61.8	79.6	70.7
EXTENT TO WHICH SCHOOL IS US	BEFUL							
(1) I like to learn new things		87.5	100.0	93.3	90.6	84.3	91.2	87.8
(2) I find my work interesting		37.5	42.9	40.0	47.1	42.9	56.3	49.7
(3) I like all my subjects		37.5	28.6	33.3	42.1	35.6	48.0	41.8
(4) I am genuinely interested in my v	vork	50.0	57.1	53.3	55.5	48.4	62.4	55.5
(5) I learn the things I need to know		85.7	57.1	71.4	73.3	68.5	75.0	71.9
(6) my friends and I get together on (our own time to discuss what we learned in class	12.5	57.1	33.3	17.4	13.2	19.1	16.2
EXTENT TO WHICH STUDENT IDEN								
(1) I learn to get along with other peo		87.5	71.4	80.0	87.1	84.5	89.9	87.2
	students even though they may not be my friends	87.5	85.7	86.7	90.2	87.4	94.1	90.7
(3) I have lots of friends		87.5	50.0	71.4	89.3	87.9	92.3	90.1
· ·	in my class helps me get along with everyone	50.0	57.1	53.3	77.7	71.8	82.7	77.3
(5) you have to get along even with s	,	62.5	71.4	66.7	57.6	48.8	57.4	53.3
(6) I sometimes wish I were different	than I am	37.5	57.1	46.7	35.4	33.9	39.5	36.8
	OWN STATUS WITHIN THE SCHOOL		F- 4	57 <i>'</i>	00.0	00.0	00.0	00.4
(1) I know that people think a lot of n	ne e	57.1	57.1	57.1	62.6	63.2	69.0	66.1
(2) people come to me for help		37.5	83.3	57.1	53.5	42.3	65.2	54.0
(3) I feel important		75.0	42.9	60.0	57.7	60.1	63.4	61.8
(4) people credit me for what I can d	0	50.0	42.9	46.7	69.5	65.3	73.3	69.3
(5) teachers ask me to help out(6) people think I can do a lot of thing	ne	37.5 85.7	42.9 85.7	40.0 85.7	45.2 67.0	44.9 69.2	52.0 69.4	48.5 69.3
.,		00.1	55.1	55.7	07.0	UJ.Z	JJ. 1	03.0
STUDENTS' PERCEPTION OF TEAC (1) teachers treat me fairly in class	CHERS	87.5	57.1	73.3	80.4	75.8	85.9	80.9
(2) teachers listen to what I have to s	sav	50.0	57.1 57.1	53.3	72.2	69.9	79.6	74.8
(3) teachers are usually fair	-u,	37.5	57.1 57.1	46.7	75.7	71.1	79.6 78.5	74.6 74.9
(4) teachers give me the marks I des	serve	75.0	42.9	60.0	82.7	73.8	82.8	74.9 78.4
(5) teachers help me to do my best		75.0	14.3	42.9	76.6	69.3	78.3	73.9
(6) I like my teachers		71.4 71.4	42.9	42.9 57.1	79.6	70.9	76.3 84.3	73.9 77.7
CAEETY AND CECURITY								
SAFETY AND SECURITY (1) I feel safe from personal harm		87.5	85.7	86.7	82.6	78.8	83.0	80.9
(2) I'm afraid I might be hurt		87.5 25.0	85.7 14.3	20.0	82.6 8.8	78.8 9.2	83.0 8.4	9.0
(3) Students seem to hurt each other	r a lot	25.0 37.5	42.9	40.0	o.o 20.7	9.2 25.5	0.4 24.8	9.0 25.2
(4) Students pick on each other all the								
(4) Gradents plot on each other all th	io uno	37.5	85.7	60.0	42.6	43.7	46.1	45.1

Schools with 5 or fewer students will not be displayed.

67



Grade Twelve, 2000-01

(All values are percent agreeing with statements.)

District 5 - Baie Verte/Central/Connaigre

Number of Students

					Number of Students			
School #: 163	Point Leamington Academy, Point Leaming	gton	[N=21]		[N=650]		N=6,028]	
SCHOOL IS A PLACE WHERE			[14-21]		[14-050]	Ľ	14-0,020]	
OCHOOL IS AT LAGE WHERE			SCHOOL	-		F	PROVINCE	
STUDENT SATISFACTION		<u>Males</u>	<u>Females</u>	<u>Total</u>	DISTRICT	<u>Males</u>	<u>Females</u>	<u>Total</u>
(1) I like to be		46.2	28.6	40.0	54.4	49.1	64.0	56.6
(2) I get enjoyment		61.5	37.5	52.4	43.1	44.8	54.6	49.8
(3) I feel great		30.8	25.0	28.6	44.6	42.6	53.5	48.3
(4) I really like to go		15.4	12.5	14.3	34.3	33.3	43.4	38.5
(5) learning is a lot of fun		41.7	50.0	45.0	47.1	41.2	50.9	46.1
(6) I feel happy		92.3	75.0	85.7	69.9	64.7	76.0	70.4
(7) I feel proud to be a student		76.9	87.5	81.0	64.6	57.3	74.5	66.1
CTUDENT DISCATISEA CTION								
STUDENT DISSATISFACTION (1) I feel restless		50.0	62.5	55.0	49.0	52.6	44.9	48.7
* *								
(2) I feel based		38.5	50.0	42.9	51.3	52.4	41.2	46.7
(3) I feel bored		76.9	62.5	71.4	60.4	65.3	55.8	60.4
(4) I feel sad		0.0	25.0	9.5	15.6	16.5	14.1	15.3
(5) I feel lonely		0.0	50.0	19.0	13.2	14.7	13.3	14.1
(6) I get upset		15.4	57.1	30.0	23.4	27.7	22.7	25.2
(7) You are bossed around too much		23.1	25.0	23.8	28.2	31.5	23.3	27.4
OPPORTUNITY TO LEARN								
(1) I am happy with how well I do		69.2	57.1	65.0	79.5	70.0	78.5	74.3
(2) I know the sorts of things I do well		66.7	100.0	80.0	88.9	85.2	89.7	87.4
(3) I know how to cope with the work		84.6	25.0	61.9	78.6	74.3	79.3	76.9
(4) I get satisfaction from the work I do		76.9	75.0	76.2	70.8	60.9	74.5	67.8
(5) I feel good about my work		75.0	87.5	80.0	73.5	66.0	79.4	72.7
(6) I can handle my school work		84.6	50.0	71.4	81.1	75.5	80.5	78.0
(7) the work I do is important to me		61.5	75.0	66.7	74.6	61.8	79.6	70.7
EXTENT TO WHICH SCHOOL IS USEF (1) I like to learn new things	FUL .	76.9	100.0	85.7	90.6	84.3	91.2	87.8
(2) I find my work interesting					47.1			49.7
· · · · · · · · · · · · · · · · · · ·		46.2	37.5	42.9		42.9	56.3	
(3) I like all my subjects	1.	38.5	37.5	38.1	42.1	35.6	48.0	41.8
(4) I am genuinely interested in my worl	K	53.8	50.0	52.4	55.5	48.4	62.4	55.5
(5) I learn the things I need to know		83.3	87.5	85.0	73.3	68.5	75.0	71.9
(6) my friends and I get together on our	own time to discuss what we learned in class	7.7	25.0	14.3	17.4	13.2	19.1	16.2
EXTENT TO WHICH STUDENT IDENTI	FIES WITH THE SCHOOL							
(1) I learn to get along with other people	9	100.0	100.0	100.0	87.1	84.5	89.9	87.2
(2) I can get along with most of the stud	dents even though they may not be my friends	100.0	100.0	100.0	90.2	87.4	94.1	90.7
(3) I have lots of friends		81.8	100.0	89.5	89.3	87.9	92.3	90.1
(4) having different kinds of students in	my class helps me get along with everyone	92.3	87.5	90.5	77.7	71.8	82.7	77.3
(5) you have to get along even with stud		38.5	62.5	47.6	57.6	48.8	57.4	53.3
(6) I sometimes wish I were different that	•	30.8	37.5	33.3	35.4	33.9	39.5	36.8
STUDENT' PERCEPTION OF THEIR O' (1) I know that people think a lot of me	WN STATUS WITHIN THE SCHOOL	69.2	87.5	76.2	62.6	62.2	69.0	66.1
						63.2		
(2) people come to me for help		38.5	50.0	42.9	53.5	42.3	65.2	54.0
(3) I feel important		61.5	62.5	61.9	57.7	60.1	63.4	61.8
(4) people credit me for what I can do		75.0	75.0	75.0	69.5	65.3	73.3	69.3
(5) teachers ask me to help out		46.2	50.0	47.6	45.2	44.9	52.0	48.5
(6) people think I can do a lot of things		84.6	50.0	71.4	67.0	69.2	69.4	69.3
STUDENTS' PERCEPTION OF TEACH	ERS							
(1) teachers treat me fairly in class		84.6	75.0	81.0	80.4	75.8	85.9	80.9
(2) teachers listen to what I have to say	•	69.2	62.5	66.7	72.2	69.9	79.6	74.8
(3) teachers are usually fair		92.3	62.5	81.0	75.7	71.1	78.5	74.9
(4) teachers give me the marks I deserve	ve	76.9	75.0	76.2	82.7	73.8	82.8	78.4
(5) teachers help me to do my best		61.5	87.5	71.4	76.6	69.3	78.3	73.9
(6) I like my teachers		84.6	75.0	81.0	79.6	70.9	84.3	77.7
SAFETY AND SECURITY								
(1) I feel safe from personal harm		76.9	87.5	81.0	82.6	78.8	83.0	80.9
(2) I'm afraid I might be hurt		76.9 7.7					8.4	
- · ·	lot		12.5	9.5	8.8	9.2		9.0
(3) Students seem to hurt each other a		7.7	12.5	9.5	20.7	25.5	24.8	25.2
(4) Students pick on each other all the t	ume	23.1	50.0	33.3	42.6	43.7	46.1	45.1

Schools with 5 or fewer students will not be displayed.

68



Grade Twelve, 2000-01

(All values are percent agreeing with statements.)

District 5 - Baie Verte/Central/Connaigre

Number of Students

School #: 174	St. Peter's Academy, Westport					
		[N=4]	[N=650]	-	=6,028]	
SCHOOL IS A PLACE WHERE	School data with 5 or few	er students withl SCHOOL	held for reasons of conf		ROVINCE	
STUDENT SATISFACTION	<u>Ma</u>	les Females To	tal <u>DISTRICT</u>	<u>Males</u>	<u>Females</u>	<u>Total</u>
(1) I like to be			54.4	49.1	64.0	56.6
(2) I get enjoyment			43.1	44.8	54.6	49.8
(3) I feel great			44.6	42.6	53.5	48.3
(4) I really like to go			34.3	33.3	43.4	38.5
(5) learning is a lot of fun			47.1	41.2	50.9	46.1
(6) I feel happy			69.9	64.7	76.0	70.4
(7) I feel proud to be a student			64.6	57.3	74.5	66.1
STUDENT DISSATISFACTION			40.0	50.0	44.0	40.7
(1) I feel restless(2) there is nothing exciting to do			49.0 51.3	52.6 52.4	44.9 41.2	48.7 46.7
(3) I feel bored			60.4	65.3	55.8	60.4
(4) I feel sad			15.6	16.5	14.1	15.3
(5) I feel lonely			13.2	14.7	13.3	14.1
(6) I get upset			23.4	27.7	22.7	25.2
(7) You are bossed around too much			28.2	31.5	23.3	27.4
OPPORTUNITY TO LEARN						
(1) I am happy with how well I do			79.5	70.0	78.5	74.3
(2) I know the sorts of things I do well			88.9	85.2	89.7	87.4
(3) I know how to cope with the work			78.6	74.3	79.3	76.9
(4) I get satisfaction from the work I do			70.8	60.9	74.5	67.8
(5) I feel good about my work			73.5	66.0	79.4	72.7
(6) I can handle my school work			81.1	75.5	80.5	78.0
(7) the work I do is important to me			74.6	61.8	79.6	70.7
EXTENT TO WHICH SCHOOL IS USEF	UL					
(1) I like to learn new things			90.6	84.3	91.2	87.8
(2) I find my work interesting			47.1	42.9	56.3	49.7
(3) I like all my subjects			42.1	35.6	48.0	41.8
(4) I am genuinely interested in my work			55.5	48.4	62.4	55.5
(5) I learn the things I need to know(6) my friends and I get together on our	own time to discuss what we learned in class		73.3 17.4	68.5 13.2	75.0 19.1	71.9 16.2
(1) I learn to get along with other people			87.1	84.5	89.9	87.2
	ents even though they may not be my friends		90.2	87.4	94.1	90.7
(3) I have lots of friends	chis even though they may not be my mends		89.3	87.9	92.3	90.1
	my class helps me get along with everyone		77.7	71.8	82.7	77.3
(5) you have to get along even with stud			57.6	48.8	57.4	53.3
(6) I sometimes wish I were different that	· · ·		35.4	33.9	39.5	36.8
CTUDENTI DEDCEDTION OF THEIR OV	AND CTATUS WITHIN THE SCHOOL					
STUDENT' PERCEPTION OF THEIR OV (1) I know that people think a lot of me	WN STATUS WITHIN THE SCHOOL		62.6	63.2	69.0	66.1
(2) people come to me for help			53.5	42.3	65.2	54.0
(3) I feel important			57.7	60.1	63.4	61.8
(4) people credit me for what I can do			69.5	65.3	73.3	69.3
(5) teachers ask me to help out			45.2	44.9	52.0	48.5
(6) people think I can do a lot of things			67.0	69.2	69.4	69.3
STUDENTS' PERCEPTION OF TEACHE	ERS					
(1) teachers treat me fairly in class			80.4	75.8	85.9	80.9
(2) teachers listen to what I have to say			72.2	69.9	79.6	74.8
(3) teachers are usually fair	_		75.7	71.1	78.5	74.9
(4) teachers give me the marks I deserv	e		82.7	73.8	82.8	78.4
(5) teachers help me to do my best(6) I like my teachers			76.6 79.6	69.3 70.9	78.3 84.3	73.9 77.7
					-	
SAFETY AND SECURITY (1) I feel safe from personal harm			82.6	78.8	83.0	80.9
(2) I'm afraid I might be hurt			8.8	9.2	8.4	9.0
(3) Students seem to hurt each other a leach	ot		20.7	25.5	24.8	25.2
(4) Students pick on each other all the ti	me		42.6	43.7	46.1	45.1

Schools with 5 or fewer students will not be displayed.

69



Grade Twelve, 2000-01

(All values are percent agreeing with statements.)

District 5 - Baie Verte/Central/Connaigre

Number of Students

School #: 165	St. Stephen's AG, Rencontre East					
3011001 #. 103	or. Stephen's AO, Rencontre Last	[N=7]	[N=650]	1]	I=6,028]	
SCHOOL IS A PLACE WHERE	School data with 5	or fewer students withheld fo SCHOOL	r reasons of con		ROVINCE	
STUDENT SATISFACTION		Males Females Total	DISTRICT	<u>Males</u>	Females	Total
(1) I like to be		100.0	54.4	49.1	64.0	56.6
(2) I get enjoyment		71.4	43.1	44.8	54.6	49.8
(3) I feel great		83.3	44.6	42.6	53.5	48.3
(4) I really like to go		83.3	34.3	33.3	43.4	38.5
(5) learning is a lot of fun		80.0	47.1	41.2	50.9	46.1
(6) I feel happy		100.0	69.9	64.7	76.0	70.4
(7) I feel proud to be a student		85.7	64.6	57.3	74.5	66.1
STUDENT DISSATISFACTION (1) I feel restless		28.6	49.0	52.6	44.9	48.7
(2) there is nothing exciting to do		42.9	51.3	52.4	41.2	46.7
(3) I feel bored		28.6	60.4	65.3	55.8	60.4
(4) I feel sad		14.3	15.6	16.5	14.1	15.3
(5) I feel lonely		28.6	13.2	14.7	13.3	14.1
(6) I get upset		14.3	23.4	27.7	22.7	25.2
(7) You are bossed around too much		14.3	28.2	31.5	23.3	27.4
•		11.0	20.2	01.0	20.0	27
OPPORTUNITY TO LEARN		100.0	70 F	70.0	70 F	74.0
(1) I am happy with how well I do		100.0	79.5	70.0	78.5	74.3
(2) I know the sorts of things I do well		85.7	88.9	85.2	89.7	87.4
(3) I know how to cope with the work		100.0	78.6	74.3	79.3	76.9
(4) I get satisfaction from the work I do		85.7	70.8	60.9	74.5	67.8
(5) I feel good about my work		71.4	73.5	66.0	79.4	72.7
(6) I can handle my school work		100.0	81.1	75.5	80.5	78.0
(7) the work I do is important to me		100.0	74.6	61.8	79.6	70.7
EXTENT TO WHICH SCHOOL IS USEF	UL	05.7		24.2	24.0	
(1) I like to learn new things		85.7	90.6	84.3	91.2	87.8
(2) I find my work interesting		100.0	47.1	42.9	56.3	49.7
(3) I like all my subjects		60.0	42.1	35.6	48.0	41.8
(4) I am genuinely interested in my work	K.	85.7	55.5	48.4	62.4	55.5
(5) I learn the things I need to know (6) my friends and I get together on our	own time to discuss what we learned in class	100.0 28.6	73.3 17.4	68.5 13.2	75.0 19.1	71.9 16.2
		20.0	17.4	13.2	19.1	10.2
EXTENT TO WHICH STUDENT IDENTII		400.0	07.4	0.4.5		
(1) I learn to get along with other people		100.0	87.1	84.5	89.9	87.2
	lents even though they may not be my friends	100.0	90.2	87.4	94.1	90.7
(3) I have lots of friends	and the state of t	100.0	89.3	87.9	92.3	90.1
· · ·	my class helps me get along with everyone	100.0	77.7	71.8	82.7	77.3
(5) you have to get along even with stud		71.4	57.6	48.8	57.4	53.3
(6) I sometimes wish I were different that	an I am	0.0	35.4	33.9	39.5	36.8
STUDENT' PERCEPTION OF THEIR ON	WN STATUS WITHIN THE SCHOOL	05.7	00.0	00.0	00.0	00.4
(1) I know that people think a lot of me		85.7	62.6	63.2	69.0	66.1
(2) people come to me for help		50.0	53.5	42.3	65.2	54.0
(3) I feel important		85.7	57.7	60.1	63.4	61.8
(4) people credit me for what I can do		66.7	69.5	65.3	73.3	69.3
(5) teachers ask me to help out		42.9	45.2	44.9	52.0	48.5
(6) people think I can do a lot of things		85.7	67.0	69.2	69.4	69.3
STUDENTS' PERCEPTION OF TEACH	ERS					
(1) teachers treat me fairly in class		83.3	80.4	75.8	85.9	80.9
(2) teachers listen to what I have to say		85.7	72.2	69.9	79.6	74.8
(3) teachers are usually fair		85.7	75.7	71.1	78.5	74.9
(4) teachers give me the marks I deserve	/e	100.0	82.7	73.8	82.8	78.4
(5) teachers help me to do my best		100.0	76.6	69.3	78.3	73.9
(6) I like my teachers		100.0	79.6	70.9	84.3	77.7
SAFETY AND SECURITY			22.5	- 0 -	66.5	25.5
(1) I feel safe from personal harm		100.0	82.6	78.8	83.0	80.9
(2) I'm afraid I might be hurt		14.3	8.8	9.2	8.4	9.0
(3) Students seem to hurt each other a		0.0	20.7	25.5	24.8	25.2
(4) Students pick on each other all the t	ime	57.1	42.6	43.7	46.1	45.1

Schools with 5 or fewer students will not be displayed.

70



Grade Twelve, 2000-01

(All values are percent agreeing with statements.)

District 5 - Baie Verte/Central/Connaigre

Number of Students

					Number of Students			
School #: 152	Valmont Academy, King's Point		[N=26]		[N=650]	1]	N=6,028]	
SCHOOL IS A PLACE WHERE			SCHOOL			Р	ROVINCE	
STUDENT SATISFACTION		Males	Females	<u>Total</u>	DISTRICT	<u>Males</u>	Females	Total
(1) I like to be		46.2	76.9	61.5	54.4	49.1	64.0	56.6
(2) I get enjoyment		33.3	76.9 75.0	54.2	43.1	44.8	54.6	49.8
(3) I feel great		75.0	61.5	68.0	44.6	42.6	53.5	48.3
(4) I really like to go		38.5	69.2	53.8	34.3	33.3	43.4	38.5
(5) learning is a lot of fun		76.9	53.8	65.4	47.1	41.2	50.9	46.1
(6) I feel happy		61.5	69.2	65.4	69.9	64.7	76.0	70.4
(7) I feel proud to be a student		61.5	92.3	76.9	64.6	57.3	74.5	66.1
STUDENT DISSATISFACTION								
(1) I feel restless		38.5	30.8	34.6	49.0	52.6	44.9	48.7
(2) there is nothing exciting to o	lo	53.8	30.8	42.3	51.3	52.4	41.2	46.7
(3) I feel bored		69.2	53.8	61.5	60.4	65.3	55.8	60.4
(4) I feel sad		0.0	8.3	4.0	15.6	16.5	14.1	15.3
(5) I feel lonely		0.0	7.7	3.8	13.2	14.7	13.3	14.1
(6) I get upset		30.8	16.7	24.0	23.4	27.7	22.7	25.2
(7) You are bossed around too	much	46.2	38.5	42.3	28.2	31.5	23.3	27.4
OPPORTUNITY TO LEARN								
(1) I am happy with how well I o		92.3	92.3	92.3	79.5	70.0	78.5	74.3
(2) I know the sorts of things I d		84.6	92.3	88.5	88.9	85.2	89.7	87.4
(3) I know how to cope with the		92.3	84.6	88.5	78.6	74.3	79.3	76.9
(4) I get satisfaction from the we	ork I do	84.6	84.6	84.6	70.8	60.9	74.5	67.8
(5) I feel good about my work		76.9	84.6	80.8	73.5	66.0	79.4	72.7
(6) I can handle my school work	<	92.3	100.0	96.2	81.1	75.5	80.5	78.0
(7) the work I do is important to	me	84.6	76.9	80.8	74.6	61.8	79.6	70.7
EXTENT TO WHICH SCHOOL	IS USEFUL							
(1) I like to learn new things		100.0	84.6	92.3	90.6	84.3	91.2	87.8
(2) I find my work interesting		53.8	53.8	53.8	47.1	42.9	56.3	49.7
(3) I like all my subjects		46.2	46.2	46.2	42.1	35.6	48.0	41.8
(4) I am genuinely interested in	•	53.8	84.6	69.2	55.5	48.4	62.4	55.5
(5) I learn the things I need to k		84.6	69.2	76.9	73.3	68.5	75.0	71.9
(6) my friends and I get togethe	or on our own time to discuss what we learned in class	23.1	23.1	23.1	17.4	13.2	19.1	16.2
EXTENT TO WHICH STUDENT (1) I learn to get along with other	IDENTIFIES WITH THE SCHOOL	100.0	84.6	92.3	87.1	84.5	89.9	87.2
	the students even though they may not be my friends	100.0	92.3	96.2	90.2	87.4	94.1	90.7
(3) I have lots of friends	the stadents even though they may not be my menas	91.7	100.0	95.8	89.3	87.9	92.3	90.1
* *	dents in my class helps me get along with everyone	92.3	92.3	92.3	77.7	71.8	92.3 82.7	77.3
(5) you have to get along even		53.8	92.3 46.2	92.3 50.0	57.6	48.8	57.4	53.3
(6) I sometimes wish I were diff	•	15.4	41.7	28.0	35.4			
(o) i sometimes wish i were din	erent man i am	15.4	41.7	26.0	35.4	33.9	39.5	36.8
	HEIR OWN STATUS WITHIN THE SCHOOL							
(1) I know that people think a lo	t of me	69.2	76.9	73.1	62.6	63.2	69.0	66.1
(2) people come to me for help		53.8	76.9	65.4	53.5	42.3	65.2	54.0
(3) I feel important		76.9	76.9	76.9	57.7	60.1	63.4	61.8
(4) people credit me for what I		69.2	53.8	61.5	69.5	65.3	73.3	69.3
(5) teachers ask me to help out		61.5	53.8	57.7	45.2	44.9	52.0	48.5
(6) people think I can do a lot o	f things	69.2	46.2	57.7	67.0	69.2	69.4	69.3
STUDENTS' PERCEPTION OF		04.0	00.0	70.0	00.4	75.0	05.0	00.0
(1) teachers treat me fairly in cl		84.6	69.2	76.9	80.4	75.8	85.9	80.9
(2) teachers listen to what I hav	e to say	76.9	53.8	65.4	72.2	69.9	79.6	74.8
(3) teachers are usually fair	I. I	76.9	53.8	65.4	75.7	71.1	78.5	74.9
(4) teachers give me the marks		92.3	84.6	88.5	82.7	73.8	82.8	78.4
(5) teachers help me to do my b	Dest	76.9	69.2	73.1	76.6	69.3	78.3	73.9
(6) I like my teachers		69.2	69.2	69.2	79.6	70.9	84.3	77.7
SAFETY AND SECURITY (1) I feel safe from personal har	·m	92.3	76.9	84.6	82.6	78.8	83.0	80.9
(2) I'm afraid I might be hurt	III							
(3) Students seem to hurt each	other a lot	0.0 7.7	0.0 15.4	0.0 11.5	8.8	9.2 25.5	8.4	9.0
(4) Students pick on each other			15.4		20.7	25.5	24.8	25.2 45.1
(4) Gradents plot on each office	an are time	30.8	38.5	34.6	42.6	43.7	46.1	45.1

Schools with 5 or fewer students will not be displayed.

3/30/2004

Modification Date:

9:45:41AM

Modification Time:

Web Site: http://www.education.gov.nf.ca/sch_rep/2000/index.htm



Grade Twelve, 2000-01

(All values are percent agreeing with statements.)

District 5 - Baie Verte/Central/Connaigre

Number of Students

School #: 138	Victoria Academy, Gaultois					
	• •	[N=3]	[N=650]	1]	N=6,028]	
SCHOOL IS A PLACE WHERE	School data with 5	or fewer students withheld to SCHOOL	or reasons of conf		ROVINCE	
STUDENT SATISFACTION		Males Females Total	DISTRICT	Males	Females	Total
(1) I like to be		<u>ividioo</u> <u>romaioo</u> <u>rotar</u>	54.4	49.1	64.0	56.6
(2) I get enjoyment			43.1	44.8	54.6	49.8
(3) I feel great						
· ·			44.6	42.6	53.5	48.3
(4) I really like to go			34.3	33.3	43.4	38.5
(5) learning is a lot of fun			47.1	41.2	50.9	46.1
(6) I feel happy			69.9	64.7	76.0	70.4
(7) I feel proud to be a student			64.6	57.3	74.5	66.1
STUDENT DISSATISFACTION			40.0	50.0	44.0	40.7
(1) I feel restless			49.0	52.6	44.9	48.7
(2) there is nothing exciting to do			51.3	52.4	41.2	46.7
(3) I feel bored			60.4	65.3	55.8	60.4
(4) I feel sad			15.6	16.5	14.1	15.3
(5) I feel lonely			13.2	14.7	13.3	14.1
(6) I get upset			23.4	27.7	22.7	25.2
(7) You are bossed around too much			28.2	31.5	23.3	27.4
OPPORTUNITY TO LEARN						
(1) I am happy with how well I do			79.5	70.0	78.5	74.3
(2) I know the sorts of things I do well			88.9	85.2	89.7	87.4
(3) I know how to cope with the work			78.6	74.3	79.3	76.9
(4) I get satisfaction from the work I do			70.8	60.9	74.5	67.8
(5) I feel good about my work			73.5	66.0	79.4	72.7
(6) I can handle my school work			81.1	75.5	80.5	78.0
(7) the work I do is important to me			74.6	61.8	79.6	70.7
EXTENT TO WHICH SCHOOL IS USEFU	JL					
(1) I like to learn new things			90.6	84.3	91.2	87.8
(2) I find my work interesting			47.1	42.9	56.3	49.7
(3) I like all my subjects			42.1	35.6	48.0	41.8
(4) I am genuinely interested in my work			55.5	48.4	62.4	55.5
(5) I learn the things I need to know			73.3	68.5	75.0	71.9
(6) my friends and I get together on our of	own time to discuss what we learned in class		17.4	13.2	19.1	16.2
EXTENT TO WHICH STUDENT IDENTIF	FIES WITH THE SCHOOL					
(1) I learn to get along with other people			87.1	84.5	89.9	87.2
(2) I can get along with most of the stude	ents even though they may not be my friends		90.2	87.4	94.1	90.7
(3) I have lots of friends			89.3	87.9	92.3	90.1
	my class helps me get along with everyone		77.7	71.8	82.7	77.3
(5) you have to get along even with students			57.6	48.8	57.4	53.3
(6) I sometimes wish I were different that			35.4	33.9	39.5	36.8
(o) i sometimes wish i were different that	III alli		35.4	33.9	39.5	30.0
STUDENT' PERCEPTION OF THEIR OW (1) I know that people think a lot of me	VN STATUS WITHIN THE SCHOOL		62.6	62.2	60.0	66.1
(2) people come to me for help			53.5	63.2 42.3	69.0	66.1 54.0
					65.2	
(3) I feel important			57.7	60.1	63.4	61.8
(4) people credit me for what I can do			69.5	65.3	73.3	69.3
(5) teachers ask me to help out			45.2	44.9	52.0	48.5
(6) people think I can do a lot of things			67.0	69.2	69.4	69.3
STUDENTS' PERCEPTION OF TEACHE	RS					
(1) teachers treat me fairly in class			80.4	75.8	85.9	80.9
(2) teachers listen to what I have to say			72.2	69.9	79.6	74.8
(3) teachers are usually fair			75.7	71.1	78.5	74.9
(4) teachers give me the marks I deserve	е		82.7	73.8	82.8	78.4
(5) teachers help me to do my best			76.6	69.3	78.3	73.9
(6) I like my teachers			79.6	70.9	84.3	77.7
SAFETY AND SECURITY						
(1) I feel safe from personal harm			82.6	78.8	83.0	80.9
(2) I'm afraid I might be hurt			8.8	9.2	8.4	9.0
(3) Students seem to hurt each other a lo	ot		20.7	25.5	24.8	25.2
(4) Students pick on each other all the tir			42.6	43.7	46.1	45.1

Schools with 5 or fewer students will not be displayed.

72



Grade Twelve, 2000-01

(All values are percent agreeing with statements.)

District 6 - Lewisporte/Gander

Number of Students

				Number of Students			
School #: 180	A. R. Scammell Academy, Change Islands	[N=4]		[N=564]	1]	N=6,028]	
SCHOOL IS A PLACE WHERE	School data with 5 or	fewer students			dentiality		
		SCHOOL			Р	ROVINCE	
STUDENT SATISFACTION		Males Females	<u>Total</u>	DISTRICT	<u>Males</u>	<u>Females</u>	<u>Total</u>
(1) I like to be				50.7	49.1	64.0	56.6
(2) I get enjoyment				44.4	44.8	54.6	49.8
(3) I feel great				43.1	42.6	53.5	48.3
(4) I really like to go				37.0	33.3	43.4	38.5
(5) learning is a lot of fun				48.8	41.2	50.9	46.1
(6) I feel happy				67.7	64.7	76.0	70.4
(7) I feel proud to be a student				63.2	57.3	74.5	66.1
STUDENT DISSATISFACTION							
(1) I feel restless				51.3	52.6	44.9	48.7
(2) there is nothing exciting to do				47.8	52.4	41.2	46.7
(3) I feel bored				64.2	65.3	55.8	60.4
(4) I feel sad				15.6	16.5	14.1	15.3
(5) I feel lonely				15.9	14.7	13.3	14.1
(6) I get upset				26.8	27.7	22.7	25.2
(7) You are bossed around too much				23.6	31.5	23.3	27.4
OPPORTUNITY TO LEARN							
(1) I am happy with how well I do				77.4	70.0	78.5	74.3
(2) I know the sorts of things I do well				87.8	85.2	89.7	87.4
(3) I know how to cope with the work				77.2	74.3	79.3	76.9
(4) I get satisfaction from the work I do				68.8	60.9	74.5	67.8
(5) I feel good about my work				73.7	66.0	79.4	72.7
(6) I can handle my school work				80.8	75.5	80.5	78.0
(7) the work I do is important to me				72.5	61.8	79.6	70.7
EXTENT TO WHICH SCHOOL IS USEF							
(1) I like to learn new things	UL			90.4	84.3	91.2	87.8
(2) I find my work interesting				45.3	42.9	56.3	49.7
(3) I like all my subjects				39.5	35.6	48.0	41.8
(4) I am genuinely interested in my work	•			54.3	48.4	62.4	55.5
(5) I learn the things I need to know	<u> </u>			72.3	68.5	75.0	71.9
· ·	own time to discuss what we learned in class			17.1	13.2	19.1	16.2
EVIENT TO MUIOU OTUBENT IDENTIF	TIES WITH THE SOURCE						
(1) I learn to get along with other people				0E 0	0.1 E	89.9	97.2
	ents even though they may not be my friends			85.8	84.5		87.2
(3) I have lots of friends	ents even though they may not be my menus			90.6	87.4	94.1	90.7
. ,	my class helps me get along with everyone			92.7	87.9	92.3	90.1
(5) you have to get along even with stud	· · · · · · · · · · · · · · · · · · ·			74.2	71.8	82.7	77.3
())	•			53.4	48.8	57.4	53.3
(6) I sometimes wish I were different tha	ın ı am			40.6	33.9	39.5	36.8
STUDENT' PERCEPTION OF THEIR OV	NN STATUS WITHIN THE SCHOOL			o	0.7.7	0.5	a- /
(1) I know that people think a lot of me				65.4	63.2	69.0	66.1
(2) people come to me for help				51.8	42.3	65.2	54.0
(3) I feel important				62.3	60.1	63.4	61.8
(4) people credit me for what I can do				66.5	65.3	73.3	69.3
(5) teachers ask me to help out				46.8	44.9	52.0	48.5
(6) people think I can do a lot of things				67.5	69.2	69.4	69.3
STUDENTS' PERCEPTION OF TEACHE	ERS						
(1) teachers treat me fairly in class				82.0	75.8	85.9	80.9
(2) teachers listen to what I have to say				78.2	69.9	79.6	74.8
(3) teachers are usually fair				77.6	71.1	78.5	74.9
(4) teachers give me the marks I deserve	е			76.9	73.8	82.8	78.4
(5) teachers help me to do my best				74.4	69.3	78.3	73.9
(6) I like my teachers				77.9	70.9	84.3	77.7
SAFETY AND SECURITY							
(1) I feel safe from personal harm				82.6	78.8	83.0	80.9
(2) I'm afraid I might be hurt				5.6	9.2	8.4	9.0
(3) Students seem to hurt each other a le	ot			20.3	25.5	24.8	25.2
(4) Students pick on each other all the til	me			45.4	43.7	46.1	45.1

Schools with 5 or fewer students will not be displayed.

73



(All values are percent agreeing with statements.)

District 6 - Lewisporte/Gander

Number of Students

					Number of Students			
School #: 178	Carmanville School Complex, Carmanville		 [N=31]		[N=564]	1]	N=6,028]	
SCHOOL IS A PLACE WHERE			SCHOOL			P	ROVINCE	
STUDENT SATISFACTION		Males	Females	<u>Total</u>	DISTRICT	Males	Females	Total
(1) I like to be		30.8	55.6	45.2	50.7	49.1	64.0	56.6
(2) I get enjoyment		23.1	44.4	35.5	44.4	44.8	54.6	49.8
(3) I feel great				25.8				
(4) I really like to go		7.7	38.9		43.1	42.6	53.5	48.3
· · · · · ·		30.8 30.8	38.9 72.2	35.5 54.8	37.0 48.8	33.3	43.4	38.5
(5) learning is a lot of fun						41.2	50.9	46.1
(6) I feel happy(7) I feel proud to be a student		46.2 46.2	61.1 66.7	54.8 58.1	67.7 63.2	64.7 57.3	76.0 74.5	70.4 66.1
STUDENT DISSATISFACTION								
(1) I feel restless		69.2	58.8	63.3	51.3	52.6	44.9	48.7
(2) there is nothing exciting to do		53.8	47.1	50.0	47.8	52.4	41.2	46.7
(3) I feel bored		84.6	50.0	64.5	64.2	65.3	55.8	60.4
(4) I feel sad		7.7	5.6	6.5	15.6	16.5	14.1	15.3
(5) I feel lonely		0.0	5.6	3.2	15.9	14.7	13.3	14.1
(6) I get upset		38.5	27.8	32.3	26.8	27.7	22.7	25.2
(7) You are bossed around too much		61.5	27.8	41.9	23.6	31.5	23.3	27.4
		01.0	21.0	41.0	20.0	01.0	20.0	21.4
OPPORTUNITY TO LEARN								
(1) I am happy with how well I do		92.3	83.3	87.1	77.4	70.0	78.5	74.3
(2) I know the sorts of things I do wel		92.3	100.0	96.8	87.8	85.2	89.7	87.4
(3) I know how to cope with the work		69.2	72.2	71.0	77.2	74.3	79.3	76.9
(4) I get satisfaction from the work I d	do	69.2	88.9	80.6	68.8	60.9	74.5	67.8
(5) I feel good about my work		76.9	88.9	83.9	73.7	66.0	79.4	72.7
(6) I can handle my school work		84.6	77.8	80.6	80.8	75.5	80.5	78.0
(7) the work I do is important to me		61.5	77.8	71.0	72.5	61.8	79.6	70.7
EXTENT TO WHICH SCHOOL IS US	EFUL							
(1) I like to learn new things		84.6	94.4	90.3	90.4	84.3	91.2	87.8
(2) I find my work interesting		7.7	61.1	38.7	45.3	42.9	56.3	49.7
(3) I like all my subjects		7.7	35.3	23.3	39.5	35.6	48.0	41.8
(4) I am genuinely interested in my w	vork	23.1	66.7	48.4	54.3	48.4	62.4	55.5
(5) I learn the things I need to know		46.2	64.7	56.7	72.3	68.5	75.0	71.9
(6) my friends and I get together on o	our own time to discuss what we learned in class	7.7	22.2	16.1	17.1	13.2	19.1	16.2
EXTENT TO WHICH STUDENT IDEN								
(1) I learn to get along with other peo	•	76.9	88.9	83.9	85.8	84.5	89.9	87.2
	tudents even though they may not be my friends	69.2	94.4	83.9	90.6	87.4	94.1	90.7
(3) I have lots of friends		100.0	100.0	100.0	92.7	87.9	92.3	90.1
(4) having different kinds of students	in my class helps me get along with everyone	53.8	61.1	58.1	74.2	71.8	82.7	77.3
(5) you have to get along even with s	students you don't like	30.8	44.4	38.7	53.4	48.8	57.4	53.3
(6) I sometimes wish I were different	than I am	30.8	22.2	25.8	40.6	33.9	39.5	36.8
STUDENT' PERCEPTION OF THEIR	OWN STATUS WITHIN THE SCHOOL							
(1) I know that people think a lot of m	ne	46.2	50.0	48.4	65.4	63.2	69.0	66.1
(2) people come to me for help		53.8	64.7	60.0	51.8	42.3	65.2	54.0
(3) I feel important		50.0	61.1	56.7	62.3	60.1	63.4	61.8
(4) people credit me for what I can do	0	38.5	76.5	60.0	66.5	65.3	73.3	69.3
(5) teachers ask me to help out		46.2	72.2	61.3	46.8	44.9	52.0	48.5
(6) people think I can do a lot of thing	gs	46.2	50.0	48.4	67.5	69.2	69.4	69.3
STUDENTS' PERCEPTION OF TEAC	CHERS							
(1) teachers treat me fairly in class		84.6	83.3	83.9	82.0	75.8	85.9	80.9
(2) teachers listen to what I have to s	say	46.2	72.2	61.3	78.2	69.9	79.6	74.8
(3) teachers are usually fair		46.2	64.7	56.7	77.6	71.1	78.5	74.9
(4) teachers give me the marks I des	erve	61.5	66.7	64.5	76.9	73.8	82.8	78.4
(5) teachers help me to do my best		76.9	77.8	77.4	74.4	69.3	78.3	73.9
(6) I like my teachers		46.2	64.7	56.7	77.9	70.9	84.3	77.7
SAFETY AND SECURITY								
(1) I feel safe from personal harm		92.3	77.8	83.9	82.6	78.8	83.0	80.9
(2) I'm afraid I might be hurt		0.0	0.0	0.0	5.6	9.2	8.4	9.0
(3) Students seem to hurt each other	a lot	53.8	22.2	35.5	20.3	25.5	24.8	25.2
(4) Students pick on each other all th	e time	76.9	66.7	71.0	45.4	43.7	46.1	45.1

Schools with 5 or fewer students will not be displayed.

3/30/2004

Modification Date:

9:45:41AM

Modification Time:

Web Site: http://www.education.gov.nf.ca/sch_rep/2000/index.htm



(All values are percent agreeing with statements.)

District 6 - Lewisporte/Gander

Number of Students

75

Cab a al #1 202	Cooker Academy, Virgin Area				Number of Students			
School #: 203	Coaker Academy, Virgin Arm		[N=42]		[N=564]	1]	N=6,028]	
SCHOOL IS A PLACE WHER	RE		SCHOOL			P	ROVINCE	
STUDENT SATISFACTION		Males	<u>Females</u>	<u>Total</u>	DISTRICT	<u>Males</u>	<u>Females</u>	<u>Total</u>
(1) I like to be		34.8	58.8	46.3	50.7	49.1	64.0	56.6
(2) I get enjoyment		37.5	52.9	45.2	44.4	44.8	54.6	49.8
(3) I feel great		30.4	41.2	36.6	43.1	42.6	53.5	48.3
(4) I really like to go		21.7	29.4	24.4	37.0	33.3	43.4	38.5
(5) learning is a lot of fun		50.0	41.2	47.6	48.8	41.2	50.9	46.1
(6) I feel happy		70.8	76.5	73.8	67.7	64.7	76.0	70.4
(7) I feel proud to be a studer	nt	45.8	50.0	46.3	63.2	57.3	74.5	66.1
STUDENT DISSATISFACTIO	ON .							
(1) I feel restless		62.5	35.3	52.4	51.3	52.6	44.9	48.7
(2) there is nothing exciting to	o do	69.6	29.4	51.2	47.8	52.4	41.2	46.7
(3) I feel bored		79.2	47.1	66.7	64.2	65.3	55.8	60.4
(4) I feel sad		4.3	18.8	12.5	15.6	16.5	14.1	15.3
(5) I feel lonely		21.7	11.8	17.1	15.9	14.7	13.3	14.1
(6) I get upset		37.5	23.5	33.3	26.8	27.7	22.7	25.2
(7) You are bossed around to	oo much	18.2	35.3	25.0	23.6	31.5	23.3	27.4
OPPORTUNITY TO LEARN								
(1) I am happy with how well		83.3	88.2	85.7	77.4	70.0	78.5	74.3
(2) I know the sorts of things		87.5	88.2	85.7	87.8	85.2	89.7	87.4
(3) I know how to cope with t		76.2	81.3	78.9	77.2	74.3	79.3	76.9
(4) I get satisfaction from the	work I do	58.3	56.3	58.5	68.8	60.9	74.5	67.8
(5) I feel good about my work	<	58.3	76.5	66.7	73.7	66.0	79.4	72.7
(6) I can handle my school w	rork	77.3	70.6	75.0	80.8	75.5	80.5	78.0
(7) the work I do is important	to me	70.8	70.6	71.4	72.5	61.8	79.6	70.7
EXTENT TO WHICH SCHOO								
(1) I like to learn new things		83.3	76.5	81.0	90.4	84.3	91.2	87.8
(2) I find my work interesting		37.5	35.3	38.1	45.3	42.9	56.3	49.7
(3) I like all my subjects		37.5	47.1	42.9	39.5	35.6	48.0	41.8
(4) I am genuinely interested		36.4	41.2	40.0	54.3	48.4	62.4	55.5
(5) I learn the things I need to	o know	73.9	68.8	72.5	72.3	68.5	75.0	71.9
(6) my friends and I get toget	ther on our own time to discuss what we learned in class	22.7	11.8	17.5	17.1	13.2	19.1	16.2
	NT IDENTIFIES WITH THE SCHOOL	00.0	00.0	05.7	05.0	04.5	00.0	07.0
(1) I learn to get along with o		83.3	88.2	85.7	85.8	84.5	89.9	87.2
	of the students even though they may not be my friends	91.7	94.1	92.9	90.6	87.4	94.1	90.7
(3) I have lots of friends		79.2	100.0	87.8	92.7	87.9	92.3	90.1
	students in my class helps me get along with everyone	58.3	82.4	69.0	74.2	71.8	82.7	77.3
	en with students you don't like	43.5	70.6	53.7	53.4	48.8	57.4	53.3
(6) I sometimes wish I were of	different than I am	45.8	52.9	50.0	40.6	33.9	39.5	36.8
STUDENT' PERCEPTION OF (1) I know that people think a	F THEIR OWN STATUS WITHIN THE SCHOOL	60.9	70.6	65.9	65.4	63.2	69.0	66.1
(2) people come to me for he		60.9	70.6 52.9	58.5	51.8	63.2 42.3	65.2	54.0
(3) I feel important	21P							
	l l aan da	83.3	68.8	75.6	62.3	60.1	63.4	61.8
(4) people credit me for what		75.0	88.2	81.0	66.5	65.3	73.3	69.3
(5) teachers ask me to help of(6) people think I can do a lo		69.6 56.5	41.2 58.8	58.5 56.1	46.8 67.5	44.9 69.2	52.0 69.4	48.5 69.3
STUDENTS' PERCEPTION O	DE TEACHERS							
(1) teachers treat me fairly in		75.0	75.0	75.6	82.0	75.8	85.9	80.9
(2) teachers listen to what I h		91.3	62.5	80.0	78.2	69.9	79.6	74.8
(3) teachers are usually fair		73.9	82.4	78.0	77.6	71.1	79.6 78.5	74.8
(4) teachers give me the mar	rks I deserve	73.9 83.3	62.4 76.5	76.0 81.0	77.6 76.9	71.1	76.5 82.8	74.9 78.4
(5) teachers help me to do m					76.9 74.4		62.6 78.3	73.9
(6) I like my teachers	ny Desi	66.7 45.8	76.5 58.8	71.4 52.4	74.4 77.9	69.3 70.9	78.3 84.3	73.9 77.7
SAFETY AND SECURITY								
(1) I feel safe from personal I	harm	66.7	82.4	73.8	82.6	78.8	83.0	80.9
(2) I'm afraid I might be hurt		8.7	0.0	4.9	5.6	9.2	8.4	9.0
(3) Students seem to hurt ea	ch other a lot	26.1	35.3	29.3	20.3	25.5	24.8	25.2
(4) Students pick on each oth		50.0	75.0	61.0	45.4	43.7	46.1	45.1
() 21222112 Provi on oddii on		50.0	. 0.0	01.0	10.7	70.7	10.1	.0.1

Schools with 5 or fewer students will not be displayed.

Modification Time: 3/30/2004 Modification Date: 9:45:41AM Web Site: http://www.education.gov.nf.ca/sch_rep/2000/index.htm



(All values are percent agreeing with statements.)

District 6 - Lewisporte/Gander

Number of Students


0 1 1 1 444					Number of Students			
School #: 414	Fogo Island Central Academy, Fogo Island		[N=62]		[N=564]	1]	N=6,028]	
SCHOOL IS A PLACE WHERE			SCHOOL	-		Р	ROVINCE	
STUDENT SATISFACTION		<u>Males</u>	<u>Females</u>	<u>Total</u>	<u>DISTRICT</u>	<u>Males</u>	<u>Females</u>	Total
(1) I like to be		47.5	81.8	59.7	50.7	49.1	64.0	56.6
(2) I get enjoyment		46.2	54.5	49.2	44.4	44.8	54.6	49.8
(3) I feel great		22.5	47.6	31.1	43.1	42.6	53.5	48.3
(4) I really like to go		32.5	59.1	41.9	37.0	33.3	43.4	38.5
(5) learning is a lot of fun(6) I feel happy		43.6 71.8	81.0 86.4	56.7 77.0	48.8 67.7	41.2 64.7	50.9 76.0	46.1 70.4
(7) I feel proud to be a student		52.6	90.9	66.7	63.2	57.3	74.5	66.1
STUDENT DISSATISFACTION								
(1) I feel restless		42.5	36.4	40.3	51.3	52.6	44.9	48.7
(2) there is nothing exciting to do		47.5	57.1	50.8	47.8	52.4	41.2	46.7
(3) I feel bored (4) I feel sad		71.8 21.1	68.2 9.1	70.5 16.7	64.2 15.6	65.3 16.5	55.8 14.1	60.4 15.3
(5) I feel lonely		7.9	4.5	6.7	15.9	14.7	13.3	14.1
(6) I get upset		25.6	4.5	18.0	26.8	27.7	22.7	25.2
(7) You are bossed around too much		30.8	13.6	24.6	23.6	31.5	23.3	27.4
OPPORTUNITY TO LEARN		04 =	04.0	00.0	 .	70.0	70.5	
(1) I am happy with how well I do		61.5	81.0	68.3	77.4	70.0	78.5	74.3
(2) I know the sorts of things I do well		87.2	80.0	84.7	87.8	85.2	89.7	87.4
(3) I know how to cope with the work(4) I get satisfaction from the work I do		60.0 66.7	86.4 77.3	69.4 70.5	77.2 68.8	74.3 60.9	79.3 74.5	76.9 67.8
· · · ·								
(5) I feel good about my work(6) I can handle my school work		67.5 77.5	72.7	69.4 85.5	73.7 80.8	66.0 75.5	79.4 80.5	72.7 78.0
(7) the work I do is important to me		65.0	100.0 90.9	74.2	72.5	61.8	79.6	70.7
EXTENT TO WHICH SCHOOL IS USEFU	ıL							
(1) I like to learn new things		92.3	95.5	93.4	90.4	84.3	91.2	87.8
(2) I find my work interesting		35.9	50.0	41.0	45.3	42.9	56.3	49.7
(3) I like all my subjects		23.1	50.0	32.8	39.5	35.6	48.0	41.8
(4) I am genuinely interested in my work		45.0	57.1	49.2	54.3	48.4	62.4	55.5
(5) I learn the things I need to know(6) my friends and I get together on our of	own time to discuss what we learned in class	76.9 20.0	90.5 23.8	81.7 21.3	72.3 17.1	68.5 13.2	75.0 19.1	71.9 16.2
EXTENT TO WHICH STUDENT IDENTIF	IES WITH THE SCHOOL							
(1) I learn to get along with other people		78.9	90.9	83.3	85.8	84.5	89.9	87.2
	nts even though they may not be my friends	89.7	100.0	93.4	90.6	87.4	94.1	90.7
(3) I have lots of friends		95.0	100.0	96.8	92.7	87.9	92.3	90.1
. ,	ny class helps me get along with everyone	64.1	77.3	68.9	74.2	71.8	82.7	77.3
(5) you have to get along even with stude(6) I sometimes wish I were different than	•	56.4 46.2	54.5 27.3	55.7 39.3	53.4 40.6	48.8 33.9	57.4 39.5	53.3 36.8
STUDENT' PERCEPTION OF THEIR OW	IN STATUS WITHIN THE SCHOOL							
(1) I know that people think a lot of me		73.0	80.0	75.4	65.4	63.2	69.0	66.1
(2) people come to me for help		28.9	76.2	45.8	51.8	42.3	65.2	54.0
(3) I feel important		75.0	77.3	75.8	62.3	60.1	63.4	61.8
(4) people credit me for what I can do		59.0	65.0	61.0	66.5	65.3	73.3	69.3
(5) teachers ask me to help out(6) people think I can do a lot of things		38.5 67.6	45.5 68.2	41.0 67.8	46.8 67.5	44.9 69.2	52.0 69.4	48.5 69.3
STUDENTS' PERCEPTION OF TEACHE	RS							
(1) teachers treat me fairly in class		72.5	100.0	82.3	82.0	75.8	85.9	80.9
(2) teachers listen to what I have to say		70.3	85.7	75.9	78.2	69.9	79.6	74.8
(3) teachers are usually fair		71.1	90.5	78.0	77.6	71.1	78.5	74.9
(4) teachers give me the marks I deserve	•	55.0	86.4	66.1	76.9	73.8	82.8	78.4
(5) teachers help me to do my best(6) I like my teachers		74.4 70.0	86.4 90.9	78.7 77.4	74.4 77.9	69.3 70.9	78.3 84.3	73.9 77.7
SAFETY AND SECURITY								
(1) I feel safe from personal harm		76.3	90.9	81.7	82.6	78.8	83.0	80.9
(2) I'm afraid I might be hurt		5.1	0.0	3.3	5.6	9.2	8.4	9.0
(0) 0: 1 : 1 : 1 : 1							040	
(3) Students seem to hurt each other a lo	t	25.6	22.7	24.6	20.3	25.5	24.8	25.2

Schools with 5 or fewer students will not be displayed.

76

Modification Time: Modification Date: 3/30/2004

9:45:41AM



(All values are percent agreeing with statements.)

District 6 - Lewisporte/Gander

Number of Students

					Number of Students			
School #: 418	Gander Collegiate, Gander		[N=91]		[N=564]	1]	N=6,028]	
SCHOOL IS A PLACE WHERE.			SCHOOL			Р	ROVINCE	
STUDENT SATISFACTION		Males	Females	<u>Total</u>	DISTRICT	Males	Females	Total
(1) I like to be		26.7	45.5	36.7	50.7	49.1	64.0	56.6
(2) I get enjoyment		28.3	32.6	31.1	44.4	44.8	54.6	49.8
(3) I feel great		31.1	29.5	31.1	43.1	42.6	53.5	48.3
(4) I really like to go		22.2	22.7	23.3	37.0	33.3	43.4	38.5
(5) learning is a lot of fun		35.6	43.2	40.0	48.8	41.2	50.9	46.1
(6) I feel happy		48.8	63.6	55.7	67.7	64.7	76.0	70.4
(7) I feel proud to be a student		53.3	55.8	53.9	63.2	57.3	74.5	66.1
STUDENT DISSATISFACTION								
(1) I feel restless		67.4	62.8	65.6	51.3	52.6	44.9	48.7
(2) there is nothing exciting to do	0	55.6	68.2	61.1	47.8	52.4	41.2	46.7
(3) I feel bored		78.3	81.8	80.2	64.2	65.3	55.8	60.4
(4) I feel sad		21.7	16.3	20.0	15.6	16.5	14.1	15.3
(5) I feel lonely		23.9	14.0	20.0	15.9	14.7	13.3	14.1
(6) I get upset		25.0	25.0	25.8	26.8	27.7	22.7	25.2
(7) You are bossed around too r	nucn	28.9	16.3	22.5	23.6	31.5	23.3	27.4
OPPORTUNITY TO LEARN (1) I am happy with how well I de	0	60.9	72.7	65.9	77.4	70.0	78.5	74.3
(2) I know the sorts of things I do		77.8	84.1	80.0	87.8	85.2	89.7	87.4
(3) I know how to cope with the		69.6	76.7	73.3	77.2	74.3	79.3	76.9
(4) I get satisfaction from the wo		60.9	67.4	64.4	68.8	60.9	74.5	67.8
(5) I feel good about my work		62.2	76.7	68.5	73.7	66.0	79.4	72.7
(6) I can handle my school work		73.9	74.4	74.4	80.8	75.5	80.5	78.0
(7) the work I do is important to	me	56.8	79.5	68.5	72.5	61.8	79.6	70.7
EXTENT TO WHICH SCHOOL IS	S USEFUL							
(1) I like to learn new things		86.7	95.5	91.1	90.4	84.3	91.2	87.8
(2) I find my work interesting		26.1	47.7	36.3	45.3	42.9	56.3	49.7
(3) I like all my subjects		28.9	54.5	41.6	39.5	35.6	48.0	41.8
(4) I am genuinely interested in	· ·	34.8	54.5	45.1	54.3	48.4	62.4	55.5
(5) I learn the things I need to kr		69.6	76.7	73.3	72.3	68.5	75.0	71.9
(6) my friends and I get together	on our own time to discuss what we learned in class	4.4	15.9	10.0	17.1	13.2	19.1	16.2
EXTENT TO WHICH STUDENT (1) I learn to get along with othe	IDENTIFIES WITH THE SCHOOL	82.6	83.7	82.2	85.8	84.5	89.9	87.2
	the students even though they may not be my friends	93.5	88.6	90.1	90.6	87.4	94.1	90.7
(3) I have lots of friends	and students even though they may not be my mends	89.1	95.5	91.2	92.7	87.9	92.3	90.1
	lents in my class helps me get along with everyone	73.3	83.7	78.7	74.2	71.8	92.3 82.7	77.3
(5) you have to get along even v		45.7	50.0	48.4	53.4	48.8	57.4	53.3
(6) I sometimes wish I were diffe	•	44.2	40.9	43.2	40.6	33.9	39.5	36.8
. ,								
(1) I know that people think a lot	HEIR OWN STATUS WITHIN THE SCHOOL	60.5	59.0	59.0	65.4	63.2	69.0	66.1
(2) people come to me for help	. or me	34.1	62.8	48.3	51.8	42.3	65.2	54.0
(3) I feel important		43.5	46.5	45.6	62.3	60.1	63.4	61.8
(4) people credit me for what I c	an do	48.9	65.9	56.7	66.5	65.3	73.3	69.3
(5) teachers ask me to help out	ando	26.1	31.8	28.6	46.8	44.9	52.0	48.5
(6) people think I can do a lot of	things	52.3	70.5	61.8	67.5	69.2	69.4	69.3
STUDENTS' PERCEPTION OF	TEACHERS							
(1) teachers treat me fairly in cla	ass	76.1	84.1	80.2	82.0	75.8	85.9	80.9
(2) teachers listen to what I have	e to say	73.9	75.0	74.7	78.2	69.9	79.6	74.8
(3) teachers are usually fair		69.6	83.7	76.7	77.6	71.1	78.5	74.9
(4) teachers give me the marks	I deserve	65.2	86.4	74.7	76.9	73.8	82.8	78.4
(5) teachers help me to do my b	est	70.5	68.2	69.7	74.4	69.3	78.3	73.9
(6) I like my teachers		77.8	79.5	77.8	77.9	70.9	84.3	77.7
SAFETY AND SECURITY	_	2	22 -	0.1.1	22.2	 0 -	00.5	co =
(1) I feel safe from personal har	m	80.0	90.5	84.1	82.6	78.8	83.0	80.9
(2) I'm afraid I might be hurt	officer and a first	17.8	0.0	10.1	5.6	9.2	8.4	9.0
(3) Students seem to hurt each		31.1	15.9	24.4	20.3	25.5	24.8	25.2
(4) Students pick on each other	all the time	62.2	56.8	60.0	45.4	43.7	46.1	45.1

Schools with 5 or fewer students will not be displayed.

3/30/2004

Modification Date:

9:45:41AM

Modification Time:

Web Site: http://www.education.gov.nf.ca/sch_rep/2000/index.htm



(All values are percent agreeing with statements.)

District 6 - Lewisporte/Gander

Number of Students

					Number of Students			
School #: 194	Gill Memorial Academy, Musgrave Harbour		[N=23]		[N=564]	[1	N=6,028]	
SCHOOL IS A PLACE WHERE			SCHOOL				PROVINCE	
CTUDENT CATIONACTION		Moloo			DISTRICT			Total
STUDENT SATISFACTION			Females	<u>Total</u>	<u>DISTRICT</u>	Males 40.4	Females	<u>Total</u>
(1) I like to be		30.0	7.7	17.4	50.7	49.1	64.0	56.6
(2) I get enjoyment		20.0	30.8	26.1	44.4	44.8	54.6	49.8
(3) I feel great		10.0	15.4	13.0	43.1	42.6	53.5	48.3
(4) I really like to go		30.0	23.1	26.1	37.0	33.3	43.4	38.5
(5) learning is a lot of fun		30.0	30.8	30.4	48.8	41.2	50.9	46.1
(6) I feel happy(7) I feel proud to be a student		50.0 40.0	53.8 53.8	52.2 47.8	67.7 63.2	64.7 57.3	76.0 74.5	70.4 66.1
			00.0		00.2	01.10		00.1
STUDENT DISSATISFACTION (1) I feel restless		40.0	69.2	56.5	51.3	52.6	44.9	48.7
(2) there is nothing exciting to do		20.0	69.2	47.8	47.8	52.4	41.2	46.7
(3) I feel bored		60.0	76.9	69.6	64.2	65.3	55.8	60.4
(4) I feel sad								
* *		10.0	7.7	8.7	15.6	16.5	14.1	15.3
(5) I feel lonely		10.0	7.7	8.7	15.9	14.7	13.3	14.1
(6) I get upset	L	30.0	30.8	30.4	26.8	27.7	22.7	25.2
(7) You are bossed around too muc	n	40.0	23.1	30.4	23.6	31.5	23.3	27.4
OPPORTUNITY TO LEARN (1) I am happy with how well I do		60.0	61.5	60.9	77.4	70.0	78.5	74.3
(2) I know the sorts of things I do we	ell	90.0	100.0	95.5	87.8	85.2	89.7	87.4
(3) I know how to cope with the work		50.0	61.5	56.5	77.2	74.3	79.3	76.9
(4) I get satisfaction from the work I		70.0	46.2	56.5	68.8	60.9	74.5	67.8
(5) I feel good about my work		60.0	69.2	65.2	73.7			72.7
. ,						66.0	79.4	
(6) I can handle my school work		70.0	61.5	65.2	80.8	75.5	80.5	78.0
(7) the work I do is important to me		80.0	76.9	78.3	72.5	61.8	79.6	70.7
EXTENT TO WHICH SCHOOL IS US (1) I like to learn new things	SEFUL	80.0	92.3	87.0	90.4	84.3	91.2	87.8
(2) I find my work interesting		33.3	41.7	38.1	45.3	42.9	56.3	49.7
(3) I like all my subjects		22.2	7.7	13.6	39.5	35.6	48.0	41.8
(4) I am genuinely interested in my	work	50.0	46.2	47.8	54.3	48.4	62.4	55.5
(5) I learn the things I need to know		80.0	61.5	69.6	72.3	68.5	75.0	71.9
` '	our own time to discuss what we learned in class	11.1	7.7	9.1	17.1	13.2	19.1	16.2
EXTENT TO WHICH STUDENT IDE	NTIFIES WITH THE SCHOOL							
(1) I learn to get along with other pe		80.0	76.9	78.3	85.8	84.5	89.9	87.2
	students even though they may not be my friends	90.0	100.0	95.7	90.6	87.4	94.1	90.7
(3) I have lots of friends	olddorio ovon though they may not be my mende	100.0	92.3	95.7	92.7	87.9	92.3	90.1
• •	s in my class helps me get along with everyone	100.0	76.9	87.0	74.2	71.8	92.3 82.7	77.3
(5) you have to get along even with		100.0	46.2	69.6	53.4	48.8	57.4	53.3
(6) I sometimes wish I were differen	•		53.8	43.5	53.4 40.6			
(6) I Sometimes wish I were differen	u than i am	30.0	53.8	43.5	40.6	33.9	39.5	36.8
STUDENT' PERCEPTION OF THEIR (1) I know that people think a lot of the state of the	R OWN STATUS WITHIN THE SCHOOL	50.0	53.8	52.2	GE 4	62.2	60.0	66.4
(2) people come to me for help	IIIC	50.0			65.4	63.2	69.0	66.1
(3) I feel important		60.0	53.8	56.5	51.8	42.3	65.2	54.0
	4-	60.0	15.4	34.8	62.3	60.1	63.4	61.8
(4) people credit me for what I can o	10	60.0	46.2	52.2	66.5	65.3	73.3	69.3
(5) teachers ask me to help out(6) people think I can do a lot of thin	ngs	60.0 100.0	76.9 61.5	69.6 78.3	46.8 67.5	44.9 69.2	52.0 69.4	48.5 69.3
. , , .								
STUDENTS' PERCEPTION OF TEA	испеко	E0.0	76.0	GE O	00.0	75.0	0 <i>F</i> 0	90.0
(1) teachers treat me fairly in class	any.	50.0	76.9	65.2	82.0	75.8	85.9 70.6	80.9
(2) teachers listen to what I have to	say	80.0	84.6	82.6	78.2	69.9	79.6	74.8
(3) teachers are usually fair	007.0	60.0	69.2	65.2	77.6	71.1	78.5	74.9
(4) teachers give me the marks I de	serve	70.0	69.2	69.6	76.9	73.8	82.8	78.4
(5) teachers help me to do my best		60.0	76.9	69.6	74.4	69.3	78.3	73.9
(6) I like my teachers		50.0	84.6	69.6	77.9	70.9	84.3	77.7
SAFETY AND SECURITY (1) I feel safe from personal harm		80 O	76.0	7Q 2	gn e	79 0	82 U	80 O
(1) I feel safe from personal harm(2) I'm afraid I might be hurt		80.0	76.9	78.3	82.6	78.8	83.0	80.9
	or a lot	0.0	0.0	0.0	5.6	9.2	8.4	9.0
(3) Students seem to hurt each other		10.0	23.1	17.4	20.3	25.5	24.8	25.2
(4) Students pick on each other all t	ле шпе	44.4	46.2	45.5	45.4	43.7	46.1	45.1

Schools with 5 or fewer students will not be displayed.

3/30/2004

Modification Date:

Modification Time:

9:45:41AM Web Site: http://www.education.gov.nf.ca/sch_rep/2000/index.htm



(All values are percent agreeing with statements.)

District 6 - Lewisporte/Gander

Number of Students

					Number of Students			
School #: 422	Glovertown Academy, Glovertown		[N=26]		[N=564]	1]	N=6,028]	
SCHOOL IS A PLACE WHERE			SCHOOL			P	ROVINCE	
STUDENT SATISFACTION		Males	Females	<u>Total</u>	DISTRICT	Males	Females	Total
(1) I like to be		66.7	92.9	80.8	50.7	49.1	64.0	56.6
(2) I get enjoyment		75.0	71.4	73.1	44.4	44.8	54.6	49.8
(3) I feel great		58.3	85.7	73.1	43.1	42.6	53.5	48.3
(4) I really like to go		75.0	64.3	69.2	37.0	33.3	43.4	38.5
(5) learning is a lot of fun		66.7	78.6	73.1	48.8	41.2	50.9	46.1
(6) I feel happy		91.7	92.9	92.3	67.7	64.7	76.0	70.4
(7) I feel proud to be a student		75.0	100.0	88.5	63.2	57.3	74.5	66.1
STUDENT DISSATISFACTION								
(1) I feel restless		8.3	25.0	16.7	51.3	52.6	44.9	48.7
(2) there is nothing exciting to do		25.0	7.7	16.0	47.8	52.4	41.2	46.7
(3) I feel bored		50.0	30.8	40.0	64.2	65.3	55.8	60.4
(4) I feel sad		16.7	14.3	15.4	15.6	16.5	14.1	15.3
(5) I feel lonely		33.3	21.4	26.9	15.9	14.7	13.3	14.1
(6) I get upset		8.3	7.7	8.0	26.8	27.7	22.7	25.2
(7) You are bossed around too m	nuch	8.3	0.0	4.0	23.6	31.5	23.3	27.4
OPPORTUNITY TO LEARN (1) I am happy with how well I do		83.3	92.9	88.5	77.4	70.0	78.5	74.3
(2) I know the sorts of things I do		100.0	85.7	92.3	87.8	85.2	89.7	87.4
(3) I know how to cope with the v		66.7	92.9	92.3 80.8	77.2	74.3	79.3	76.9
(4) I get satisfaction from the wor		66.7	71.4	69.2	68.8	60.9	79.5 74.5	67.8
· · · -	K I UU							
(5) I feel good about my work		91.7	100.0	96.2	73.7	66.0	79.4	72.7
(6) I can handle my school work		83.3	100.0	92.3	80.8	75.5	80.5	78.0
(7) the work I do is important to n	ne	83.3	85.7	84.6	72.5	61.8	79.6	70.7
EXTENT TO WHICH SCHOOL IS (1) I like to learn new things	USEFUL	91.7	100.0	96.2	90.4	84.3	91.2	87.8
(2) I find my work interesting		58.3	57.1	57.7	45.3	42.9	56.3	49.7
(3) I like all my subjects		50.0	50.0	50.0	39.5	35.6	48.0	41.8
(4) I am genuinely interested in n	ny work	81.8	64.3	72.0	54.3	48.4	62.4	55.5
(5) I learn the things I need to know	•	66.7	64.3	65.4	72.3	68.5	75.0	71.9
. ,	on our own time to discuss what we learned in class	8.3	0.0	3.8	17.1	13.2	19.1	16.2
EXTENT TO WHICH STUDENT I	DENTIFIES WITH THE SCHOOL							
(1) I learn to get along with other	people	81.8	100.0	92.0	85.8	84.5	89.9	87.2
(2) I can get along with most of the	ne students even though they may not be my friends	81.8	100.0	92.0	90.6	87.4	94.1	90.7
(3) I have lots of friends		90.9	100.0	96.0	92.7	87.9	92.3	90.1
(4) having different kinds of stude	ents in my class helps me get along with everyone	50.0	92.9	73.1	74.2	71.8	82.7	77.3
(5) you have to get along even w	ith students you don't like	66.7	92.3	80.0	53.4	48.8	57.4	53.3
(6) I sometimes wish I were differ	rent than I am	8.3	57.1	34.6	40.6	33.9	39.5	36.8
	IEIR OWN STATUS WITHIN THE SCHOOL							
(1) I know that people think a lot	oi me	72.7	92.9	84.0	65.4	63.2	69.0	66.1
(2) people come to me for help		58.3	57.1	57.7	51.8	42.3	65.2	54.0
(3) I feel important		72.7	85.7	80.0	62.3	60.1	63.4	61.8
(4) people credit me for what I ca	ın do	83.3	92.9	88.5	66.5	65.3	73.3	69.3
(5) teachers ask me to help out(6) people think I can do a lot of t	things	72.7 83.3	64.3 78.6	68.0 80.8	46.8 67.5	44.9 69.2	52.0 69.4	48.5 69.3
STUDENTS' PERCEPTION OF T	FACHERS							
(1) teachers treat me fairly in class		100.0	85.7	92.3	82.0	75.8	85.9	80.9
(2) teachers listen to what I have		83.3	85.7	92.3 84.6	78.2	69.9	79.6	74.8
(3) teachers are usually fair	,	83.3	85.7	84.6	77.6	71.1	79.0 78.5	74.8
(4) teachers give me the marks I	deserve	83.3	92.9	88.5	76.9	73.8	82.8	78.4
(5) teachers help me to do my be		75.0	92.9	84.6	74.4	69.3	78.3	73.9
(6) I like my teachers		83.3	92.9	88.5	77.9	70.9	84.3	77.7
SAFETY AND SECURITY								
(1) I feel safe from personal harm	1	75.0	92.9	84.6	82.6	78.8	83.0	80.9
(2) I'm afraid I might be hurt		8.3	0.0	4.3	5.6	9.2	8.4	9.0
(3) Students seem to hurt each of		16.7	15.4	16.0	20.3	25.5	24.8	25.2
(4) Students pick on each other a	all the time	41.7	21.4	30.8	45.4	43.7	46.1	45.1

Schools with 5 or fewer students will not be displayed.

Modification Time:

3/30/2004 Modification Date: 9:45:41AM Web Site: http://www.education.gov.nf.ca/sch_rep/2000/index.htm



Grade Twelve, 2000-01

(All values are percent agreeing with statements.)

District 6 - Lewisporte/Gander

Number of Students

Only and 111 440	Habi Oraca Oakaal Oaraalaa Faataart			Number of Students			
School #: 413	Holy Cross School Complex, Eastport	[N=13]		[N=564]	1]	N=6,028]	
SCHOOL IS A PLACE WHERE	School data with 5 o	r fewer students SCHOOL		for reasons of confic		ROVINCE	
STUDENT SATISFACTION		Males Females	<u>Total</u>	DISTRICT	<u>Males</u>	<u>Females</u>	<u>Total</u>
(1) I like to be		70.0	69.2	50.7	49.1	64.0	56.6
(2) I get enjoyment		70.0	69.2	44.4	44.8	54.6	49.8
(3) I feel great		60.0	61.5	43.1	42.6	53.5	48.3
(4) I really like to go		50.0	53.8	37.0	33.3	43.4	38.5
(5) learning is a lot of fun		40.0	46.2	48.8	41.2	50.9	46.1
(6) I feel happy		70.0	69.2	67.7	64.7	76.0	70.4
(7) I feel proud to be a student		60.0	61.5	63.2	57.3	74.5	66.1
STUDENT DISSATISFACTION							
(1) I feel restless		22.2	25.0	51.3	52.6	44.9	48.7
(2) there is nothing exciting to do		30.0	30.8	47.8	52.4	41.2	46.7
(3) I feel bored		40.0	38.5	64.2	65.3	55.8	60.4
(4) I feel sad		20.0	15.4	15.6	16.5	14.1	15.3
(5) I feel lonely		20.0	15.4	15.9	14.7	13.3	14.1
(6) I get upset(7) You are bossed around too much		20.0	15.4 30.8	26.8	27.7	22.7	25.2
(7) Tou are possed around too much		30.0	30.6	23.6	31.5	23.3	27.4
OPPORTUNITY TO LEARN							
(1) I am happy with how well I do		100.0	100.0	77.4	70.0	78.5	74.3
(2) I know the sorts of things I do well		90.0	92.3	87.8	85.2	89.7	87.4
(3) I know how to cope with the work		100.0	100.0	77.2	74.3	79.3	76.9
(4) I get satisfaction from the work I do		90.0	84.6	68.8	60.9	74.5	67.8
(5) I feel good about my work		90.0	92.3	73.7	66.0	79.4	72.7
(6) I can handle my school work		90.0	91.7	80.8	75.5	80.5	78.0
(7) the work I do is important to me		90.0	84.6	72.5	61.8	79.6	70.7
EXTENT TO WHICH SCHOOL IS USEF	UL						
(1) I like to learn new things		100.0	92.3	90.4	84.3	91.2	87.8
(2) I find my work interesting		66.7	66.7	45.3	42.9	56.3	49.7
(3) I like all my subjects		50.0	46.2	39.5	35.6	48.0	41.8
(4) I am genuinely interested in my work		60.0	61.5	54.3	48.4	62.4	55.5
(5) I learn the things I need to know	and Constanting the Constanting of the Constanting	90.0	84.6	72.3	68.5	75.0	71.9
(6) my friends and i get together on our	own time to discuss what we learned in class	11.1	16.7	17.1	13.2	19.1	16.2
EXTENT TO WHICH STUDENT IDENTIF							
(1) I learn to get along with other people		80.0	84.6	85.8	84.5	89.9	87.2
- · ·	ents even though they may not be my friends	90.0	92.3	90.6	87.4	94.1	90.7
(3) I have lots of friends		100.0	100.0	92.7	87.9	92.3	90.1
. ,	my class helps me get along with everyone	70.0	76.9	74.2	71.8	82.7	77.3
(5) you have to get along even with stud	· · · · · · · · · · · · · · · · · · ·	50.0	53.8	53.4	48.8	57.4	53.3
(6) I sometimes wish I were different that	in i am	40.0	38.5	40.6	33.9	39.5	36.8
STUDENT' PERCEPTION OF THEIR OV	NN STATUS WITHIN THE SCHOOL						
(1) I know that people think a lot of me		100.0	100.0	65.4	63.2	69.0	66.1
(2) people come to me for help		55.6	50.0	51.8	42.3	65.2	54.0
(3) I feel important		70.0	76.9	62.3	60.1	63.4	61.8
(4) people credit me for what I can do		66.7	66.7	66.5	65.3	73.3	69.3
(5) teachers ask me to help out		88.9	83.3	46.8	44.9	52.0	48.5
(6) people think I can do a lot of things		70.0	69.2	67.5	69.2	69.4	69.3
STUDENTS' PERCEPTION OF TEACHE	ERS						
(1) teachers treat me fairly in class		80.0	84.6	82.0	75.8	85.9	80.9
(2) teachers listen to what I have to say		80.0	84.6	78.2	69.9	79.6	74.8
(3) teachers are usually fair		70.0	76.9	77.6	71.1	78.5	74.9
(4) teachers give me the marks I deserve	e	80.0	84.6	76.9	73.8	82.8	78.4
(5) teachers help me to do my best		80.0	84.6	74.4	69.3	78.3	73.9
(6) I like my teachers		80.0	76.9	77.9	70.9	84.3	77.7
SAFETY AND SECURITY							
(1) I feel safe from personal harm		80.0	76.9	82.6	78.8	83.0	80.9
(2) I'm afraid I might be hurt		0.0	0.0	5.6	9.2	8.4	9.0
(3) Students seem to hurt each other a l		40.0	30.8	20.3	25.5	24.8	25.2
(4) Students pick on each other all the ti	me	50.0	38.5	45.4	43.7	46.1	45.1

Schools with 5 or fewer students will not be displayed.

80

Modification Time: Modification Date: 3/30/2004 9:45:41AM



Grade Twelve, 2000-01

(All values are percent agreeing with statements.)

District 6 - Lewisporte/Gander

Number of Students

School #: 201	J.M. Olds Collegiate, Twillingate				Trained of Claderic			
			[N=47]		[N=564]	1]	l=6,028]	
SCHOOL IS A PLACE WHERE	i							
			SCHOOL				ROVINCE	
STUDENT SATISFACTION			<u>Females</u>	<u>Total</u>	DISTRICT	<u>Males</u>	<u>Females</u>	<u>Total</u>
(1) I like to be (2) I get enjoyment		52.6 31.6	29.6 25.9	38.3 27.7	50.7 44.4	49.1 44.8	64.0 54.6	56.6 49.8
(3) I feel great		42.1	33.3	38.3	43.1	42.6	53.5	48.3
(4) I really like to go		42.1	22.2	29.8	37.0	33.3	43.4	38.5
(5) learning is a lot of fun		57.9	38.5	45.7	48.8	41.2	50.9	46.1
(6) I feel happy		72.2	59.3	65.2	67.7	64.7	76.0	70.4
(7) I feel proud to be a student		63.2	88.0	77.8	63.2	57.3	74.5	66.1
STUDENT DISSATISFACTION	1							
(1) I feel restless		68.4	63.0	66.0	51.3	52.6	44.9	48.7
(2) there is nothing exciting to	do	72.2	34.6	51.1	47.8	52.4	41.2	46.7
(3) I feel bored		89.5	74.1	80.9	64.2	65.3	55.8	60.4
(4) I feel sad		26.3	14.8	19.1	15.6	16.5	14.1	15.3
(5) I feel lonely		22.2	19.2	20.0	15.9	14.7	13.3	14.1
(6) I get upset(7) You are bossed around too	much	33.3 47.4	14.8 18.5	21.7 31.9	26.8 23.6	27.7 31.5	22.7 23.3	25.2 27.4
(1) 104 410 200004 4104114 100			10.0	01.0	20.0	01.0	20.0	
OPPORTUNITY TO LEARN		24.2		07.0	4	70.0	70. 5	740
(1) I am happy with how well I		84.2	88.9	87.2	77.4	70.0	78.5	74.3
(2) I know the sorts of things I ((3) I know how to cope with the		89.5 78.9	88.5 77.8	89.1 78.7	87.8 77.2	85.2 74.3	89.7 79.3	87.4 76.9
(4) I get satisfaction from the w		63.2	81.5	72.3	68.8	60.9	74.5	67.8
(5) I feel good about my work		47.4	76.9	65.2	73.7	66.0	79.4	72.7
(6) I can handle my school wor	k	72.2	69.2	71.1	80.8	75.5	80.5	78.0
(7) the work I do is important to		63.2	81.5	74.5	72.5	61.8	79.6	70.7
(1) I like to learn new things	IS USEFUL	94.7	92.6	93.6	90.4	84.3	91.2	87.8
(2) I find my work interesting		94.7 47.4	92.6 51.9	93.6 48.9	90.4 45.3	64.3 42.9	91.2 56.3	67.6 49.7
(3) I like all my subjects		47.4	44.4	44.7	39.5	35.6	48.0	41.8
(4) I am genuinely interested in	n my work	47.4	59.3	55.3	54.3	48.4	62.4	55.5
(5) I learn the things I need to I	know	52.6	74.1	63.8	72.3	68.5	75.0	71.9
(6) my friends and I get together	er on our own time to discuss what we learned in class	22.2	11.1	15.2	17.1	13.2	19.1	16.2
EXTENT TO WHICH STUDENT	FIDENTIFIES WITH THE SCHOOL							
(1) I learn to get along with oth		84.2	100.0	93.6	85.8	84.5	89.9	87.2
(2) I can get along with most of	f the students even though they may not be my friends	89.5	96.3	93.6	90.6	87.4	94.1	90.7
(3) I have lots of friends		84.2	92.6	89.4	92.7	87.9	92.3	90.1
• • •	idents in my class helps me get along with everyone	78.9	85.2	83.0	74.2	71.8	82.7	77.3
(5) you have to get along even		61.1	46.2	53.3	53.4	48.8	57.4	53.3
(6) I sometimes wish I were dif	ierent than i am	47.4	37.0	40.4	40.6	33.9	39.5	36.8
	THEIR OWN STATUS WITHIN THE SCHOOL							
(1) I know that people think a lo		55.6	84.6	73.3	65.4	63.2	69.0	66.1
(2) people come to me for help		26.3	70.4	53.2	51.8	42.3	65.2	54.0
(3) I feel important(4) people credit me for what I	aan da	57.9 50.0	59.3	59.6	62.3	60.1	63.4	61.8
(5) teachers ask me to help ou		50.0 42.1	74.1 40.7	65.2 42.6	66.5 46.8	65.3 44.9	73.3 52.0	69.3 48.5
(6) people think I can do a lot of		73.7	70.4	72.3	67.5	69.2	69.4	69.3
STUDENTS' PERCEPTION OF (1) teachers treat me fairly in c		63.2	85.2	76.6	82.0	75 Q	85.9	80.9
(2) teachers listen to what I have		63.2 64.7	81.5	76.6 75.6	78.2	75.8 69.9	65.9 79.6	74.8
(3) teachers are usually fair	9	73.7	81.5	76.6	77.6	71.1	78.5	74.9
(4) teachers give me the marks	s I deserve	63.2	81.5	72.3	76.9	73.8	82.8	78.4
(5) teachers help me to do my	best	73.7	73.1	71.7	74.4	69.3	78.3	73.9
(6) I like my teachers		78.9	92.6	87.2	77.9	70.9	84.3	77.7
SAFETY AND SECURITY								
(1) I feel safe from personal ha	ırm	68.4	85.2	78.7	82.6	78.8	83.0	80.9
(2) I'm afraid I might be hurt		21.1	3.7	10.6	5.6	9.2	8.4	9.0
(3) Students seem to hurt each		26.3	7.4	14.9	20.3	25.5	24.8	25.2
(4) Students pick on each othe	r all the time	52.6	40.7	44.7	45.4	43.7	46.1	45.1

Schools with 5 or fewer students will not be displayed.

81



(All values are percent agreeing with statements.)

District 6 - Lewisporte/Gander

Number of Students

Oak and #2 407	In a Calling Anadamy Hara Bay				Number of Students			
School #: 187	Jane Collins Academy, Hare Bay		[N=25]		[N=564]	1]	N=6,028]	
SCHOOL IS A PLACE WHERE			SCHOOL			P	ROVINCE	
STUDENT SATISFACTION		Males	Females	<u>Total</u>	DISTRICT	Males	Females	Total
(1) I like to be		70.0	60.0	64.0	50.7	49.1	64.0	56.6
(2) I get enjoyment		50.0	60.0	56.0	44.4	44.8	54.6	49.8
(3) I feel great		50.0	40.0	44.0	43.1	42.6	53.5	48.3
(4) I really like to go		33.3	46.7	41.7	37.0	33.3	43.4	38.5
(5) learning is a lot of fun		44.4	40.0	41.7	48.8	41.2	50.9	46.1
(6) I feel happy		70.0	73.3	72.0	67.7	64.7	76.0	70.4
(7) I feel proud to be a student		40.0	66.7	56.0	63.2	57.3	74.5	66.1
STUDENT DISSATISFACTION								
(1) I feel restless		80.0	60.0	68.0	51.3	52.6	44.9	48.7
(2) there is nothing exciting to do		30.0	46.7	40.0	47.8	52.4	41.2	46.7
(3) I feel bored		66.7	66.7	66.7	64.2	65.3	55.8	60.4
(4) I feel sad		20.0	26.7	24.0	15.6	16.5	14.1	15.3
(5) I feel lonely		10.0	13.3	12.0	15.9	14.7	13.3	14.1
(6) I get upset		44.4	53.3	50.0	26.8	27.7	22.7	25.2
(7) You are bossed around too much		20.0	20.0	20.0	23.6	31.5	23.3	27.4
OPPORTUNITY TO LEARN (1) I am happy with how well I do		70.0	100.0	88.0	77.4	70.0	78.5	74.3
(2) I know the sorts of things I do well		60.0	100.0	84.0	87.8	85.2	89.7	87.4
(3) I know how to cope with the work		77.8	86.7	83.3	77.2	74.3	79.3	76.9
(4) I get satisfaction from the work I de	0	50.0					79.5 74.5	
· · · ·	U		60.0	56.0	68.8	60.9		67.8
(5) I feel good about my work		80.0	73.3	76.0	73.7	66.0	79.4	72.7
(6) I can handle my school work		80.0	100.0	92.0	80.8	75.5	80.5	78.0
(7) the work I do is important to me		70.0	73.3	72.0	72.5	61.8	79.6	70.7
EXTENT TO WHICH SCHOOL IS USE (1) I like to learn new things	EFUL	100.0	100.0	100.0	90.4	84.3	91.2	87.8
(2) I find my work interesting		22.2	46.7	37.5	45.3	42.9	56.3	49.7
(3) I like all my subjects		40.0	46.7	44.0	39.5	35.6	48.0	41.8
(4) I am genuinely interested in my wo	nrk	50.0	73.3	64.0	54.3	48.4	62.4	55.5
(5) I learn the things I need to know		70.0	73.3	72.0	72.3	68.5	75.0	71.9
. ,	ur own time to discuss what we learned in class	0.0	20.0	12.5	17.1	13.2	19.1	16.2
EXTENT TO WHICH STUDENT IDEN	TIFIES WITH THE SCHOOL							
(1) I learn to get along with other peop	ole	80.0	73.3	76.0	85.8	84.5	89.9	87.2
(2) I can get along with most of the st	udents even though they may not be my friends	90.0	86.7	88.0	90.6	87.4	94.1	90.7
(3) I have lots of friends		90.0	93.3	92.0	92.7	87.9	92.3	90.1
(4) having different kinds of students i	n my class helps me get along with everyone	40.0	73.3	60.0	74.2	71.8	82.7	77.3
(5) you have to get along even with st	udents you don't like	22.2	60.0	45.8	53.4	48.8	57.4	53.3
(6) I sometimes wish I were different t	han I am	20.0	73.3	52.0	40.6	33.9	39.5	36.8
	OWN STATUS WITHIN THE SCHOOL	00.7	57.4	00.0	05.4	00.0	00.0	00.4
(1) I know that people think a lot of me	5	66.7	57.1	60.9	65.4	63.2	69.0	66.1
(2) Liganization (2) Liganization (2)		30.0	53.3	44.0	51.8	42.3	65.2	54.0
(3) I feel important		50.0	73.3	64.0	62.3	60.1	63.4	61.8
(4) people credit me for what I can do		50.0	80.0	68.0	66.5	65.3	73.3	69.3
(5) teachers ask me to help out(6) people think I can do a lot of thing	s	30.0 60.0	60.0 73.3	48.0 68.0	46.8 67.5	44.9 69.2	52.0 69.4	48.5 69.3
STUDENTS' PERCEPTION OF TEAC	HERS							
(1) teachers treat me fairly in class		70.0	100.0	87.5	82.0	75.8	85.9	80.9
(2) teachers listen to what I have to sa	av	60.0	93.3	80.0	78.2	69.9	79.6	74.8
(3) teachers are usually fair	-,	60.0	100.0	84.0	77.6	71.1	78.5	74.9
(4) teachers give me the marks I dese	erve	60.0	80.0	72.0	76.9	73.8	82.8	78.4
(5) teachers help me to do my best		60.0	73.3	68.0	74.4	69.3	78.3	73.9
(6) I like my teachers		60.0	93.3	80.0	77.9	70.9	84.3	77.7
SAFETY AND SECURITY								
(1) I feel safe from personal harm		77.8	93.3	87.5	82.6	78.8	83.0	80.9
(2) I'm afraid I might be hurt		10.0	0.0	4.0	5.6	9.2	8.4	9.0
(3) Students seem to hurt each other	a lot	40.0	46.7	44.0	20.3	25.5	24.8	25.2
(4) Students pick on each other all the	e time	33.3	80.0	62.5	45.4	43.7	46.1	45.1

Schools with 5 or fewer students will not be displayed.

3/30/2004

Modification Date:

9:45:41AM

Modification Time:

Web Site: http://www.education.gov.nf.ca/sch_rep/2000/index.htm



(All values are percent agreeing with statements.)

District 6 - Lewisporte/Gander

Number of Students

					Number of Students			
School #: 421	Lakewood Academy, Glenwood		[N=21]		[N=564]	1]	N=6,028]	
SCHOOL IS A PLACE WHERE.			SCHOOL			Р	ROVINCE	
STUDENT SATISFACTION		Males	Females	<u>Total</u>	DISTRICT	Males	Females	Total
(1) I like to be		55.6	80.0	68.4	50.7	49.1	64.0	56.6
(2) I get enjoyment		33.3	58.3	47.6	44.4	44.8	54.6	49.8
(3) I feel great		33.3	58.3	47.6	43.1	42.6	53.5	48.3
(4) I really like to go		33.3	50.0	42.9	37.0	33.3	43.4	38.5
(5) learning is a lot of fun		22.2	41.7	33.3	48.8	41.2	50.9	46.1
(6) I feel happy		44.4	50.0	47.6	67.7	64.7	76.0	70.4
(7) I feel proud to be a student		44.4	58.3	52.4	63.2	57.3	74.5	66.1
STUDENT DISSATISFACTION								
(1) I feel restless		55.6	75.0	66.7	51.3	52.6	44.9	48.7
(2) there is nothing exciting to d	0	55.6	66.7	61.9	47.8	52.4	41.2	46.7
(3) I feel bored		55.6	83.3	71.4	64.2	65.3	55.8	60.4
(4) I feel sad		11.1	45.5	30.0	15.6	16.5	14.1	15.3
(5) I feel lonely		22.2	40.0	31.6	15.9	14.7	13.3	14.1
(6) I get upset		66.7	66.7	66.7	26.8	27.7	22.7	25.2
(7) You are bossed around too	much	62.5	41.7	50.0	23.6	31.5	23.3	27.4
OPPORTUNITY TO LEARN								
(1) I am happy with how well I d		66.7	66.7	66.7	77.4	70.0	78.5	74.3
(2) I know the sorts of things I d		66.7	83.3	76.2	87.8	85.2	89.7	87.4
(3) I know how to cope with the		44.4	83.3	66.7	77.2	74.3	79.3	76.9
(4) I get satisfaction from the wo	ork I do	25.0	41.7	35.0	68.8	60.9	74.5	67.8
(5) I feel good about my work		44.4	54.5	50.0	73.7	66.0	79.4	72.7
(6) I can handle my school work	(55.6	66.7	61.9	80.8	75.5	80.5	78.0
(7) the work I do is important to	me	55.6	50.0	52.4	72.5	61.8	79.6	70.7
EXTENT TO WHICH SCHOOL I	S USEFUL							
(1) I like to learn new things		55.6	91.7	76.2	90.4	84.3	91.2	87.8
(2) I find my work interesting		22.2	50.0	38.1	45.3	42.9	56.3	49.7
(3) I like all my subjects		0.0	25.0	14.3	39.5	35.6	48.0	41.8
(4) I am genuinely interested in	-	33.3	33.3	33.3	54.3	48.4	62.4	55.5
(5) I learn the things I need to ke	now	55.6	54.5	55.0	72.3	68.5	75.0	71.9
(6) my friends and I get togethe	r on our own time to discuss what we learned in class	11.1	25.0	19.0	17.1	13.2	19.1	16.2
	IDENTIFIES WITH THE SCHOOL	75.0	00.0	00.0	05.0	04.5	00.0	07.0
(1) I learn to get along with othe		75.0	83.3	80.0	85.8	84.5	89.9	87.2
	the students even though they may not be my friends	77.8	91.7	85.7	90.6	87.4	94.1	90.7
(3) I have lots of friends		77.8	100.0	90.5	92.7	87.9	92.3	90.1
	dents in my class helps me get along with everyone	77.8	75.0	76.2	74.2	71.8	82.7	77.3
(5) you have to get along even		44.4	83.3	66.7	53.4	48.8	57.4	53.3
(6) I sometimes wish I were diffe	erent than I am	44.4	58.3	52.4	40.6	33.9	39.5	36.8
STUDENT' PERCEPTION OF T (1) I know that people think a lo	HEIR OWN STATUS WITHIN THE SCHOOL	44.4	75.0	61.9	65.4	63.2	69.0	66.1
(2) people come to me for help	t of the	33.3	75.0 75.0	57.1	65.4 51.8	63.2 42.3	69.0 65.2	54.0
(3) I feel important								
	do	55.6	50.0	52.4	62.3	60.1	63.4	61.8
(4) people credit me for what I c		55.6	81.8	70.0	66.5	65.3	73.3	69.3
(5) teachers ask me to help out(6) people think I can do a lot of		33.3 55.6	63.6 75.0	50.0 66.7	46.8 67.5	44.9 69.2	52.0 69.4	48.5 69.3
STUDENTS' PERCEPTION OF	TEACHERS							
(1) teachers treat me fairly in cla		33.3	75.0	57.1	82.0	75.8	85.9	80.9
(2) teachers listen to what I have		44.4	66.7	57.1	78.2	69.9	79.6	74.8
(3) teachers are usually fair	o .o oa,	44.4	63.6	55.0	77.6	71.1	79.0 78.5	74.8
(4) teachers give me the marks	Ldeserve	22.2	75.0	52.4	76.9	73.8	82.8	74.9 78.4
(5) teachers help me to do my b		55.6	75.0 75.0	66.7	74.4	69.3	78.3	73.9
(6) I like my teachers		44.4	75.0 75.0	61.9	77.9	70.9	84.3	73.9 77.7
SAFETY AND SECURITY								
(1) I feel safe from personal har	m	77.8	66.7	71.4	82.6	78.8	83.0	80.9
(2) I'm afraid I might be hurt		22.2	16.7	19.0	5.6	9.2	8.4	9.0
(3) Students seem to hurt each	other a lot	33.3	8.3	19.0	20.3	25.5	24.8	25.2
(4) Students pick on each other	all the time	44.4	33.3	38.1	45.4	43.7	46.1	45.1

Schools with 5 or fewer students will not be displayed.

3/30/2004

Modification Date:

9:45:41AM

Modification Time:

Web Site: http://www.education.gov.nf.ca/sch_rep/2000/index.htm



Grade Twelve, 2000-01

(All values are percent agreeing with statements.)

District 6 - Lewisporte/Gander

Number of Students

-					Number of Students			
School #: 204	Lester Pearson Memorial High, Wesleyville		 [N=40]		[N=564]		N=6,028]	
SCHOOL IS A PLACE WHERE.								
			SCHOOL			ŀ	PROVINCE	
STUDENT SATISFACTION		<u>Males</u>	<u>Females</u>	<u>Total</u>	DISTRICT	<u>Males</u>	<u>Females</u>	<u>Total</u>
(1) I like to be		75.0	50.0	57.5	50.7	49.1	64.0	56.6
(2) I get enjoyment		66.7	46.4	52.5	44.4	44.8	54.6	49.8
(3) I feel great		50.0	46.4	47.5	43.1	42.6	53.5	48.3
(4) I really like to go		41.7	42.9	42.5	37.0	33.3	43.4	38.5
(5) learning is a lot of fun		45.5	50.0	48.7	48.8	41.2	50.9	46.1
(6) I feel happy		83.3	71.4	75.0	67.7	64.7	76.0	70.4
(7) I feel proud to be a student		58.3	64.3	62.5	63.2	57.3	74.5	66.1
STUDENT DISSATISFACTION								
(1) I feel restless		33.3	42.9	40.0	51.3	52.6	44.9	48.7
(2) there is nothing exciting to d	10	33.3	53.6	47.5	47.8	52.4	41.2	46.7
(3) I feel bored		50.0	50.0	50.0	64.2	65.3	55.8	60.4
(4) I feel sad		0.0	11.1	7.7	15.6	16.5	14.1	15.3
(5) I feel lonely		33.3	11.1	17.9	15.9	14.7	13.3	14.1
(6) I get upset		25.0	18.5	20.5	26.8	27.7	22.7	25.2
(7) You are bossed around too	much	16.7	11.1	12.8	23.6	31.5	23.3	27.4
OPPORTUNITY TO LEARN								
(1) I am happy with how well I d		83.3	84.6	84.2	77.4	70.0	78.5	74.3
(2) I know the sorts of things I d		91.7	85.7	87.5	87.8	85.2	89.7	87.4
(3) I know how to cope with the		66.7	85.7	80.0	77.2	74.3	79.3	76.9
(4) I get satisfaction from the wo	ork I do	66.7	85.7	80.0	68.8	60.9	74.5	67.8
(5) I feel good about my work		91.7	71.4	77.5	73.7	66.0	79.4	72.7
(6) I can handle my school work	K	83.3	88.9	87.2	80.8	75.5	80.5	78.0
(7) the work I do is important to	me	83.3	67.9	72.5	72.5	61.8	79.6	70.7
EXTENT TO WHICH SCHOOL I	IS USEFUL							
(1) I like to learn new things		83.3	96.4	92.5	90.4	84.3	91.2	87.8
(2) I find my work interesting		66.7	53.6	57.5	45.3	42.9	56.3	49.7
(3) I like all my subjects		58.3	42.9	47.5	39.5	35.6	48.0	41.8
(4) I am genuinely interested in	my work	41.7	53.8	50.0	54.3	48.4	62.4	55.5
(5) I learn the things I need to ke	now	83.3	71.4	75.0	72.3	68.5	75.0	71.9
(6) my friends and I get togethe	er on our own time to discuss what we learned in class	25.0	42.9	37.5	17.1	13.2	19.1	16.2
	IDENTIFIES WITH THE SCHOOL							
(1) I learn to get along with other	·	66.7	89.3	82.5	85.8	84.5	89.9	87.2
	the students even though they may not be my friends	75.0	88.9	84.6	90.6	87.4	94.1	90.7
(3) I have lots of friends		83.3	96.4	92.5	92.7	87.9	92.3	90.1
	dents in my class helps me get along with everyone	58.3	71.4	67.5	74.2	71.8	82.7	77.3
(5) you have to get along even	with students you don't like	25.0	59.3	48.7	53.4	48.8	57.4	53.3
(6) I sometimes wish I were diffe	erent than I am	41.7	46.4	45.0	40.6	33.9	39.5	36.8
	HEIR OWN STATUS WITHIN THE SCHOOL					.		
(1) I know that people think a lo	or or me	50.0	60.7	57.5	65.4	63.2	69.0	66.1
(2) people come to me for help		33.3	57.1	50.0	51.8	42.3	65.2	54.0
(3) I feel important		63.6	60.7	61.5	62.3	60.1	63.4	61.8
(4) people credit me for what I of		75.0	75.0	75.0	66.5	65.3	73.3	69.3
(5) teachers ask me to help out		58.3	30.8	39.5	46.8	44.9	52.0	48.5
(6) people think I can do a lot of	f things	58.3	64.3	62.5	67.5	69.2	69.4	69.3
STUDENTS' PERCEPTION OF		04 =	00.0	00.0	20.0	75.0	05.0	00.0
(1) teachers treat me fairly in cla		91.7	89.3	90.0	82.0	75.8	85.9	80.9
(2) teachers listen to what I have	e to say	81.8	85.7	84.6	78.2	69.9	79.6	74.8
(3) teachers are usually fair		91.7	75.0	80.0	77.6	71.1	78.5	74.9
(4) teachers give me the marks		100.0	100.0	100.0	76.9	73.8	82.8	78.4
(5) teachers help me to do my b	pest	91.7	100.0	97.5	74.4	69.3	78.3	73.9
(6) I like my teachers		83.3	96.4	92.5	77.9	70.9	84.3	77.7
SAFETY AND SECURITY		04.7	00.0	00.0	00.0	70.0	00.0	00.0
(1) I feel safe from personal har	IIII	91.7	89.3	90.0	82.6	78.8	83.0	80.9
(2) I'm afraid I might be hurt	ath an a lat	8.3	0.0	2.6	5.6	9.2	8.4	9.0
(3) Students seem to hurt each		8.3	0.0	2.6	20.3	25.5	24.8	25.2
(4) Students pick on each other	r all the time	25.0	10.7	15.0	45.4	43.7	46.1	45.1

Schools with 5 or fewer students will not be displayed.

3/30/2004

Modification Date:

9:45:41AM

Modification Time:

Web Site: http://www.education.gov.nf.ca/sch_rep/2000/index.htm



(All values are percent agreeing with statements.)

District 6 - Lewisporte/Gander

Number of Students

					Number of Students			
School #: 190	Lewisporte Collegiate, Lewisporte		[N=78]		[N=564]	1]	N=6,028]	
SCHOOL IS A PLACE WHERE			SCHOOL			Р	ROVINCE	
STUDENT SATISFACTION		Males	Females	<u>Total</u>	DISTRICT	Males	Females	<u>Total</u>
(1) I like to be		54.3	48.4	52.6	50.7	49.1	64.0	56.6
(2) I get enjoyment		52.2	51.6	52.6	44.4	44.8	54.6	49.8
(3) I feel great		57.8	56.7	57.9	43.1	42.6	53.5	48.3
(4) I really like to go		37.8	48.4	42.9	37.0	33.3	43.4	38.5
(5) learning is a lot of fun		43.5	51.6	47.4	48.8	41.2	50.9	46.1
(6) I feel happy		68.2	74.2	71.1	67.7	64.7	76.0	70.4
(7) I feel proud to be a student		73.3	66.7	71.1	63.2	57.3	74.5	66.1
STUDENT DISSATISFACTION								
(1) I feel restless		43.5	45.2	43.6	51.3	52.6	44.9	48.7
(2) there is nothing exciting to do		47.8	51.6	48.7	47.8	52.4	41.2	46.7
(3) I feel bored		44.4	53.3	47.4	64.2	65.3	55.8	60.4
(4) I feel sad		11.6	9.7	10.7	15.6	16.5	14.1	15.3
(5) I feel lonely		13.0	22.6	16.7	15.9	14.7	13.3	14.1
(6) I get upset	-L	24.4	22.6	23.4	26.8	27.7	22.7	25.2
(7) You are bossed around too mu	cn	17.8	12.9	15.6	23.6	31.5	23.3	27.4
OPPORTUNITY TO LEARN (1) I am happy with how well I do		68.2	89.7	75.7	77.4	70.0	78.5	74.3
(2) I know the sorts of things I do w	vell	82.6	96.8	88.5	87.8	85.2	89.7	87.4
(3) I know how to cope with the wo		89.1	80.0	85.7	77.2	74.3	79.3	76.9
(4) I get satisfaction from the work		69.6	80.6	74.4	68.8	60.9	74.5	67.8
(5) I feel good about my work		79.1	83.9	81.3	73.7	66.0	79.4	72.7
(6) I can handle my school work		91.3	87.1	89.7	80.8	75.5	80.5	78.0
(7) the work I do is important to me	•	73.3	77.4	75.3	72.5	61.8	79.6	70.7
EXTENT TO WHICH SCHOOL IS U	JSEFUL							
(1) I like to learn new things		93.5	90.3	92.3	90.4	84.3	91.2	87.8
(2) I find my work interesting		47.8	48.4	48.7	45.3	42.9	56.3	49.7
(3) I like all my subjects		35.6	61.3	46.8	39.5	35.6	48.0	41.8
(4) I am genuinely interested in my		62.2	77.4	68.8	54.3	48.4	62.4	55.5
(5) I learn the things I need to know		80.4	76.7	79.2	72.3	68.5	75.0	71.9
(6) my friends and I get together or	n our own time to discuss what we learned in class	13.0	25.8	17.9	17.1	13.2	19.1	16.2
EXTENT TO WHICH STUDENT IDI (1) I learn to get along with other po		95.7	87.1	92.3	85.8	84.5	89.9	87.2
	students even though they may not be my friends	95.7 89.1	100.0	92.3 93.6	90.6	64.5 87.4	69.9 94.1	90.7
(3) I have lots of friends	students even though they may not be my menus		83.9	93.0 87.2	92.7	87. 4 87.9	92.3	90.7
* *	ts in my class helps me get along with everyone	89.1 82.6	67.7	76.9	92.7 74.2	71.8	92.3 82.7	77.3
(5) you have to get along even with		50.0	45.2	48.7	53.4	48.8	57.4	53.3
(6) I sometimes wish I were differen	•	30.4	50.0	37.7	40.6	33.9	39.5	36.8
. ,		50.4	00.0	01.1	40.0	00.0	00.0	00.0
	IR OWN STATUS WITHIN THE SCHOOL	C4 4	50.4	00.0	05.4	CO 0	00.0	00.4
(1) I know that people think a lot of	me	64.4	58.1	62.3	65.4	63.2	69.0	66.1
(2) Liganization		37.8	51.6	44.2	51.8	42.3	65.2	54.0
(3) I feel important	do	60.9	54.8	59.0	62.3	60.1	63.4	61.8
(4) people credit me for what I can	do	63.0	71.0	66.7	66.5	65.3	73.3	69.3
(5) teachers ask me to help out(6) people think I can do a lot of thi	ings	22.2 73.9	45.2 74.2	32.5 74.4	46.8 67.5	44.9 69.2	52.0 69.4	48.5 69.3
STUDENTS' PERCEPTION OF TE	ACHERS							
(1) teachers treat me fairly in class		89.1	96.7	92.2	82.0	75.8	85.9	80.9
(2) teachers listen to what I have to		82.2	80.6	81.8	78.2	69.9	79.6	74.8
(3) teachers are usually fair		89.1	83.9	87.2	77.6	71.1	78.5	74.9
(4) teachers give me the marks I de	eserve	87.0	87.1	87.2	76.9	73.8	82.8	78.4
(5) teachers help me to do my best	t	66.7	64.5	66.2	74.4	69.3	78.3	73.9
(6) I like my teachers		80.4	90.3	84.6	77.9	70.9	84.3	77.7
SAFETY AND SECURITY		,			95 -		06.5	05 -
(1) I feel safe from personal harm		89.1	90.3	89.7	82.6	78.8	83.0	80.9
(2) I'm afraid I might be hurt	or a lat	2.3	3.2	2.6	5.6	9.2	8.4	9.0
(3) Students seem to hurt each other all		8.9	6.5	9.1	20.3	25.5	24.8	25.2
(4) Students pick on each other all	ше шпе	44.4	29.0	39.0	45.4	43.7	46.1	45.1

Schools with 5 or fewer students will not be displayed.

Web Site: http://www.education.gov.nf.ca/sch_rep/2000/index.htm

85

Modification Time:

3/30/2004

Modification Date:

9:45:41AM



Grade Twelve, 2000-01

(All values are percent agreeing with statements.)

District 6 - Lewisporte/Gander

Number of Students

School #: 192	Lumsden School Complex, Lumsden						
		[N=14]		[N=564]	1]	N=6,028]	
SCHOOL IS A PLACE WHERE	School data with 5 o	or fewer students SCHOO		r reasons of conf		ROVINCE	
STUDENT SATISFACTION		Males Females	Total	DISTRICT	<u>Males</u>	<u>Females</u>	Total
(1) I like to be		100.0	100.0	50.7	49.1	64.0	56.6
(2) I get enjoyment		88.9	71.4	44.4	44.8	54.6	49.8
(3) I feel great		100.0	78.6	43.1	42.6	53.5	48.3
(4) I really like to go		87.5	61.5	37.0	33.3	43.4	38.5
(5) learning is a lot of fun		100.0	78.6	48.8	41.2	50.9	46.1
(6) I feel happy		100.0	85.7	67.7	64.7	76.0	70.4
(7) I feel proud to be a student		88.9	92.9	63.2	57.3	74.5	66.1
STUDENT DISSATISFACTION							
(1) I feel restless		22.2	28.6	51.3	52.6	44.9	48.7
(2) there is nothing exciting to do(3) I feel bored		0.0 22.2	14.3 35.7	47.8	52.4	41.2	46.7
(4) I feel sad		0.0	35. <i>1</i> 7.1	64.2 15.6	65.3 16.5	55.8 14.1	60.4
(5) I feel lonely		11.1	7.1 7.1	15.9	14.7	13.3	15.3 14.1
(6) I get upset		22.2	21.4	26.8	27.7	22.7	25.2
(7) You are bossed around too much		11.1	14.3	23.6	31.5	23.3	27.4
OPPORTUNITY TO LEARN							
(1) I am happy with how well I do		88.9	83.3	77.4	70.0	78.5	74.3
(2) I know the sorts of things I do well		100.0	100.0	87.8	85.2	89.7	87.4
(3) I know how to cope with the work		100.0	92.9	77.2	74.3	79.3	76.9
(4) I get satisfaction from the work I do		100.0	71.4	68.8	60.9	74.5	67.8
(5) I feel good about my work		88.9	78.6	73.7	66.0	79.4	72.7
(6) I can handle my school work		100.0	92.9	80.8	75.5	80.5	78.0
(7) the work I do is important to me		100.0	85.7	72.5	61.8	79.6	70.7
EXTENT TO WHICH SCHOOL IS USE	FUL						
(1) I like to learn new things		100.0	92.9	90.4	84.3	91.2	87.8
(2) I find my work interesting		100.0	64.3	45.3	42.9	56.3	49.7
(3) I like all my subjects		77.8	64.3	39.5	35.6	48.0	41.8
(4) I am genuinely interested in my wor	rk	100.0	78.6	54.3	48.4	62.4	55.5
(5) I learn the things I need to know(6) my friends and I get together on our	r own time to discuss what we learned in class	100.0 33.3	85.7 21.4	72.3 17.1	68.5 13.2	75.0 19.1	71.9 16.2
(1) Llearn to get along with other poorl		100.0	100.0	05.0	04 5	00.0	07.0
(1) I learn to get along with other peopl	dents even though they may not be my friends	100.0	100.0	85.8	84.5	89.9	87.2
(3) I have lots of friends	dents even though they may not be my menus	100.0 100.0	92.9	90.6 92.7	87.4 87.9	94.1 92.3	90.7 90.1
()	my class helps me get along with everyone	100.0	100.0 92.9	92.7 74.2	71.8	92.3 82.7	77.3
(5) you have to get along even with stu		44.4	50.0	53.4	48.8	57.4	53.3
(6) I sometimes wish I were different th		12.5	15.4	40.6	33.9	39.5	36.8
. ,							
STUDENT' PERCEPTION OF THEIR O (1) I know that people think a lot of me		77.8	71.4	65.4	63.2	69.0	66.1
(2) people come to me for help		88.9	71.4	51.8	42.3	65.2	54.0
(3) I feel important		88.9	78.6	62.3	60.1	63.4	61.8
(4) people credit me for what I can do		100.0	78.6	66.5	65.3	73.3	69.3
(5) teachers ask me to help out		88.9	92.9	46.8	44.9	52.0	48.5
(6) people think I can do a lot of things		88.9	85.7	67.5	69.2	69.4	69.3
STUDENTS' PERCEPTION OF TEACH	IERS						
(1) teachers treat me fairly in class		88.9	92.9	82.0	75.8	85.9	80.9
(2) teachers listen to what I have to say	y	100.0	100.0	78.2	69.9	79.6	74.8
(3) teachers are usually fair		100.0	100.0	77.6	71.1	78.5	74.9
(4) teachers give me the marks I deser	ve	100.0	92.9	76.9	73.8	82.8	78.4
(5) teachers help me to do my best(6) I like my teachers		100.0 100.0	92.9 100.0	74.4 77.9	69.3 70.9	78.3 84.3	73.9 77.7
SAFETY AND SECURITY (1) I feel safe from personal harm		77.8	78.6	82.6	78.8	83.0	80.9
(2) I'm afraid I might be hurt		0.0	0.0	5.6	9.2	8.4	9.0
(3) Students seem to hurt each other a		11.1	7.1	20.3	25.5	24.8	25.2
(4) Students pick on each other all the	time	22.2	35.7	45.4	43.7	46.1	45.1
(2) I'm afraid I might be hurt(3) Students seem to hurt each other a		0.0 11.1	0.0 7.1	5.6 20.3	9.2 25.5	8.4 24.8	_

Schools with 5 or fewer students will not be displayed.

3/30/2004

Modification Date:

9:45:41AM

Modification Time:

Web Site: http://www.education.gov.nf.ca/sch_rep/2000/index.htm



(All values are percent agreeing with statements.)

District 6 - Lewisporte/Gander

Number of Students

0	D: 14 1 14 15 16 16				Number of Students			
School #: 206	Riverwood Academy, Wing's Point		[N=24]		[N=564]	1]	N=6,028]	
SCHOOL IS A PLACE WHERE			SCHOOL			Р	ROVINCE	
STUDENT SATISFACTION		Males	Females	<u>Total</u>	DISTRICT	Males	Females	Total
(1) I like to be		25.0	50.0	37.5	50.7	49.1	64.0	56.6
(2) I get enjoyment		25.0	41.7	33.3	44.4	44.8	54.6	49.8
(3) I feel great		25.0	66.7	45.8	43.1	42.6	53.5	48.3
(4) I really like to go		36.4	41.7	39.1	37.0	33.3	43.4	38.5
(5) learning is a lot of fun		27.3	58.3	43.5	48.8	41.2	50.9	46.1
(6) I feel happy		50.0	75.0	62.5	67.7	64.7	76.0	70.4
(7) I feel proud to be a student		41.7	75.0	58.3	63.2	57.3	74.5	66.1
STUDENT DISSATISFACTION								
(1) I feel restless		66.7	41.7	54.2	51.3	52.6	44.9	48.7
(2) there is nothing exciting to do		63.6	33.3	47.8	47.8	52.4	41.2	46.7
(3) I feel bored		83.3	66.7	75.0	64.2	65.3	55.8	60.4
(4) I feel sad		27.3	20.0	23.8	15.6	16.5	14.1	15.3
(5) I feel lonely		45.5	0.0	22.7	15.9	14.7	13.3	14.1
(6) I get upset		33.3	27.3	30.4	26.8	27.7	22.7	25.2
(7) You are bossed around too much		54.5	8.3	30.4	23.6	31.5	23.3	27.4
OPPORTUNITY TO LEARN (1) I am happy with how well I do		66.7	91.7	79.2	77.4	70.0	78.5	74.3
(2) I know the sorts of things I do well		83.3	100.0	91.7	87.8	85.2	89.7	87.4
(3) I know how to cope with the work		58.3	91.7	75.0	77.2	74.3	79.3	76.9
(4) I get satisfaction from the work I do				70.8			79.5 74.5	
· · · =		66.7	75.0		68.8	60.9		67.8
(5) I feel good about my work		54.5	75.0	65.2	73.7	66.0	79.4	72.7
(6) I can handle my school work		58.3	91.7	75.0	80.8	75.5	80.5	78.0
(7) the work I do is important to me		50.0	75.0	62.5	72.5	61.8	79.6	70.7
EXTENT TO WHICH SCHOOL IS USEI (1) I like to learn new things	FUL	50.0	100.0	73.9	90.4	84.3	91.2	87.8
(2) I find my work interesting		25.0	58.3	41.7	45.3	42.9	56.3	49.7
(3) I like all my subjects		9.1	41.7	26.1	39.5	35.6	48.0	41.8
(4) I am genuinely interested in my wor	rk	41.7	75.0	58.3	54.3	48.4	62.4	55.5
(5) I learn the things I need to know	N.	50.0	81.8	65.2	72.3	68.5	75.0	71.9
- · ·	r own time to discuss what we learned in class	8.3	16.7	12.5	17.1	13.2	19.1	16.2
EXTENT TO WHICH STUDENT IDENT								
(1) I learn to get along with other peopl		58.3	100.0	79.2	85.8	84.5	89.9	87.2
	dents even though they may not be my friends	58.3	100.0	79.2	90.6	87.4	94.1	90.7
(3) I have lots of friends		90.0	100.0	95.5	92.7	87.9	92.3	90.1
(4) having different kinds of students in	my class helps me get along with everyone	58.3	100.0	79.2	74.2	71.8	82.7	77.3
(5) you have to get along even with stu		27.3	75.0	52.2	53.4	48.8	57.4	53.3
(6) I sometimes wish I were different th	an I am	58.3	45.5	52.2	40.6	33.9	39.5	36.8
STUDENT' PERCEPTION OF THEIR C (1) I know that people think a lot of me	WN STATUS WITHIN THE SCHOOL	45.5	92.2	GE O	6F 4	62.0	60.0	66.1
(2) people come to me for help		45.5 45.5	83.3 66.7	65.2 56.5	65.4 51.8	63.2 42.3	69.0 65.2	66.1 54.0
(3) I feel important								
(4) people credit me for what I can do		50.0	91.7	70.8	62.3	60.1	63.4	61.8
(5) teachers ask me to help out		58.3	75.0 50.0	66.7	66.5	65.3	73.3	69.3
(6) people think I can do a lot of things		54.5 63.6	50.0 58.3	52.2 60.9	46.8 67.5	44.9 69.2	52.0 69.4	48.5 69.3
STUDENTS' PERCEPTION OF TEACH	IERS							
(1) teachers treat me fairly in class		66.7	91.7	79.2	82.0	75.8	85.9	80.9
(2) teachers listen to what I have to say	/	75.0	91.7	83.3	78.2	69.9	79.6	74.8
(3) teachers are usually fair	•	66.7	91.7	79.2	77.6	71.1	78.5	74.9
(4) teachers give me the marks I deser	ve	58.3	83.3	70.8	76.9	73.8	82.8	78.4
(5) teachers help me to do my best		66.7	83.3	75.0	74.4	69.3	78.3	73.9
(6) I like my teachers		50.0	81.8	65.2	77.9	70.9	84.3	77.7
SAFETY AND SECURITY								
(1) I feel safe from personal harm		81.8	75.0	78.3	82.6	78.8	83.0	80.9
(2) I'm afraid I might be hurt		8.3	8.3	8.3	5.6	9.2	8.4	9.0
(3) Students seem to hurt each other a	lot	41.7	16.7	29.2	20.3	25.5	24.8	25.2
(4) Students pick on each other all the	time	41.7	33.3	37.5	45.4	43.7	46.1	45.1

Schools with 5 or fewer students will not be displayed.

3/30/2004

Modification Date:

9:45:41AM

Modification Time:

Web Site: http://www.education.gov.nf.ca/sch_rep/2000/index.htm



W

Grade Twelve, 2000-01

(All values are percent agreeing with statements.)

District 6 - Lewisporte/Gander

Number of Students

Only and 11/2 4440	Orgally and Anademy Comba				Number of Students			
School #: 416	Smallwood Academy, Gambo		[N=16]		[N=564]	1]	N=6,028]	
SCHOOL IS A PLACE WHER	RE		SCHOOL	-		Р	ROVINCE	
STUDENT SATISFACTION		Males	<u>Females</u>	<u>Total</u>	DISTRICT	Males	<u>Females</u>	Total
(1) I like to be		12.5	75.0	43.8	50.7	49.1	64.0	56.6
(2) I get enjoyment		12.5	62.5	37.5	44.4	44.8	54.6	49.8
(3) I feel great		25.0	87.5	56.3	43.1	42.6	53.5	48.3
(4) I really like to go		0.0	57.1	26.7	37.0	33.3	43.4	38.5
(5) learning is a lot of fun		37.5	87.5	62.5	48.8	41.2	50.9	46.1
(6) I feel happy		50.0	87.5	68.8	67.7	64.7	76.0	70.4
(7) I feel proud to be a studer	nt	57.1	87.5	73.3	63.2	57.3	74.5	66.1
STUDENT DISSATISFACTIO	on .							
(1) I feel restless		71.4	12.5	40.0	51.3	52.6	44.9	48.7
(2) there is nothing exciting to	o do	37.5	25.0	31.3	47.8	52.4	41.2	46.7
(3) I feel bored		100.0	37.5	68.8	64.2	65.3	55.8	60.4
(4) I feel sad		25.0	14.3	20.0	15.6	16.5	14.1	15.3
(5) I feel lonely		12.5	12.5	12.5	15.9	14.7	13.3	14.1
(6) I get upset		25.0	25.0	25.0	26.8	27.7	22.7	25.2
(7) You are bossed around to	po much	14.3	0.0	7.1	23.6	31.5	23.3	27.4
OPPORTUNITY TO LEARN								
(1) I am happy with how well		75.0	75.0	75.0	77.4	70.0	78.5	74.3
(2) I know the sorts of things		100.0	100.0	100.0	87.8	85.2	89.7	87.4
(3) I know how to cope with the		71.4	87.5	80.0	77.2	74.3	79.3	76.9
(4) I get satisfaction from the	work I do	75.0	87.5	81.3	68.8	60.9	74.5	67.8
(5) I feel good about my work	(75.0	100.0	87.5	73.7	66.0	79.4	72.7
(6) I can handle my school we	ork	75.0	75.0	75.0	80.8	75.5	80.5	78.0
(7) the work I do is important	to me	62.5	75.0	68.8	72.5	61.8	79.6	70.7
EXTENT TO WHICH SCHOO	L IS USEFUL							
(1) I like to learn new things		100.0	100.0	100.0	90.4	84.3	91.2	87.8
(2) I find my work interesting		25.0	100.0	62.5	45.3	42.9	56.3	49.7
(3) I like all my subjects		37.5	50.0	43.8	39.5	35.6	48.0	41.8
(4) I am genuinely interested	-	37.5	85.7	60.0	54.3	48.4	62.4	55.5
(5) I learn the things I need to		62.5	62.5	62.5	72.3	68.5	75.0	71.9
(6) my friends and I get toget	her on our own time to discuss what we learned in class	12.5	62.5	37.5	17.1	13.2	19.1	16.2
	NT IDENTIFIES WITH THE SCHOOL	07.5	400.0	00.0	05.0	04.5	00.0	07.0
(1) I learn to get along with of		87.5	100.0	93.3	85.8	84.5	89.9	87.2
.,	of the students even though they may not be my friends	100.0	100.0	100.0	90.6	87.4	94.1	90.7
(3) I have lots of friends	to the table of the control of the c	100.0	87.5	93.8	92.7	87.9	92.3	90.1
• • •	tudents in my class helps me get along with everyone	75.0	75.0	75.0	74.2	71.8	82.7	77.3
. , ,	en with students you don't like	75.0	50.0	62.5	53.4	48.8	57.4	53.3
(6) I sometimes wish I were of	different than I am	25.0	42.9	33.3	40.6	33.9	39.5	36.8
STUDENT' PERCEPTION OF (1) I know that people think a	THEIR OWN STATUS WITHIN THE SCHOOL	75.0	97 F	81.3	65.4	63.2	69.0	66.1
(2) people come to me for he		75.0 37.5	87.5 100.0	68.8	51.8	63.2 42.3	65.2	54.0
(3) I feel important	ih		100.0	81.3	62.3	60.1	63.4	61.8
(4) people credit me for what	Loop do	62.5						
		50.0	87.5	68.8	66.5	65.3	73.3	69.3
(5) teachers ask me to help of(6) people think I can do a lot		50.0 62.5	75.0 100.0	62.5 81.3	46.8 67.5	44.9 69.2	52.0 69.4	48.5 69.3
STUDENTS' PERCEPTION O	DF TEACHERS							
(1) teachers treat me fairly in		87.5	75.0	81.3	82.0	75.8	85.9	80.9
(2) teachers listen to what I h		87.5	100.0	93.8	78.2	69.9	79.6	74.8
(3) teachers are usually fair		75.0	75.0	75.0	77.6	71.1	78.5	74.9
(4) teachers give me the mar	ks I deserve	75.0	87.5	81.3	76.9	73.8	82.8	78.4
(5) teachers help me to do m		62.5	62.5	62.5	74.4	69.3	78.3	73.9
(6) I like my teachers	,	100.0	100.0	100.0	77.9	70.9	84.3	77.7
SAFETY AND SECURITY								
(1) I feel safe from personal h	narm	87.5	75.0	81.3	82.6	78.8	83.0	80.9
(2) I'm afraid I might be hurt		12.5	0.0	6.3	5.6	9.2	8.4	9.0
(3) Students seem to hurt each	ch other a lot	25.0	12.5	18.8	20.3	25.5	24.8	25.2
(4) Students pick on each oth	ner all the time	25.0	25.0	25.0	45.4	43.7	46.1	45.1
1 2 2 2 2 2 2 2 2 2 2 2 2 2 2 2 2 2 2 2		20.0	_0.0					.5.

Schools with 5 or fewer students will not be displayed.

88



Grade Twelve, 2000-01

(All values are percent agreeing with statements.)

District 6 - Lewisporte/Gander

Number of Students

0.11.11.400	0, 0, 1, 1, 1, 1, 0, 0, 0, 0, 1, 1, 1, 1, 1, 1, 1, 1, 1, 1, 1, 1, 1,			Number of Students			
School #: 196	St. Gabriel's AG, St. Brendan's	 [N=7]		[N=564]	1]	N=6,028]	
SCHOOL IS A PLACE WHERE	School data with 5	or fewer students		or reasons of confi		ROVINCE	
STUDENT SATISFACTION		Males Females	<u>Total</u>	DISTRICT	<u>Males</u>	<u>Females</u>	<u>Total</u>
(1) I like to be			57.1	50.7	49.1	64.0	56.6
(2) I get enjoyment			57.1	44.4	44.8	54.6	49.8
(3) I feel great			71.4	43.1	42.6	53.5	48.3
(4) I really like to go			28.6	37.0	33.3	43.4	38.5
(5) learning is a lot of fun			71.4	48.8	41.2	50.9	46.1
(6) I feel happy			85.7	67.7	64.7	76.0	70.4
(7) I feel proud to be a student			71.4	63.2	57.3	74.5	66.1
STUDENT DISSATISFACTION							
(1) I feel restless			28.6	51.3	52.6	44.9	48.7
(2) there is nothing exciting to do			42.9	47.8	52.4	41.2	46.7
(3) I feel bored			28.6	64.2	65.3	55.8	60.4
(4) I feel sad			14.3	15.6	16.5	14.1	15.3
(5) I feel lonely			0.0	15.9	14.7	13.3	14.1
(6) I get upset(7) You are bossed around too much			28.6 14.3	26.8	27.7 31.5	22.7 23.3	25.2 27.4
(7) Tod are bossed around too much			14.3	23.6	31.3	23.3	27.4
OPPORTUNITY TO LEARN			400.0		70.0	70 5	740
(1) I am happy with how well I do			100.0	77.4	70.0	78.5	74.3
(2) I know the sorts of things I do well(3) I know how to cope with the work			100.0	87.8	85.2	89.7	87.4
(4) I get satisfaction from the work I do			85.7 71.4	77.2 68.8	74.3 60.9	79.3 74.5	76.9 67.8
` , •							
(5) I feel good about my work			85.7	73.7	66.0	79.4	72.7
(6) I can handle my school work(7) the work I do is important to me			100.0	80.8	75.5	80.5	78.0
(7) the work I do is important to me			85.7	72.5	61.8	79.6	70.7
EXTENT TO WHICH SCHOOL IS USEF	FUL .						
(1) I like to learn new things			85.7	90.4	84.3	91.2	87.8
(2) I find my work interesting			71.4	45.3	42.9	56.3	49.7
(3) I like all my subjects	1.		42.9	39.5	35.6	48.0	41.8
(4) I am genuinely interested in my work	K		85.7	54.3	48.4	62.4	55.5
(5) I learn the things I need to know(6) my friends and I get together on our	own time to discuss what we learned in class		85.7 14.3	72.3 17.1	68.5 13.2	75.0 19.1	71.9 16.2
(1) I learn to get along with other people			85.7	85.8	84.5	89.9	87.2
	dents even though they may not be my friends		85.7	90.6	87.4	94.1	90.7
(3) I have lots of friends	, , , , , , , , , , , , , , , , , , , ,		100.0	92.7	87.9	92.3	90.1
* *	my class helps me get along with everyone		100.0	74.2	71.8	82.7	77.3
(5) you have to get along even with stud	dents you don't like		57.1	53.4	48.8	57.4	53.3
(6) I sometimes wish I were different that	an I am		14.3	40.6	33.9	39.5	36.8
STUDENT' PERCEPTION OF THEIR O	WN STATUS WITHIN THE SCHOOL						
(1) I know that people think a lot of me	5 55 1 5011052		42.9	65.4	63.2	69.0	66.1
(2) people come to me for help			42.9	51.8	42.3	65.2	54.0
(3) I feel important			85.7	62.3	60.1	63.4	61.8
(4) people credit me for what I can do			71.4	66.5	65.3	73.3	69.3
(5) teachers ask me to help out			71.4	46.8	44.9	52.0	48.5
(6) people think I can do a lot of things			85.7	67.5	69.2	69.4	69.3
STUDENTS' PERCEPTION OF TEACH	ERS						
(1) teachers treat me fairly in class			71.4	82.0	75.8	85.9	80.9
(2) teachers listen to what I have to say	,		85.7	78.2	69.9	79.6	74.8
(3) teachers are usually fair			85.7	77.6	71.1	78.5	74.9
(4) teachers give me the marks I deserve	ve		85.7	76.9	73.8	82.8	78.4
(5) teachers help me to do my best			85.7	74.4	69.3	78.3	73.9
(6) I like my teachers			85.7	77.9	70.9	84.3	77.7
SAFETY AND SECURITY							
(1) I feel safe from personal harm			100.0	82.6	78.8	83.0	80.9
(2) I'm afraid I might be hurt			0.0	5.6	9.2	8.4	9.0
(3) Students seem to hurt each other a			0.0	20.3	25.5	24.8	25.2
(4) Students pick on each other all the t	time		42.9	45.4	43.7	46.1	45.1

Schools with 5 or fewer students will not be displayed.

Web Site: http://www.education.gov.nf.ca/sch_rep/2000/index.htm



Grade Twelve, 2000-01

(All values are percent agreeing with statements.)

District 7 - Burin Peninsula

Number of Students

School #: 223	Christ the King AG, Rushoon						
		[N=19]		[N=364]	1]	N=6,028]	
SCHOOL IS A PLACE WHERE	School data with 5 o	r fewer students SCHOOL		r reasons of conf		ROVINCE	
STUDENT SATISFACTION		Males Females	<u>Total</u>	DISTRICT	<u>Males</u>	<u>Females</u>	<u>Total</u>
(1) I like to be		37.5	36.8	53.2	49.1	64.0	56.6
(2) I get enjoyment		31.3	26.3	45.4	44.8	54.6	49.8
(3) I feel great		12.5	15.8	45.2	42.6	53.5	48.3
(4) I really like to go		6.3	5.3	33.5	33.3	43.4	38.5
(5) learning is a lot of fun		31.3	36.8	40.7	41.2	50.9	46.1
(6) I feel happy		60.0	61.1	71.4	64.7	76.0	70.4
(7) I feel proud to be a student		43.8	42.1	61.9	57.3	74.5	66.1
STUDENT DISSATISFACTION		50.0		50.4	50.0	44.0	40.7
(1) I feel restless		56.3	47.4	53.4	52.6	44.9	48.7
(2) there is nothing exciting to do(3) I feel bored		53.3 87.5	50.0 73.7	55.6 68.0	52.4 65.3	41.2 55.8	46.7 60.4
(4) I feel sad		37.5	36.8	15.8	16.5	14.1	15.3
(5) I feel lonely		6.3	10.5	12.7	14.7	13.3	14.1
(6) I get upset		43.8	42.1	25.8	27.7	22.7	25.2
(7) You are bossed around too much		31.3	26.3	24.8	31.5	23.3	27.4
OPPORTUNITY TO LEARN							
(1) I am happy with how well I do		68.8	68.4	75.5	70.0	78.5	74.3
(2) I know the sorts of things I do well		93.3	88.9	87.8	85.2	89.7	87.4
(3) I know how to cope with the work		81.3	78.9	75.0	74.3	79.3	76.9
(4) I get satisfaction from the work I do		50.0	52.6	65.7	60.9	74.5	67.8
(5) I feel good about my work		53.3	55.6	72.6	66.0	79.4	72.7
(6) I can handle my school work		68.8	63.2	75.6	75.5	80.5	78.0
(7) the work I do is important to me		62.5	52.6	68.5	61.8	79.6	70.7
EXTENT TO WHICH SCHOOL IS USEFUL	L						
(1) I like to learn new things		100.0	94.7	87.0	84.3	91.2	87.8
(2) I find my work interesting		31.3	26.3	44.7	42.9	56.3	49.7
(3) I like all my subjects		31.3	31.6	38.7	35.6	48.0	41.8
(4) I am genuinely interested in my work		43.8	42.1	53.6	48.4	62.4	55.5
(5) I learn the things I need to know (6) my friends and I get together on our over	wn time to discuss what we learned in class	56.3 20.0	52.6 16.7	72.4 13.6	68.5 13.2	75.0 19.1	71.9 16.2
(c) my monas and rigot together on our of	with the to disease what we learned in slace	20.0	10.7	13.0	10.2	13.1	10.2
EXTENT TO WHICH STUDENT IDENTIFIE (1) I learn to get along with other people	ES WITH THE SCHOOL	100.0	88.9	89.4	84.5	89.9	87.2
	nts even though they may not be my friends	93.8	89.5	92.7	87.4	94.1	90.7
(3) I have lots of friends	no even though they may not be my menas	93.8	89.5	93.1	87.4 87.9	92.3	90.1
(4) having different kinds of students in my	v class helps me get along with everyone	93.8	78.9	78.0	71.8	82.7	77.3
(5) you have to get along even with stude		20.0	16.7	56.3	48.8	57.4	53.3
(6) I sometimes wish I were different than	I am	50.0	42.1	35.5	33.9	39.5	36.8
STUDENT' PERCEPTION OF THEIR OW	N STATUS WITHIN THE SCHOOL						
(1) I know that people think a lot of me		53.3	44.4	63.0	63.2	69.0	66.1
(2) people come to me for help		66.7	55.6	51.4	42.3	65.2	54.0
(3) I feel important		43.8	36.8	58.3	60.1	63.4	61.8
(4) people credit me for what I can do		81.3	68.4	70.7	65.3	73.3	69.3
(5) teachers ask me to help out		12.5	15.8	44.3	44.9	52.0	48.5
(6) people think I can do a lot of things		71.4	76.5	69.8	69.2	69.4	69.3
STUDENTS' PERCEPTION OF TEACHER	RS	== 0	70.7	04.7	75.0	05.0	00.0
(1) teachers treat me fairly in class		75.0	73.7	81.7	75.8	85.9 70.6	80.9
(2) teachers listen to what I have to say		56.3	57.9	77.1 71.3	69.9 71.1	79.6	74.8
(3) teachers are usually fair(4) teachers give me the marks I deserve		43.8 75.0	47.4 68.4	71.3 77.4	71.1 73.8	78.5 82.8	74.9 78.4
(5) teachers help me to do my best		43.8	52.6	77.4 71.9	73.8 69.3	62.6 78.3	73.9
(6) I like my teachers		62.5	63.2	75.8	70.9	84.3	77.7
SAFETY AND SECURITY							
(1) I feel safe from personal harm		75.0	68.4	78.7	78.8	83.0	80.9
(2) I'm afraid I might be hurt		6.7	11.1	8.1	9.2	8.4	9.0
							~= ~
(3) Students seem to hurt each other a lot		25.0	26.3	29.6	25.5	24.8	25.2

Schools with 5 or fewer students will not be displayed.

90



Grade Twelve, 2000-01

(All values are percent agreeing with statements.)

District 7 - Burin Peninsula

Number of Students

Only and #2 000	Fortion a Day Assidance Of Days and la			Number of Students			
School #: 226	Fortune Bay Academy, St. Bernard's	[N=18]		[N=364]	1]	N=6,028]	
SCHOOL IS A PLACE WHERE	School data with 5 o	r fewer students		for reasons of confi		ROVINCE	
STUDENT SATISFACTION		Males Females	<u>Total</u>	DISTRICT	<u>Males</u>	<u>Females</u>	<u>Total</u>
(1) I like to be		84.6	61.1	53.2	49.1	64.0	56.6
(2) I get enjoyment		61.5	47.1	45.4	44.8	54.6	49.8
(3) I feel great		53.8	50.0	45.2	42.6	53.5	48.3
(4) I really like to go		46.2	33.3	33.5	33.3	43.4	38.5
(5) learning is a lot of fun		69.2	55.6	40.7	41.2	50.9	46.1
(6) I feel happy(7) I feel proud to be a student		69.2 84.6	61.1 77.8	71.4 61.9	64.7 57.3	76.0 74.5	70.4 66.1
		01.0	77.0	01.0	07.0	7 1.0	00.1
STUDENT DISSATISFACTION (1) I feel restless		69.2	70.6	53.4	52.6	44.9	48.7
(2) there is nothing exciting to do		66.7	70.6	55.6	52.4	41.2	46.7
(3) I feel bored		46.2	55.6	68.0	65.3	55.8	60.4
(4) I feel sad		15.4	23.5	15.8	16.5	14.1	15.3
(5) I feel lonely		30.8	33.3	12.7	14.7	13.3	14.1
(6) I get upset		38.5	33.3	25.8	27.7	22.7	25.2
(7) You are bossed around too much		38.5	38.9	24.8	31.5	23.3	27.4
OPPORTUNITY TO LEARN							
(1) I am happy with how well I do		84.6	83.3	75.5	70.0	78.5	74.3
(2) I know the sorts of things I do well		91.7	94.1	87.8	85.2	89.7	87.4
(3) I know how to cope with the work		92.3	88.2	75.0	74.3	79.3	76.9
(4) I get satisfaction from the work I do		61.5	61.1	65.7	60.9	74.5	67.8
(5) I feel good about my work		92.3	88.9	72.6	66.0	79.4	72.7
(6) I can handle my school work		69.2	77.8	75.6	75.5	80.5	78.0
(7) the work I do is important to me		92.3	88.9	68.5	61.8	79.6	70.7
EXTENT TO WHICH SCHOOL IS USEF	UL						
(1) I like to learn new things		76.9	83.3	87.0	84.3	91.2	87.8
(2) I find my work interesting		61.5	55.6	44.7	42.9	56.3	49.7
(3) I like all my subjects		23.1	33.3	38.7	35.6	48.0	41.8
(4) I am genuinely interested in my work	(76.9	72.2	53.6	48.4	62.4	55.5
(5) I learn the things I need to know	own time to discuss what we learned in class	76.9	77.8	72.4 13.6	68.5	75.0	71.9 16.2
(o) my menus and i get together on our	OWIT time to discuss what we learned in class	23.1	16.7	13.0	13.2	19.1	10.2
EXTENT TO WHICH STUDENT IDENTII		400.0	04.4	00.4	04.5	00.0	07.0
(1) I learn to get along with other people	ents even though they may not be my friends	100.0	94.1 76.5	89.4 92.7	84.5	89.9	87.2 90.7
(3) I have lots of friends	ents even though they may not be my menus	84.6 92.3	83.3	93.1	87.4 87.9	94.1 92.3	90.7
	my class helps me get along with everyone	76.9	66.7	78.0	71.8	92.3 82.7	77.3
(5) you have to get along even with stud		69.2	61.1	56.3	48.8	57.4	53.3
(6) I sometimes wish I were different that		61.5	50.0	35.5	33.9	39.5	36.8
STUDENT' PERCEPTION OF THEIR OV	AN STATUS WITHIN THE SCHOOL						
(1) I know that people think a lot of me	THE STATES WITHIN THE SCHOOL	61.5	61.1	63.0	63.2	69.0	66.1
(2) people come to me for help		53.8	44.4	51.4	42.3	65.2	54.0
(3) I feel important		69.2	72.2	58.3	60.1	63.4	61.8
(4) people credit me for what I can do		92.3	88.9	70.7	65.3	73.3	69.3
(5) teachers ask me to help out		66.7	58.8	44.3	44.9	52.0	48.5
(6) people think I can do a lot of things		69.2	66.7	69.8	69.2	69.4	69.3
STUDENTS' PERCEPTION OF TEACHE	ERS						
(1) teachers treat me fairly in class		92.3	94.4	81.7	75.8	85.9	80.9
(2) teachers listen to what I have to say		84.6	88.9	77.1	69.9	79.6	74.8
(3) teachers are usually fair		76.9	77.8	71.3	71.1	78.5	74.9
(4) teachers give me the marks I deserv	ve	92.3	94.1	77.4	73.8	82.8	78.4
(5) teachers help me to do my best(6) I like my teachers		75.0 92.3	70.6 83.3	71.9 75.8	69.3 70.9	78.3 84.3	73.9 77.7
(o) i into my teachers		92.3	00.0	73.0	10.9	04.3	11.1
SAFETY AND SECURITY		00.0	00.0	70 7	70.0	62.0	90.0
(1) I feel safe from personal harm (2) I'm afraid I might be hurt		92.3	88.9 20.4	78.7 8.1	78.8	83.0 8.4	80.9
(3) Students seem to hurt each other a l	lot	33.3 23.1	29.4 22.2	8.1 29.6	9.2 25.5	8.4 24.8	9.0 25.2
(4) Students pick on each other all the ti		53.8	47.1	50.4	43.7	46.1	45.1
(, p p sas. sa.s. an and a		00.0		оо.т	10.7	10.1	10.1

Schools with 5 or fewer students will not be displayed.

91



W

Grade Twelve, 2000-01

(All values are percent agreeing with statements.)

District 7 - Burin Peninsula

Number of Students

					Number of Students			
School #: 427	Holy Name of Mary Acad, Lawn		[N=20]		[N=364]	1]	N=6,028]	
SCHOOL IS A PLACE WHERE			SCHOOL			Р	ROVINCE	
STUDENT SATISFACTION		Males	Females	Total	DISTRICT	Males	Females	Total
STUDENT SATISFACTION (1) I like to be		16.7	62.5	35.0	53.2	49.1	64.0	56.6
(2) I get enjoyment		33.3	62.5 57.1	35.0 42.1	55.2 45.4			49.8
						44.8	54.6	
(3) I feel great		50.0	62.5	55.0	45.2	42.6	53.5	48.3
(4) I really like to go		18.2	50.0	31.6	33.5	33.3	43.4	38.5
(5) learning is a lot of fun		8.3	62.5	30.0	40.7	41.2	50.9	46.1
(6) I feel happy		50.0	87.5	65.0	71.4	64.7	76.0	70.4
(7) I feel proud to be a student		33.3	75.0	50.0	61.9	57.3	74.5	66.1
STUDENT DISSATISFACTION								
(1) I feel restless		45.5	25.0	36.8	53.4	52.6	44.9	48.7
(2) there is nothing exciting to do		60.0	12.5	38.9	55.6	52.4	41.2	46.7
(3) I feel bored		66.7	37.5	55.0	68.0	65.3	55.8	60.4
(4) I feel sad		16.7	0.0	10.0	15.8	16.5	14.1	15.3
(5) I feel lonely		0.0	0.0	0.0	12.7	14.7	13.3	14.1
. ,		16.7	12.5	15.0	25.8	27.7	22.7	25.2
(6) I get upset(7) You are bossed around too much								27.4
(7) Tou are possed around too much		25.0	25.0	25.0	24.8	31.5	23.3	27.4
OPPORTUNITY TO LEARN								
(1) I am happy with how well I do		83.3	100.0	90.0	75.5	70.0	78.5	74.3
(2) I know the sorts of things I do well		83.3	100.0	90.0	87.8	85.2	89.7	87.4
(3) I know how to cope with the work		75.0	62.5	70.0	75.0	74.3	79.3	76.9
(4) I get satisfaction from the work I do		58.3	100.0	75.0	65.7	60.9	74.5	67.8
· · · ·								
(5) I feel good about my work		58.3	100.0	75.0	72.6	66.0	79.4	72.7
(6) I can handle my school work		75.0	75.0	75.0	75.6	75.5	80.5	78.0
(7) the work I do is important to me		41.7	87.5	60.0	68.5	61.8	79.6	70.7
EXTENT TO WHICH SCHOOL IS USE	EIII							
(1) I like to learn new things	FUL	81.8	100.0	89.5	87.0	84.3	91.2	87.8
(2) I find my work interesting				50.0	44.7	42.9	56.3	49.7
(3) I like all my subjects		33.3	75.0					
	wl.	16.7	75.0	40.0	38.7	35.6	48.0	41.8
(4) I am genuinely interested in my wo	IK	25.0	87.5	50.0	53.6	48.4	62.4	55.5
(5) I learn the things I need to know	an account fine a tax affice construction of the second fine alone	50.0	87.5	65.0	72.4	68.5	75.0	71.9
(6) my mends and i get together on ou	r own time to discuss what we learned in class	16.7	37.5	25.0	13.6	13.2	19.1	16.2
EXTENT TO WHICH STUDENT IDENT	TEIES WITH THE SCHOOL							
(1) I learn to get along with other peop		83.3	100.0	90.0	89.4	84.5	89.9	87.2
	dents even though they may not be my friends	91.7	87.5	90.0	92.7	87.4	94.1	90.7
(3) I have lots of friends	dents even though they may not be my mends							
. ,	my along halps me get along with averyone	100.0	100.0	100.0	93.1	87.9	92.3	90.1
· · ·	n my class helps me get along with everyone	50.0	100.0	70.0	78.0	71.8	82.7	77.3
(5) you have to get along even with stu		75.0	87.5	80.0	56.3	48.8	57.4	53.3
(6) I sometimes wish I were different the	ian i am	16.7	12.5	15.0	35.5	33.9	39.5	36.8
STUDENT' PERCEPTION OF THEIR O	OWN STATUS WITHIN THE SCHOOL							
(1) I know that people think a lot of me		75.0	75.0	75.0	63.0	63.2	69.0	66.1
(2) people come to me for help		8.3	62.5	30.0	51.4	42.3	65.2	54.0
(3) I feel important		75.0	50.0	65.0	58.3	60.1	63.4	61.8
(4) people credit me for what I can do		75.0 75.0	75.0	75.0	70.7	65.3	73.3	69.3
(5) teachers ask me to help out		50.0	87.5	65.0	44.3	44.9	52.0	48.5
(6) people think I can do a lot of things		75.0	75.0	75.0	69.8	69.2	69.4	69.3
(o) poople tilling roan de d lot of tillinge		70.0	70.0	70.0	00.0	05.2	05.4	00.0
STUDENTS' PERCEPTION OF TEACH	HERS							
(1) teachers treat me fairly in class		100.0	100.0	100.0	81.7	75.8	85.9	80.9
(2) teachers listen to what I have to sa	у	83.3	87.5	85.0	77.1	69.9	79.6	74.8
(3) teachers are usually fair		83.3	75.0	80.0	71.3	71.1	78.5	74.9
(4) teachers give me the marks I deser	rve	58.3	87.5	70.0	77.4	73.8	82.8	78.4
(5) teachers help me to do my best		91.7	87.5	90.0	71.9	69.3	78.3	73.9
(6) I like my teachers		100.0	100.0	100.0	75.8	70.9	84.3	77.7
•								
SAFETY AND SECURITY								
(1) I feel safe from personal harm		81.8	100.0	89.5	78.7	78.8	83.0	80.9
(2) I'm afraid I might be hurt		0.0	0.0	0.0	8.1	9.2	8.4	9.0
(3) Students seem to hurt each other a		25.0	25.0	25.0	29.6	25.5	24.8	25.2
(4) Students pick on each other all the	time	36.4	37.5	36.8	50.4	43.7	46.1	45.1

Schools with 5 or fewer students will not be displayed.

92





(All values are percent agreeing with statements.)

District 7 - Burin Peninsula

Number of Students

					Number of Students			
School #: 214	John Burke School, Grand Bank		[N=48]		[N=364]	1]	N=6,028]	
SCHOOL IS A PLACE WHERE			SCHOOL			Р	ROVINCE	
STUDENT SATISFACTION		Males	Females	<u>Total</u>	DISTRICT	Males	Females	Total
(1) I like to be		46.2	57.1	51.1	53.2	49.1	64.0	56.6
(2) I get enjoyment		37.0	38.1	37.5	45.4	44.8	54.6	49.8
(3) I feel great		25.9	52.4	37.5	45.2	42.6	53.5	48.3
(4) I really like to go		29.6	42.9	35.4	33.5	33.3	43.4	38.5
(5) learning is a lot of fun		25.9	30.0	27.7	40.7	41.2	50.9	46.1
(6) I feel happy		55.6	85.7	68.8	71.4	64.7	76.0	70.4
(7) I feel proud to be a student		57.7	61.9	59.6	61.9	57.3	74.5	66.1
STUDENT DISSATISFACTION								
(1) I feel restless		42.3	52.4	46.8	53.4	52.6	44.9	48.7
(2) there is nothing exciting to do)	66.7	61.9	64.6	55.6	52.4	41.2	46.7
(3) I feel bored		76.9	70.0	73.9	68.0	65.3	55.8	60.4
(4) I feel sad		19.2	9.5	14.9	15.8	16.5	14.1	15.3
(5) I feel lonely		3.7	9.5	6.3	12.7	14.7	13.3	14.1
(6) I get upset		18.5	28.6	22.9	25.8	27.7	22.7	25.2
(7) You are bossed around too n	nuch	7.4	23.8	14.6	24.8	31.5	23.3	27.4
OPPORTUNITY TO LEARN								
(1) I am happy with how well I do		74.1	81.0	77.1	75.5	70.0	78.5	74.3
(2) I know the sorts of things I do		88.5	76.2	83.0	87.8	85.2	89.7	87.4
(3) I know how to cope with the		77.8	71.4	75.0	75.0	74.3	79.3	76.9
(4) I get satisfaction from the wo	rk I do	63.0	76.2	68.8	65.7	60.9	74.5	67.8
(5) I feel good about my work		74.1	76.2	75.0	72.6	66.0	79.4	72.7
(6) I can handle my school work		85.2	71.4	79.2	75.6	75.5	80.5	78.0
(7) the work I do is important to r	me	74.1	71.4	72.9	68.5	61.8	79.6	70.7
EXTENT TO WHICH SCHOOL IS	SUSEFUL							
(1) I like to learn new things		88.9	80.0	85.1	87.0	84.3	91.2	87.8
(2) I find my work interesting		44.4	55.0	48.9	44.7	42.9	56.3	49.7
(3) I like all my subjects		33.3	52.4	41.7	38.7	35.6	48.0	41.8
(4) I am genuinely interested in r	· ·	63.0	47.6	56.3	53.6	48.4	62.4	55.5
(5) I learn the things I need to kn	now	85.2	57.1	72.9	72.4	68.5	75.0	71.9
(6) my friends and I get together	on our own time to discuss what we learned in class	11.1	0.0	6.4	13.6	13.2	19.1	16.2
EXTENT TO WHICH STUDENT (1) I learn to get along with other	IDENTIFIES WITH THE SCHOOL	400.0	05.7	00.0	00.4	04.5	00.0	07.0
. ,	• •	100.0	85.7	93.8	89.4	84.5	89.9	87.2
	he students even though they may not be my friends	88.9	100.0	93.6	92.7	87.4	94.1	90.7
(3) I have lots of friends	anta in mu alaga halpa ma gat alang with avanyana	88.9	95.2	91.7	93.1	87.9	92.3	90.1
	ents in my class helps me get along with everyone	72.0	61.9	67.4	78.0	71.8	82.7	77.3
(5) you have to get along even w	· · · · · · · · · · · · · · · · · · ·	50.0	33.3	42.6	56.3	48.8	57.4	53.3
(6) I sometimes wish I were diffe	rent than I am	34.6	52.4	42.6	35.5	33.9	39.5	36.8
	HEIR OWN STATUS WITHIN THE SCHOOL	04.0	40.0	F2 2	62.0	60.0	60.0	66.4
(1) I know that people think a lot	OI THE	64.0	40.0	53.3	63.0	63.2	69.0	66.1
(2) people come to me for help		38.5	47.6	42.6	51.4	42.3	65.2	54.0
(3) I feel important		48.0	52.4	50.0	58.3	60.1	63.4	61.8
(4) people credit me for what I ca	an do	66.7	52.4	60.4	70.7	65.3	73.3	69.3
(5) teachers ask me to help out(6) people think I can do a lot of	things	40.7 76.9	28.6 57.1	35.4 68.1	44.3 69.8	44.9 69.2	52.0 69.4	48.5 69.3
STUDENTS' PERCEPTION OF 1	FACHERS.							
(1) teachers treat me fairly in cla		88.9	71.4	81.3	81.7	75.8	85.9	80.9
(2) teachers listen to what I have		88.9	71.4 71.4	81.3	77.1	75.8 69.9	65.9 79.6	74.8
(3) teachers are usually fair	, to our	85.2	60.0	74.5	71.3	71.1	79.6 78.5	74.6 74.9
(4) teachers give me the marks I	I desenve	85.2 81.5	66.7	74.5 75.0	71.3 77.4	71.1 73.8	78.5 82.8	74.9 78.4
(5) teachers help me to do my be		77.8	65.0	75.0 72.3	77.4 71.9	73.8 69.3	82.8 78.3	78.4 73.9
(6) I like my teachers		77.8 74.1	81.0	72.3 77.1	71.9 75.8	70.9	78.3 84.3	73.9 77.7
SAFETY AND SECURITY								
(1) I feel safe from personal harr	n	69.2	66.7	68.1	78.7	78.8	83.0	80.9
(2) I'm afraid I might be hurt		3.7	10.0	6.4	8.1	9.2	8.4	9.0
(3) Students seem to hurt each of	other a lot	18.5	35.0	25.5	29.6	25.5	24.8	25.2
(4) Students pick on each other		37.0	45.0	40.4	50.4	43.7	46.1	45.1
				•				

Schools with 5 or fewer students will not be displayed.

. . .

93



W

Grade Twelve, 2000-01

(All values are percent agreeing with statements.)

District 7 - Burin Peninsula

Number of Students

					Number of Students			
School #: 219	Marystown Central High, Marystown		[N=68]		[N=364]	1]	N=6,028]	
SCHOOL IS A PLACE WHERE			SCHOOL			Р	ROVINCE	
STUDENT SATISFACTION		Males	Females	<u>Total</u>	DISTRICT	Males	Females	Total
(1) I like to be		39.1	65.1	54.4	53.2	49.1	64.0	56.6
(2) I get enjoyment		52.4	58.5	54.7	45.4	44.8	54.6	49.8
(3) I feel great		47.8	57.1	55.2	45.2	42.6	53.5	48.3
(4) I really like to go		30.4	48.7	42.2	33.5	33.3	43.4	38.5
(5) learning is a lot of fun		39.1	61.0	51.5	40.7	41.2	50.9	46.1
(6) I feel happy		81.0	81.4	81.8	71.4	64.7	76.0	70.4
(7) I feel proud to be a student		65.2	71.4	68.7	61.9	57.3	74.5	66.1
STUDENT DISSATISFACTION								
(1) I feel restless		50.0	46.3	49.2	53.4	52.6	44.9	48.7
(2) there is nothing exciting to do		61.9	52.4	56.9	55.6	52.4	41.2	46.7
(3) I feel bored		78.3	58.1	64.7	68.0	65.3	55.8	60.4
(4) I feel sad		17.4	11.6	14.7	15.8	16.5	14.1	15.3
(5) I feel lonely		21.7	11.9	14.9	12.7	14.7	13.3	14.1
(6) I get upset		17.4	17.1	16.7	25.8	27.7	22.7	25.2
(7) You are bossed around too much	h	13.0	23.3	20.6	24.8	31.5	23.3	27.4
OPPORTUNITY TO LEARN (1) I am happy with how well I do		65.2	67.4	67.6	75.5	70.0	78.5	74.3
(2) I know the sorts of things I do we	sii	91.3	86.0	86.8	87.8	85.2	89.7	87.4
(3) I know how to cope with the work		82.6	69.8	73.5	75.0	74.3	79.3	76.9
(4) I get satisfaction from the work I		56.5	59.5	59.7	65.7	60.9	74.5	67.8
· · · -	uo							
(5) I feel good about my work		63.6	74.4	71.6	72.6	66.0	79.4	72.7
(6) I can handle my school work		82.6	63.4	69.7	75.6	75.5	80.5	78.0
(7) the work I do is important to me		59.1	81.0	72.7	68.5	61.8	79.6	70.7
EXTENT TO WHICH SCHOOL IS US (1) I like to learn new things	SEFUL	78.3	95.3	89.7	87.0	84.3	91.2	87.8
(2) I find my work interesting		43.5	42.9	43.3	44.7	42.9	56.3	49.7
(3) I like all my subjects		30.4	51.2	44.1	38.7	35.6	48.0	41.8
(4) I am genuinely interested in my v	work	39.1	59.5	53.7	53.6	48.4	62.4	55.5
(5) I learn the things I need to know		65.2	80.5	75.8	72.4	68.5	75.0	71.9
- · ·	our own time to discuss what we learned in class	13.0	22.0	19.7	13.6	13.2	19.1	16.2
EXTENT TO WHICH STUDENT IDEI	NTIFIES WITH THE SCHOOL							
(1) I learn to get along with other peo	ople	90.5	90.7	89.4	89.4	84.5	89.9	87.2
(2) I can get along with most of the s	students even though they may not be my friends	100.0	97.6	97.0	92.7	87.4	94.1	90.7
(3) I have lots of friends		91.3	100.0	95.4	93.1	87.9	92.3	90.1
(4) having different kinds of students	s in my class helps me get along with everyone	86.4	90.7	89.6	78.0	71.8	82.7	77.3
(5) you have to get along even with:	students you don't like	43.5	65.9	59.1	56.3	48.8	57.4	53.3
(6) I sometimes wish I were different	t than I am	34.8	41.9	39.7	35.5	33.9	39.5	36.8
	R OWN STATUS WITHIN THE SCHOOL		 .	74.0	22.2	20 -	66.5	60 :
(1) I know that people think a lot of n	ne	69.6	74.4	71.9	63.0	63.2	69.0	66.1
(2) people come to me for help		40.9	71.4	62.1	51.4	42.3	65.2	54.0
(3) I feel important	1_	60.9	64.3	64.2	58.3	60.1	63.4	61.8
(4) people credit me for what I can d	10	52.2	88.1	74.6	70.7	65.3	73.3	69.3
(5) teachers ask me to help out(6) people think I can do a lot of thin	gs	43.5 73.9	51.2 81.4	48.5 79.4	44.3 69.8	44.9 69.2	52.0 69.4	48.5 69.3
STUDENTS' PERCEPTION OF TEA	CHERS							
(1) teachers treat me fairly in class	VIII.	82.6	88.1	86.4	81.7	75.8	85.9	80.9
(2) teachers listen to what I have to	sav	73.9	76.7	76.5	77.1	69.9	79.6	74.8
(3) teachers are usually fair	 ,	78.3	70.7 79.1	70.3 79.4	71.3	71.1	79.0 78.5	74.8
(4) teachers give me the marks I des	serve	69.6	79.1	76.5	77.4	73.8	82.8	78.4
(5) teachers help me to do my best		50.0	86.0	74.6	71.9	69.3	78.3	73.9
(6) I like my teachers		82.6	83.7	83.8	75.8	70.9	84.3	77.7
SAFETY AND SECURITY								
(1) I feel safe from personal harm		81.8	85.7	83.3	78.7	78.8	83.0	80.9
(2) I'm afraid I might be hurt		4.3	0.0	3.0	8.1	9.2	8.4	9.0
(3) Students seem to hurt each othe		26.1	26.2	26.9	29.6	25.5	24.8	25.2
(4) Students pick on each other all the	he time	39.1	41.9	41.2	50.4	43.7	46.1	45.1

Schools with 5 or fewer students will not be displayed.

. . .

94



(All values are percent agreeing with statements.)

District 7 - Burin Peninsula

Number of Students

					Number of Students			
School #: 209	Pearce Regional High, Salt Pond		[N=114]		[N=364]	1]	N=6,028]	
SCHOOL IS A PLACE WHERE			SCHOOL			Р	ROVINCE	
STUDENT SATISFACTION		Males	Females	<u>Total</u>	DISTRICT	Males	Females	<u>Total</u>
(1) I like to be		48.1	59.3	53.5	53.2	49.1	64.0	56.6
(2) I get enjoyment		46.2	37.9	42.3	45.4	44.8	54.6	49.8
(3) I feel great		48.1	45.8	47.4	45.2	42.6	53.5	48.3
(4) I really like to go		24.5	39.0	31.9	33.5	33.3	43.4	38.5
(5) learning is a lot of fun		27.8	39.0	34.2	40.7	41.2	50.9	46.1
(6) I feel happy		70.4	74.1	72.6	71.4	64.7	76.0	70.4
(7) I feel proud to be a student		55.6	66.1	61.4	61.9	57.3	74.5	66.1
STUDENT DISSATISFACTION								
(1) I feel restless		69.8	53.4	61.6	53.4	52.6	44.9	48.7
(2) there is nothing exciting to do		64.8	62.7	64.0	55.6	52.4	41.2	46.7
(3) I feel bored		77.8	79.7	78.9	68.0	65.3	55.8	60.4
(4) I feel sad		17.0	18.6	17.7	15.8	16.5	14.1	15.3
(5) I feel lonely		18.5	13.6	15.8	12.7	14.7	13.3	14.1
(6) I get upset		25.9	17.2	21.2	25.8	27.7	22.7	25.2
(7) You are bossed around too n	nuch	24.1	20.7	22.1	24.8	31.5	23.3	27.4
OPPORTUNITY TO LEARN (1) I am happy with how well I do		81.5	72.9	77.2	75.5	70.0	78.5	74.3
(2) I know the sorts of things I do		87.0	88.1	87.7	87.8	85.2	89.7	87.4
(3) I know how to cope with the		69.8	79.3	75.0	75.0	74.3	79.3	76.9
(4) I get satisfaction from the wo		60.4	75.9	68.8	65.7	60.9	74.5	67.8
(5) I feel good about my work		74.1	75.9	75.2	72.6	66.0	79.4	72.7
(6) I can handle my school work			73.9 74.6	78.1	72.6 75.6			
(7) the work I do is important to i		81.5 53.7	78.0	66.7	68.5	75.5 61.8	80.5 79.6	78.0 70.7
EXTENT TO WHICH SCHOOL IS	SUSEFUL							
(1) I like to learn new things		79.2	86.4	83.2	87.0	84.3	91.2	87.8
(2) I find my work interesting		25.9	43.1	35.4	44.7	42.9	56.3	49.7
(3) I like all my subjects		24.5	39.0	32.7	38.7	35.6	48.0	41.8
(4) I am genuinely interested in r	my work	42.6	57.6	50.9	53.6	48.4	62.4	55.5
(5) I learn the things I need to kr	- -	74.1	66.1	70.2	72.4	68.5	75.0	71.9
(6) my friends and I get together	on our own time to discuss what we learned in class	11.1	6.9	8.8	13.6	13.2	19.1	16.2
	IDENTIFIES WITH THE SCHOOL							
(1) I learn to get along with other		83.3	89.7	86.7	89.4	84.5	89.9	87.2
. ,	he students even though they may not be my friends	96.2	96.6	96.5	92.7	87.4	94.1	90.7
(3) I have lots of friends		94.4	89.8	92.1	93.1	87.9	92.3	90.1
	ents in my class helps me get along with everyone	74.1	81.0	77.9	78.0	71.8	82.7	77.3
(5) you have to get along even w	•	63.0	63.8	63.7	56.3	48.8	57.4	53.3
(6) I sometimes wish I were diffe	erent than I am	22.2	42.4	32.5	35.5	33.9	39.5	36.8
STUDENT' PERCEPTION OF THE (1) I know that people think a lot	HEIR OWN STATUS WITHIN THE SCHOOL	62.2	62.1	62.5	62.0	62.2	60.0	66.1
(2) people come to me for help	of the	62.3 37.0	62.7	62.5 50.9	63.0 51.4	63.2 42.3	69.0 65.2	66.1 54.0
(3) I feel important		61.1	51.7	56.6	58.3	60.1	63.4	61.8
(4) people credit me for what I ca	an do	71.7	66.1	69.0	70.7	65.3	73.3	69.3
(5) teachers ask me to help out	an do	22.2	48.3	36.3	44.3	44.9	73.3 52.0	48.5
(6) people think I can do a lot of	things	64.8	59.3	62.3	69.8	69.2	69.4	69.3
STUDENTS' PERCEPTION OF 1	reachers							
(1) teachers treat me fairly in cla		70.4	88.1	79.8	81.7	75.8	85.9	80.9
(2) teachers listen to what I have		72.2	86.4	79.8	77.1	69.9	79.6	74.8
(3) teachers are usually fair		63.0	83.1	73.7	71.3	71.1	78.5	74.9
(4) teachers give me the marks I	I deserve	70.4	84.7	78.1	77.4	73.8	82.8	78.4
(5) teachers help me to do my be	est	59.3	74.6	67.5	71.9	69.3	78.3	73.9
(6) I like my teachers		63.0	78.0	71.1	75.8	70.9	84.3	77.7
SAFETY AND SECURITY			±	05 -				
(1) I feel safe from personal harr	n	83.3	81.0	82.3	78.7	78.8	83.0	80.9
(2) I'm afraid I might be hurt	office and the	5.6	8.5	7.0	8.1	9.2	8.4	9.0
(3) Students seem to hurt each (38.9	35.6	36.8	29.6	25.5	24.8	25.2
(4) Students pick on each other	all the time	64.8	71.2	67.5	50.4	43.7	46.1	45.1

Schools with 5 or fewer students will not be displayed.

3/30/2004

Modification Date:

9:45:41AM

Modification Time:

Web Site: http://www.education.gov.nf.ca/sch_rep/2000/index.htm



(All values are percent agreeing with statements.)

District 7 - Burin Peninsula

Number of Students

					Number of Students			
School #: 218	St. Joseph's Academy, Lamaline		[N=26]		[N=364]	1]	N=6,028]	
SCHOOL IS A PLACE WHERE	i		SCHOOL			Р	ROVINCE	
STUDENT SATISFACTION		Males	Females	<u>Total</u>	DISTRICT	Males	Females	Total
(1) I like to be		62.5	30.0	50.0	53.2	49.1	64.0	56.6
(2) I get enjoyment		25.0	60.0	38.5	45.4	44.8	54.6	49.8
(3) I feel great		25.0	30.0	26.9	45.2	42.6	53.5	48.3
(4) I really like to go		12.5	10.0	11.5	33.5	33.3	43.4	38.5
(5) learning is a lot of fun		37.5	60.0	46.2	40.7	41.2	50.9	46.1
(6) I feel happy		56.3	80.0	65.4	71.4	64.7	76.0	70.4
(7) I feel proud to be a student		50.0	60.0	53.8	61.9	57.3	74.5	66.1
STUDENT DISSATISFACTION								
(1) I feel restless	I.	62.5	90.0	73.1	53.4	52.6	44.9	48.7
(2) there is nothing exciting to c	10	50.0	20.0	38.5	55.6	52.4	41.2	46.7
(3) I feel bored		75.0	60.0	69.2	68.0	65.3	55.8	60.4
(4) I feel sad (5) I feel lonely		12.5 0.0	20.0	15.4	15.8 12.7	16.5	14.1	15.3 14.1
(6) I get upset		62.5	0.0 50.0	0.0 57.7	25.8	14.7 27.7	13.3 22.7	25.2
(7) You are bossed around too	much	31.3	30.0	30.8	25.6 24.8	31.5	23.3	25.2 27.4
. ,	much	31.3	30.0	30.6	24.0	31.3	23.3	21.4
OPPORTUNITY TO LEARN (1) I am happy with how well I of	do	75.0	70.0	73.1	75.5	70.0	78.5	74.3
(2) I know the sorts of things I d		81.3	100.0	88.5	87.8	85.2	89.7	87.4
(3) I know how to cope with the		60.0	70.0	64.0	75.0	74.3	79.3	76.9
(4) I get satisfaction from the w		37.5	60.0	46.2	65.7	60.9	74.5	67.8
(5) I feel good about my work		50.0	70.0	57.7	72.6	66.0	79.4	72.7
(6) I can handle my school worl	k	68.8	70.0	69.2	75.6	75.5	80.5	78.0
(7) the work I do is important to		43.8	60.0	50.0	68.5	61.8	79.6	70.7
EXTENT TO WHICH SCHOOL	IS USEFUL							
(1) I like to learn new things		81.3	100.0	88.5	87.0	84.3	91.2	87.8
(2) I find my work interesting		31.3	30.0	30.8	44.7	42.9	56.3	49.7
(3) I like all my subjects		31.3	40.0	34.6	38.7	35.6	48.0	41.8
(4) I am genuinely interested in		31.3	30.0	30.8	53.6	48.4	62.4	55.5
(5) I learn the things I need to k		56.3	60.0	57.7	72.4	68.5	75.0	71.9
(b) my friends and I get togethe	er on our own time to discuss what we learned in class	6.3	10.0	7.7	13.6	13.2	19.1	16.2
EXTENT TO WHICH STUDENT (1) I learn to get along with other	TIDENTIFIES WITH THE SCHOOL	75.0	100.0	84.6	89.4	84.5	89.9	87.2
	the students even though they may not be my friends	87.5	90.0	88.5	92.7	87.4	94.1	90.7
(3) I have lots of friends	the stadents even though they may not be my mends	93.8	100.0	96.2	93.1	87.4 87.9	92.3	90.7
	dents in my class helps me get along with everyone	75.0	90.0	80.8	78.0	71.8	82.7	77.3
(5) you have to get along even		50.0	70.0	57.7	56.3	48.8	57.4	53.3
(6) I sometimes wish I were diff	•	31.3	50.0	38.5	35.5	33.9	39.5	36.8
STUDENT' DEDOEDTION OF T	THEIR OWN STATUS WITHIN THE SCHOOL							
(1) I know that people think a lo		50.0	70.0	57.7	63.0	63.2	69.0	66.1
(2) people come to me for help		37.5	60.0	46.2	51.4	42.3	65.2	54.0
(3) I feel important		43.8	50.0	46.2	58.3	60.1	63.4	61.8
(4) people credit me for what I	can do	75.0	60.0	69.2	70.7	65.3	73.3	69.3
(5) teachers ask me to help out		68.8	60.0	65.4	44.3	44.9	52.0	48.5
(6) people think I can do a lot o	f things	56.3	60.0	57.7	69.8	69.2	69.4	69.3
STUDENTS' PERCEPTION OF								
(1) teachers treat me fairly in cl		81.3	80.0	8.08	81.7	75.8	85.9	80.9
(2) teachers listen to what I have	ve to say	87.5	66.7	80.0	77.1	69.9	79.6	74.8
(3) teachers are usually fair		68.8	70.0	69.2	71.3	71.1	78.5	74.9
(4) teachers give me the marks		93.8	70.0	84.6	77.4	73.8	82.8	78.4
(5) teachers help me to do my l	best	75.0	88.9	80.0	71.9	69.3	78.3	73.9
(6) I like my teachers		81.3	70.0	76.9	75.8	70.9	84.3	77.7
SAFETY AND SECURITY (1) I feel safe from personal ha	rm	53.3	66.7	58.3	78.7	78.8	83.0	80.9
(2) I'm afraid I might be hurt		53.3 12.5	30.0	56.3 19.2	76.7 8.1	76.6 9.2	8.4	9.0
(3) Students seem to hurt each	other a lot	50.0	40.0	46.2	29.6	25.5	24.8	25.2
(4) Students pick on each other		43.8	60.0	50.0	50.4	43.7	46.1	45.1
. ,		.0.0	55.5	- 3.0	55. .			

Schools with 5 or fewer students will not be displayed.

3/30/2004

Modification Date:

9:45:41AM

Modification Time:

Web Site: http://www.education.gov.nf.ca/sch_rep/2000/index.htm



Grade Twelve, 2000-01

(All values are percent agreeing with statements.)

District 7 - Burin Peninsula

Number of Students

					Number of Students			
School #: 229	St. Joseph's All Grade, Terrenceville		[N=19]		[N=364]	1]	N=6,028]	
SCHOOL IS A PLACE WHERE			SCHOOL			Р	ROVINCE	
STUDENT SATISFACTION		Males	Females	<u>Total</u>	DISTRICT	Males	Females	Total
(1) I like to be		44.4	70.0	57.9	53.2	49.1	64.0	56.6
(2) I get enjoyment		55.6	70.0	63.2	45.4	44.8	54.6	49.8
(3) I feel great		22.2	50.0	36.8	45.2	42.6	53.5	48.3
(4) I really like to go		11.1	80.0	47.4	33.5	33.3	43.4	38.5
(5) learning is a lot of fun		44.4	70.0	57.9	40.7	41.2	50.9	46.1
(6) I feel happy		44.4	80.0	63.2	71.4	64.7	76.0	70.4
(7) I feel proud to be a student		44.4	70.0	57.9	61.9	57.3	74.5	66.1
STUDENT DISSATISFACTION								
(1) I feel restless		33.3	40.0	36.8	53.4	52.6	44.9	48.7
(2) there is nothing exciting to do		44.4	40.0	42.1	55.6	52.4	41.2	46.7
(3) I feel bored		66.7	40.0	52.6	68.0	65.3	55.8	60.4
(4) I feel sad		22.2	0.0	10.5	15.8	16.5	14.1	15.3
(5) I feel lonely		11.1	10.0	10.5	12.7	14.7	13.3	14.1
(6) I get upset		66.7	10.0	36.8	25.8	27.7	22.7	25.2
(7) You are bossed around too muc	ch	55.6	20.0	36.8	24.8	31.5	23.3	27.4
OPPORTUNITY TO LEARN								
(1) I am happy with how well I do		88.9	80.0	84.2	75.5	70.0	78.5	74.3
(2) I know the sorts of things I do w	rell	100.0	90.0	94.7	87.8	85.2	89.7	87.4
(3) I know how to cope with the wor	rk	77.8	80.0	78.9	75.0	74.3	79.3	76.9
(4) I get satisfaction from the work	I do	88.9	80.0	84.2	65.7	60.9	74.5	67.8
(5) I feel good about my work		66.7	80.0	73.7	72.6	66.0	79.4	72.7
(6) I can handle my school work		100.0	80.0	89.5	75.6	75.5	80.5	78.0
(7) the work I do is important to me		55.6	70.0	63.2	68.5	61.8	79.6	70.7
EXTENT TO WHICH SCHOOL IS U	ISEFUL							
(1) I like to learn new things		88.9	80.0	84.2	87.0	84.3	91.2	87.8
(2) I find my work interesting		77.8	70.0	73.7	44.7	42.9	56.3	49.7
(3) I like all my subjects		33.3	50.0	42.1	38.7	35.6	48.0	41.8
(4) I am genuinely interested in my	work	77.8	60.0	68.4	53.6	48.4	62.4	55.5
(5) I learn the things I need to know	V	88.9	90.0	89.5	72.4	68.5	75.0	71.9
(6) my friends and I get together on	our own time to discuss what we learned in class	11.1	20.0	15.8	13.6	13.2	19.1	16.2
EXTENT TO WHICH STUDENT IDE			•••		20.4	24.5		07.0
(1) I learn to get along with other pe	·	88.9	90.0	89.5	89.4	84.5	89.9	87.2
· · · · · · · · · · · · · · · · · · ·	students even though they may not be my friends	88.9	100.0	94.7	92.7	87.4	94.1	90.7
(3) I have lots of friends		100.0	100.0	100.0	93.1	87.9	92.3	90.1
· · · · · ·	ts in my class helps me get along with everyone	33.3	88.9	61.1	78.0	71.8	82.7	77.3
(5) you have to get along even with	•	33.3	30.0	31.6	56.3	48.8	57.4	53.3
(6) I sometimes wish I were differer	nt than I am	33.3	30.0	31.6	35.5	33.9	39.5	36.8
STUDENT' PERCEPTION OF THEI (1) I know that people think a lot of	R OWN STATUS WITHIN THE SCHOOL	88.9	70.0	78.9	63.0	63.2	69.0	66.1
(2) people come to me for help		55.6	80.0	78.9 68.4	51.4	42.3	65.2	54.0
(3) I feel important		55.6 77.8	80.0 80.0	68.4 78.9	51.4 58.3	42.3 60.1	63.4	54.0 61.8
(4) people credit me for what I can	do							
(5) teachers ask me to help out	do	88.9	80.0	84.2	70.7	65.3	73.3	69.3
(6) people think I can do a lot of thin	ngs	33.3 77.8	77.8 90.0	55.6 84.2	44.3 69.8	44.9 69.2	52.0 69.4	48.5 69.3
STUDENTS' PERCEPTION OF TEA	ACHERS							
(1) teachers treat me fairly in class		66.7	80.0	73.7	81.7	75.8	85.9	80.9
(2) teachers listen to what I have to		66.7	80.0	73.7	77.1	69.9	79.6	74.8
(3) teachers are usually fair	•	77.8	60.0	68.4	71.3	71.1	78.5	74.9
(4) teachers give me the marks I de	eserve	77.8	90.0	84.2	77.4	73.8	82.8	78.4
(5) teachers help me to do my best		77.8	90.0	84.2	71.9	69.3	78.3	73.9
(6) I like my teachers		55.6	77.8	66.7	75.8	70.9	84.3	77.7
SAFETY AND SECURITY								
(1) I feel safe from personal harm		66.7	70.0	68.4	78.7	78.8	83.0	80.9
(2) I'm afraid I might be hurt		0.0	0.0	0.0	8.1	9.2	8.4	9.0
(3) Students seem to hurt each other	er a lot	22.2	10.0	15.8	29.6	25.5	24.8	25.2
(4) Students pick on each other all	the time	66.7	40.0	52.6	50.4	43.7	46.1	45.1

Schools with 5 or fewer students will not be displayed.

3/30/2004

Modification Date:

9:45:41AM

Modification Time:

Web Site: http://www.education.gov.nf.ca/sch_rep/2000/index.htm



(All values are percent agreeing with statements.)

District 7 - Burin Peninsula

Number of Students

0.11.// 000	0.1				Number of Students			
School #: 228	St. Lawrence Central High, St. Lawrence		[N=32]		[N=364]	1]	N=6,028]	
SCHOOL IS A PLACE WHERE			SCHOOL			P	ROVINCE	
STUDENT SATISFACTION		Males	Females	<u>Total</u>	DISTRICT	Males	Females	Total
(1) I like to be		56.3	86.7	68.8	53.2	49.1	64.0	56.6
(2) I get enjoyment		43.8	73.3	56.3	45.4	44.8	54.6	49.8
(3) I feel great		50.0	66.7	56.3	45.2	42.6	53.5	48.3
(4) I really like to go		37.5	60.0	46.9	33.5	33.3	43.4	38.5
(5) learning is a lot of fun		43.8	53.3	46.9	40.7	41.2	50.9	46.1
(6) I feel happy		62.5	93.3	75.0	71.4	64.7	76.0	70.4
(7) I feel proud to be a student		50.0	93.3	71.9	61.9	57.3	74.5	66.1
STUDENT DISSATISFACTION								
(1) I feel restless		50.0	33.3	40.6	53.4	52.6	44.9	48.7
(2) there is nothing exciting to do		46.7	26.7	35.5	55.6	52.4	41.2	46.7
(3) I feel bored		50.0	40.0	46.9	68.0	65.3	55.8	60.4
(4) I feel sad		0.0	6.7	3.1	15.8	16.5	14.1	15.3
(5) I feel lonely		13.3	13.3	16.1	12.7	14.7	13.3	14.1
(6) I get upset		31.3	20.0	25.0	25.8	27.7	22.7	25.2
(7) You are bossed around too much		43.8	33.3	37.5	24.8	31.5	23.3	27.4
OPPORTUNITY TO LEARN (1) I am happy with how well I do		56.3	93.3	71.9	75.5	70.0	78.5	74.3
(2) I know the sorts of things I do well		81.3	100.0	87.5	87.8	85.2	89.7	87.4
(3) I know how to cope with the work		68.8	86.7	78.1	75.0	74.3	79.3	76.9
(4) I get satisfaction from the work I do		62.5	86.7	71.9	65.7	60.9	74.5	67.8
(5) I feel good about my work		68.8	80.0	71.9	72.6	66.0	79.4	72.7
(6) I can handle my school work		68.8	92.9	77.4	75.6	75.5	80.5	78.0
(7) the work I do is important to me		75.0	86.7	81.3	68.5	61.8	79.6	70.7
EXTENT TO WHICH SCHOOL IS USEFU	L							
(1) I like to learn new things		87.5	100.0	93.8	87.0	84.3	91.2	87.8
(2) I find my work interesting		56.3	92.9	71.0	44.7	42.9	56.3	49.7
(3) I like all my subjects		33.3	73.3	51.6	38.7	35.6	48.0	41.8
(4) I am genuinely interested in my work		60.0	80.0	67.7	53.6	48.4	62.4	55.5
(5) I learn the things I need to know		87.5	86.7	87.5	72.4	68.5	75.0	71.9
(6) my friends and I get together on our o	wn time to discuss what we learned in class	12.5	33.3	21.9	13.6	13.2	19.1	16.2
EXTENT TO WHICH STUDENT IDENTIFI	ES WITH THE SCHOOL	o= =	100.0		00.4	0.4.5		07.0
(1) I learn to get along with other people	and the state of t	87.5	100.0	93.8	89.4	84.5	89.9	87.2
	nts even though they may not be my friends	75.0	92.9	83.9	92.7	87.4	94.1	90.7
(3) I have lots of friends		87.5	93.3	90.6	93.1	87.9	92.3	90.1
	y class helps me get along with everyone	81.3	100.0	87.5	78.0	71.8	82.7	77.3
(5) you have to get along even with stude		75.0	46.7	62.5	56.3	48.8	57.4	53.3
(6) I sometimes wish I were different than	ram	25.0	26.7	28.1	35.5	33.9	39.5	36.8
STUDENT' PERCEPTION OF THEIR OW (1) I know that people think a lot of me	N STATUS WITHIN THE SCHOOL	56.2	60.0	59.4	63.0	63.2	69.0	66.1
(2) people come to me for help		56.3 43.8	60.0 66.7	59.4 53.1	63.0 51.4	42.3	65.2	54.0
(3) I feel important		56.3	73.3	62.5	58.3	60.1	63.4	61.8
(4) people credit me for what I can do		56.3	73.3 80.0	65.6	70.7	65.3	73.3	69.3
(5) teachers ask me to help out		43.8	60.0	50.0	44.3	44.9	73.3 52.0	48.5
(6) people think I can do a lot of things		68.8	80.0	75.0	69.8	69.2	69.4	69.3
STUDENTS' PERCEPTION OF TEACHER	RS							
(1) teachers treat me fairly in class		56.3	86.7	71.9	81.7	75.8	85.9	80.9
(2) teachers listen to what I have to say		50.0	80.0	62.5	77.1	69.9	79.6	74.8
(3) teachers are usually fair		37.5	66.7	50.0	71.3	71.1	78.5	74.9
(4) teachers give me the marks I deserve		56.3	86.7	71.9	77.4	73.8	82.8	78.4
(5) teachers help me to do my best		56.3	80.0	68.8	71.9	69.3	78.3	73.9
(6) I like my teachers		43.8	86.7	65.6	75.8	70.9	84.3	77.7
SAFETY AND SECURITY			400 -	07.5		70.5	00.5	co =
(1) I feel safe from personal harm		75.0	100.0	87.5	78.7	78.8	83.0	80.9
(2) I'm afraid I might be hurt		18.8	6.7	12.5	8.1	9.2	8.4	9.0
(3) Students seem to hurt each other a lo		18.8	13.3	18.8	29.6	25.5	24.8	25.2
(4) Students pick on each other all the time	ie .	37.5	46.7	43.8	50.4	43.7	46.1	45.1

Schools with 5 or fewer students will not be displayed.

98



W

Grade Twelve, 2000-01

(All values are percent agreeing with statements.)

District 8 - Vista

Number of Students

0.11.11.040	B. I. W. W. G. I. B. (B. (Number of Students			
School #: 240	Bishop White School, Port Rexton		[N=19]		[N=368]	1]	N=6,028]	
SCHOOL IS A PLACE WHERE			SCHOOL			Р	ROVINCE	
STUDENT SATISFACTION		Males	<u>Females</u>	<u>Total</u>	DISTRICT	Males	<u>Females</u>	<u>Total</u>
(1) I like to be		16.7	66.7	33.3	52.7	49.1	64.0	56.6
(2) I get enjoyment		25.0	33.3	27.8	50.1	44.8	54.6	49.8
(3) I feel great		16.7	57.1	31.6	43.3	42.6	53.5	48.3
(4) I really like to go		0.0	28.6	10.5	34.7	33.3	43.4	38.5
(5) learning is a lot of fun		16.7	28.6	21.1	41.3	41.2	50.9	46.1
(6) I feel happy		58.3	100.0	73.7	64.2	64.7	76.0	70.4
(7) I feel proud to be a student		16.7	71.4	36.8	57.1	57.3	74.5	66.1
STUDENT DISSATISFACTION		50.0	74.4	00.0	54.0	50.0	44.0	40.7
(1) I feel restless		58.3	71.4	63.2	51.6	52.6	44.9	48.7
(2) I feel based		58.3	71.4	63.2	43.8	52.4	41.2	46.7
(3) I feel bored (4) I feel sad		66.7	71.4 0.0	68.4 5.3	60.5 16.1	65.3 16.5	55.8 14.1	60.4 15.3
(5) I feel lonely		8.3 16.7	0.0	10.5	15.4	14.7	13.3	14.1
(6) I get upset		25.0	42.9	31.6	27.7	27.7	22.7	25.2
(7) You are bossed around too much		33.3	14.3	26.3	30.9	31.5	23.3	27.4
OPPORTUNITY TO LEARN								
(1) I am happy with how well I do		83.3	85.7	84.2	79.0	70.0	78.5	74.3
(2) I know the sorts of things I do well		83.3	85.7	84.2	85.0	85.2	89.7	87.4
(3) I know how to cope with the work		75.0	85.7	78.9	74.9	74.3	79.3	76.9
(4) I get satisfaction from the work I do		50.0	85.7	63.2	67.5	60.9	74.5	67.8
(5) I feel good about my work		63.6	100.0	77.8	72.3	66.0	79.4	72.7
(6) I can handle my school work		100.0	85.7	94.7	73.8	75.5	80.5	78.0
(7) the work I do is important to me		41.7	71.4	52.6	68.5	61.8	79.6	70.7
EXTENT TO WHICH SCHOOL IS USEF	UL							
(1) I like to learn new things		50.0	85.7	63.2	84.6	84.3	91.2	87.8
(2) I find my work interesting		0.0	42.9	15.8	46.6	42.9	56.3	49.7
(3) I like all my subjects		8.3	42.9	21.1	39.6	35.6	48.0	41.8
(4) I am genuinely interested in my work		33.3	57.1	42.1	51.8	48.4	62.4	55.5
(5) I learn the things I need to know (6) my friends and I get together on our	own time to discuss what we learned in class	75.0 16.7	85.7 14.3	78.9 15.8	68.9 16.1	68.5 13.2	75.0 19.1	71.9 16.2
		10.7	14.5	15.0	10.1	13.2	19.1	10.2
(1) Llearn to get along with other popula		02.2	74.4	70.0	00.0	04.5	90.0	07.0
(1) I learn to get along with other people		83.3	71.4	78.9	82.8	84.5	89.9	87.2
(3) I have lots of friends	ents even though they may not be my friends	81.8	100.0	88.9	87.4	87.4	94.1	90.7
	my class helps me get along with everyone	90.9	100.0	94.4	88.7	87.9	92.3	90.1
(5) you have to get along even with stud		66.7 33.3	85.7 57.1	73.7 42.1	72.1 49.0	71.8 48.8	82.7 57.4	77.3 53.3
(6) I sometimes wish I were different that	•	33.3	42.9	36.8	36.3	33.9	39.5	36.8
(-,		33.3	42.5	30.0	30.3	33.9	39.3	30.0
STUDENT' PERCEPTION OF THEIR OV	VN STATUS WITHIN THE SCHOOL	E0.0	F7 4	E7 0	60.4	60.0	60.0	66.4
(1) I know that people think a lot of me(2) people come to me for help		58.3 41.7	57.1 71.4	57.9 52.6	60.1 51.9	63.2 42.3	69.0 65.2	66.1 54.0
(3) I feel important		50.0	100.0	52.6 68.4	51.9 59.2	42.3 60.1	63.4	61.8
(4) people credit me for what I can do		50.0	100.0	68.4	64.9	65.3	73.3	69.3
(5) teachers ask me to help out		18.2	85.7	44.4	45.8	44.9	52.0	48.5
(6) people think I can do a lot of things		75.0	85.7	78.9	66.4	69.2	69.4	69.3
STUDENTS' PERCEPTION OF TEACHE	ERS							
(1) teachers treat me fairly in class		50.0	100.0	68.4	75.3	75.8	85.9	80.9
(2) teachers listen to what I have to say		50.0	85.7	63.2	70.0	69.9	79.6	74.8
(3) teachers are usually fair		41.7	85.7	57.9	65.6	71.1	78.5	74.9
(4) teachers give me the marks I deserv	e	58.3	100.0	73.7	73.3	73.8	82.8	78.4
(5) teachers help me to do my best		66.7	85.7	73.7	69.2	69.3	78.3	73.9
(6) I like my teachers		33.3	71.4	47.4	72.4	70.9	84.3	77.7
SAFETY AND SECURITY				 -	 -		05 -	00.5
(1) I feel safe from personal harm		83.3	57.1	73.7	75.3	78.8	83.0	80.9
(2) I'm afraid I might be hurt	-4	8.3	0.0	5.3	11.0	9.2	8.4	9.0
(3) Students seem to hurt each other a l		25.0	14.3	21.1	23.6	25.5	24.8	25.2
(4) Students pick on each other all the ti	iiie	33.3	28.6	31.6	43.3	43.7	46.1	45.1

Schools with 5 or fewer students will not be displayed.

99

Modification Time: 3/30/2004 Modification Date:

9:45:41AM



W

Grade Twelve, 2000-01

(All values are percent agreeing with statements.)

District 8 - Vista

Number of Students

Cahaal #1 005	Claren ille Hink Claren ille				Number of Students			
School #: 235	Clarenville High, Clarenville		[N=100]		[N=368]	1]	N=6,028]	
SCHOOL IS A PLACE WHERE			SCHOOL			Р	ROVINCE	
STUDENT SATISFACTION		Males	Females	<u>Total</u>	DISTRICT	Males	<u>Females</u>	Total
(1) I like to be		45.0	65.0	57.0	52.7	49.1	64.0	56.6
(2) I get enjoyment		39.5	50.0	45.9	50.1	44.8	54.6	49.8
(3) I feel great		28.9	38.3	34.7	43.3	42.6	53.5	48.3
(4) I really like to go		30.8	44.8	39.2	34.7	33.3	43.4	38.5
(5) learning is a lot of fun		22.5	43.3	35.0	41.3	41.2	50.9	46.1
(6) I feel happy		46.2	67.2	58.8	64.2	64.7	76.0	70.4
(7) I feel proud to be a student		37.5	62.1	52.0	57.1	57.3	74.5	66.1
STUDENT DISSATISFACTION		47.5	55.0	50.0	54.0	50.0	44.0	40.7
(1) I feel restless		47.5	55.0	52.0	51.6	52.6	44.9	48.7
(2) there is nothing exciting to do(3) I feel bored		23.1	33.3	29.3	43.8	52.4	41.2	46.7
(4) I feel sad		67.5 12.5	56.9 20.0	61.2 17.0	60.5 16.1	65.3 16.5	55.8 14.1	60.4 15.3
(5) I feel lonely		15.0	18.3	17.0	15.4	14.7	13.3	14.1
(6) I get upset		45.0	20.3	30.3	27.7	27.7	22.7	25.2
(7) You are bossed around too much		33.3	33.3	33.3	30.9	31.5	23.3	27.4
		33.3	33.3	33.3	30.3	31.3	25.5	21.4
OPPORTUNITY TO LEARN		67 F	00.4	76.0	70.0	70.0	70 F	74.0
(1) I am happy with how well I do		67.5	83.1	76.8	79.0	70.0	78.5	74.3
(2) I know the sorts of things I do well(3) I know how to cope with the work		77.5	86.7	83.0 64.0	85.0	85.2	89.7 79.3	87.4
(4) I get satisfaction from the work I do		60.0 47.5	66.7 68.3	60.0	74.9 67.5	74.3 60.9	79.3 74.5	76.9 67.8
· / •								
(5) I feel good about my work		59.0	79.7	71.4	72.3	66.0	79.4	72.7
(6) I can handle my school work(7) the work I do is important to me		53.8	62.7	59.2	73.8	75.5	80.5	78.0
(7) the work i do is important to me		42.5	81.7	66.0	68.5	61.8	79.6	70.7
EXTENT TO WHICH SCHOOL IS USE	FUL	24.4		70.0	0.4.0	0.4.0		
(1) I like to learn new things		64.1	88.3	78.8	84.6	84.3	91.2	87.8
(2) I find my work interesting(3) I like all my subjects		40.0	45.0 46.7	43.0	46.6	42.9	56.3	49.7
(4) I am genuinely interested in my wo	rk	38.5 45.0	46.7 51.7	43.4 49.0	39.6 51.8	35.6 48.4	48.0 62.4	41.8 55.5
(5) I learn the things I need to know		52.5	63.3	59.0	68.9	68.5	75.0	71.9
- · ·	r own time to discuss what we learned in class	20.0	20.0	20.0	16.1	13.2	19.1	16.2
EXTENT TO WHICH STUDENT IDENT	TEIES WITH THE SCHOOL							
(1) I learn to get along with other peop		61.5	88.3	77.8	82.8	84.5	89.9	87.2
	dents even though they may not be my friends	72.5	93.2	84.8	87.4	87.4	94.1	90.7
(3) I have lots of friends	5 , , ,	72.5	90.0	83.0	88.7	87.9	92.3	90.1
(4) having different kinds of students in	n my class helps me get along with everyone	61.5	66.7	64.6	72.1	71.8	82.7	77.3
(5) you have to get along even with stu	udents you don't like	27.5	51.7	42.0	49.0	48.8	57.4	53.3
(6) I sometimes wish I were different the	nan I am	27.5	42.4	36.4	36.3	33.9	39.5	36.8
STUDENT' PERCEPTION OF THEIR O	OWN STATUS WITHIN THE SCHOOL							
(1) I know that people think a lot of me		36.8	59.3	50.5	60.1	63.2	69.0	66.1
(2) people come to me for help		25.6	63.3	48.5	51.9	42.3	65.2	54.0
(3) I feel important		46.2	51.7	49.5	59.2	60.1	63.4	61.8
(4) people credit me for what I can do		50.0	56.7	54.0	64.9	65.3	73.3	69.3
(5) teachers ask me to help out		32.5	33.3	33.0	45.8	44.9	52.0	48.5
(6) people think I can do a lot of things		50.0	64.4	58.6	66.4	69.2	69.4	69.3
STUDENTS' PERCEPTION OF TEACH	HERS		e	0			<u></u>	
(1) teachers treat me fairly in class		51.3	81.7	69.7	75.3	75.8	85.9	80.9
(2) teachers listen to what I have to sa	у	52.5	65.0	60.0	70.0	69.9	79.6	74.8
(3) teachers are usually fair		45.0	61.7	55.0	65.6	71.1	78.5	74.9
(4) teachers give me the marks I dese	ve	43.6	74.1	61.9	73.3	73.8	82.8	78.4
(5) teachers help me to do my best		55.0 57.5	61.7	59.0	69.2	69.3	78.3	73.9
(6) I like my teachers		57.5	80.0	71.0	72.4	70.9	84.3	77.7
SAFETY AND SECURITY (1) I feel safe from personal harm		62.5	69.5	66.7	75.3	78.8	83.0	80.9
(2) I'm afraid I might be hurt		62.5 27.5	15.0	20.0	75.3 11.0	76.6 9.2	8.4	9.0
(3) Students seem to hurt each other a	a lot	30.0	30.0	30.0	23.6	9.2 25.5	24.8	25.2
(4) Students seem to not each other all the		52.5	50.8	51.5	43.3	43.7	46.1	45.1
(, , , , , , , , , , , , , , , , , , ,		02.0	00.0	01.0	10.0	10.1	10.1	10.1

Schools with 5 or fewer students will not be displayed.

100

Modification Time: 3/30/2004 Modification Date:

9:45:41AM



(All values are percent agreeing with statements.)

District 8 - Vista

Number of Students

Cabaal #2 224	Discovery Collegists - Deposits				Number of Students			
School #: 231	Discovery Collegiate, Bonavista		[N=107]		[N=368]	1]	N=6,028]	
SCHOOL IS A PLACE WHERE			SCHOOL			Р	ROVINCE	
STUDENT SATISFACTION		Males	Females	<u>Total</u>	DISTRICT	Males	Females	<u>Total</u>
(1) I like to be		51.0	65.5	57.9	52.7	49.1	64.0	56.6
(2) I get enjoyment		58.8	59.3	58.5	50.1	44.8	54.6	49.8
(3) I feel great		49.0	48.1	48.1	43.3	42.6	53.5	48.3
(4) I really like to go		24.0	47.3	35.8	34.7	33.3	43.4	38.5
(5) learning is a lot of fun		43.1	58.2	50.5	41.3	41.2	50.9	46.1
(6) I feel happy		70.6	74.5	72.0	64.2	64.7	76.0	70.4
(7) I feel proud to be a student		60.0	67.3	63.2	57.1	57.3	74.5	66.1
STUDENT DISSATISFACTION (1) I feel restless		E9.0	22.7	45.2	E1 G	E2 6	44.0	10.7
(2) there is nothing exciting to do		58.0 49.0	32.7 40.0	45.3 44.9	51.6 43.8	52.6 52.4	44.9 41.2	48.7 46.7
(3) I feel bored		62.0	52.7	57.5	60.5	65.3	55.8	60.4
(4) I feel sad		9.8	7.3	8.4	16.1	16.5	14.1	15.3
(5) I feel lonely		11.8	1.9	6.6	15.4	14.7	13.3	14.1
(6) I get upset		22.0	18.5	20.0	27.7	27.7	22.7	25.2
(7) You are bossed around too much		33.3	29.1	30.8	30.9	31.5	23.3	27.4
OPPORTUNITY TO LEARN								
(1) I am happy with how well I do		82.0	81.8	82.1	79.0	70.0	78.5	74.3
(2) I know the sorts of things I do well		82.4	92.6	87.7	85.0	85.2	89.7	87.4
(3) I know how to cope with the work		80.4	89.1	85.0	74.9	74.3	79.3	76.9
(4) I get satisfaction from the work I do	0	64.7	76.4	70.1	67.5	60.9	74.5	67.8
(5) I feel good about my work		68.6	81.5	75.5	72.3	66.0	79.4	72.7
(6) I can handle my school work		78.4	87.3	83.2	73.8	75.5	80.5	78.0
(7) the work I do is important to me		58.0	85.2	72.4	68.5	61.8	79.6	70.7
EXTENT TO WHICH SCHOOL IS USE	FUL	20.0	07.0	00.0	04.0	04.0	04.0	07.0
(1) I like to learn new things		89.8	87.3	88.6	84.6	84.3	91.2	87.8
(2) I find my work interesting(3) I like all my subjects		46.9	63.0	54.8	46.6 39.6	42.9 35.6	56.3	49.7 41.8
(4) I am genuinely interested in my wo	ork	41.2 51.0	60.0 69.1	50.5 59.8	51.8	48.4	48.0 62.4	55.5
(5) I learn the things I need to know	JIK	72.5	80.0	75.7	68.9	68.5	75.0	71.9
. ,	ur own time to discuss what we learned in class	7.8	14.8	11.3	16.1	13.2	19.1	16.2
EXTENT TO WHICH STUDENT IDEN								
(1) I learn to get along with other peop		82.4	89.1	86.0	82.8	84.5	89.9	87.2
. ,	udents even though they may not be my friends	82.0	96.3	89.5	87.4	87.4	94.1	90.7
(3) I have lots of friends		92.2	87.3	89.7	88.7	87.9	92.3	90.1
	n my class helps me get along with everyone	74.5	76.4	75.7	72.1	71.8	82.7	77.3
(5) you have to get along even with st		49.0	43.4	45.7	49.0	48.8	57.4	53.3
(6) I sometimes wish I were different to	nan i am	31.4	34.5	33.6	36.3	33.9	39.5	36.8
STUDENT' PERCEPTION OF THEIR (1) I know that people think a lot of me	OWN STATUS WITHIN THE SCHOOL	56.9	55.6	56.6	60.1	63.2	69.0	66.1
(2) people come to me for help	-	39.2	63.6	52.3	51.9	42.3	65.2	54.0
(3) I feel important		64.7	56.6	61.0	59.2	60.1	63.4	61.8
(4) people credit me for what I can do		60.8	78.2	70.1	64.9	65.3	73.3	69.3
(5) teachers ask me to help out		43.1	52.7	47.7	45.8	44.9	52.0	48.5
(6) people think I can do a lot of things	S	60.8	67.3	64.5	66.4	69.2	69.4	69.3
STUDENTS' PERCEPTION OF TEAC	HERS							
(1) teachers treat me fairly in class		80.0	85.2	82.9	75.3	75.8	85.9	80.9
(2) teachers listen to what I have to sa	ау	80.4	76.4	77.6	70.0	69.9	79.6	74.8
(3) teachers are usually fair		70.6	75.9	73.6	65.6	71.1	78.5	74.9
(4) teachers give me the marks I dese	erve	83.7	85.5	84.8	73.3	73.8	82.8	78.4
(5) teachers help me to do my best		72.5	78.2	74.8	69.2	69.3	78.3	73.9
(6) I like my teachers		72.5	78.2	75.7	72.4	70.9	84.3	77.7
SAFETY AND SECURITY (1) I feel safe from personal harm		82.0	79.6	Q1 O	75.3	78.8	83.0	80.9
(2) I'm afraid I might be hurt		82.0 2.0	79.6 5.6	81.0 3.8	75.3 11.0	78.8 9.2	83.0 8.4	
(3) Students seem to hurt each other	a lot	2.0 17.6	5.6 18.2	3.8 17.8	23.6	9.2 25.5	8.4 24.8	9.0 25.2
(4) Students pick on each other all the		29.4	41.8	36.4	43.3	43.7	46.1	45.1
, , ======= plant on out of the file		20.7	+1.0	55.7	70.0	.0.1	70.1	.0.1

Schools with 5 or fewer students will not be displayed.

3/30/2004

Modification Date:

9:45:41AM

Modification Time:

Web Site: http://www.education.gov.nf.ca/sch_rep/2000/index.htm



V

Grade Twelve, 2000-01

(All values are percent agreeing with statements.)

District 8 - Vista

Number of Students

Cabaal # 220	Museum unterum High Cohool Museum unterum				Number of Students			
School #: 238	Musgravetown High School, Musgravetown		[N=48]		[N=368]	1]	N=6,028]	
SCHOOL IS A PLACE WHERE			SCHOOL			P	ROVINCE	
STUDENT SATISFACTION		Males	Females	<u>Total</u>	DISTRICT	Males	Females	<u>Total</u>
(1) I like to be		40.0	65.2	52.1	52.7	49.1	64.0	56.6
(2) I get enjoyment		36.0	73.9	54.2	50.1	44.8	54.6	49.8
(3) I feel great		36.0	65.2	50.0	43.3	42.6	53.5	48.3
(4) I really like to go		36.0	54.5	44.7	34.7	33.3	43.4	38.5
(5) learning is a lot of fun		20.0	69.6	43.8	41.3	41.2	50.9	46.1
(6) I feel happy		54.2	73.9	63.8	64.2	64.7	76.0	70.4
(7) I feel proud to be a student		52.0	87.0	68.8	57.1	57.3	74.5	66.1
STUDENT DISSATISFACTION (1) I feel restless		64.0	42 E	E4 2	E1 G	E2 6	44.0	10.7
(2) there is nothing exciting to do		64.0 68.0	43.5 39.1	54.2 54.2	51.6 43.8	52.6 52.4	44.9 41.2	48.7 46.7
(3) I feel bored		68.0	30.4	50.0	60.5	65.3	55.8	60.4
(4) I feel sad		24.0	21.7	22.9	16.1	16.5	14.1	15.3
(5) I feel lonely		33.3	13.0	23.4	15.4	14.7	13.3	14.1
(6) I get upset		36.0	13.0	25.0	27.7	27.7	22.7	25.2
(7) You are bossed around too much		25.0	0.0	12.8	30.9	31.5	23.3	27.4
OPPORTUNITY TO LEARN								
(1) I am happy with how well I do		56.0	82.6	68.8	79.0	70.0	78.5	74.3
(2) I know the sorts of things I do well		84.0	91.3	87.5	85.0	85.2	89.7	87.4
(3) I know how to cope with the work		64.0	90.9	76.6	74.9	74.3	79.3	76.9
(4) I get satisfaction from the work I do		72.0	77.3	74.5	67.5	60.9	74.5	67.8
(5) I feel good about my work		64.0	78.3	70.8	72.3	66.0	79.4	72.7
(6) I can handle my school work		76.0	87.0	81.3	73.8	75.5	80.5	78.0
(7) the work I do is important to me		68.0	82.6	75.0	68.5	61.8	79.6	70.7
EXTENT TO WHICH SCHOOL IS USER	FUL							
(1) I like to learn new things		100.0	90.9	95.7	84.6	84.3	91.2	87.8
(2) I find my work interesting		28.0	68.2	46.8	46.6	42.9	56.3	49.7
(3) I like all my subjects		20.0	45.5	31.9	39.6	35.6	48.0	41.8
(4) I am genuinely interested in my wor	k	32.0	69.6	50.0	51.8	48.4	62.4	55.5
(5) I learn the things I need to know	rough time to discuss what we learned in class	73.9	82.6	78.3	68.9	68.5	75.0	71.9
(6) my mends and i get together on our	r own time to discuss what we learned in class	16.0	39.1	27.1	16.1	13.2	19.1	16.2
(1) I learn to get along with other people		79.2	87.0	83.0	82.8	84.5	89.9	87.2
	dents even though they may not be my friends	79.2 88.0	82.6	85.4	87.4	64.5 87.4	69.9 94.1	90.7
(3) I have lots of friends	dents even though they may not be my menus	91.7	95.7	93.6	88.7	87.4 87.9	94.1	90.7
	my class helps me get along with everyone	83.3	82.6	83.0	72.1	71.8	92.3 82.7	77.3
(5) you have to get along even with stu-		58.3	56.5	57.4	49.0	48.8	57.4	53.3
(6) I sometimes wish I were different that		41.7	43.5	42.6	36.3	33.9	39.5	36.8
STUDENT' PERCEPTION OF THEIR O (1) I know that people think a lot of me	WIN STATUS WITHIN THE SCHOOL	73.9	82.6	78.3	60.1	63.2	69.0	66.1
(2) people come to me for help		73.9 64.0	60.9	76.3 62.5	51.9	42.3	65.2	54.0
(3) I feel important		64.0	72.7	68.1	59.2	60.1	63.4	61.8
(4) people credit me for what I can do		64.0	78.3	70.8	64.9	65.3	73.3	69.3
(5) teachers ask me to help out		44.0	82.6	62.5	45.8	44.9	52.0	48.5
(6) people think I can do a lot of things		76.0	78.3	77.1	66.4	69.2	69.4	69.3
STUDENTS' PERCEPTION OF TEACH	IERS							
(1) teachers treat me fairly in class		62.5	95.7	78.7	75.3	75.8	85.9	80.9
(2) teachers listen to what I have to say	1	75.0	95.7	85.1	70.0	69.9	79.6	74.8
(3) teachers are usually fair		79.2	82.6	80.9	65.6	71.1	78.5	74.9
(4) teachers give me the marks I deser-	ve	68.0	91.3	79.2	73.3	73.8	82.8	78.4
(5) teachers help me to do my best		66.7	91.3	78.7	69.2	69.3	78.3	73.9
(6) I like my teachers		60.0	95.7	77.1	72.4	70.9	84.3	77.7
SAFETY AND SECURITY (1) I feel safe from personal harm		70.0	77.0	70.0	75.0	70.0	62.0	00.0
(1) I feel safe from personal harm (2) I'm afraid I might be burt		79.2	77.3	78.3	75.3	78.8	83.0	80.9
(2) I'm afraid I might be hurt(3) Students seem to hurt each other a	lot	12.5	18.2	15.2 25.0	11.0 23.6	9.2	8.4	9.0
(4) Students seem to nurt each other all the		24.0 48.0	26.1 52.2	50.0	23.6 43.3	25.5 43.7	24.8 46.1	25.2 45.1
() Stade he place on each other all the		-1 0.∪	JZ.Z	50.0	70.0	70.1	70.1	70.1

Schools with 5 or fewer students will not be displayed.

102

Modification Time: 3

3/30/2004 Modification Date:

9:45:41AM

Web Site: http://www.education.gov.nf.ca/sch_rep/2000/index.htm



(All values are percent agreeing with statements.)

District 8 - Vista

0.1 1 1 0.44					Number of Students			
School #: 244	Our Saviour King Academy, Southern Harbou	r	[N=15]		[N=368]	1]	N=6,028]	
SCHOOL IS A PLACE WHERE			SCHOOL			Р	ROVINCE	
STUDENT SATISFACTION		Males	Females	Total	DISTRICT	Males	Females	Total
(1) I like to be		25.0	0.0	13.3	52.7	49.1	64.0	56.6
(2) I get enjoyment		0.0	14.3	6.7	50.1	44.8	54.6	49.8
(3) I feel great		0.0	0.0	0.0	43.3	42.6	53.5	48.3
(4) I really like to go		0.0	0.0	0.0	34.7	33.3	43.4	38.5
(5) learning is a lot of fun		12.5	0.0	6.7	41.3	41.2	50.9	46.1
(6) I feel happy		37.5	0.0	20.0	64.2	64.7	76.0	70.4
(7) I feel proud to be a student		14.3	0.0	7.1	57.1	57.3	74.5	66.1
STUDENT DISSATISFACTION (1) I feel restless		37.5	71.4	53.3	51.6	52.6	44.9	48.7
(2) there is nothing exciting to do		37.5 75.0	71.4 57.1	55.5 66.7	43.8	52.6 52.4	44.9 41.2	46.7 46.7
(3) I feel bored		62.5	57.1	60.0	60.5	65.3	55.8	60.4
(4) I feel sad		25.0	57.1	40.0	16.1	16.5	14.1	15.3
(5) I feel lonely		37.5	14.3	26.7	15.4	14.7	13.3	14.1
(6) I get upset		62.5	71.4	66.7	27.7	27.7	22.7	25.2
(7) You are bossed around too much		50.0	57.1	53.3	30.9	31.5	23.3	27.4
OPPORTUNITY TO LEARN								
(1) I am happy with how well I do		62.5	57.1	60.0	79.0	70.0	78.5	74.3
(2) I know the sorts of things I do well		37.5	57.1	46.7	85.0	85.2	89.7	87.4
(3) I know how to cope with the work		50.0	57.1	53.3	74.9	74.3	79.3	76.9
(4) I get satisfaction from the work I do		12.5	14.3	13.3	67.5	60.9	74.5	67.8
(5) I feel good about my work		25.0	28.6	26.7	72.3	66.0	79.4	72.7
(6) I can handle my school work		62.5	71.4	66.7	73.8	75.5	80.5	78.0
(7) the work I do is important to me		25.0	42.9	33.3	68.5	61.8	79.6	70.7
EXTENT TO WHICH SCHOOL IS USEFUL (1) I like to learn new things	L	50.0	42.9	46.7	84.6	84.3	91.2	87.8
(2) I find my work interesting		25.0	0.0	13.3	46.6	42.9	56.3	49.7
(3) I like all my subjects		25.0	0.0	13.3	39.6	35.6	48.0	41.8
(4) I am genuinely interested in my work		12.5	0.0	6.7	51.8	48.4	62.4	55.5
(5) I learn the things I need to know		12.5	14.3	13.3	68.9	68.5	75.0	71.9
- · ·	wn time to discuss what we learned in class	0.0	0.0	0.0	16.1	13.2	19.1	16.2
EXTENT TO WHICH STUDENT IDENTIFIE	ES WITH THE SCHOOL							
(1) I learn to get along with other people		62.5	57.1	60.0	82.8	84.5	89.9	87.2
., .	nts even though they may not be my friends	62.5	100.0	80.0	87.4	87.4	94.1	90.7
(3) I have lots of friends		62.5	100.0	80.0	88.7	87.9	92.3	90.1
(4) having different kinds of students in my		37.5	28.6	33.3	72.1	71.8	82.7	77.3
(5) you have to get along even with studer		50.0	71.4	60.0	49.0	48.8	57.4	53.3
(6) I sometimes wish I were different than	ı am	37.5	28.6	33.3	36.3	33.9	39.5	36.8
STUDENT' PERCEPTION OF THEIR OWN (1) I know that people think a lot of me	N STATUS WITHIN THE SCHOOL	28.6	14.3	21.4	60.1	63.2	69.0	66.1
(2) people come to me for help		25.0	14.3	20.0	51.9	42.3	65.2	54.0
(3) I feel important		25.0	0.0	13.3	59.2	60.1	63.4	61.8
(4) people credit me for what I can do		12.5	14.3	13.3	64.9	65.3	73.3	69.3
(5) teachers ask me to help out		0.0	14.3	6.7	45.8	44.9	52.0	48.5
(6) people think I can do a lot of things		37.5	14.3	26.7	66.4	69.2	69.4	69.3
STUDENTS' PERCEPTION OF TEACHER	es							
(1) teachers treat me fairly in class		25.0	42.9	33.3	75.3	75.8	85.9	80.9
(2) teachers listen to what I have to say		25.0	57.1	40.0	70.0	69.9	79.6	74.8
(3) teachers are usually fair		25.0	14.3	20.0	65.6	71.1	78.5	74.9
(4) teachers give me the marks I deserve		50.0	42.9	46.7	73.3	73.8	82.8	78.4
(5) teachers help me to do my best(6) I like my teachers		25.0 12.5	28.6 28.6	26.7 20.0	69.2 72.4	69.3 70.9	78.3 84.3	73.9 77.7
SAFETY AND SECURITY								
(1) I feel safe from personal harm		50.0	57.1	53.3	75.3	78.8	83.0	80.9
(2) I'm afraid I might be hurt		50.0	0.0	26.7	11.0	9.2	8.4	9.0
(3) Students seem to hurt each other a lot		37.5	42.9	40.0	23.6	25.5	24.8	25.2
(4) Students pick on each other all the tim	е	62.5	57.1	60.0	43.3	43.7	46.1	45.1

Schools with 5 or fewer students will not be displayed.

3/30/2004

Modification Date:

9:45:41AM

Modification Time:

Web Site: http://www.education.gov.nf.ca/sch_rep/2000/index.htm



V

Grade Twelve, 2000-01

(All values are percent agreeing with statements.)

District 8 - Vista

Number of Students

0.11.1.0.10					Number of Students			
School #: 242	Random Island Academy, Random Island		[N=24]		[N=368]	1]	N=6,028]	
SCHOOL IS A PLACE WHERE			SCHOOL	-		Р	ROVINCE	
STUDENT SATISFACTION		<u>Males</u>	<u>Females</u>	<u>Total</u>	DISTRICT	<u>Males</u>	<u>Females</u>	<u>Total</u>
(1) I like to be		61.5	80.0	69.6	52.7	49.1	64.0	56.6
(2) I get enjoyment		71.4	80.0	75.0	50.1	44.8	54.6	49.8
(3) I feel great		64.3	80.0	70.8	43.3	42.6	53.5	48.3
(4) I really like to go		35.7	60.0	45.8	34.7	33.3	43.4	38.5
(5) learning is a lot of fun		71.4	60.0	66.7	41.3	41.2	50.9	46.1
(6) I feel happy		64.3	90.0	75.0	64.2	64.7	76.0	70.4
(7) I feel proud to be a student		71.4	60.0	66.7	57.1	57.3	74.5	66.1
STUDENT DISSATISFACTION (1) I feel restless		21.4	60.0	37.5	51.6	52.6	44.9	48.7
(2) there is nothing exciting to do		35.7	40.0	37.5	43.8	52.4	41.2	46.7
(3) I feel bored		42.9	50.0	45.8	60.5	65.3	55.8	60.4
(4) I feel sad		14.3	40.0	25.0	16.1	16.5	14.1	15.3
(5) I feel lonely		7.1	20.0	12.5	15.4	14.7	13.3	14.1
(6) I get upset		28.6	30.0	29.2	27.7	27.7	22.7	25.2
(7) You are bossed around too much		14.3	10.0	12.5	30.9	31.5	23.3	27.4
OPPORTUNITY TO LEARN				0				
(1) I am happy with how well I do		92.9	100.0	95.8	79.0	70.0	78.5	74.3
(2) I know the sorts of things I do well		100.0	80.0	91.7	85.0	85.2	89.7	87.4
(3) I know how to cope with the work		85.7	90.0	87.5	74.9	74.3	79.3	76.9
(4) I get satisfaction from the work I do		85.7	100.0	91.7	67.5	60.9	74.5	67.8
(5) I feel good about my work(6) I can handle my school work		78.6	90.0	83.3	72.3	66.0	79.4	72.7
(7) the work I do is important to me		64.3 71.4	90.0 90.0	75.0 79.2	73.8 68.5	75.5 61.8	80.5 79.6	78.0 70.7
EXTENT TO WHICH SCHOOL IS USEFU								
(1) I like to learn new things	L	92.9	100.0	95.8	84.6	84.3	91.2	87.8
(2) I find my work interesting		78.6	70.0	75.0	46.6	42.9	56.3	49.7
(3) I like all my subjects		35.7	50.0	41.7	39.6	35.6	48.0	41.8
(4) I am genuinely interested in my work		71.4	60.0	66.7	51.8	48.4	62.4	55.5
(5) I learn the things I need to know		78.6	90.0	83.3	68.9	68.5	75.0	71.9
(6) my friends and I get together on our o	wn time to discuss what we learned in class	0.0	30.0	12.5	16.1	13.2	19.1	16.2
EXTENT TO WHICH STUDENT IDENTIFI	ES WITH THE SCHOOL							
(1) I learn to get along with other people		100.0	90.0	95.8	82.8	84.5	89.9	87.2
	nts even though they may not be my friends	100.0	90.0	95.8	87.4	87.4	94.1	90.7
(3) I have lots of friends	v alana halina ma gat alang with avancana	92.3	100.0	95.7	88.7	87.9	92.3	90.1
(5) you have to get along even with stude	y class helps me get along with everyone	85.7 64.3	80.0 66.7	83.3 65.2	72.1 49.0	71.8 48.8	82.7 57.4	77.3 53.3
(6) I sometimes wish I were different than	•	50.0	50.0	50.0	36.3	33.9	39.5	36.8
STUDENT' PERCEPTION OF THEIR OW (1) I know that people think a lot of me	N STATUS WITHIN THE SCHOOL	64.3	90.0	75.0	60.1	63.2	69.0	66.1
(2) people come to me for help		64.3	70.0	66.7	51.9	42.3	65.2	54.0
(3) I feel important		78.6	90.0	83.3	59.2	60.1	63.4	61.8
(4) people credit me for what I can do		85.7	90.0	87.5	64.9	65.3	73.3	69.3
(5) teachers ask me to help out		64.3	60.0	62.5	45.8	44.9	52.0	48.5
(6) people think I can do a lot of things		92.9	80.0	87.5	66.4	69.2	69.4	69.3
STUDENTS' PERCEPTION OF TEACHER	RS							
(1) teachers treat me fairly in class		92.9	90.0	91.7	75.3	75.8	85.9	80.9
(2) teachers listen to what I have to say		78.6	90.0	83.3	70.0	69.9	79.6	74.8
(3) teachers are usually fair		71.4	100.0	83.3	65.6	71.1	78.5	74.9
(4) teachers give me the marks I deserve		85.7	80.0	83.3	73.3	73.8	82.8 79.3	78.4
(5) teachers help me to do my best(6) I like my teachers		71.4 100.0	90.0 100.0	79.2 100.0	69.2 72.4	69.3 70.9	78.3 84.3	73.9 77.7
SAFETY AND SECURITY								
(1) I feel safe from personal harm		85.7	100.0	91.7	75.3	78.8	83.0	80.9
• • • • • • • • • • • • • • • • • • •								9.0
(2) I'm afraid I might be hurt		7.1	10.0	8.3	11.0	9.2	8.4	9.0
(2) I'm afraid I might be hurt(3) Students seem to hurt each other a lo	t	7.1 21.4	10.0 0.0	8.3 12.5	11.0 23.6	9.2 25.5	8.4 24.8	25.2

Schools with 5 or fewer students will not be displayed.

104



V

Grade Twelve, 2000-01

(All values are percent agreeing with statements.)

District 8 - Vista

Number of Students

Cabaal #1 424	Courthurget Arm Academy, Little Heart's Face				Number of Students			
School #: 431	Southwest Arm Academy, Little Heart's Ease		[N=15]		[N=368]	1]	N=6,028]	
SCHOOL IS A PLACE WHERE			SCHOOL			P	ROVINCE	
STUDENT SATISFACTION		Males	Females	Total	DISTRICT	Males	<u>Females</u>	Total
(1) I like to be		22.2	66.7	40.0	52.7	49.1	64.0	56.6
(2) I get enjoyment		33.3	60.0	42.9	50.1	44.8	54.6	49.8
(3) I feel great		33.3	66.7	46.7	43.3	42.6	53.5	48.3
(4) I really like to go		11.1	66.7	33.3	34.7	33.3	43.4	38.5
(5) learning is a lot of fun		44.4	33.3	40.0	41.3	41.2	50.9	46.1
(6) I feel happy		33.3	83.3	53.3	64.2	64.7	76.0	70.4
(7) I feel proud to be a student		44.4	100.0	58.3	57.1	57.3	74.5	66.1
STUDENT DISSATISFACTION								
(1) I feel restless		62.5	66.7	64.3	51.6	52.6	44.9	48.7
(2) there is nothing exciting to do		62.5	60.0	61.5	43.8	52.4	41.2	46.7
(3) I feel bored		88.9	83.3	86.7	60.5	65.3	55.8	60.4
(4) I feel sad		33.3	0.0	20.0	16.1	16.5	14.1	15.3
(5) I feel lonely		37.5	16.7	28.6	15.4	14.7	13.3	14.1
(6) I get upset		44.4	50.0	46.7	27.7	27.7	22.7	25.2
(7) You are bossed around too much		77.8	33.3	60.0	30.9	31.5	23.3	27.4
OPPORTUNITY TO LEARN (1) I am happy with how well I do		33.3	100.0	60.0	79.0	70.0	78.5	74.3
(2) I know the sorts of things I do well		77.8	100.0	86.7	85.0	85.2	89.7	87.4
(3) I know how to cope with the work		44.4	66.7	53.3	74.9	74.3	79.3	76.9
(4) I get satisfaction from the work I do		44.4	100.0	64.3	67.5	60.9	74.5	67.8
(5) I feel good about my work		55.6	83.3	66.7	72.3	66.0	79.4	72.7
(6) I can handle my school work		55.6	83.3	66.7	73.8	75.5	80.5	78.0
(7) the work I do is important to me		44.4	60.0	50.0	68.5	61.8	79.6	70.7
EXTENT TO WHICH SCHOOL IS USEFU	11							
(1) I like to learn new things	, <u> </u>	88.9	66.7	80.0	84.6	84.3	91.2	87.8
(2) I find my work interesting		44.4	20.0	35.7	46.6	42.9	56.3	49.7
(3) I like all my subjects		22.2	33.3	26.7	39.6	35.6	48.0	41.8
(4) I am genuinely interested in my work		44.4	33.3	40.0	51.8	48.4	62.4	55.5
(5) I learn the things I need to know		66.7	83.3	73.3	68.9	68.5	75.0	71.9
	own time to discuss what we learned in class	11.1	33.3	20.0	16.1	13.2	19.1	16.2
EXTENT TO WHICH STUDENT IDENTIF	IES WITH THE SCHOOL							
(1) I learn to get along with other people		66.7	83.3	73.3	82.8	84.5	89.9	87.2
(2) I can get along with most of the stude	ents even though they may not be my friends	66.7	100.0	80.0	87.4	87.4	94.1	90.7
(3) I have lots of friends		88.9	100.0	92.9	88.7	87.9	92.3	90.1
(4) having different kinds of students in m	ny class helps me get along with everyone	33.3	80.0	50.0	72.1	71.8	82.7	77.3
(5) you have to get along even with stude	ents you don't like	33.3	16.7	26.7	49.0	48.8	57.4	53.3
(6) I sometimes wish I were different than	n I am	33.3	16.7	26.7	36.3	33.9	39.5	36.8
STUDENT' PERCEPTION OF THEIR OW	N STATUS WITHIN THE SCHOOL							
(1) I know that people think a lot of me		44.4	75.0	53.8	60.1	63.2	69.0	66.1
(2) people come to me for help		22.2	66.7	40.0	51.9	42.3	65.2	54.0
(3) I feel important		55.6	50.0	53.3	59.2	60.1	63.4	61.8
(4) people credit me for what I can do		55.6	66.7	60.0	64.9	65.3	73.3	69.3
(5) teachers ask me to help out		55.6	50.0	53.3	45.8	44.9	52.0	48.5
(6) people think I can do a lot of things		77.8	83.3	80.0	66.4	69.2	69.4	69.3
STUDENTS' PERCEPTION OF TEACHE	RS		-					
(1) teachers treat me fairly in class		44.4	50.0	46.7	75.3	75.8	85.9	80.9
(2) teachers listen to what I have to say		33.3	50.0	40.0	70.0	69.9	79.6	74.8
(3) teachers are usually fair		22.2	66.7	40.0	65.6	71.1	78.5	74.9
(4) teachers give me the marks I deserve)	22.2	50.0	33.3	73.3	73.8	82.8	78.4
(5) teachers help me to do my best		33.3	66.7	46.7	69.2	69.3	78.3	73.9
(6) I like my teachers		33.3	75.0	46.2	72.4	70.9	84.3	77.7
SAFETY AND SECURITY (1) I feel safe from personal harm		77.8	60.0	71.4	75.3	78.8	83.0	80.9
(2) I'm afraid I might be hurt		0.0	20.0	71.4	75.5 11.0	9.2	8.4	9.0
(3) Students seem to hurt each other a lo	nt	22.2	66.7	40.0	23.6	9.2 25.5	6.4 24.8	9.0 25.2
(4) Students seem to nurt each other all the tin		33.3	66.7	46.7	43.3	43.7	46.1	45.1
(., oracomo pion on caon outer all the till		JJ.J	00.7	70.7	40.0	٠٠./	1 0. I	73.1

Schools with 5 or fewer students will not be displayed.

105

Modification Time: 3/30/2004 Modification Date:

9:45:41AM

Web Site: http://www.education.gov.nf.ca/sch_rep/2000/index.htm



W

Grade Twelve, 2000-01

(All values are percent agreeing with statements.)

District 8 - Vista

Number of Students

Cabaal #, 420	Ct Markla Cahaal Kingla Caya				Number of Students			
School #: 430	St. Mark's School, King's Cove		[N=15]		[N=368]	1]	N=6,028]	
SCHOOL IS A PLACE WHERE			SCHOOL	•		Р	ROVINCE	
STUDENT SATISFACTION		<u>Males</u>	<u>Females</u>	<u>Total</u>	DISTRICT	<u>Males</u>	<u>Females</u>	<u>Total</u>
(1) I like to be		16.7	55.6	40.0	52.7	49.1	64.0	56.6
(2) I get enjoyment		16.7	55.6	40.0	50.1	44.8	54.6	49.8
(3) I feel great		33.3	66.7	53.3	43.3	42.6	53.5	48.3
(4) I really like to go		16.7	44.4	33.3	34.7	33.3	43.4	38.5
(5) learning is a lot of fun		16.7	55.6	40.0	41.3	41.2	50.9	46.1
(6) I feel happy		50.0	87.5	71.4	64.2	64.7	76.0	70.4
(7) I feel proud to be a student		50.0	66.7	60.0	57.1	57.3	74.5	66.1
STUDENT DISSATISFACTION		66.7	EE 6	60.0	F1 C	F2 6	44.0	40.7
(1) I feel restless		66.7 50.0	55.6 11.1	60.0 26.7	51.6 43.8	52.6 52.4	44.9 41.2	48.7 46.7
(2) there is nothing exciting to do(3) I feel bored		100.0	66.7	80.0	60.5	65.3	55.8	60.4
(4) I feel sad		16.7	0.0	6.7	16.1	16.5	14.1	15.3
(5) I feel lonely		40.0	11.1	21.4	15.4	14.7	13.3	14.1
(6) I get upset		16.7	0.0	6.7	27.7	27.7	22.7	25.2
(7) You are bossed around too mu	uch	33.3	44.4	40.0	30.9	31.5	23.3	27.4
		00.0		.0.0	66.6	00	20.0	
OPPORTUNITY TO LEARN (1) I am happy with how well I do		00.0	100.0	00.0	70.0	70.0	70 F	740
	well	83.3	100.0	93.3	79.0	70.0	78.5	74.3
(2) I know the sorts of things I do v(3) I know how to cope with the wo		83.3 83.3	100.0	93.3 86.7	85.0	85.2	89.7 79.3	87.4
(4) I get satisfaction from the work		66.7	88.9 88.9	80.0	74.9 67.5	74.3 60.9	79.3 74.5	76.9 67.8
· · · -	.1 00							
(5) I feel good about my work(6) I can handle my school work		83.3	77.8	80.0	72.3	66.0	79.4	72.7
(7) the work I do is important to me	0	50.0	66.7	60.0	73.8	75.5	80.5	78.0
(1) the work I do is important to me	.	66.7	88.9	80.0	68.5	61.8	79.6	70.7
EXTENT TO WHICH SCHOOL IS	USEFUL		400.0		0.4.0	24.0	24.0	
(1) I like to learn new things		83.3	100.0	93.3	84.6	84.3	91.2	87.8
(2) I find my work interesting (3) I like all my subjects		50.0	55.6	53.3	46.6	42.9	56.3	49.7
(4) I am genuinely interested in my	work	16.7 33.3	44.4 66.7	33.3 53.3	39.6 51.8	35.6 48.4	48.0 62.4	41.8 55.5
(5) I learn the things I need to know		50.0	88.9	73.3	68.9	68.5	75.0	71.9
- · ·	n our own time to discuss what we learned in class	0.0	11.1	6.7	16.1	13.2	19.1	16.2
EXTENT TO WHICH STUDENT ID	ENTIFIES WITH THE SCHOOL							
(1) I learn to get along with other p		100.0	100.0	100.0	82.8	84.5	89.9	87.2
	e students even though they may not be my friends	100.0	100.0	100.0	87.4	87.4	94.1	90.7
(3) I have lots of friends		100.0	100.0	100.0	88.7	87.9	92.3	90.1
	nts in my class helps me get along with everyone	66.7	88.9	80.0	72.1	71.8	82.7	77.3
(5) you have to get along even wit	•	33.3	55.6	46.7	49.0	48.8	57.4	53.3
(6) I sometimes wish I were different	ent than I am	16.7	33.3	26.7	36.3	33.9	39.5	36.8
	EIR OWN STATUS WITHIN THE SCHOOL							
(1) I know that people think a lot of	t me	60.0	100.0	85.7	60.1	63.2	69.0	66.1
(2) people come to me for help		50.0	66.7	60.0	51.9	42.3	65.2	54.0
(3) I feel important	a do	83.3	77.8	80.0	59.2	60.1	63.4	61.8
(4) people credit me for what I can(5) teachers ask me to help out	1 00	83.3 66.7	100.0 66.7	93.3 66.7	64.9 45.8	65.3	73.3	69.3
(6) people think I can do a lot of the	ings	83.3	77.8	80.0	45.6 66.4	44.9 69.2	52.0 69.4	48.5 69.3
STUDENTS' PERCEPTION OF TE	ACHERS							
(1) teachers treat me fairly in class		66.7	100.0	86.7	75.3	75.8	85.9	80.9
(2) teachers listen to what I have t		100.0	77.8	86.7	70.0	69.9	79.6	74.8
(3) teachers are usually fair	,	66.7	66.7	66.7	65.6	71.1	78.5	74.9
(4) teachers give me the marks I d	deserve	100.0	77.8	86.7	73.3	73.8	82.8	78.4
(5) teachers help me to do my bes		100.0	77.8	86.7	69.2	69.3	78.3	73.9
(6) I like my teachers		66.7	88.9	80.0	72.4	70.9	84.3	77.7
SAFETY AND SECURITY								
(1) I feel safe from personal harm		83.3	75.0	78.6	75.3	78.8	83.0	80.9
(2) I'm afraid I might be hurt		0.0	0.0	0.0	11.0	9.2	8.4	9.0
(3) Students seem to hurt each oth	her a lot	16.7	11.1	13.3	23.6	25.5	24.8	25.2
(4) Students pick on each other all	I the time	16.7	44.4	33.3	43.3	43.7	46.1	45.1

Schools with 5 or fewer students will not be displayed.

106



W

Grade Twelve, 2000-01

(All values are percent agreeing with statements.)

District 8 - Vista

Number of Students

Cahaal #, 220						Number of Students			
	School #: 230	St. Michael's School, Arnold's Cove		[N=21]		[N=368]	1]	N=6,028]	
	SCHOOL IS A PLACE WHERE			SCHOOL			Р	ROVINCE	
	STUDENT SATISFACTION		Males	Females	<u>Total</u>	DISTRICT	Males	Females	Total
	(1) I like to be		50.0	57.1	52.6	52.7	49.1	64.0	56.6
	(2) I get enjoyment		53.8	50.0	52.4	50.1	44.8	54.6	49.8
	(3) I feel great		53.8	28.6	45.0	43.3	42.6	53.5	48.3
	(4) I really like to go		30.8	12.5	23.8	34.7	33.3	43.4	38.5
	(5) learning is a lot of fun		53.8	12.5	38.1	41.3	41.2	50.9	46.1
	(6) I feel happy		61.5	75.0	66.7	64.2	64.7	76.0	70.4
	(7) I feel proud to be a student		53.8	62.5	57.1	57.1	57.3	74.5	66.1
	STUDENT DISSATISFACTION								
	(1) I feel restless		53.8	75.0	61.9	51.6	52.6	44.9	48.7
	(2) there is nothing exciting to do		53.8	50.0	52.4	43.8	52.4	41.2	46.7
	(3) I feel bored		69.2	75.0	71.4	60.5	65.3	55.8	60.4
	(4) I feel sad		0.0	37.5	15.0	16.1	16.5	14.1	15.3
	(5) I feel lonely		8.3	37.5	20.0	15.4	14.7	13.3	14.1
	(6) I get upset		23.1	25.0	23.8	27.7	27.7	22.7	25.2
	(7) You are bossed around too much		30.8	62.5	42.9	30.9	31.5	23.3	27.4
	OPPORTUNITY TO LEARN (1) I am happy with how well I do		76.9	100.0	85.7	79.0	70.0	78.5	74.3
	(2) I know the sorts of things I do well		92.3	71.4	85.0	85.0	85.2	89.7	87.4
	(3) I know how to cope with the work		75.0	62.5	70.0	74.9	74.3	79.3	76.9
	(4) I get satisfaction from the work I do		76.9	87.5	81.0	67.5	60.9	74.5	67.8
	(5) I feel good about my work		76.9	62.5	71.4	72.3	66.0	79.4	72.7
	(6) I can handle my school work		69.2	75.0	71.4	73.8	75.5	80.5	78.0
	(7) the work I do is important to me		76.9	62.5	71.4	68.5	61.8	79.6	70.7
	EXTENT TO WHICH SCHOOL IS USEFUL								
	(1) I like to learn new things	•	92.3	100.0	95.2	84.6	84.3	91.2	87.8
	(2) I find my work interesting		53.8	37.5	47.6	46.6	42.9	56.3	49.7
	(3) I like all my subjects		38.5	25.0	33.3	39.6	35.6	48.0	41.8
	(4) I am genuinely interested in my work		69.2	57.1	65.0	51.8	48.4	62.4	55.5
	(5) I learn the things I need to know		76.9	62.5	71.4	68.9	68.5	75.0	71.9
		n time to discuss what we learned in class	25.0	0.0	15.0	16.1	13.2	19.1	16.2
	EXTENT TO WHICH STUDENT IDENTIFIE	S WITH THE SCHOOL							
	(1) I learn to get along with other people	S WITH THE SCHOOL	92.3	100.0	95.2	82.8	84.5	89.9	87.2
		ts even though they may not be my friends	69.2	100.0	81.0	87.4	87.4	94.1	90.7
	(3) I have lots of friends	to even though they may not be my menae	76.9	100.0	85.0	88.7	87.9	92.3	90.1
	(4) having different kinds of students in my	class helps me get along with everyone	76.9	87.5	81.0	72.1	71.8	82.7	77.3
	(5) you have to get along even with studer		66.7	75.0	70.0	49.0	48.8	57.4	53.3
	(6) I sometimes wish I were different than	•	33.3	37.5	35.0	36.3	33.9	39.5	36.8
	(4)		33.5	0.10	00.0	33.3	30.0	00.0	00.0
	(1) I know that people think a lot of me	ISTATUS WITHIN THE SCHOOL	60.0	07 F	76.0	60.4	62.2	60.0	66.4
	(1) I know that people think a lot of me(2) people come to me for help		69.2 38.5	87.5 75.0	76.2 52.4	60.1 51.9	63.2 42.3	69.0 65.2	66.1 54.0
	(3) I feel important			75.0 75.0	52. 4 61.9	51.9 59.2	60.1	63.4	61.8
	(4) people credit me for what I can do		53.8	50.0	61.9		65.3	73.3	
	(5) teachers ask me to help out		69.2 46.2	62.5	52.4	64.9 45.8	44.9	73.3 52.0	69.3 48.5
	(6) people think I can do a lot of things		66.7	75.0	70.0	66.4	69.2	69.4	69.3
	STUDENTS' PERCEPTION OF TEACHER	e							
	(1) teachers treat me fairly in class	J	84.6	87.5	85.7	75.3	75.8	85.9	80.9
	(2) teachers listen to what I have to say		84.6	62.5	76.2	75.3 70.0	75.6 69.9	65.9 79.6	74.8
	(3) teachers are usually fair		76.9	87.5	76.2 81.0	70.0 65.6	71.1	79.6 78.5	74.6 74.9
	(4) teachers give me the marks I deserve		76.9 84.6	62.5	76.2	73.3	71.1	76.5 82.8	74.9 78.4
	(5) teachers help me to do my best		92.3	62.5 62.5	76.2 81.0	73.3 69.2	73.6 69.3	62.6 78.3	76.4 73.9
	(6) I like my teachers		92.3 84.6	100.0	90.5	72.4	70.9	76.3 84.3	73.9 77.7
	SAFETY AND SECURITY (1) I feel safe from personal harm		76.9	87.5	81.0	75.3	78.8	83.0	80.9
	(2) I'm afraid I might be hurt			87.5 12.5	5.0	75.3 11.0	78.8 9.2	83.0 8.4	9.0
	(3) Students seem to hurt each other a lot		0.0 30.8	12.5		23.6		8.4 24.8	
	(4) Students seem to num each other all the time		30.8	62.5	23.8 47.6	43.3	25.5 43.7	24.8 46.1	25.2 45.1
	(-) Gradente pick on each other all the time	•	38.5	02.5	41.0	43.3	43.7	40.1	40. I

Schools with 5 or fewer students will not be displayed.

107



Grade Twelve, 2000-01

(All values are percent agreeing with statements.)

District 8 - Vista

Number of Students

Sobool #: 246	Swift Current Academy Swift Current		Į.V.	umber of Students			
School #: 246	Swift Current Academy, Swift Current	[N=4]		[N=368]	11	l=6,028]	
SCHOOL IS A PLACE WHERE	School data with 5 or fo		withheld for		dentiality	ROVINCE	
STUDENT SATISFACTION		Males Females	Total	DISTRICT	<u>Males</u>	Females	Total
STUDENT SATISFACTION (1) I like to be		<u>iviales</u> <u>i emales</u>	<u>Total</u>	52.7	49.1	64.0	56.6
(2) I get enjoyment				50.1	44.8	54.6	49.8
(3) I feel great				43.3	42.6	53.5	48.3
(4) I really like to go				34.7	33.3	43.4	38.5
(5) learning is a lot of fun				41.3	41.2	50.9	46.1
(6) I feel happy				64.2	64.7	76.0	70.4
(7) I feel proud to be a student				57.1	57.3	74.5	66.1
STUDENT DISSATISFACTION							
(1) I feel restless				51.6	52.6	44.9	48.7
(2) there is nothing exciting to do				43.8	52.4	41.2	46.7
(3) I feel bored				60.5	65.3	55.8	60.4
(4) I feel sad				16.1	16.5	14.1	15.3
(5) I feel lonely				15.4	14.7	13.3	14.1
(6) I get upset				27.7	27.7	22.7	25.2
(7) You are bossed around too much				30.9	31.5	23.3	27.4
OPPORTUNITY TO LEARN							
(1) I am happy with how well I do				79.0	70.0	78.5	74.3
(2) I know the sorts of things I do well				85.0	85.2	89.7	87.4
(3) I know how to cope with the work				74.9	74.3	79.3	76.9
(4) I get satisfaction from the work I do				67.5	60.9	74.5	67.8
(5) I feel good about my work				72.3	66.0	79.4	72.7
(6) I can handle my school work				73.8	75.5	80.5	78.0
(7) the work I do is important to me				68.5	61.8	79.6	70.7
EXTENT TO WHICH SCHOOL IS USEFU	L						
(1) I like to learn new things				84.6	84.3	91.2	87.8
(2) I find my work interesting				46.6	42.9	56.3	49.7
(3) I like all my subjects				39.6	35.6	48.0	41.8
(4) I am genuinely interested in my work				51.8	48.4	62.4	55.5
(5) I learn the things I need to know	time to discuss what we leaved in alexa			68.9	68.5	75.0	71.9
(b) my mends and I get together on our or	wn time to discuss what we learned in class			16.1	13.2	19.1	16.2
EXTENT TO WHICH STUDENT IDENTIFIE	ES WITH THE SCHOOL			00.0	04.5	00.0	07.0
(1) I learn to get along with other people	nto oven though they may not be my friends			82.8	84.5	89.9	87.2
(3) I have lots of friends	nts even though they may not be my friends			87.4	87.4	94.1	90.7
(4) having different kinds of students in m	ay class holps mo got along with averyone			88.7	87.9	92.3	90.1
(5) you have to get along even with stude				72.1 49.0	71.8 48.8	82.7 57.4	77.3 53.3
(6) I sometimes wish I were different than	•			36.3	33.9	39.5	36.8
(o) i sometimes wish i were different than	i i dili			30.3	33.3	33.3	30.0
STUDENT' PERCEPTION OF THEIR OWI	N STATUS WITHIN THE SCHOOL			60.4	60.0	60.0	66.4
(1) I know that people think a lot of me(2) people come to me for help				60.1 51.9	63.2 42.3	69.0 65.2	66.1 54.0
(3) I feel important				59.2	60.1	63.4	61.8
(4) people credit me for what I can do				64.9	65.3	73.3	69.3
(5) teachers ask me to help out				45.8	44.9	52.0	48.5
(6) people think I can do a lot of things				66.4	69.2	69.4	69.3
STUDENTS' PERCEPTION OF TEACHER	28						
(1) teachers treat me fairly in class	10			75.3	75.8	85.9	80.9
(2) teachers listen to what I have to say				70.0	69.9	79.6	74.8
(3) teachers are usually fair				65.6	71.1	79.6 78.5	74.0
(4) teachers give me the marks I deserve				73.3	73.8	82.8	78.4
(5) teachers help me to do my best				69.2	69.3	78.3	73.9
(6) I like my teachers				72.4	70.9	84.3	77.7
SAFETY AND SECURITY							
(1) I feel safe from personal harm				75.3	78.8	83.0	80.9
(2) I'm afraid I might be hurt				11.0	9.2	8.4	9.0
(3) Students seem to hurt each other a lot	t			23.6	25.5	24.8	25.2
(4) Students pick on each other all the tim				43.3	43.7	46.1	45.1
, , , , , , , , , , , , , , , , , , , ,				. 2.0		. =	

Schools with 5 or fewer students will not be displayed.

Web Site: http://www.education.gov.nf.ca/sch_rep/2000/index.htm



W

Grade Twelve, 2000-01

(All values are percent agreeing with statements.)

District 9 - Avalon West

Number of Students

		Number of Students						
School #: 249	Ascension Collegiate, Bay Roberts		[N=224]		[N=800]	1]	N=6,028]	
SCHOOL IS A PLACE WHERE			SCHOOL			Р	ROVINCE	
STUDENT SATISFACTION		Males	Females	<u>Total</u>	DISTRICT	Males	Females	Total
(1) I like to be		41.1	61.5	52.5	55.1	49.1	64.0	56.6
(2) I get enjoyment		42.4	51.9	48.1	47.9	44.8	54.6	49.8
(3) I feel great		40.7	54.1	49.8	46.1	42.6	53.5	48.3
(4) I really like to go		28.4	48.1	40.4	37.7	33.3	43.4	38.5
(5) learning is a lot of fun		35.5	50.9	43.8	45.0	41.2	50.9	46.1
(6) I feel happy		69.2	77.6	73.5	70.2	64.7	76.0	70.4
(7) I feel proud to be a student		55.7	71.6	65.0	64.7	57.3	74.5	66.1
STUDENT DISSATISFACTION		54.7	40.0	50.0	40.0	50.0	44.0	40.7
(1) I feel restless		54.7	48.6	50.0	46.0	52.6	44.9	48.7
(2) I feel bared		52.7	53.3	52.3	50.2	52.4	41.2	46.7
(3) I feel bored (4) I feel sad		65.9	56.1	58.7	58.9 14.9	65.3 16.5	55.8	60.4
(5) I feel lonely		16.3 16.3	10.7 13.5	13.6 15.3	12.4	14.7	14.1 13.3	15.3 14.1
(6) I get upset		30.7	13.2	21.6	26.5	27.7	22.7	25.2
(7) You are bossed around too much		35.1	18.5	26.1	29.2	31.5	23.3	27.4
		55.1	10.0	20.1	20.2	01.0	20.0	21.7
OPPORTUNITY TO LEARN		04.0	70.0	74.0	70.0	70.0	70.5	740
(1) I am happy with how well I do		61.3	78.0	71.6	73.9	70.0	78.5	74.3
(2) I know the sorts of things I do well(3) I know how to cope with the work		82.6 71.0	90.7 87.9	87.7 78.6	87.7 80.4	85.2 74.3	89.7 79.3	87.4 76.9
(4) I get satisfaction from the work I do		56.0	75.2	66.2	67.7	60.9	79.5 74.5	67.8
· · · -								
(5) I feel good about my work		59.3	82.2	70.6	73.6	66.0	79.4	72.7
(6) I can handle my school work(7) the work I do is important to me		72.8	79.6	76.4 70.1	80.6 71.2	75.5	80.5	78.0 70.7
(7) the work rao is important to me		60.9	78.9	70.1	71.2	61.8	79.6	70.7
EXTENT TO WHICH SCHOOL IS USEFU	IL	77 7	00.0	04.0	07.5	04.0	04.0	07.0
(1) I like to learn new things		77.7	89.8	84.2	87.5	84.3	91.2	87.8
(2) I find my work interesting(3) I like all my subjects		37.6	60.0	48.6	48.8	42.9	56.3	49.7
(4) I am genuinely interested in my work		32.6 40.9	53.7 65.4	43.6 54.3	42.7 55.9	35.6 48.4	48.0 62.4	41.8 55.5
(5) I learn the things I need to know		66.3	80.4	73.9	75.3	68.5	75.0	71.9
	own time to discuss what we learned in class	14.9	22.9	18.8	17.1	13.2	19.1	16.2
EXTENT TO WHICH STUDENT IDENTIFI	IES WITH THE SCHOOL							
(1) I learn to get along with other people	ies with the school	80.4	89.9	85.5	88.4	84.5	89.9	87.2
	nts even though they may not be my friends	84.6	89.8	85.8	89.2	87.4	94.1	90.7
(3) I have lots of friends	, , , ,	86.7	98.1	92.1	91.0	87.9	92.3	90.1
(4) having different kinds of students in m	ny class helps me get along with everyone	69.1	84.0	76.8	79.1	71.8	82.7	77.3
(5) you have to get along even with stude	ents you don't like	53.3	65.4	61.3	53.5	48.8	57.4	53.3
(6) I sometimes wish I were different than	nlam	31.9	32.7	32.9	33.8	33.9	39.5	36.8
STUDENT' PERCEPTION OF THEIR OW	IN STATUS WITHIN THE SCHOOL							
(1) I know that people think a lot of me		58.9	75.2	66.5	64.5	63.2	69.0	66.1
(2) people come to me for help		39.1	67.3	54.8	51.6	42.3	65.2	54.0
(3) I feel important		60.0	69.2	64.8	61.8	60.1	63.4	61.8
(4) people credit me for what I can do		59.6	72.4	66.7	68.3	65.3	73.3	69.3
(5) teachers ask me to help out		45.7	54.2	50.7	50.5	44.9	52.0	48.5
(6) people think I can do a lot of things		67.7	84.1	75.0	69.6	69.2	69.4	69.3
STUDENTS' PERCEPTION OF TEACHER	RS							
(1) teachers treat me fairly in class		76.1	78.5	77.0	78.2	75.8	85.9	80.9
(2) teachers listen to what I have to say		60.2	72.2	66.1	71.9	69.9	79.6	74.8
(3) teachers are usually fair		63.7	77.6	70.6	70.6	71.1	78.5	74.9
(4) teachers give me the marks I deserve		72.0	81.5	77.7	80.4	73.8	82.8	78.4
(5) teachers help me to do my best		67.0	74.5	70.8	74.0	69.3	78.3	73.9
(6) I like my teachers		69.9	78.5	74.4	73.5	70.9	84.3	77.7
SAFETY AND SECURITY		71 5	70.0	76 C	70.2	70.0	92.0	00.0
(1) I feel safe from personal harm		74.5	78.0	76.6	78.3	78.8	83.0	80.9
(2) I'm afraid I might be hurt(3) Students seem to hurt each other a lo	*	10.9	12.0	12.8	9.9	9.2	8.4	9.0
(4) Students seem to nurt each other all the tin		30.0 45.1	43.1 54.1	37.4 51.8	30.4 48.0	25.5 43.7	24.8 46.1	25.2 45.1
(), Stadente plok on each other all the till		4 3.1	J4. I	J1.0	40.0	43.1	40.1	40. I

Schools with 5 or fewer students will not be displayed.

Web Site: http://www.education.gov.nf.ca/sch_rep/2000/index.htm



Grade Twelve, 2000-01

(All values are percent agreeing with statements.)

District 9 - Avalon West

Number of Students

School #: 253	Carbonear College, Carbonear							
	3.,		[N=137]		[N=800]	[]	N=6,028]	
SCHOOL IS A PLACE WHERE						_		
CTUDENT CATICEACTION		Malos	SCHOOL Females		DISTRICT		ROVINCE	Total
STUDENT SATISFACTION (1) I like to be		59.0	55.7	<u>Total</u> 57.1	<u>55.1</u>	<u>Males</u> 49.1	<u>Females</u> 64.0	<u>Total</u> 56.6
(2) I get enjoyment		51.6	41.2	46.3	47.9	44.8	54.6	49.8
(3) I feel great		49.2	40.6	45.5	46.1	42.6	53.5	48.3
(4) I really like to go		45.2	34.3	39.7	37.7	33.3	43.4	38.5
(5) learning is a lot of fun		56.5	39.7	47.7	45.0	41.2	50.9	46.1
(6) I feel happy		63.5	72.5	68.7	70.2	64.7	76.0	70.4
(7) I feel proud to be a student		56.5	68.7	63.4	64.7	57.3	74.5	66.1
STUDENT DISSATISFACTION								
(1) I feel restless		50.0	55.2	52.6	46.0	52.6	44.9	48.7
(2) there is nothing exciting to do		58.1	50.7	54.2	50.2	52.4	41.2	46.7
(3) I feel bored		61.9	64.2	62.9	58.9	65.3	55.8	60.4
(4) I feel sad		21.0	23.2	21.8	14.9	16.5	14.1	15.3
(5) I feel lonely		11.5	13.4	13.1	12.4	14.7	13.3	14.1
(6) I get upset		37.1	37.7	37.1	26.5	27.7	22.7	25.2
(7) You are bossed around too much		46.9	22.7	34.8	29.2	31.5	23.3	27.4
OPPORTUNITY TO LEARN								
(1) I am happy with how well I do		73.4	79.7	77.0	73.9	70.0	78.5	74.3
(2) I know the sorts of things I do well		90.5	88.2	88.7	87.7	85.2	89.7	87.4
(3) I know how to cope with the work		77.0	82.4	80.2	80.4	74.3	79.3	76.9
(4) I get satisfaction from the work I do		65.6	68.6	67.6	67.7	60.9	74.5	67.8
(5) I feel good about my work		74.6	77.1	75.6	73.6	66.0	79.4	72.7
(6) I can handle my school work		80.0	82.6	80.1	80.6	75.5	80.5	78.0
(7) the work I do is important to me		72.3	79.1	75.4	71.2	61.8	79.6	70.7
EXTENT TO WHICH SCHOOL IS USEF	UL							
(1) I like to learn new things		87.5	88.4	88.1	87.5	84.3	91.2	87.8
(2) I find my work interesting		46.0	43.5	45.5	48.8	42.9	56.3	49.7
(3) I like all my subjects(4) I am genuinely interested in my work	,	45.2	46.3	45.8	42.7	35.6	48.0	41.8
(5) I learn the things I need to know	`	65.1 74.2	54.4 63.8	60.2 69.2	55.9 75.3	48.4 68.5	62.4 75.0	55.5 71.9
· ·	own time to discuss what we learned in class	15.9	19.1	17.3	17.1	13.2	19.1	16.2
(1) I learn to get along with other people		82.5	92.8	88.1	88.4	84.5	89.9	87.2
	ents even though they may not be my friends	89.1	97.1	93.4	89.2	87.4	94.1	90.7
(3) I have lots of friends		92.1	91.4	91.1	91.0	87.9	92.3	90.1
` ,	my class helps me get along with everyone	76.7	84.3	81.1	79.1	71.8	82.7	77.3
(5) you have to get along even with stud		54.1	60.0	57.1	53.5	48.8	57.4	53.3
(6) I sometimes wish I were different that	an I am	38.1	34.3	36.4	33.8	33.9	39.5	36.8
STUDENT' DEDCEDTION OF THEIR OF	WN STATUS WITHIN THE SCHOOL							
STUDENT' PERCEPTION OF THEIR ON (1) I know that people think a lot of me	WIN STATUS WITHIN THE SCHOOL	64.5	61.2	63.4	64.5	63.2	69.0	66.1
(2) people come to me for help		48.4	59.7	55.0	51.6	42.3	65.2	54.0
(3) I feel important		69.4	58.2	64.1	61.8	60.1	63.4	61.8
(4) people credit me for what I can do		69.8	62.1	66.4	68.3	65.3	73.3	69.3
(5) teachers ask me to help out		52.4	37.3	43.9	50.5	44.9	52.0	48.5
(6) people think I can do a lot of things		77.8	51.5	64.9	69.6	69.2	69.4	69.3
STUDENTS' PERCEPTION OF TEACH	ERS							
(1) teachers treat me fairly in class		67.2	82.6	75.6	78.2	75.8	85.9	80.9
(2) teachers listen to what I have to say		58.7	72.5	66.4	71.9	69.9	79.6	74.8
(3) teachers are usually fair		69.8	63.2	66.9	70.6	71.1	78.5	74.9
(4) teachers give me the marks I deserve	ve	74.2	75.0	74.8	80.4	73.8	82.8	78.4
(5) teachers help me to do my best		69.4	62.9	65.7	74.0	69.3	78.3	73.9
(6) I like my teachers		64.1	75.4	69.6	73.5	70.9	84.3	77.7
SAFETY AND SECURITY								
(1) I feel safe from personal harm		81.3	71.6	76.7	78.3	78.8	83.0	80.9
(2) I'm afraid I might be hurt		4.9	7.6	6.2	9.9	9.2	8.4	9.0
(3) Students seem to hurt each other a		21.9	32.4	26.9	30.4	25.5	24.8	25.2
(4) Students pick on each other all the t	ime	35.4	52.2	43.3	48.0	43.7	46.1	45.1

Schools with 5 or fewer students will not be displayed.

3/30/2004

Modification Date:

9:45:41AM

Modification Time:

Web Site: http://www.education.gov.nf.ca/sch_rep/2000/index.htm



(All values are percent agreeing with statements.)

District 9 - Avalon West

Number of Students

0					Number of Students			
School #: 464	Crescent Collegiate, Blaketown		[N=97]		[N=800]	1]	N=6,028]	
SCHOOL IS A PLACE WHERE			SCHOOL			P	ROVINCE	
STUDENT SATISFACTION		Males	<u>Females</u>	<u>Total</u>	DISTRICT	<u>Males</u>	<u>Females</u>	<u>Total</u>
(1) I like to be		30.2	67.9	51.0	55.1	49.1	64.0	56.6
(2) I get enjoyment		30.2	49.1	40.6	47.9	44.8	54.6	49.8
(3) I feel great		34.1	46.2	40.9	46.1	42.6	53.5	48.3
(4) I really like to go		24.4	52.8	40.4	37.7	33.3	43.4	38.5
(5) learning is a lot of fun		34.9	47.2	41.7	45.0	41.2	50.9	46.1
(6) I feel happy		48.8	65.4	57.9	70.2	64.7	76.0	70.4
(7) I feel proud to be a student		45.2	71.2	59.6	64.7	57.3	74.5	66.1
STUDENT DISSATISFACTION (1) I feel restless		65.1	26.9	44.2	46.0	52.6	44.9	48.7
(2) there is nothing exciting to do		69.0	40.4	53.2	50.2	52.4	44.9	46.7
(3) I feel bored		67.4	52.8	59.4	58.9	65.3	55.8	60.4
(4) I feel sad		12.2	9.6	10.8	14.9	16.5	14.1	15.3
(5) I feel lonely		9.5	7.5	8.4	12.4	14.7	13.3	14.1
(6) I get upset		28.6	18.9	23.2	26.5	27.7	22.7	25.2
(7) You are bossed around too much		27.9	24.5	26.0	29.2	31.5	23.3	27.4
OPPORTUNITY TO LEARN								
(1) I am happy with how well I do		69.0	79.2	74.7	73.9	70.0	78.5	74.3
(2) I know the sorts of things I do well		79.5	84.6	82.3	87.7	85.2	89.7	87.4
(3) I know how to cope with the work		63.6	84.6	75.0	80.4	74.3	79.3	76.9
(4) I get satisfaction from the work I de	0	51.2	79.2	66.7	67.7	60.9	74.5	67.8
(5) I feel good about my work		56.8	84.6	71.9	73.6	66.0	79.4	72.7
(6) I can handle my school work		70.5	88.7	80.4	80.6	75.5	80.5	78.0
(7) the work I do is important to me		54.5	81.1	69.1	71.2	61.8	79.6	70.7
EXTENT TO WHICH SCHOOL IS USE	EFUL							
(1) I like to learn new things		77.3	86.8	82.5	87.5	84.3	91.2	87.8
(2) I find my work interesting		33.3	58.5	47.4	48.8	42.9	56.3	49.7
(3) I like all my subjects		30.2	50.9	41.7	42.7	35.6	48.0	41.8
(4) I am genuinely interested in my wo	ork	40.9	69.8	56.7	55.9	48.4	62.4	55.5
(5) I learn the things I need to know	ur our time to discuss what we learned is alone	74.4	77.4	76.0	75.3	68.5	75.0	71.9
(6) my menus and i get together on o	ur own time to discuss what we learned in class	9.8	17.0	13.8	17.1	13.2	19.1	16.2
EXTENT TO WHICH STUDENT IDEN (1) I learn to get along with other peop		83.3	90.6	87.4	88.4	84.5	89.9	87.2
	udents even though they may not be my friends	83.7	96.2	90.5	89.2	87.4	94.1	90.7
(3) I have lots of friends	ducing even though they may not be my menus	81.0	94.3	88.4	91.0	87.9	92.3	90.1
* *	in my class helps me get along with everyone	80.5	88.5	84.9	79.1	71.8	82.7	77.3
(5) you have to get along even with st		32.6	56.6	45.8	53.5	48.8	57.4	53.3
(6) I sometimes wish I were different t		26.2	36.5	31.9	33.8	33.9	39.5	36.8
STUDENT' PERCEPTION OF THEIR	OWN STATUS WITHIN THE SCHOOL							
(1) I know that people think a lot of me		55.8	62.3	59.4	64.5	63.2	69.0	66.1
(2) people come to me for help		31.0	56.6	45.3	51.6	42.3	65.2	54.0
(3) I feel important		47.6	53.8	51.1	61.8	60.1	63.4	61.8
(4) people credit me for what I can do		58.1	78.8	69.5	68.3	65.3	73.3	69.3
(5) teachers ask me to help out		34.9	46.2	41.1	50.5	44.9	52.0	48.5
(6) people think I can do a lot of thing	s	62.8	69.8	66.7	69.6	69.2	69.4	69.3
STUDENTS' PERCEPTION OF TEAC	HERS							
(1) teachers treat me fairly in class		76.2	83.0	80.0	78.2	75.8	85.9	80.9
(2) teachers listen to what I have to sa	ay	72.1	79.2	76.0	71.9	69.9	79.6	74.8
(3) teachers are usually fair		68.2	80.4	74.7	70.6	71.1	78.5	74.9
(4) teachers give me the marks I dese	erve	88.6	86.8	87.6	80.4	73.8	82.8	78.4
(5) teachers help me to do my best(6) I like my teachers		69.8 59.1	92.5 81.1	82.3 71.1	74.0 73.5	69.3 70.9	78.3 84.3	73.9 77.7
						- -		••
SAFETY AND SECURITY (1) I feel safe from personal harm		81.8	84.9	83.5	78.3	78.8	83.0	80.9
(2) I'm afraid I might be hurt		2.3	1.9	2.1	9.9	9.2	8.4	9.0
(3) Students seem to hurt each other	a lot	20.9	15.1	17.7	30.4	25.5	24.8	25.2
(4) Students pick on each other all the	e time	39.5	35.8	37.5	48.0	43.7	46.1	45.1

Schools with 5 or fewer students will not be displayed.

Web Site: http://www.education.gov.nf.ca/sch_rep/2000/index.htm

111

Modification Time: 3/30/20

3/30/2004 Modification Date:



(All values are percent agreeing with statements.)

District 9 - Avalon West

Number of Students

Cabaal #1 207	Dunna Manarial Academy Ct Manda				Number of Students			
School #: 287	Dunne Memorial Academy, St. Mary's		[N=43]		[N=800]	1]	N=6,028]	
SCHOOL IS A PLACE WHERE			SCHOOL			Р	ROVINCE	
STUDENT SATISFACTION		Males	Females	Total	DISTRICT	Males	<u>Females</u>	Total
(1) I like to be		55.6	80.0	69.8	55.1	49.1	64.0	56.6
(2) I get enjoyment		50.0	72.0	62.8	47.9	44.8	54.6	49.8
(3) I feel great		38.9	52.0	46.5	46.1	42.6	53.5	48.3
(4) I really like to go		38.9	47.8	43.9	37.7	33.3	43.4	38.5
(5) learning is a lot of fun		38.9	44.0	41.9	45.0	41.2	50.9	46.1
(6) I feel happy		55.6	88.0	74.4	70.2	64.7	76.0	70.4
(7) I feel proud to be a student		50.0	88.0	72.1	64.7	57.3	74.5	66.1
STUDENT DISSATISFACTION		22.2	40.0	44.0	40.0	50.0	44.0	40.7
(1) I feel restless		33.3	48.0	41.9	46.0	52.6	44.9	48.7
(2) there is nothing exciting to do(3) I feel bored		50.0	28.0	37.2 58.1	50.2 58.9	52.4	41.2 55.8	46.7 60.4
(4) I feel sad		55.6 16.7	60.0 12.0	14.0	14.9	65.3 16.5	14.1	15.3
(5) I feel lonely		16.7	8.0	11.6	12.4	14.7	13.3	14.1
(6) I get upset		27.8	12.0	18.6	26.5	27.7	22.7	25.2
(7) You are bossed around too much		33.3	36.0	34.9	29.2	31.5	23.3	27.4
		33.3	30.0	34.3	29.2	31.3	23.3	27.4
OPPORTUNITY TO LEARN		04.4	00.0	70.4	70.0	70.0	70.5	740
(1) I am happy with how well I do		61.1	92.0	79.1	73.9	70.0	78.5	74.3
(2) I know the sorts of things I do well		83.3	96.0	90.7	87.7	85.2	89.7	87.4
(3) I know how to cope with the work		82.4	84.0	83.3	80.4	74.3	79.3	76.9
(4) I get satisfaction from the work I do		61.1	84.0	74.4	67.7	60.9	74.5	67.8
(5) I feel good about my work		61.1	91.7	78.6	73.6	66.0	79.4	72.7
(6) I can handle my school work		75.0	92.0	85.4	80.6	75.5	80.5	78.0
(7) the work I do is important to me		66.7	96.0	83.7	71.2	61.8	79.6	70.7
EXTENT TO WHICH SCHOOL IS USEFU	UL							
(1) I like to learn new things		88.9	100.0	95.3	87.5	84.3	91.2	87.8
(2) I find my work interesting		33.3	68.0	53.5	48.8	42.9	56.3	49.7
(3) I like all my subjects		35.3	44.0	40.5	42.7	35.6	48.0	41.8
(4) I am genuinely interested in my work		44.4	68.0	58.1	55.9	48.4	62.4	55.5
(5) I learn the things I need to know	own time to discuss what we learned in class	66.7	83.3	76.2	75.3	68.5	75.0	71.9
(6) my mends and i get together on our	own time to discuss what we learned in class	11.1	37.5	26.2	17.1	13.2	19.1	16.2
EXTENT TO WHICH STUDENT IDENTIF		04.4	06.0	05.2	00.4	04 5	90.0	07.0
(1) I learn to get along with other people	ents even though they may not be my friends	94.4	96.0	95.3	88.4	84.5	89.9	87.2
(3) I have lots of friends	ents even though they may not be my menus	82.4	92.0	88.1	89.2	87.4	94.1	90.7
• •	my class helps me get along with everyone	83.3	88.0	86.0	91.0	87.9	92.3	90.1
		72.2 38.9	92.0 54.2	83.7 47.6	79.1 53.5	71.8	82.7 57.4	77.3
(5) you have to get along even with stud	=	50.9 50.0				48.8	57.4	53.3
(6) I sometimes wish I were different tha	111 alli	50.0	44.0	46.5	33.8	33.9	39.5	36.8
STUDENT' PERCEPTION OF THEIR OV	VN STATUS WITHIN THE SCHOOL			o= :	0	00 -	05.5	oc :
(1) I know that people think a lot of me		55.6	72.0	65.1	64.5	63.2	69.0	66.1
(2) people come to me for help		41.2	72.0	59.5	51.6	42.3	65.2	54.0
(3) I feel important		66.7	68.0	67.4	61.8	60.1	63.4	61.8
(4) people credit me for what I can do		66.7	75.0	71.4	68.3	65.3	73.3	69.3
(5) teachers ask me to help out		44.4	56.0	51.2	50.5	44.9	52.0	48.5
(6) people think I can do a lot of things		50.0	72.0	62.8	69.6	69.2	69.4	69.3
STUDENTS' PERCEPTION OF TEACHE	ERS		0	70 -	- -		05.5	00 -
(1) teachers treat me fairly in class		66.7	87.5	78.6	78.2	75.8	85.9	80.9
(2) teachers listen to what I have to say		66.7	88.0	79.1	71.9	69.9	79.6	74.8
(3) teachers are usually fair	•	66.7	72.0	69.8	70.6	71.1	78.5	74.9
(4) teachers give me the marks I deserve	e	66.7	76.0	72.1	80.4	73.8	82.8	78.4
(5) teachers help me to do my best		58.8	79.2	70.7	74.0	69.3	78.3	73.9
(6) I like my teachers		66.7	80.0	74.4	73.5	70.9	84.3	77.7
SAFETY AND SECURITY (1) I feel safe from personal harm		66.7	80.0	74.4	78.3	78.8	83.0	80.9
(1) Treef safe from personal narm (2) I'm afraid I might be hurt		11.1	80.0	74.4 9.3	78.3 9.9	78.8 9.2	83.0 8.4	9.0
(3) Students seem to hurt each other a le	ot	33.3	8.0 40.0	9.3 37.2	9.9 30.4	9.2 25.5	8.4 24.8	9.0 25.2
(4) Students pick on each other all the til		33.3 61.1	40.0 80.0	37.2 72.1	48.0	23.5 43.7	24.6 46.1	25.2 45.1
(), Stadonio pion on caon other all the th		01.1	30.0	12.1	40.0	٠٠.١	1 0. I	7J. I

Schools with 5 or fewer students will not be displayed.

Web Site: http://www.education.gov.nf.ca/sch_rep/2000/index.htm

112

Modification Time: 3/30/2004

Modification Date:



Grade Twelve, 2000-01 (All values are percent agreeing with statements.)

District 9 - Avalon West

Number of Students

Cabaal #1 050	E. I. Duett Control High Drown adala				Number of Students			
School #: 252	E.J. Pratt Central High, Brownsdale		[N=17]		[N=800]	1]	N=6,028]	
SCHOOL IS A PLACE WHERE			SCHOOL	-		Р	PROVINCE	
STUDENT SATISFACTION		<u>Males</u>	<u>Females</u>	<u>Total</u>	DISTRICT	<u>Males</u>	<u>Females</u>	<u>Total</u>
(1) I like to be		33.3	42.9	37.5	55.1	49.1	64.0	56.6
(2) I get enjoyment		11.1	14.3	12.5	47.9	44.8	54.6	49.8
(3) I feel great		33.3	14.3	25.0	46.1	42.6	53.5	48.3
(4) I really like to go		11.1	14.3	12.5	37.7	33.3	43.4	38.5
(5) learning is a lot of fun		22.2	42.9	31.3	45.0	41.2	50.9	46.1
(6) I feel happy		33.3	71.4	50.0	70.2	64.7	76.0	70.4
(7) I feel proud to be a student		44.4	57.1	50.0	64.7	57.3	74.5	66.1
STUDENT DISSATISFACTION								
(1) I feel restless		55.6	57.1	56.3	46.0	52.6	44.9	48.7
(2) I feel based		88.9	71.4	81.3	50.2	52.4	41.2	46.7
(3) I feel bored (4) I feel sad		100.0 11.1	85.7 0.0	93.8	58.9 14.9	65.3 16.5	55.8 14.1	60.4
(5) I feel lonely		12.5	28.6	6.3 20.0	12.4	14.7	13.3	15.3 14.1
(6) I get upset		44.4	14.3	31.3	26.5	27.7	22.7	25.2
(7) You are bossed around too much		44.4	14.3	31.3	29.2	31.5	23.3	27.4
. ,			1 1.0	01.0	20.2	01.0	20.0	
OPPORTUNITY TO LEARN (1) I am happy with how well I do		62.5	100.0	80.0	73.9	70.0	78.5	74.3
(2) I know the sorts of things I do well		62.5 88.9	100.0	93.8	73.9 87.7	70.0 85.2	76.5 89.7	74.3 87.4
(3) I know how to cope with the work		66.7	100.0	81.3	80.4	74.3	79.3	76.9
(4) I get satisfaction from the work I do		44.4	100.0	68.8	67.7	60.9	74.5	67.8
(5) I feel good about my work		66.7	85.7	75.0	73.6	66.0	79.4	72.7
(6) I can handle my school work		77.8	100.0	87.5	80.6	75.5	80.5	78.0
(7) the work I do is important to me		44.4	100.0	68.8	71.2	61.8	79.6	70.7
(7) the work rad to important to me		77.7	100.0	00.0	7 1.2	01.0	73.0	70.7
EXTENT TO WHICH SCHOOL IS USEF	UL	400.0	05.7	00.0	07.5	04.0	04.0	07.0
(1) I like to learn new things (2) I find my work interesting		100.0	85.7	93.8	87.5	84.3	91.2	87.8
(3) I like all my subjects		25.0 22.2	42.9 57.1	33.3 37.5	48.8 42.7	42.9 35.6	56.3 48.0	49.7 41.8
(4) I am genuinely interested in my work	•	44.4	57.1 57.1	50.0	55.9	48.4	62.4	55.5
(5) I learn the things I need to know	•	62.5	85.7	73.3	75.3	68.5	75.0	71.9
· ·	own time to discuss what we learned in class	11.1	0.0	6.3	17.1	13.2	19.1	16.2
EXTENT TO WHICH STUDENT IDENTII	FIES WITH THE SCHOOL							
(1) I learn to get along with other people		66.7	85.7	75.0	88.4	84.5	89.9	87.2
(2) I can get along with most of the stud	ents even though they may not be my friends	100.0	100.0	100.0	89.2	87.4	94.1	90.7
(3) I have lots of friends		75.0	100.0	86.7	91.0	87.9	92.3	90.1
(4) having different kinds of students in	my class helps me get along with everyone	87.5	85.7	86.7	79.1	71.8	82.7	77.3
(5) you have to get along even with stud	dents you don't like	44.4	71.4	56.3	53.5	48.8	57.4	53.3
(6) I sometimes wish I were different that	an I am	44.4	0.0	25.0	33.8	33.9	39.5	36.8
STUDENT' PERCEPTION OF THEIR ON	WN STATUS WITHIN THE SCHOOL							
(1) I know that people think a lot of me		62.5	85.7	73.3	64.5	63.2	69.0	66.1
(2) people come to me for help		0.0	42.9	18.8	51.6	42.3	65.2	54.0
(3) I feel important		37.5	71.4	53.3	61.8	60.1	63.4	61.8
(4) people credit me for what I can do		37.5	85.7	60.0	68.3	65.3	73.3	69.3
(5) teachers ask me to help out		22.2	71.4	43.8	50.5	44.9	52.0	48.5
(6) people think I can do a lot of things		44.4	42.9	43.8	69.6	69.2	69.4	69.3
STUDENTS' PERCEPTION OF TEACH	ERS							
(1) teachers treat me fairly in class		77.8	57.1	68.8	78.2	75.8	85.9	80.9
(2) teachers listen to what I have to say		88.9	71.4	81.3	71.9	69.9	79.6	74.8
(3) teachers are usually fair		77.8	57.1	68.8	70.6	71.1	78.5	74.9
(4) teachers give me the marks I deserv	⁄e	87.5	83.3	85.7	80.4	73.8	82.8	78.4
(5) teachers help me to do my best		88.9	66.7	80.0	74.0	69.3	78.3	73.9
(6) I like my teachers		66.7	85.7	75.0	73.5	70.9	84.3	77.7
SAFETY AND SECURITY			05.7	04.0	70.0	70.0	00.0	00.0
(1) I feel safe from personal harm		77.8	85.7	81.3	78.3	78.8	83.0	80.9
(2) I'm afraid I might be hurt	1-1	11.1	0.0	6.3	9.9	9.2	8.4	9.0
(3) Students seem to hurt each other all		0.0	14.3	6.3	30.4	25.5	24.8	25.2
(4) Students pick on each other all the ti	iiie	33.3	42.9	37.5	48.0	43.7	46.1	45.1

Schools with 5 or fewer students will not be displayed.

3/30/2004

Modification Date:

9:45:41AM

Modification Time:

Web Site: http://www.education.gov.nf.ca/sch_rep/2000/index.htm



(All values are percent agreeing with statements.)

District 9 - Avalon West

Number of Students

0 1 1 1 000	5 11 4 4 6 8 8 11				Number of Students			
School #: 286	Fatima Academy, St. Bride's		[N=19]		[N=800]	1]	N=6,028]	
SCHOOL IS A PLACE WHERE			SCHOOL			Р	ROVINCE	
STUDENT SATISFACTION		Males	Females	Total	DISTRICT	Males	<u>Females</u>	Total
(1) I like to be		45.5	25.0	36.8	55.1	49.1	64.0	56.6
(2) I get enjoyment		54.5	37.5	47.4	47.9	44.8	54.6	49.8
(3) I feel great		36.4	12.5	26.3	46.1	42.6	53.5	48.3
(4) I really like to go		0.0	12.5	5.3	37.7	33.3	43.4	38.5
(5) learning is a lot of fun		36.4	28.6	33.3	45.0	41.2	50.9	46.1
(6) I feel happy		63.6	57.1	61.1	70.2	64.7	76.0	70.4
(7) I feel proud to be a student		63.6	75.0	68.4	64.7	57.3	74.5	66.1
STUDENT DISSATISFACTION		0.4	0.0	5 0	40.0	50.0	44.0	40.7
(1) I feel restless		9.1	0.0	5.3	46.0	52.6	44.9	48.7
(2) there is nothing exciting to do(3) I feel bored		72.7 63.6	50.0 62.5	63.2 63.2	50.2 58.9	52.4 65.3	41.2 55.8	46.7 60.4
(4) I feel sad		10.0	14.3	11.8	14.9	16.5	14.1	15.3
(5) I feel lonely		18.2	0.0	10.5	12.4	14.7	13.3	14.1
(6) I get upset		54.5	12.5	36.8	26.5	27.7	22.7	25.2
(7) You are bossed around too mu	ıch	9.1	12.5	10.5	29.2	31.5	23.3	27.4
			.2.0		20.2	0.10	20.0	
OPPORTUNITY TO LEARN (1) I am happy with how well I do		50.0	87.5	66.7	73.9	70.0	78.5	74.3
(2) I know the sorts of things I do v	well	81.8	75.0	78.9	73.9 87.7	70.0 85.2	76.5 89.7	74.3 87.4
(3) I know how to cope with the wo		72.7	87.5	78.9	80.4	74.3	79.3	76.9
(4) I get satisfaction from the work		45.5	87.5	63.2	67.7	60.9	74.5	67.8
· · · =	1 40	63.6		73.7	73.6			
(5) I feel good about my work(6) I can handle my school work			87.5		73.6 80.6	66.0	79.4	72.7 78.0
(7) the work I do is important to me		81.8 63.6	87.5 75.0	84.2 68.4	71.2	75.5 61.8	80.5 79.6	70.0 70.7
(1) the work I do is important to me	5	03.0	75.0	00.4	71.2	01.0	79.0	70.7
EXTENT TO WHICH SCHOOL IS U	USEFUL	04.0		24.0	.	0.4.0		
(1) I like to learn new things		81.8	87.5	84.2	87.5	84.3	91.2	87.8
(2) I find my work interesting		9.1	37.5	21.1	48.8	42.9	56.3	49.7
(3) I like all my subjects(4) I am genuinely interested in my	work	18.2	25.0	21.1 36.8	42.7	35.6	48.0	41.8
(5) I learn the things I need to know		27.3 88.9	50.0 87.5	36.6 88.2	55.9 75.3	48.4 68.5	62.4 75.0	55.5 71.9
· ·	n our own time to discuss what we learned in class	0.0	25.0	10.5	17.1	13.2	19.1	16.2
		0.0	20.0	10.0		10.2	10.1	10.2
(1) Llearn to get along with other p		70.0	400.0	00.0	00.4	04.5	00.0	07.0
(1) I learn to get along with most of the	•	70.0	100.0	83.3	88.4	84.5	89.9	87.2
(3) I have lots of friends	e students even though they may not be my friends	90.9	87.5	89.5	89.2	87.4	94.1	90.7
* *	nts in my class helps me get along with everyone	100.0 60.0	100.0 87.5	100.0 72.2	91.0 79.1	87.9 71.8	92.3 82.7	90.1 77.3
(5) you have to get along even with		27.3	75.0	47.4	53.5	48.8	57.4	53.3
(6) I sometimes wish I were differe		18.2	50.0	31.6	33.8	33.9	39.5	36.8
		10.2	30.0	31.0	33.0	33.3	39.3	30.0
	IR OWN STATUS WITHIN THE SCHOOL	20.0	F0 0	FF 0	04.5	00.0	00.0	00.4
(1) I know that people think a lot of	i me	60.0	50.0	55.6	64.5	63.2	69.0	66.1
(2) people come to me for help		27.3	50.0	36.8	51.6	42.3	65.2	54.0
(3) I feel important	do	72.7	37.5	57.9	61.8	60.1	63.4	61.8
(4) people credit me for what I can(5) teachers ask me to help out	1 00	90.9	87.5	89.5 68.4	68.3 50.5	65.3	73.3	69.3
(6) people think I can do a lot of thi	ings	45.5 72.7	100.0 75.0	73.7	69.6	44.9 69.2	52.0 69.4	48.5 69.3
STUDENTS' PERCEPTION OF TE	ACHERS							
(1) teachers treat me fairly in class		90.9	75.0	84.2	78.2	75.8	85.9	80.9
(2) teachers listen to what I have to		81.8	62.5	73.7	71.9	69.9	79.6	74.8
(3) teachers are usually fair	,	60.0	62.5	61.1	70.6	71.1	78.5	74.9
(4) teachers give me the marks I d	leserve	81.8	85.7	83.3	80.4	73.8	82.8	78.4
(5) teachers help me to do my bes		81.8	87.5	84.2	74.0	69.3	78.3	73.9
(6) I like my teachers		63.6	75.0	68.4	73.5	70.9	84.3	77.7
SAFETY AND SECURITY								
(1) I feel safe from personal harm		90.0	62.5	77.8	78.3	78.8	83.0	80.9
(2) I'm afraid I might be hurt		0.0	0.0	0.0	9.9	9.2	8.4	9.0
(3) Students seem to hurt each oth		9.1	12.5	10.5	30.4	25.5	24.8	25.2
(4) Students pick on each other all	the time	36.4	25.0	31.6	48.0	43.7	46.1	45.1

Schools with 5 or fewer students will not be displayed.

3/30/2004

Modification Date:

9:45:41AM

Modification Time:

Web Site: http://www.education.gov.nf.ca/sch_rep/2000/index.htm



(All values are percent agreeing with statements.)

District 9 - Avalon West

Number of Students

O a h a a h // 274	Habe Triaite BH. Hapatha Contract				Number of Students			
School #: 271	Holy Trinity RH, Heart's Content		[N=34]		[N=800]	1]	N=6,028]	
SCHOOL IS A PLACE WHERE			SCHOOL			P	ROVINCE	
STUDENT SATISFACTION		Males	<u>Females</u>	<u>Total</u>	DISTRICT	<u>Males</u>	<u>Females</u>	<u>Total</u>
(1) I like to be		57.1	70.0	64.7	55.1	49.1	64.0	56.6
(2) I get enjoyment		46.2	68.4	59.4	47.9	44.8	54.6	49.8
(3) I feel great		50.0	68.4	60.6	46.1	42.6	53.5	48.3
(4) I really like to go		28.6	50.0	41.2	37.7	33.3	43.4	38.5
(5) learning is a lot of fun		57.1	75.0	67.6	45.0	41.2	50.9	46.1
(6) I feel happy		76.9	83.3	80.6	70.2	64.7	76.0	70.4
(7) I feel proud to be a student		61.5	84.2	75.0	64.7	57.3	74.5	66.1
STUDENT DISSATISFACTION		F2 0	25.0	26.4	46.0	E0.6	44.0	40.7
(1) I feel restless(2) there is nothing exciting to do		53.8 64.3	25.0 35.0	36.4 47.1	46.0 50.2	52.6 52.4	44.9 41.2	48.7 46.7
(3) I feel bored		61.5	40.0	48.5	58.9	65.3	55.8	60.4
(4) I feel sad		21.4	5.0	11.8	14.9	16.5	14.1	15.3
(5) I feel lonely		14.3	10.0	11.8	12.4	14.7	13.3	14.1
(6) I get upset		14.3	5.6	9.4	26.5	27.7	22.7	25.2
(7) You are bossed around too mu	ich	46.2	35.0	39.4	29.2	31.5	23.3	27.4
OPPORTUNITY TO LEARN								
(1) I am happy with how well I do		64.3	90.0	79.4	73.9	70.0	78.5	74.3
(2) I know the sorts of things I do v	vell	85.7	100.0	94.1	87.7	85.2	89.7	87.4
(3) I know how to cope with the wo	ork	71.4	85.0	79.4	80.4	74.3	79.3	76.9
(4) I get satisfaction from the work	I do	64.3	84.2	75.8	67.7	60.9	74.5	67.8
(5) I feel good about my work		69.2	90.0	81.8	73.6	66.0	79.4	72.7
(6) I can handle my school work		78.6	100.0	91.2	80.6	75.5	80.5	78.0
(7) the work I do is important to me	e	64.3	94.7	81.8	71.2	61.8	79.6	70.7
EXTENT TO WHICH SCHOOL IS	USEFUL							
(1) I like to learn new things		71.4	95.0	85.3	87.5	84.3	91.2	87.8
(2) I find my work interesting		53.8	73.7	65.6	48.8	42.9	56.3	49.7
(3) I like all my subjects		21.4	50.0	38.2	42.7	35.6	48.0	41.8
(4) I am genuinely interested in my		42.9	72.2	59.4	55.9	48.4	62.4	55.5
(5) I learn the things I need to know	w n our own time to discuss what we learned in class	78.6 8.3	95.0 20.0	88.2	75.3 17.1	68.5	75.0	71.9 16.2
(o) my menus and i get together o	if our own time to discuss what we learned in class	0.3	20.0	15.6	17.1	13.2	19.1	10.2
EXTENT TO WHICH STUDENT ID (1) I learn to get along with other p		100.0	95.0	97.0	88.4	84.5	89.9	87.2
	e students even though they may not be my friends	85.7	100.0	94.1	89.2	87.4	94.1	90.7
(3) I have lots of friends	o students even though they may not be my mends	100.0	90.0	93.9	91.0	87. 4 87.9	92.3	90.1
. ,	nts in my class helps me get along with everyone	78.6	90.0	85.3	79.1	71.8	82.7	77.3
(5) you have to get along even with		69.2	65.0	66.7	53.5	48.8	57.4	53.3
(6) I sometimes wish I were differen	· ·	21.4	30.0	26.5	33.8	33.9	39.5	36.8
STUDENT' PERCEPTION OF THE	IR OWN STATUS WITHIN THE SCHOOL							
(1) I know that people think a lot of		69.2	75.0	72.7	64.5	63.2	69.0	66.1
(2) people come to me for help		53.8	75.0	66.7	51.6	42.3	65.2	54.0
(3) I feel important		84.6	80.0	81.8	61.8	60.1	63.4	61.8
(4) people credit me for what I can	do	78.6	80.0	79.4	68.3	65.3	73.3	69.3
(5) teachers ask me to help out		71.4	94.7	84.8	50.5	44.9	52.0	48.5
(6) people think I can do a lot of th	ings	84.6	90.0	87.9	69.6	69.2	69.4	69.3
STUDENTS' PERCEPTION OF TE								
(1) teachers treat me fairly in class		64.3	90.0	79.4	78.2	75.8	85.9	80.9
(2) teachers listen to what I have to	o say	64.3	85.0	76.5	71.9	69.9	79.6	74.8
(3) teachers are usually fair	la a a mila	57.1	85.0	73.5	70.6	71.1	78.5	74.9
(4) teachers give me the marks I d		100.0	95.0	97.1	80.4	73.8	82.8	78.4
(5) teachers help me to do my bes(6) I like my teachers	A.	71.4 53.8	95.0 89.5	85.3 75.0	74.0 73.5	69.3 70.9	78.3 84.3	73.9 77.7
•								
SAFETY AND SECURITY (1) I feel safe from personal harm		85.7	85.0	85.3	78.3	78.8	83.0	80.9
(2) I'm afraid I might be hurt		7.7	15.0	12.1	9.9	9.2	8.4	9.0
(3) Students seem to hurt each oth	ner a lot	15.4	25.0	21.2	30.4	25.5	24.8	25.2
(4) Students pick on each other all		15.4	45.0	33.3	48.0	43.7	46.1	45.1

Schools with 5 or fewer students will not be displayed.

3/30/2004

Modification Date:

Modification Time:

9:45:41AM Web Site: http://www.education.gov.nf.ca/sch_rep/2000/index.htm



(All values are percent agreeing with statements.)

District 9 - Avalon West

Number of Students

0-11 //- 000	Lavel High Oak and Diagontia				Number of Students			
School #: 280	Laval High School, Placentia		[N=76]		[N=800]	1]	N=6,028]	
SCHOOL IS A PLACE WHERE			SCHOOL			Р	ROVINCE	
STUDENT SATISFACTION		Males	Females	<u>Total</u>	DISTRICT	Males	Females	Total
(1) I like to be		48.1	60.4	55.3	55.1	49.1	64.0	56.6
(2) I get enjoyment		57.7	66.0	63.5	47.9	44.8	54.6	49.8
(3) I feel great		25.9	68.8	52.6	46.1	42.6	53.5	48.3
(4) I really like to go		33.3	44.7	40.0	37.7	33.3	43.4	38.5
(5) learning is a lot of fun		24.0	61.7	47.9	45.0	41.2	50.9	46.1
(6) I feel happy		50.0	81.3	70.7	70.2	64.7	76.0	70.4
(7) I feel proud to be a student		55.6	78.3	68.9	64.7	57.3	74.5	66.1
STUDENT DISSATISFACTION								
(1) I feel restless		29.6	28.9	30.1	46.0	52.6	44.9	48.7
(2) there is nothing exciting to do		51.9	29.2	38.2	50.2	52.4	41.2	46.7
(3) I feel bored		61.5	46.8	52.7	58.9	65.3	55.8	60.4
(4) I feel sad		3.8	18.8	13.3	14.9	16.5	14.1	15.3
(5) I feel lonely		7.4	6.5	6.8	12.4	14.7	13.3	14.1
(6) I get upset		24.0	23.4	23.3	26.5	27.7	22.7	25.2
(7) You are bossed around too much		37.0	20.8	26.3	29.2	31.5	23.3	27.4
OPPORTUNITY TO LEARN (1) I am happy with how well I do		74.1	82.2	79.5	73.9	70.0	78.5	74.3
(2) I know the sorts of things I do well		88.5	93.8	92.0	87.7	85.2	89.7	87.4
(3) I know how to cope with the work		80.8	89.6	86.7	80.4	74.3	79.3	76.9
(4) I get satisfaction from the work I do		63.0	85.4	76.3	67.7	60.9	74.5	67.8
(5) I feel good about my work		66.7	81.3	75.0	73.6	66.0	79.4	72.7
(6) I can handle my school work		80.8	87.2	85.1	80.6	75.5	80.5	78.0
(7) the work I do is important to me		63.0	83.3	75.0	71.2	61.8	79.6	70.7
EXTENT TO WHICH SCHOOL IS USER	FUL							
(1) I like to learn new things		92.6	93.8	93.4	87.5	84.3	91.2	87.8
(2) I find my work interesting		46.2	68.1	59.5	48.8	42.9	56.3	49.7
(3) I like all my subjects		30.8	52.1	44.0	42.7	35.6	48.0	41.8
(4) I am genuinely interested in my wor	·k	48.1	79.2	68.4	55.9	48.4	62.4	55.5
(5) I learn the things I need to know		76.9	80.9	79.7	75.3	68.5	75.0	71.9
(6) my friends and I get together on our	r own time to discuss what we learned in class	18.5	22.9	21.1	17.1	13.2	19.1	16.2
EXTENT TO WHICH STUDENT IDENT (1) I learn to get along with other peopl		88.5	89.6	89.3	88.4	84.5	89.9	87.2
	dents even though they may not be my friends	84.6	93.6	90.5	89.2	87.4	94.1	90.7
(3) I have lots of friends	dente even though they may not be my mends	92.0	93.8	93.2	91.0	87.9	92.3	90.1
. ,	my class helps me get along with everyone	85.2	78.7	80.0	79.1	71.8	92.3 82.7	77.3
(5) you have to get along even with stu		48.1	52.1	50.0	53.5	48.8	57.4	53.3
(6) I sometimes wish I were different th	,	18.5	32.6	28.4	33.8	33.9	39.5	36.8
		.0.0	02.0	20	30.0	00.0	00.0	00.0
STUDENT' PERCEPTION OF THEIR O (1) I know that people think a lot of me	WN STATUS WITHIN THE SCHOOL	70.4	73.8	72.9	64.5	63.2	69.0	66.1
(2) people come to me for help		37.0	73.6 72.3	58.7	51.6	42.3	65.2	54.0
(3) I feel important		65.4	62.5	64.0	61.8	60.1	63.4	61.8
(4) people credit me for what I can do		74.1	74.5	74.7	68.3	65.3	73.3	69.3
(5) teachers ask me to help out		51.9	64.6	59.2	50.5	44.9	52.0	48.5
(6) people think I can do a lot of things		70.4	78.3	75.7	69.6	69.2	69.4	69.3
STUDENTS' PERCEPTION OF TEACH	IERS							
(1) teachers treat me fairly in class		63.0	93.8	82.9	78.2	75.8	85.9	80.9
(2) teachers listen to what I have to say	/	81.5	93.6	89.3	71.9	69.9	79.6	74.8
(3) teachers are usually fair		69.2	89.6	82.7	70.6	71.1	78.5	74.9
(4) teachers give me the marks I deser	ve	80.8	95.7	90.4	80.4	73.8	82.8	78.4
(5) teachers help me to do my best		77.8	83.3	81.6	74.0	69.3	78.3	73.9
(6) I like my teachers		66.7	83.0	77.3	73.5	70.9	84.3	77.7
SAFETY AND SECURITY		C4 F	00.0	74.0	70.0	70.0	92.0	00.0
(1) I feel safe from personal harm		61.5	83.0	74.3	78.3	78.8	83.0	80.9
(2) I'm afraid I might be hurt	lot	15.4	12.8	13.5	9.9	9.2	8.4	9.0
(3) Students seem to hurt each other a		37.0	27.1	30.3	30.4	25.5	24.8	25.2
(4) Students pick on each other all the	ume	44.4	43.8	43.4	48.0	43.7	46.1	45.1

Schools with 5 or fewer students will not be displayed.

3/30/2004

Modification Date:

9:45:41AM

Modification Time:

Web Site: http://www.education.gov.nf.ca/sch_rep/2000/index.htm



(All values are percent agreeing with statements.)

District 9 - Avalon West

Number of Students

		Number of Students							
School #: 439	North Shore Collegiate, Northern Bay		[N=30]		[N=800]	1]	N=6,028]		
SCHOOL IS A PLACE WHERE			SCHOOL			P	ROVINCE		
STUDENT SATISFACTION		Males	Females	<u>Total</u>	DISTRICT	<u>Males</u>	Females	Total	
(1) I like to be		47.4	63.6	53.3	55.1	49.1	64.0	56.6	
(2) I get enjoyment		41.2	36.4	39.3	47.9	44.8	54.6	49.8	
(3) I feel great		42.1	18.2	33.3	46.1	42.6	53.5	48.3	
(4) I really like to go		44.4	27.3	37.9	37.7	33.3	43.4	38.5	
(5) learning is a lot of fun		50.0	54.5	51.7	45.0	41.2	50.9	46.1	
(6) I feel happy		47.4	63.6	53.3	70.2	64.7	76.0	70.4	
(7) I feel proud to be a student		64.7	60.0	63.0	64.7	57.3	74.5	66.1	
STUDENT DISSATISFACTION									
(1) I feel restless		78.9	54.5	70.0	46.0	52.6	44.9	48.7	
(2) there is nothing exciting to do)	38.9	27.3	34.5	50.2	52.4	41.2	46.7	
(3) I feel bored		64.7	50.0	59.3	58.9	65.3	55.8	60.4	
(4) I feel sad		33.3	9.1	24.1	14.9	16.5	14.1	15.3	
(5) I feel lonely		22.2	27.3	24.1	12.4	14.7	13.3	14.1	
(6) I get upset		47.4	45.5	46.7	26.5	27.7	22.7	25.2	
(7) You are bossed around too n	nuch	33.3	45.5	37.9	29.2	31.5	23.3	27.4	
OPPORTUNITY TO LEARN		70.5	-0 -	75.0	 0.0	70.0	70.5	740	
(1) I am happy with how well I do		76.5	72.7	75.0	73.9	70.0	78.5	74.3	
(2) I know the sorts of things I do		100.0	90.9	96.7	87.7	85.2	89.7	87.4	
(3) I know how to cope with the v		89.5	72.7	83.3	80.4	74.3	79.3	76.9	
(4) I get satisfaction from the wo	rk I do	63.2	54.5	60.0	67.7	60.9	74.5	67.8	
(5) I feel good about my work		72.2	81.8	75.9	73.6	66.0	79.4	72.7	
(6) I can handle my school work		77.8	81.8	79.3	80.6	75.5	80.5	78.0	
(7) the work I do is important to r	me	64.7	63.6	64.3	71.2	61.8	79.6	70.7	
EXTENT TO WHICH SCHOOL IS	SUSEFUL	00.5	70.7	00.0	07.5	04.0	04.0	07.0	
(1) I like to learn new things		89.5	72.7	83.3	87.5	84.3	91.2	87.8	
(2) I find my work interesting		38.9	54.5	44.8	48.8	42.9	56.3	49.7	
(3) I like all my subjects	mu work	61.1	27.3	48.3	42.7	35.6	48.0	41.8	
(4) I am genuinely interested in r	· ·	52.6	36.4	46.7	55.9	48.4	62.4	55.5	
(5) I learn the things I need to kn		83.3	81.8	82.8	75.3	68.5	75.0	71.9	
(6) my mends and i get together	on our own time to discuss what we learned in class	22.2	18.2	20.7	17.1	13.2	19.1	16.2	
EXTENT TO WHICH STUDENT I (1) I learn to get along with other	IDENTIFIES WITH THE SCHOOL	100.0	90.9	96.6	88.4	84.5	89.9	87.2	
	he students even though they may not be my friends	78.9	90.9	83.3	89.2	87.4	94.1	90.7	
(3) I have lots of friends	ine enducine even ineagn iney may not be my mende	84.2	81.8	83.3	91.0	87.9	92.3	90.1	
* *	ents in my class helps me get along with everyone	64.7	54.5	60.7	79.1	71.8	82.7	77.3	
(5) you have to get along even w		55.6	63.6	58.6	53.5	48.8	57.4	53.3	
(6) I sometimes wish I were diffe		33.3	72.7	48.3	33.8	33.9	39.5	36.8	
STUDENT' PERCEPTION OF TH	HEIR OWN STATUS WITHIN THE SCHOOL								
(1) I know that people think a lot		52.6	44.4	50.0	64.5	63.2	69.0	66.1	
(2) people come to me for help		36.8	63.6	46.7	51.6	42.3	65.2	54.0	
(3) I feel important		52.6	45.5	50.0	61.8	60.1	63.4	61.8	
(4) people credit me for what I ca	an do	63.2	72.7	66.7	68.3	65.3	73.3	69.3	
(5) teachers ask me to help out	an do	57.9	36.4	50.0	50.5	44.9	52.0	48.5	
(6) people think I can do a lot of	things	61.1	54.5	58.6	69.6	69.2	69.4	69.3	
STUDENTS' PERCEPTION OF 1	TEACHERS								
(1) teachers treat me fairly in cla		88.9	54.5	75.9	78.2	75.8	85.9	80.9	
(2) teachers listen to what I have		68.4	54.5	63.3	71.9	69.9	79.6	74.8	
(3) teachers are usually fair		83.3	72.7	79.3	70.6	71.1	78.5	74.9	
(4) teachers give me the marks I	I deserve	78.9	70.0	75.9	80.4	73.8	82.8	78.4	
(5) teachers help me to do my be		82.4	63.6	75.0	74.0	69.3	78.3	73.9	
(6) I like my teachers		70.6	54.5	64.3	73.5	70.9	84.3	77.7	
SAFETY AND SECURITY									
(1) I feel safe from personal harn	n	88.2	50.0	74.1	78.3	78.8	83.0	80.9	
(2) I'm afraid I might be hurt		11.8	40.0	22.2	9.9	9.2	8.4	9.0	
(3) Students seem to hurt each of		55.6	27.3	44.8	30.4	25.5	24.8	25.2	
(4) Students pick on each other a	all the time	55.6	45.5	51.7	48.0	43.7	46.1	45.1	

Schools with 5 or fewer students will not be displayed.

3/30/2004

Modification Date:

9:45:41AM

Modification Time:

Web Site: http://www.education.gov.nf.ca/sch_rep/2000/index.htm



(All values are percent agreeing with statements.)

District 9 - Avalon West

Number of Students

Oak a al #4 047	Decree III Old Assertate				Number of Students			
School #: 247	Roncalli CH, Avondale		[N=89]		[N=800]	1]	N=6,028]	
SCHOOL IS A PLACE WHERE			SCHOOL			Р	ROVINCE	
STUDENT SATISFACTION		Males	<u>Females</u>	<u>Total</u>	DISTRICT	<u>Males</u>	<u>Females</u>	<u>Total</u>
(1) I like to be		53.3	63.6	58.4	55.1	49.1	64.0	56.6
(2) I get enjoyment		37.8	45.5	41.6	47.9	44.8	54.6	49.8
(3) I feel great		47.7	40.9	44.3	46.1	42.6	53.5	48.3
(4) I really like to go		38.6	31.0	34.9	37.7	33.3	43.4	38.5
(5) learning is a lot of fun		46.7	34.1	40.4	45.0	41.2	50.9	46.1
(6) I feel happy		82.2	72.1	77.3	70.2	64.7	76.0	70.4
(7) I feel proud to be a student		60.0	63.6	61.8	64.7	57.3	74.5	66.1
STUDENT DISSATISFACTION (1) I feel restless		49.0	44.0	4F F	46.0	F2 6	44.0	40.7
(2) there is nothing exciting to do		48.9 54.5	41.9 45.5	45.5 50.0	46.0 50.2	52.6 52.4	44.9 41.2	48.7 46.7
(3) I feel bored		53.3	59.1	56.2	58.9	65.3	55.8	60.4
(4) I feel sad		20.0	11.4	15.7	14.9	16.5	14.1	15.3
(5) I feel lonely		9.3	6.8	8.0	12.4	14.7	13.3	14.1
(6) I get upset		26.7	18.2	22.5	26.5	27.7	22.7	25.2
(7) You are bossed around too mu	uch	34.1	20.5	27.3	29.2	31.5	23.3	27.4
OPPORTUNITY TO LEARN								
(1) I am happy with how well I do		62.2	72.1	67.0	73.9	70.0	78.5	74.3
(2) I know the sorts of things I do		84.4	76.7	80.7	87.7	85.2	89.7	87.4
(3) I know how to cope with the wo		84.1	88.6	86.4	80.4	74.3	79.3	76.9
(4) I get satisfaction from the work	(I do	62.2	62.8	62.5	67.7	60.9	74.5	67.8
(5) I feel good about my work		64.4	75.0	69.7	73.6	66.0	79.4	72.7
(6) I can handle my school work		75.6	83.7	79.5	80.6	75.5	80.5	78.0
(7) the work I do is important to m	e	54.5	61.4	58.0	71.2	61.8	79.6	70.7
EXTENT TO WHICH SCHOOL IS (1) I like to learn new things	USEFUL	88.4	93.2	90.8	87.5	84.3	91.2	87.8
(2) I find my work interesting		48.9	52.3	50.6	48.8	42.9	56.3	49.7
(3) I like all my subjects		48.9	50.0	49.4	46.6 42.7	35.6	48.0	49.7
(4) I am genuinely interested in m	v work	44.2	54.5	49.4	55.9	48.4	62.4	55.5
(5) I learn the things I need to kno		73.3	67.4	70.5	75.3	68.5	75.0	71.9
- · ·	on our own time to discuss what we learned in class	14.0	15.9	14.9	17.1	13.2	19.1	16.2
EXTENT TO WHICH STUDENT ID	DENTIFIES WITH THE SCHOOL							
(1) I learn to get along with other p		91.1	86.4	88.8	88.4	84.5	89.9	87.2
. ,	e students even though they may not be my friends	84.4	90.9	87.6	89.2	87.4	94.1	90.7
(3) I have lots of friends		93.3	93.2	93.3	91.0	87.9	92.3	90.1
	nts in my class helps me get along with everyone	66.7	76.7	71.6	79.1	71.8	82.7	77.3
(5) you have to get along even wit		40.9	39.5	40.2	53.5	48.8	57.4	53.3
(6) I sometimes wish I were different	ent than I am	31.1	38.6	34.8	33.8	33.9	39.5	36.8
STUDENT' PERCEPTION OF THE (1) I know that people think a lot o	EIR OWN STATUS WITHIN THE SCHOOL	69.0	57 O	63.9	64.5	63.2	69.0	66.1
(2) people come to me for help	11110	68.9 20.0	57.9 63.6	63.9 41.6	64.5 51.6	63.2 42.3	65.2	54.0
(3) I feel important		61.4	55.0	58.3	61.8	60.1	63.4	61.8
(4) people credit me for what I car	n do	56.8	55.8	56.3	68.3	65.3	73.3	69.3
(5) teachers ask me to help out		38.6	37.2	37.9	50.5	44.9	52.0	48.5
(6) people think I can do a lot of the	nings	62.2	69.8	65.9	69.6	69.2	69.4	69.3
STUDENTS' PERCEPTION OF TE	EACHERS							
(1) teachers treat me fairly in class		65.9	86.4	76.1	78.2	75.8	85.9	80.9
(2) teachers listen to what I have t	o say	57.8	79.5	68.5	71.9	69.9	79.6	74.8
(3) teachers are usually fair		53.3	63.6	58.4	70.6	71.1	78.5	74.9
(4) teachers give me the marks I o		72.7	81.8	77.3	80.4	73.8	82.8	78.4
(5) teachers help me to do my bes	St .	68.2	72.1	70.1	74.0	69.3	78.3	73.9
(6) I like my teachers		74.4	70.5	72.4	73.5	70.9	84.3	77.7
SAFETY AND SECURITY (1) I feel safe from personal harm		65.9	86.4	76.5	78.3	78.8	83.0	80.9
(2) I'm afraid I might be hurt		22.2	2.3	76.5 12.4	76.3 9.9	76.6 9.2	8.4	9.0
(3) Students seem to hurt each ot	her a lot	40.0	40.9	40.4	30.4	25.5	24.8	25.2
(4) Students pick on each other al		63.6	56.8	60.2	48.0	43.7	46.1	45.1
		23.0		- *-=				

Schools with 5 or fewer students will not be displayed.

Web Site: http://www.education.gov.nf.ca/sch_rep/2000/index.htm

118

Modification Time: 3/30/2

3/30/2004

Modification Date:



Grade Twelve, 2000-01

(All values are percent agreeing with statements.)

District 9 - Avalon West

Number of Students

School #: 274	St. Catherine's Academy, Mount Carmel				Number of Students			
Concorn. Er i	Caracinio d'Addenny, Modrit Garmer		[N=21]		[N=800]	[N=6,028]	
SCHOOL IS A PLACE WHERE								
		Malaa	SCHOOL		DICTRICT		PROVINCE	Tatal
STUDENT SATISFACTION (1) I like to be		<u>Maies</u> 28.6	Females 92.3	<u>Total</u> 70.0	<u>DISTRICT</u> 55.1	<u>Males</u> 49.1	<u>Females</u> 64.0	<u>Total</u> 56.6
(2) I get enjoyment		42.9	50.0	47.6	47.9	44.8	54.6	49.8
(3) I feel great		57.1	42.9	47.6	46.1	42.6	53.5	48.3
(4) I really like to go		42.9	21.4	28.6	37.7	33.3	43.4	38.5
(5) learning is a lot of fun		42.9	38.5	40.0	45.0	41.2	50.9	46.1
(6) I feel happy		85.7	92.3	90.0	70.2	64.7	76.0	70.4
(7) I feel proud to be a student		57.1	57.1	57.1	64.7	57.3	74.5	66.1
STUDENT DISSATISFACTION								
(1) I feel restless		57.1	50.0	52.6	46.0	52.6	44.9	48.7
(2) I feel bared		28.6	69.2	55.0	50.2	52.4	41.2	46.7
(3) I feel bored (4) I feel sad		57.1 0.0	57.1 7.1	57.1 5.0	58.9 14.9	65.3 16.5	55.8 14.1	60.4 15.3
(5) I feel lonely		0.0	0.0	0.0	12.4	14.7	13.3	14.1
(6) I get upset		57.1	21.4	33.3	26.5	27.7	22.7	25.2
(7) You are bossed around too much		28.6	21.4	23.8	29.2	31.5	23.3	27.4
OPPORTUNITY TO LEARN								
(1) I am happy with how well I do		85.7	64.3	71.4	73.9	70.0	78.5	74.3
(2) I know the sorts of things I do well		71.4	100.0	90.5	87.7	85.2	89.7	87.4
(3) I know how to cope with the work		71.4	85.7	81.0	80.4	74.3	79.3	76.9
(4) I get satisfaction from the work I do)	71.4	78.6	76.2	67.7	60.9	74.5	67.8
(5) I feel good about my work		85.7	78.6	81.0	73.6	66.0	79.4	72.7
(6) I can handle my school work		57.1	92.9	81.0	80.6	75.5	80.5	78.0
(7) the work I do is important to me		85.7	92.9	90.5	71.2	61.8	79.6	70.7
EXTENT TO WHICH SCHOOL IS USE	FUL							
(1) I like to learn new things		100.0	92.9	95.2	87.5	84.3	91.2	87.8
(2) I find my work interesting		42.9	50.0	47.6	48.8	42.9	56.3	49.7
(3) I like all my subjects		33.3	25.0	27.8	42.7	35.6	48.0	41.8
(4) I am genuinely interested in my wo	ork .	71.4	57.1	61.9	55.9	48.4	62.4	55.5
(5) I learn the things I need to know(6) my friends and I get together on out	ur own time to discuss what we learned in class	100.0 14.3	83.3 0.0	89.5 4.8	75.3 17.1	68.5 13.2	75.0 19.1	71.9 16.2
			0.0			.0.2		
(1) I learn to get along with other peop		100.0	100.0	100.0	88.4	84.5	89.9	87.2
	idents even though they may not be my friends	100.0	85.7	90.5	89.2	87.4	94.1	90.7
(3) I have lots of friends	,,	100.0	92.9	95.2	91.0	87.9	92.3	90.1
(4) having different kinds of students in	n my class helps me get along with everyone	85.7	92.9	90.5	79.1	71.8	82.7	77.3
(5) you have to get along even with stu	udents you don't like	71.4	46.2	55.0	53.5	48.8	57.4	53.3
(6) I sometimes wish I were different the	han I am	28.6	21.4	23.8	33.8	33.9	39.5	36.8
STUDENT' PERCEPTION OF THEIR O	OWN STATUS WITHIN THE SCHOOL							
(1) I know that people think a lot of me		80.0	69.2	72.2	64.5	63.2	69.0	66.1
(2) people come to me for help		60.0	50.0	52.6	51.6	42.3	65.2	54.0
(3) I feel important		66.7	50.0	55.0	61.8	60.1	63.4	61.8
(4) people credit me for what I can do		71.4	76.9	75.0	68.3	65.3	73.3	69.3
(5) teachers ask me to help out(6) people think I can do a lot of things		71.4 85.7	71.4 53.8	71.4 65.0	50.5 69.6	44.9 69.2	52.0 69.4	48.5 69.3
.,,		33	00.0	00.0	00.0	00.2	00	00.0
STUDENTS' PERCEPTION OF TEACH	HERS	0F 7	05 7	95 7	70 0	75.0	0E 0	90.0
(1) teachers treat me fairly in class(2) teachers listen to what I have to sa	av	85.7 57.1	85.7 84.6	85.7 75.0	78.2 71.9	75.8 69.9	85.9 79.6	80.9 74.8
(3) teachers are usually fair	·y	71.4	69.2	75.0 70.0	71.9 70.6	71.1	79.6 78.5	74.6 74.9
(4) teachers give me the marks I dese	rve	100.0	71.4	80.0	80.4	73.8	82.8	78.4
(5) teachers help me to do my best		85.7	85.7	85.7	74.0	69.3	78.3	73.9
(6) I like my teachers		71.4	100.0	90.5	73.5	70.9	84.3	77.7
SAFETY AND SECURITY								
(1) I feel safe from personal harm		71.4	100.0	90.5	78.3	78.8	83.0	80.9
(2) I'm afraid I might be hurt		0.0	14.3	9.5	9.9	9.2	8.4	9.0
(3) Students seem to hurt each other a	a lot	14.3	0.0	5.0	30.4	25.5	24.8	25.2
(4) Students pick on each other all the	time	42.9	30.8	35.0	48.0	43.7	46.1	45.1

Schools with 5 or fewer students will not be displayed.

Web Site: http://www.education.gov.nf.ca/sch_rep/2000/index.htm

119

Modification Time:

3/30/2004

Modification Date:



(All values are percent agreeing with statements.)

District 9 - Avalon West

Number of Students

School is A PLACE WHERE. Part P	Oak and #4 400	Ot Januarita Orașial Barrila Vanda				Number of Students			
STUDENT SATISFACTION Malos	School #: 432	St. Joseph's Central, Bay de Verde		[N=13]		[N=800]	1]	N=6,028]	
(f) listo to be (f) log teripyment (f) listo to be (f) log teripyment (f) list of both (f) log teripyment (f	SCHOOL IS A PLACE WHERE			SCHOOL	_		Р	ROVINCE	
	STUDENT SATISFACTION		Males	<u>Females</u>	<u>Total</u>	DISTRICT	<u>Males</u>	<u>Females</u>	<u>Total</u>
			42.9	33.3		55.1	49.1		
4 House Nike to po 88.0 61.7 23.1 37.7 33.3 43.4 38.5	(2) I get enjoyment		57.1	50.0	53.8	47.9	44.8	54.6	49.8
	(3) I feel great		57.1	33.3	46.2	46.1	42.6	53.5	48.3
	(4) I really like to go		28.6	16.7	23.1	37.7	33.3	43.4	38.5
	(5) learning is a lot of fun		71.4	33.3	53.8	45.0	41.2	50.9	46.1
STUDENT DISSATISFACTION	(6) I feel happy		71.4	83.3	76.9	70.2	64.7	76.0	70.4
C Here Inselfines 28 6 50,0 38.5 40,0 52.6 44.9 48.7 (2) Here Inselfines proteining oxoling to do 57.1 33.3 33.3 53.8 58.9 65.3 65.8 60.4 (4) Heal toard 17.4 33.3 53.8 53.8 58.9 65.3 65.8 60.4 (4) Heal toard 17.4 33.3 33.3 53.8 53.8 60.4 (4) Heal toard 17.4 33.3 33.3 53.8 53.8 60.4 (4) Heal toard 17.4 33.3 33.3 35.8 12.4 14.7 13.3 14.1 (5) Heal toard 17.4 50.7 15.7 1	(7) I feel proud to be a student		85.7	83.3	84.6	64.7	57.3	74.5	66.1
Common C			20.6	F0.0	20 5	46.0	E0 6	44.0	40.7
	• •								
(a) I lead lonely (a) 29 33 38 53 11 149 66 55 141 153 141 (b) 169 tell pulsed (c) I feel lonely (c) 169 tell pulsed (c) 169 t	· ·								
	• *								
Fig. glu puper Fig. 19.5 19.5 20.5 27.7 22.7 25.2 25.2 27.5 27	• *								
Propertion Pro									
PopPortIVITY TO LEARN									
1) In happy with how well I do 71,4 50,0 61,5 73,9 70,0 75,5 74,3 74,0 73,6 74,0 73,6 74,0 73,6 74,0 74			0	00.0	.0.2	20.2	00	20.0	
2 Involve the sorts of things I do well 100.0 83.3 82.3 87.7 85.2 89.7 87.4 63.1 Rinov how to cope with the work 171.4 50.0 61.5 80.4 74.3 76.3 76.9 61.9 61.5 80.4 74.3 76.3 76.9 61.9 61.5 80.4 77.5 76.8 67.8			71.4	E0.0	C1 E	72.0	70.0	70 F	74.0
3 Iknow how to cope with the work 42,9 66,7 53,8 67,7 60,9 74,5 76,9 61,9 61,5 61,5 61,0 61,9 61,7 61,3 61,0									
(4) Igest satisfaction from the work Ido 42.9 66.7 53.8 67.7 60.9 74.5 67.8 (5) Isel goad about my work 57.1 100.0 76.9 73.6 66.0 79.4 72.7 (6) I can handle my school work 71.4 100.0 84.6 80.6 75.5 80.5 78.0 (7) the work I do is important to me 42.9 66.7 53.8 71.2 618.8 79.0 70.7 EXTENT TO WHIGH SCHOOL IS USEFUL Use and more withings 85.7 100.0 92.3 87.5 84.3 91.2 87.8 (2) I find my work interesting 20.6 50.0 38.5 46.8 42.9 55.3 49.7 (3) I like all my subjects 0.0 33.3 15.4 42.7 55.6 48.0 49.7 (4) I am genuinely interested in my work 85.7 66.7 76.9 75.3 86.5 75.0 71.9 (5) I learn the Inings I need to know 85.7 66.7 76.9 75.3 86.5 75.0 71.9 (6) I my finerds and I get together on our own time to dis	· ·								
6 Can handle my school work 71,4 10,00 84,6 80,6 75,5 80,5 78,0 70,									
Page	, ,								
EXTENT TO WHICH SCHOOL IS USEFUL	· ·								
11 like to learn new things 8.5	(7) the work 1 do is important to me		42.5	00.7	33.0	71.2	01.0	79.0	70.7
20 Indi my work interesting 28.6 50.0 38.5 48.8 42.9 56.3 49.7		L	05.7	400.0	00.0	07.5	04.0	04.0	07.0
3 1 1 2 3 1 2 3 1 3 3 1 5 4 42.7 35.6 48.0 41.8 4 1 am genuinely interested in my work 42.9 16.7 30.8 55.9 48.4 62.4 55.5 5 1 1 1 1 1 1 1 1 1	· ·								
4) I am genuinely interested in my work 42,9 16,7 30,8 55,9 48,4 62,4 55,5 5) I learn the things I need to know 82,7 66,7 76,9 75,3 68,5 75,0 75,0 6) Implication of the legister on our own time to discuss what we learned in class 0,0 16,7 7,7 17,1 13,2 19,1 16,2 EXTENT TO WHICH STUDENT IDENTIFIES WITH THE SCHOOL 11 learn to get along with other people 71,4 100,0 84,6 88,4 84,5 89,9 87,2 22 1 can get along with ost of the students even though they may not be my friends 85,7 83,3 84,6 89,2 87,4 94,1 90,7 (3) I have lots of friends 71,4 83,3 76,9 91,0 87,9 92,3 90,1 (4) having different kinds of students in my class helps me get along with everyone 85,7 100,0 92,3 79,1 71,8 82,7 77,3 (6) I sometimes wish I were different than I am 28,6 50,0 38,5 53,8 33,9 39,5 36,8 STUDENT PERCEPTION OF THEIR OWN STATUS WITHIN THE SCHOOL 10,0 10,0 76,9 50,5 44,9 52,0 48,5 69,0 69	· · · · · · · · · · · · · · · · · · ·								
Solidam the things I need to know 85.7 66.7 76.9 75.3 68.5 75.0 71.9									
Column C									
EXTENT TO WHICH STUDENT IDENTIFIES WITH THE SCHOOL (1) I learn to get along with other people (1) I learn to get along with most of the students even though they may not be my friends (2) I can get along with most of the students even though they may not be my friends (3) I have lots of friends (4) having different kinds of students in my class helps me get along with everyone (85.7) 100.0 92.3 79.1 71.8 82.7 77.3 (5) you have to get along even with students you don't like (6) I sometimes wish I were different than I am (8) I sometimes wish I were different than I am (8) I sometimes wish I were different than I am (8) I sometimes wish I were different than I am (8) I sometimes wish I were different than I am (8) I some times wish I were different than I am (8) I some times wish I were different than I am (8) I some times wish I were different than I am (8) I some times wish I were different than I am (8) I some times wish I were different than I am (8) I some times wish I were different than I am (8) I some times wish I were different than I am (8) I some times wish I were different than I am (8) I some times wish I were different than I am (8) I some times wish I were different than I am (8) I some times wish I were different than I am (9) I some times wish I were different than I am (1) I know that people think a lot of me (1) I know that people think a lot of me (1) I know that people think a lot of me (1) I know that people think a lot of me (1) I know that I can do (2) E some ten to help out (3) I sealchers ask me to help out (4) E some to help out (5) I teachers are usually fair (8) E some time time I some time in the solution of things (8) I some time I some time I some time I solution of time I solution of things (8) I some time I solution of time I solution of things (8) I solution of time I so		wn time to discuss what we learned in class							
1) I learn to get along with other people 71,4 100,0 84,6 88,4 84,5 89,9 87,2 (2) I can get along with most of the students even though they may not be my friends 85,7 83,3 84,6 89,2 87,4 94,1 90,7 (3) I have lots of friends 71,4 83,3 76,9 91,0 87,9 92,3 90,1 (4) having different kinds of students in my class helps me get along with everyone 85,7 100,0 92,3 79,1 71,8 82,7 77,3 (5) you have to get along even with students you don't like 14,3 50,0 30,8 53,5 48,8 57,4 53,3 (6) I sometimes wish I were different than I am 8,8 8,8 8,9 87,2 8,9 8,7 8,9 8,7 8,9 8,7 8,9 8,7 8,9 8,7 8,9 8,7 8,9 8,7 8,9 8,7 8,9 8,7 8,9 8,7 8,9 8,7 8,9 8,7 8,9 8,7 8,9 8,7 8,9 8,7 8,9 8,7 8,9 8,7 8,9 8,7 8,7 8,9 8,7 8,7 8,9 8,7									
C2 can get along with most of the students even though they may not be my friends 85.7 83.3 84.6 89.2 87.4 94.1 90.7 (3) I have lots of friends 77.4 83.3 76.9 91.0 87.9 92.3 90.1 (4) having different kinds of students in my class helps me get along with everyone 85.7 100.0 92.3 79.1 71.8 82.7 77.3 (5) you have to get along even with students you don't like 14.3 50.0 30.8 53.5 48.8 57.4 53.3 (6) I sometimes wish I were different than I am 28.6 50.0 38.5 33.8 33.9 39.5 36.8 STUDENT' PERCEPTION OF THEIR OWN STATUS WITHIN THE SCHOOL (2) people come to me for help 42.9 50.0 46.2 51.6 42.3 65.2 54.0 (2) people come to me for help 42.9 50.0 46.2 51.6 42.3 65.2 54.0 (3) I feel important 85.7 33.3 61.5 61.8 60.1 63.4 61.8 (4) people credit me for what I can do 100.0 66.7 84.6 68.3 65.3 73.3 69.3 (5) teachers ask me to help out 57.1 100.0 76.9 50.5 44.9 52.0 48.5 (6) people think I can do a lot of things 85.7 50.0 69.2 69.6 69.2 69.4 69.3 (6) people think I have to say 85.7 83.3 84.6 71.9 69.9 79.6 74.8 (2) teachers Istent to me fairly in class 85.7 83.3 84.6 70.6 71.1 78.5 74.9 (4) teachers give me the marks I deserve 85.7 66.7 76.9 80.4 73.8 82.8 78.4 (4) teachers give me the marks I deserve 85.7 66.7 76.9 80.4 73.8 82.8 78.4 (4) teachers give me the marks I deserve 85.7 66.7 76.9 80.4 73.8 82.8 78.4 (5) teachers help me to do my best 66.7 83.3 75.0 75.9 80.3 75.0 75.9 84.3 77.7 75.8 75.9 85.9 80.9 8		ES WITH THE SCHOOL	71 /	100.0	846	99.4	945	80.0	97.2
3 Nave lots of friends		ats even though they may not be my friends							
(4) having different kinds of students in my class helps me get along with everyone 85.7 100.0 92.3 79.1 71.8 82.7 77.3 (5) you have to get along even with students you don't like 14.3 50.0 30.8 53.5 48.8 57.4 53.3 (6) I sometimes wish I were different than I am 28.6 50.0 38.5 33.8 33.9 39.5 36.8 STUDENT' PERCEPTION OF THEIR OWN STATUS WITHIN THE SCHOOL (1) I know that people think a lot of me 42.9 33.3 38.5 64.5 63.2 69.0 66.1 (2) people come to me for help 42.9 50.0 46.2 51.6 42.3 65.2 54.0 (3) I feel important 85.7 33.3 61.5 61.8 60.1 63.4 61.8 (4) people credit me for what I can do 100.0 66.7 84.6 68.3 65.3 73.3 69.3 (6) people think I can do a lot of things 85.7 50.0 69.2 69.6 69.2 69.4 69.3 STUDENTS' PERCEPTION OF TEACHERS (1) teachers freat me fairly in class 85.7 <td< td=""><td>. ,</td><td>no even though they may not be my menus</td><td></td><td></td><td></td><td></td><td></td><td></td><td></td></td<>	. ,	no even though they may not be my menus							
(5) you have to get along even with students you don't like (6) I sometimes wish I were different than I am 28.6 50.0 38.5 53.5 48.8 57.4 53.3 (6) I sometimes wish I were different than I am 28.6 50.0 38.5 53.5 33.8 33.9 39.5 36.8 STUDENT' PERCEPTION OF THEIR OWN STATUS WITHIN THE SCHOOL (1) I know that people think a lot of me 42.9 33.3 38.5 64.5 63.2 69.0 66.1 (2) people come to me for help 42.9 50.0 46.2 51.6 42.3 65.2 54.0 (3) I feel important 85.7 33.3 61.5 61.8 60.1 63.4 61.8 (4) people credit me for what I can do 100.0 66.7 84.6 68.3 65.3 73.3 69.3 (5) teachers ask me to help out 60 people think I can do a lot of things 85.7 50.0 69.2 69.6 69.2 69.6 69.2 69.4 69.3 (2) teachers listen to what I have to say 85.7 50.0 69.2 69.6 69.2 69.4 69.3 (2) teachers listen to what I have to say 85.7 83.3 84.6 71.9 69.9 79.6 74.8 (3) teachers are usually fair 85.7 85.7 85.7 85.7 85.7 85.7 85.8 85.9 80.9 (2) teachers give me the marks I deserve 85.7 86.7 76.9 80.4 73.8 82.8 78.4 (3) teachers people the marks I deserve 85.7 85.7 76.9 80.4 73.8 82.8 78.4 (5) teachers help me to do my best 66.7 76.9 80.4 73.8 82.8 78.4 (5) teachers help me to do my best 66.7 83.3 75.0 74.0 69.3 78.3 73.9 (6) I like my teachers 85.7 77.7 76.9 80.4 73.8 82.8 78.4 (5) teachers help me to do my best 85.7 77.7 77.7 77.7 77.7 77.7 77.7 77.7	()	v class helps me get along with everyone							
STUDENT' PERCEPTION OF THEIR OWN STATUS WITHIN THE SCHOOL									
STUDENT' PERCEPTION OF THEIR OWN STATUS WITHIN THE SCHOOL (1) I know that people think a lot of me 42.9 33.3 38.5 64.5 63.2 69.0 66.1 (2) people come to me for help 42.9 50.0 46.2 51.6 42.3 65.2 54.0 (3) I feel important 85.7 33.3 61.5 61.8 60.1 63.4 61.8 (4) people credit me for what I can do 100.0 66.7 84.6 68.3 65.3 73.3 69.3 (5) teachers ask me to help out 57.1 100.0 76.9 50.5 44.9 52.0 48.5 (6) people think I can do a lot of things 85.7 50.0 69.2 69.6 69.6 69.4 69.3	. , ,	•							
(1) I know that people think a lot of me (2) people come to me for help (2) people come to me for help (3) I feel important (4) people come to me for help (5) teachers ask me to help out (6) people think I can do (7) teachers ask me to help out (8) teachers ask me to help out (9) teachers ask me to help out (1) teachers treat me fairly in class (1) teachers treat me fairly in class (2) teachers listen to what I have to say (2) teachers listen to what I have to say (3) teachers are usually fair (4) teachers give me the marks I deserve (5) teachers help me to do my best (6) teachers help me to do my best (6) I like my teachers (7) I feel safe from personal harm (8) Students seem to hurt each other a lot (7) I feel safe from personal harm (8) Students seem to hurt each other a lot									
(2) people come to me for help 42.9 50.0 46.2 51.6 42.3 65.2 54.0 (3) I feel important 85.7 33.3 61.5 61.8 60.1 63.4 61.8 (4) people credit me for what I can do 100.0 66.7 84.6 68.3 65.3 73.3 69.3 (5) teachers ask me to help out 57.1 100.0 76.9 50.5 44.9 52.0 48.5 (6) people think I can do a lot of things 85.7 50.0 69.2 69.6 69.2 69.4 69.3 STUDENTS' PERCEPTION OF TEACHERS (1) teachers treat me fairly in class 85.7 100.0 92.3 78.2 75.8 85.9 80.9 (2) teachers listen to what I have to say 85.7 83.3 84.6 71.9 69.9 79.6 74.8 (3) teachers are usually fair 85.7 83.3 84.6 70.6 71.1 78.5 74.9 (4) teachers give me the marks I deserve 85.7 66.7 76.9 80.4 73.8 82.8 78.4 (5) teachers help me to do my best 6		N STATUS WITHIN THE SCHOOL	42.0	20.0	39 E	64 5	63.2	60.0	6E 1
(3) feel important (4) people credit me for what I can do (4) people credit me for what I can do (5) teachers ask me to help out (57.1 100.0 76.9 50.5 44.9 52.0 48.5 (6) people think I can do a lot of things (5) teachers ask me to help out (6) people think I can do a lot of things (7) teachers teat me fairly in class (7) teachers teat me fairly in class (7) teachers treat me fairly in class (8) teachers listen to what I have to say (8) teachers are usually fair (8) teachers give me the marks I deserve (8) teachers give me the marks I deserve (8) teachers help me to do my best (6) teachers help me to do my best (6) I like my teachers (8) teachers help me to do my best (7) teachers help me to do my best (7) teachers help me to do my best (8) teachers (
(4) people credit me for what I can do 100.0 66.7 84.6 68.3 65.3 73.3 69.3 (5) teachers ask me to help out 57.1 100.0 76.9 50.5 44.9 52.0 48.5 (6) people think I can do a lot of things 85.7 50.0 69.2 69.6 69.2 69.4 69.3 STUDENTS' PERCEPTION OF TEACHERS (1) teachers treat me fairly in class 85.7 100.0 92.3 78.2 75.8 85.9 80.9 (2) teachers treat me fairly in class 85.7 100.0 92.3 78.2 75.8 85.9 80.9 (2) teachers listen to what I have to say 85.7 83.3 84.6 71.9 69.9 79.6 74.8 (3) teachers are usually fair 85.7 83.3 84.6 70.6 71.1 78.5 74.9 (4) teachers give me the marks I deserve 85.7 66.7 76.9 80.4 73.8 82.8 78.4 (5) teachers help me to do my best 66.7 83.3 75.0 74.0 69.3 78.3 77.7 SAFETY AND SECURI									
(5) teachers ask me to help out (6) people think I can do a lot of things (7.1 100.0 76.9 50.5 44.9 52.0 48.5 (8) people think I can do a lot of things (85.7 50.0 69.2 69.6 69.2 69.4 69.3 (8) 46.9 (9)									
(6) people think I can do a lot of things 85.7 50.0 69.2 69.6 69.2 69.4 69.3 STUDENTS' PERCEPTION OF TEACHERS (1) teachers treat me fairly in class 85.7 100.0 92.3 78.2 75.8 85.9 80.9 (2) teachers listen to what I have to say 85.7 83.3 84.6 71.9 69.9 79.6 74.8 (3) teachers are usually fair 85.7 85.7 85.7 85.7 85.7 85.7 85.7 85.7									
(1) teachers treat me fairly in class 85.7 100.0 92.3 78.2 75.8 85.9 80.9 (2) teachers listen to what I have to say 85.7 83.3 84.6 71.9 69.9 79.6 74.8 (3) teachers are usually fair 85.7 83.3 84.6 70.6 71.1 78.5 74.9 (4) teachers give me the marks I deserve 85.7 66.7 76.9 80.4 73.8 82.8 78.4 (5) teachers help me to do my best 66.7 83.3 75.0 74.0 69.3 78.3 73.9 (6) I like my teachers 85.7 100.0 92.3 73.5 70.9 84.3 77.7 SAFETY AND SECURITY (1) I feel safe from personal harm 100.0 100.0 78.3 78.8 83.0 80.9 (2) I'm afraid I might be hurt 0.0 16.7 7.7 9.9 9.2 8.4 9.0 (3) Students seem to hurt each other a lot 71.4 0.0 41.7 30.4 25.5 24.8 25.2	• •								
(1) teachers treat me fairly in class 85.7 100.0 92.3 78.2 75.8 85.9 80.9 (2) teachers listen to what I have to say 85.7 83.3 84.6 71.9 69.9 79.6 74.8 (3) teachers are usually fair 85.7 83.3 84.6 70.6 71.1 78.5 74.9 (4) teachers give me the marks I deserve 85.7 66.7 76.9 80.4 73.8 82.8 78.4 (5) teachers help me to do my best 66.7 83.3 75.0 74.0 69.3 78.3 73.9 (6) I like my teachers 85.7 100.0 92.3 73.5 70.9 84.3 77.7 SAFETY AND SECURITY (1) I feel safe from personal harm 100.0 100.0 78.3 78.8 83.0 80.9 (2) I'm afraid I might be hurt 0.0 16.7 7.7 9.9 9.2 8.4 9.0 (3) Students seem to hurt each other a lot 71.4 0.0 41.7 30.4 25.5 24.8 25.2	STUDENTS' PERCEPTION OF TEACHER	RS							
(2) teachers listen to what I have to say 85.7 83.3 84.6 71.9 69.9 79.6 74.8 (3) teachers are usually fair 85.7 83.3 84.6 70.6 71.1 78.5 74.9 (4) teachers give me the marks I deserve 85.7 66.7 76.9 80.4 73.8 82.8 78.4 (5) teachers help me to do my best 66.7 83.3 75.0 74.0 69.3 78.3 73.9 (6) I like my teachers 85.7 100.0 92.3 73.5 70.9 84.3 77.7 SAFETY AND SECURITY (1) I feel safe from personal harm 100.0 100.0 78.3 78.8 83.0 80.9 (2) I'm afraid I might be hurt 0.0 16.7 7.7 9.9 9.2 8.4 9.0 (3) Students seem to hurt each other a lot 71.4 0.0 41.7 30.4 25.5 24.8 25.2			85.7	100.0	92.3	78.2	75.8	85.9	80.9
(4) teachers give me the marks I deserve 85.7 66.7 76.9 80.4 73.8 82.8 78.4 (5) teachers help me to do my best 66.7 83.3 75.0 74.0 69.3 78.3 73.9 (6) I like my teachers 85.7 100.0 92.3 73.5 70.9 84.3 77.7 SAFETY AND SECURITY (1) I feel safe from personal harm 100.0 100.0 100.0 78.3 78.8 83.0 80.9 (2) I'm afraid I might be hurt 0.0 16.7 7.7 9.9 9.2 8.4 9.0 (3) Students seem to hurt each other a lot 71.4 0.0 41.7 30.4 25.5 24.8 25.2	(2) teachers listen to what I have to say						69.9		
(5) teachers help me to do my best (6) I like my teachers (8) I like my teachers (8) I like my teachers (6) I like my teachers (6) I like my teachers (7) I feel safe from personal harm (7) I	(3) teachers are usually fair		85.7	83.3	84.6	70.6	71.1	78.5	74.9
(6) I like my teachers 85.7 100.0 92.3 73.5 70.9 84.3 77.7 SAFETY AND SECURITY (1) I feel safe from personal harm 100.0 100.0 100.0 78.3 78.8 83.0 80.9 (2) I'm afraid I might be hurt 0.0 16.7 7.7 9.9 9.2 8.4 9.0 (3) Students seem to hurt each other a lot 71.4 0.0 41.7 30.4 25.5 24.8 25.2	(4) teachers give me the marks I deserve		85.7	66.7	76.9	80.4	73.8	82.8	78.4
SAFETY AND SECURITY (1) I feel safe from personal harm (2) I'm afraid I might be hurt (3) Students seem to hurt each other a lot SAFETY AND SECURITY (1) I feel safe from personal harm 100.0 100.0 100.0 78.3 78.8 83.0 80.9 100.0 16.7 7.7 9.9 9.2 8.4 9.0 100.0 16.7 7.7 30.4 25.5 24.8 25.2									
(1) I feel safe from personal harm 100.0 100.0 100.0 78.3 78.8 83.0 80.9 (2) I'm afraid I might be hurt 0.0 16.7 7.7 9.9 9.2 8.4 9.0 (3) Students seem to hurt each other a lot 71.4 0.0 41.7 30.4 25.5 24.8 25.2	(6) I like my teachers		85.7	100.0	92.3	73.5	70.9	84.3	77.7
(2) I'm afraid I might be hurt 0.0 16.7 7.7 9.9 9.2 8.4 9.0 (3) Students seem to hurt each other a lot 71.4 0.0 41.7 30.4 25.5 24.8 25.2					465.5				.
(3) Students seem to hurt each other a lot 71.4 0.0 41.7 30.4 25.5 24.8 25.2	·								
	. ,								
(4) Students pick on each other all the time 66.7 50.0 58.3 48.0 43.7 46.1 45.1	• *								
	(4) Students pick on each other all the tim	e	66.7	50.0	58.3	48.0	43.7	46.1	45.1


Schools with 5 or fewer students will not be displayed.

Web Site: http://www.education.gov.nf.ca/sch_rep/2000/index.htm

120

Modification Time: 3/30/2004

Modification Date:



(All values are percent agreeing with statements.)

District 10 - Avalon East

Number of Students

.					Number of Students			
School #: 447	Baltimore School Complex, Ferryland		[N=42]		[N=1,793]	1]	N=6,028]	
SCHOOL IS A PLACE WHERE			SCHOOL			P	ROVINCE	
STUDENT SATISFACTION		Malac	Females	<u>Total</u>	DISTRICT	<u>Males</u>	Females	Total
(1) I like to be		37.9	75.0	48.8	61.1		64.0	Total
(2) I get enjoyment		37.9 44.8	75.0 66.7	46.6 51.2	54.3	49.1 44.8	54.6	56.6 49.8
(3) I feel great		35.7	72.7	46.2	54.4	44.6 42.6	53.5	
(4) I really like to go		36.7	50.0	40.2			43.4	48.3 38.5
		36.7 44.8		43.9	43.2 44.6	33.3		36.5 46.1
(5) learning is a lot of fun(6) I feel happy		44.6 65.5	41.7 83.3	43.9 70.7	73.7	41.2 64.7	50.9 76.0	70.4
(7) I feel proud to be a student		51.7	91.7	63.4	70.5	57.3	74.5	66.1
STUDENT DISSATISFACTION								
(1) I feel restless		60.0	41.7	54.8	47.2	52.6	44.9	48.7
(2) there is nothing exciting to do		69.0	25.0	56.1	42.3	52.4	41.2	46.7
(3) I feel bored		66.7	41.7	59.5	58.2	65.3	55.8	60.4
(4) I feel sad		13.3	16.7	14.3	13.9	16.5	14.1	15.3
(5) I feel lonely		24.1	27.3	25.0	13.9	14.7	13.3	14.1
(6) I get upset		41.4	16.7	34.1	22.3	27.7	22.7	25.2
(7) You are bossed around too m	nuch	53.3	25.0	45.2	25.1	31.5	23.3	27.4
OPPORTUNITY TO LEARN				70.0	70.0	 0.0	70.5	740
(1) I am happy with how well I do		71.4	66.7	70.0	70.3	70.0	78.5	74.3
(2) I know the sorts of things I do		82.8	91.7	85.4	88.0	85.2	89.7	87.4
(3) I know how to cope with the v		75.9	58.3	70.7	75.1	74.3	79.3	76.9
(4) I get satisfaction from the wor	K I do	56.7	75.0	61.9	67.3	60.9	74.5	67.8
(5) I feel good about my work		58.6	81.8	65.0	72.6	66.0	79.4	72.7
(6) I can handle my school work		65.5	75.0	68.3	76.7	75.5	80.5	78.0
(7) the work I do is important to r	ne	57.1	75.0	62.5	68.9	61.8	79.6	70.7
EXTENT TO WHICH SCHOOL IS (1) I like to learn new things	USEFUL	65.5	83.3	70.7	87.4	84.3	91.2	87.8
(2) I find my work interesting		33.3	50.0	38.1	53.1	42.9	56.3	49.7
(3) I like all my subjects		36.7	25.0	33.3	45.8	35.6	48.0	41.8
(4) I am genuinely interested in n	ov work	63.3	58.3	61.9	56.4	48.4	62.4	55.5
(5) I learn the things I need to kn		70.4	83.3	74.4	69.3	68.5	75.0	71.9
` '	on our own time to discuss what we learned in class	24.1	33.3	26.8	15.3	13.2	19.1	16.2
EXTENT TO WHICH STUDENT I	DENTIFIES WITH THE SCHOOL							
(1) I learn to get along with other	people	71.4	91.7	77.5	87.6	84.5	89.9	87.2
(2) I can get along with most of the	ne students even though they may not be my friends	82.8	100.0	87.8	91.9	87.4	94.1	90.7
(3) I have lots of friends		80.0	100.0	85.7	89.7	87.9	92.3	90.1
(4) having different kinds of stude	ents in my class helps me get along with everyone	63.3	91.7	71.4	77.6	71.8	82.7	77.3
(5) you have to get along even w	ith students you don't like	48.3	91.7	61.0	50.9	48.8	57.4	53.3
(6) I sometimes wish I were diffe	rent than I am	43.3	41.7	42.9	35.5	33.9	39.5	36.8
	IEIR OWN STATUS WITHIN THE SCHOOL							
(1) I know that people think a lot	or me	75.9	75.0	75.6	70.6	63.2	69.0	66.1
(2) people come to me for help		48.3	91.7	61.0	55.1	42.3	65.2	54.0
(3) I feel important		56.7	75.0	61.9	63.3	60.1	63.4	61.8
(4) people credit me for what I ca	ın do	66.7	83.3	71.4	70.8	65.3	73.3	69.3
(5) teachers ask me to help out(6) people think I can do a lot of the	things	44.8 60.0	75.0 63.6	53.7 61.0	48.7 71.0	44.9 69.2	52.0 69.4	48.5 69.3
STUDENTS' PERCEPTION OF T	FACHERS							
(1) teachers treat me fairly in class		70.0	91.7	76.2	83.1	75.8	85.9	80.9
(2) teachers listen to what I have		51.9	91.7	64.1	77.1	69.9	79.6	74.8
(3) teachers are usually fair		51.9	91.7	63.4	78.1	71.1	79.0 78.5	74.9
(4) teachers give me the marks I	deserve	56.7	100.0	69.0	77.4	73.8	82.8	78.4
(5) teachers help me to do my be		55.2	75.0	61.0	73.5	69.3	78.3	73.9
(6) I like my teachers		53.3	100.0	66.7	81.4	70.9	84.3	77.7
SAFETY AND SECURITY								
(1) I feel safe from personal harn	1	66.7	90.9	73.2	82.6	78.8	83.0	80.9
(2) I'm afraid I might be hurt		13.8	8.3	12.2	9.2	9.2	8.4	9.0
(3) Students seem to hurt each of		27.6	9.1	22.5	24.8	25.5	24.8	25.2
(4) Students pick on each other a	all the time	48.3	50.0	48.8	40.4	43.7	46.1	45.1

Schools with 5 or fewer students will not be displayed.

Modification Time:

3/30/2004 Modification Date: 9:45:41AM Web Site: http://www.education.gov.nf.ca/sch_rep/2000/index.htm



(All values are percent agreeing with statements.)

District 10 - Avalon East

Number of Students

Oak and #2 007	Bishama Oallama Ob Jahala				Number of Students			
School #: 327	Bishops College, St. John's		[N=133]		[N=1,793]	1]	N=6,028]	
SCHOOL IS A PLACE WHERE			SCHOOL			P	ROVINCE	
STUDENT SATISFACTION		Males	<u>Females</u>	<u>Total</u>	DISTRICT	<u>Males</u>	<u>Females</u>	<u>Total</u>
(1) I like to be		67.7	64.7	65.6	61.1	49.1	64.0	56.6
(2) I get enjoyment		61.7	55.9	58.1	54.3	44.8	54.6	49.8
(3) I feel great		58.1	55.2	56.2	54.4	42.6	53.5	48.3
(4) I really like to go		43.5	39.7	41.2	43.2	33.3	43.4	38.5
(5) learning is a lot of fun		53.2	47.1	49.6	44.6	41.2	50.9	46.1
(6) I feel happy		83.9	76.1	79.2	73.7	64.7	76.0	70.4
(7) I feel proud to be a student		69.4	77.9	74.0	70.5	57.3	74.5	66.1
STUDENT DISSATISFACTION (1) I feel restless		54.0	39.7	47.0	47.2	52.6	44.9	48.7
(2) there is nothing exciting to do		45.2	33.8	38.9	42.3	52.4	44.9	46.7
(3) I feel bored		61.3	59.7	60.0	58.2	65.3	55.8	60.4
(4) I feel sad		11.1	8.8	9.8	13.9	16.5	14.1	15.3
(5) I feel lonely		9.7	14.7	13.0	13.9	14.7	13.3	14.1
(6) I get upset		19.0	17.9	18.3	22.3	27.7	22.7	25.2
(7) You are bossed around too muc	h	21.3	14.7	18.5	25.1	31.5	23.3	27.4
OPPORTUNITY TO LEARN								
(1) I am happy with how well I do		71.0	76.1	73.1	70.3	70.0	78.5	74.3
(2) I know the sorts of things I do we	ell	88.7	85.3	87.0	88.0	85.2	89.7	87.4
(3) I know how to cope with the wor	k	77.4	80.9	79.4	75.1	74.3	79.3	76.9
(4) I get satisfaction from the work I	do	68.3	66.2	67.4	67.3	60.9	74.5	67.8
(5) I feel good about my work		75.8	79.4	77.9	72.6	66.0	79.4	72.7
(6) I can handle my school work		79.4	86.4	83.1	76.7	75.5	80.5	78.0
(7) the work I do is important to me		73.3	73.5	73.6	68.9	61.8	79.6	70.7
EXTENT TO WHICH SCHOOL IS U	SEFUL							
(1) I like to learn new things		96.7	89.4	92.9	87.4	84.3	91.2	87.8
(2) I find my work interesting		55.0	55.9	55.0	53.1	42.9	56.3	49.7
(3) I like all my subjects		37.7	47.8	42.6	45.8	35.6	48.0	41.8
(4) I am genuinely interested in my		59.7	58.2	59.2	56.4	48.4	62.4	55.5
(5) I learn the things I need to know		64.5	75.8	69.8	69.3	68.5	75.0	71.9
(6) my friends and I get together on	our own time to discuss what we learned in class	15.0	10.3	12.5	15.3	13.2	19.1	16.2
EXTENT TO WHICH STUDENT IDE		00.0	00.0	07.0	07.0	04.5	00.0	07.0
(1) I learn to get along with other pe	· ·	88.9	86.6	87.8	87.6	84.5	89.9	87.2
	students even though they may not be my friends	93.5	94.1	93.9	91.9	87.4	94.1	90.7
(3) I have lots of friends	s in my class helps me get along with everyone	83.9	89.7	87.0	89.7	87.9	92.3	90.1
(5) you have to get along even with		79.4 54.1	75.0 55.2	77.3 54.3	77.6 50.9	71.8 48.8	82.7 57.4	77.3 53.3
(6) I sometimes wish I were differen	,	30.6	40.3	36.2	35.5	33.9	39.5	36.8
(o) i sometimes wish i were differen	it than I am	30.0	40.3	30.2	33.3	33.9	39.3	30.0
STUDENT' PERCEPTION OF THEIR (1) I know that people think a lot of I	R OWN STATUS WITHIN THE SCHOOL	67.0	04.0	74.6	70.6	62.2	60.0	66.4
	me	67.2	81.3	74.6	70.6	63.2	69.0	66.1
(2) people come to me for help(3) I feel important		46.8 61.9	55.9 61.2	51.9 61.8	55.1 63.3	42.3 60.1	65.2 63.4	54.0 61.8
(4) people credit me for what I can d	do	76.2	76.5	76.5	70.8	65.3	73.3	69.3
(5) teachers ask me to help out	10	41.9	45.6	44.3	48.7	44.9	73.3 52.0	48.5
(6) people think I can do a lot of thir	ngs	72.6	75.0	74.0	71.0	69.2	69.4	69.3
STUDENTS' PERCEPTION OF TEA	CHERS							
(1) teachers treat me fairly in class		82.0	95.5	89.1	83.1	75.8	85.9	80.9
(2) teachers listen to what I have to	say	72.1	91.0	82.2	77.1	69.9	79.6	74.8
(3) teachers are usually fair	•	80.6	95.5	88.4	78.1	71.1	78.5	74.9
(4) teachers give me the marks I de	serve	79.0	87.9	83.7	77.4	73.8	82.8	78.4
(5) teachers help me to do my best		58.1	70.6	64.1	73.5	69.3	78.3	73.9
(6) I like my teachers		76.2	91.2	84.1	81.4	70.9	84.3	77.7
SAFETY AND SECURITY								
(1) I feel safe from personal harm		90.5	88.1	89.3	82.6	78.8	83.0	80.9
(2) I'm afraid I might be hurt		4.9	9.0	7.0	9.2	9.2	8.4	9.0
(3) Students seem to hurt each other		22.2	11.8	16.7	24.8	25.5	24.8	25.2
(4) Students pick on each other all t	he time	38.1	27.9	32.6	40.4	43.7	46.1	45.1

Schools with 5 or fewer students will not be displayed.

3/30/2004

Modification Date:

9:45:41AM

Modification Time:

Web Site: http://www.education.gov.nf.ca/sch_rep/2000/index.htm



Grade Twelve, 2000-01

(All values are percent agreeing with statements.)

District 10 - Avalon East

Number of Students

School #: 328	Booth Memorial High School, St. John's				Transor or olddonlo			
	3		[N=169]		[N=1,793]	1]	N=6,028]	
SCHOOL IS A PLACE WHERE						_		
CTUDENT CATICEACTION		Malaa	SCHOOL	Total	DISTRICT		ROVINCE	Total
STUDENT SATISFACTION (1) I like to be		57.8	Females 67.6	<u>Total</u> 61.4	61.1	<u>Males</u> 49.1	Females 64.0	<u>Total</u> 56.6
(2) I get enjoyment		47.2	70.4	56.4	54.3	44.8	54.6	49.8
(3) I feel great		53.3	72.9	61.2	54.4	42.6	53.5	48.3
(4) I really like to go		35.9	63.8	47.0	43.2	33.3	43.4	38.5
(5) learning is a lot of fun		38.0	57.7	45.8	44.6	41.2	50.9	46.1
(6) I feel happy		76.1	75.7	76.7	73.7	64.7	76.0	70.4
(7) I feel proud to be a student		70.8	74.3	72.6	70.5	57.3	74.5	66.1
STUDENT DISSATISFACTION								
(1) I feel restless		50.5	39.4	46.7	47.2	52.6	44.9	48.7
(2) there is nothing exciting to do		48.9	32.4	40.9	42.3	52.4	41.2	46.7
(3) I feel bored		61.1	46.4	54.9	58.2	65.3	55.8	60.4
(4) I feel sad		15.6	18.6	17.0	13.9	16.5	14.1	15.3
(5) I feel lonely		17.4	17.4	16.9	13.9	14.7	13.3	14.1
(6) I get upset		23.3	21.7	22.0	22.3	27.7	22.7	25.2
(7) You are bossed around too much		30.4	30.0	29.9	25.1	31.5	23.3	27.4
OPPORTUNITY TO LEARN								
(1) I am happy with how well I do		68.9	76.5	72.2	70.3	70.0	78.5	74.3
(2) I know the sorts of things I do well		83.3	91.3	86.6	88.0	85.2	89.7	87.4
(3) I know how to cope with the work		69.6	77.1	72.5	75.1	74.3	79.3	76.9
(4) I get satisfaction from the work I do		63.7	73.2	67.7	67.3	60.9	74.5	67.8
(5) I feel good about my work		67.4	82.9	74.3	72.6	66.0	79.4	72.7
(6) I can handle my school work		73.3	85.5	79.3	76.7	75.5	80.5	78.0
(7) the work I do is important to me		54.9	85.3	67.1	68.9	61.8	79.6	70.7
EXTENT TO WHICH SCHOOL IS USE	FUL							
(1) I like to learn new things		77.2	87.1	82.0	87.4	84.3	91.2	87.8
(2) I find my work interesting		42.7	57.1	48.8	53.1	42.9	56.3	49.7
(3) I like all my subjects		45.6	55.7	49.1	45.8	35.6	48.0	41.8
(4) I am genuinely interested in my wor	гк	44.4	60.0	50.9	56.4	48.4	62.4	55.5
(5) I learn the things I need to know (6) my friends and I get together on our	r own time to discuss what we learned in class	59.3 20.9	62.9 26.1	61.4 22.4	69.3 15.3	68.5 13.2	75.0 19.1	71.9 16.2
(c) my mende and right together on ou	Town time to diodece what we loanned in class	20.9	20.1	22.4	13.3	10.2	13.1	10.2
EXTENT TO WHICH STUDENT IDENT		00.4	00.7	00.7	07.0	04.5	00.0	07.0
(1) I learn to get along with other people	dents even though they may not be my friends	89.1	88.7 90.1	88.7 88.1	87.6	84.5	89.9	87.2 90.7
(3) I have lots of friends	dents even though they may not be my menus	85.9 89.0	90.1	90.4	91.9 89.7	87.4 87.9	94.1 92.3	90.7
. ,	n my class helps me get along with everyone	68.5	84.5	75.0	77.6	71.8	92.3 82.7	77.3
(5) you have to get along even with stu		41.1	50.7	45.8	50.9	48.8	57.4	53.3
(6) I sometimes wish I were different th	•	36.7	37.3	36.6	35.5	33.9	39.5	36.8
STUDENT' PERCEPTION OF THEIR C (1) I know that people think a lot of me		711	90.0	75.0	70.6	62.0	60.0	66.4
(2) people come to me for help		74.4 48.4	80.0 60.6	75.8 52.7	70.6 55.1	63.2 42.3	69.0 65.2	66.1 54.0
(3) I feel important		63.3	73.2	67.5	63.3	60.1	63.4	61.8
(4) people credit me for what I can do		64.4	69.0	66.9	70.8	65.3	73.3	69.3
(5) teachers ask me to help out		46.7	50.0	47.3	48.7	44.9	52.0	48.5
(6) people think I can do a lot of things		73.3	69.6	70.7	71.0	69.2	69.4	69.3
STUDENTS' PERCEPTION OF TEACH	IFRS							
(1) teachers treat me fairly in class	12.10	72.7	84.5	78.7	83.1	75.8	85.9	80.9
(2) teachers listen to what I have to say	y	62.6	81.7	71.9	77.1	69.9	79.6	74.8
(3) teachers are usually fair	•	70.0	78.9	74.7	78.1	71.1	78.5	74.9
(4) teachers give me the marks I deser	ve	62.2	72.9	67.9	77.4	73.8	82.8	78.4
(5) teachers help me to do my best		58.7	77.1	67.7	73.5	69.3	78.3	73.9
(6) I like my teachers		73.3	84.5	78.9	81.4	70.9	84.3	77.7
SAFETY AND SECURITY								
(1) I feel safe from personal harm		80.0	73.9	78.0	82.6	78.8	83.0	80.9
(2) I'm afraid I might be hurt		16.9	14.5	15.3	9.2	9.2	8.4	9.0
(3) Students seem to hurt each other a		25.6	22.9	23.6	24.8	25.5	24.8	25.2
(4) Students pick on each other all the	time	48.9	33.8	42.2	40.4	43.7	46.1	45.1

Schools with 5 or fewer students will not be displayed.

123

Modification Time: 3/30/2004 Modification Date: 9:45:41AM



Grade Twelve, 2000-01

(All values are percent agreeing with statements.)

District 10 - Avalon East

Number of Students

					Number of Students			
School #: 336	Gonzaga High School, St. John's		[N=180]		[N=1,793]	1]	N=6,028]	
SCHOOL IS A PLACE WHERE			SCHOOL			Р	ROVINCE	
STUDENT SATISFACTION		Males	Females	<u>Total</u>	DISTRICT	Males	Females	<u>Total</u>
(1) I like to be		65.1	65.6	65.4	61.1	49.1	64.0	56.6
(2) I get enjoyment		60.7	56.0	58.4	54.3	44.8	54.6	49.8
(3) I feel great		53.0	53.8	54.2	54.4	42.6	53.5	48.3
(4) I really like to go		45.8	47.3	46.9	43.2	33.3	43.4	38.5
(5) learning is a lot of fun		45.1	50.5	48.3	44.6	41.2	50.9	46.1
(6) I feel happy		70.0	67.7	69.3	73.7	64.7	76.0	70.4
(7) I feel proud to be a student		72.8	72.8	72.7	70.5	57.3	74.5	66.1
STUDENT DISSATISFACTION		20.0	40.0	00.5	47.0	50.0	44.0	40.7
(1) I feel restless		36.9	43.3	39.5	47.2	52.6	44.9	48.7
(2) I feel hard)	32.5	28.3	30.3	42.3	52.4	41.2	46.7
(3) I feel bored		57.1	54.3	55.9	58.2	65.3	55.8	60.4
(4) I feel sad (5) I feel lonely		14.6	16.1	15.2 12.9	13.9 13.9	16.5	14.1	15.3 14.1
(6) I get upset		13.1 18.1	13.2 24.7	21.2	22.3	14.7 27.7	13.3 22.7	25.2
(7) You are bossed around too n	nuch	33.3	24.7 24.2	28.7	22.3 25.1	31.5	23.3	25.2 27.4
. ,	indon	33.3	24.2	20.7	23.1	31.3	23.3	21.4
OPPORTUNITY TO LEARN (1) I am happy with how well I do		73.8	76.3	75.6	70.3	70.0	78.5	74.3
(2) I know the sorts of things I do		92.7	89.1	91.0	88.0	85.2	89.7	87.4
(3) I know how to cope with the v		81.7	77.4	79.8	75.1	74.3	79.3	76.9
(4) I get satisfaction from the wo	rk I do	70.2	78.5	75.0	67.3	60.9	74.5	67.8
(5) I feel good about my work		72.3	88.0	80.9	72.6	66.0	79.4	72.7
(6) I can handle my school work		81.7	80.2	81.3	76.7	75.5	80.5	78.0
(7) the work I do is important to r	me	68.3	84.8	76.8	68.9	61.8	79.6	70.7
EXTENT TO WHICH SCHOOL IS	SUSEFUL							
(1) I like to learn new things		89.2	94.4	92.0	87.4	84.3	91.2	87.8
(2) I find my work interesting		57.8	62.4	60.9	53.1	42.9	56.3	49.7
(3) I like all my subjects		54.2	46.7	50.8	45.8	35.6	48.0	41.8
(4) I am genuinely interested in r	· ·	60.7	64.1	63.1	56.4	48.4	62.4	55.5
(5) I learn the things I need to kn		62.2	75.3	69.1	69.3	68.5	75.0	71.9
(6) my menus and i get together	on our own time to discuss what we learned in class	10.8	18.3	14.5	15.3	13.2	19.1	16.2
EXTENT TO WHICH STUDENT I (1) I learn to get along with other	IDENTIFIES WITH THE SCHOOL	94.0	94.6	94.4	87.6	84.5	89.9	87.2
· · · · · · · · · · · · · · · · · · ·	he students even though they may not be my friends	94.0	94.6	94.4	91.9	87.4	94.1	90.7
(3) I have lots of friends	no diadonio even inough they may not be my mende	84.3	95.7	90.4	89.7	87.9	92.3	90.1
* *	ents in my class helps me get along with everyone	79.5	83.7	82.0	77.6	71.8	82.7	77.3
(5) you have to get along even w		54.2	44.1	49.7	50.9	48.8	57.4	53.3
(6) I sometimes wish I were diffe	,	30.5	45.7	37.9	35.5	33.9	39.5	36.8
	HEIR OWN STATUS WITHIN THE SCHOOL							
(1) I know that people think a lot	of me	75.6	76.1	76.3	70.6	63.2	69.0	66.1
(2) people come to me for help		51.8	72.0	63.1	55.1	42.3	65.2	54.0
(3) I feel important		73.8	62.4	68.3	63.3	60.1	63.4	61.8
(4) people credit me for what I ca	an do	72.6	74.2	73.9	70.8	65.3	73.3	69.3
(5) teachers ask me to help out(6) people think I can do a lot of	things	59.0 76.2	60.2 75.0	60.3 76.0	48.7 71.0	44.9 69.2	52.0 69.4	48.5 69.3
STUDENTS' PERCEPTION OF 1	FEACHEDS							
(1) teachers treat me fairly in cla		89.0	91.4	90.4	83.1	75.8	85.9	80.9
(2) teachers listen to what I have		79.8	88.0	83.8	77.1	69.9	79.6	74.8
(3) teachers are usually fair	, to out	81.7	84.9	83.1	77.1 78.1	71.1	79.6 78.5	74.8
(4) teachers give me the marks I	deserve	81.7	89.1	85.3	77.4	73.8	82.8	78.4
(5) teachers help me to do my be		79.8	80.6	80.6	73.5	69.3	78.3	73.9
(6) I like my teachers		84.5	89.2	87.2	81.4	70.9	84.3	77.7
SAFETY AND SECURITY								
(1) I feel safe from personal harn	m	83.3	80.4	81.6	82.6	78.8	83.0	80.9
(2) I'm afraid I might be hurt		7.2	12.0	10.1	9.2	9.2	8.4	9.0
(3) Students seem to hurt each of		20.2	28.0	25.0	24.8	25.5	24.8	25.2
(4) Students pick on each other a	all the time	29.8	43.0	37.2	40.4	43.7	46.1	45.1

Schools with 5 or fewer students will not be displayed.

3/30/2004

Modification Date:

9:45:41AM

Modification Time:

Web Site: http://www.education.gov.nf.ca/sch_rep/2000/index.htm



(All values are percent agreeing with statements.)

District 10 - Avalon East

Number of Students

0-11 //- 040	Habilloon of Many I Pak Oak as LOU Jahada				Number of Students			
School #: 340	Holy Heart of Mary High School, St. John's		[N=201]		[N=1,793]	[1	N=6,028]	
SCHOOL IS A PLACE WHERE			SCHOOL			F	ROVINCE	
STUDENT SATISFACTION		Males	Females	<u>Total</u>	DISTRICT	Males	Females	Total
(1) I like to be		62.2	63.2	62.7	61.1	49.1	64.0	56.6
(2) I get enjoyment		52.3	57.1	54.5	54.3	44.8	54.6	49.8
(3) I feel great		44.8	57.3	50.6	54.4	42.6	53.5	48.3
(4) I really like to go		42.5	43.6	43.0	43.2	33.3	43.4	38.5
(5) learning is a lot of fun		42.5	43.4	42.9	44.6	41.2	50.9	46.1
(6) I feel happy		76.2	74.4	75.3	73.7	64.7	76.0	70.4
(7) I feel proud to be a student		68.2	81.6	74.5	70.5	57.3	74.5	66.1
STUDENT DISSATISFACTION								
(1) I feel restless		45.5	39.0	42.4	47.2	52.6	44.9	48.7
(2) there is nothing exciting to do		42.5	35.0	38.9	42.3	52.4	41.2	46.7
(3) I feel bored		62.5	42.9	53.3	58.2	65.3	55.8	60.4
(4) I feel sad		16.3	16.7	16.5	13.9	16.5	14.1	15.3
(5) I feel lonely		18.6	19.0	18.8	13.9	14.7	13.3	14.1
(6) I get upset		30.2	24.4	27.4	22.3	27.7	22.7	25.2
(7) You are bossed around too much		25.6	26.9	26.2	25.1	31.5	23.3	27.4
OPPORTUNITY TO LEARN (1) I am happy with how well I do		66.7	60.8	63.9	70.3	70.0	78.5	74.3
				90.3	70.3 88.0	70.0 85.2	76.5 89.7	74.3 87.4
(2) I know the sorts of things I do well(3) I know how to cope with the work		92.0	88.5					
•		80.5	57.1	69.5	75.1	74.3	79.3	76.9
(4) I get satisfaction from the work I do		58.8	66.2	62.3	67.3	60.9	74.5	67.8
(5) I feel good about my work		70.6	64.1	67.5	72.6	66.0	79.4	72.7
(6) I can handle my school work		75.0	64.1	69.9	76.7	75.5	80.5	78.0
(7) the work I do is important to me		54.7	81.0	67.3	68.9	61.8	79.6	70.7
EXTENT TO WHICH SCHOOL IS USEF (1) I like to learn new things	UL	90 F	89.7	90.6	87.4	04.0	91.2	07.0
· ·		89.5		89.6		84.3		87.8
(2) I find my work interesting		51.2	60.8	55.6	53.1	42.9	56.3	49.7
(3) I like all my subjects		44.2	56.4	50.0	45.8	35.6	48.0	41.8
(4) I am genuinely interested in my work	•	51.2	61.0	55.9	56.4	48.4	62.4	55.5
(5) I learn the things I need to know	anno diana da alianna ankadana kanana diin alaha	65.5	75.0	69.9	69.3	68.5	75.0	71.9
(6) my mends and i get together on our	own time to discuss what we learned in class	6.8	25.6	15.7	15.3	13.2	19.1	16.2
EXTENT TO WHICH STUDENT IDENTIF (1) I learn to get along with other people		86.4	92.3	89.2	87.6	84.5	89.9	87.2
· · · · · · · · · · · · · · · · · · ·	ents even though they may not be my friends	93.0	93.7	93.3	91.9	87.4	94.1	90.7
(3) I have lots of friends	ents even though they may not be my menus	86.2	93.7	93.3 89.8	89.7	87.4 87.9	92.3	90.7
. ,	my class helps me get along with everyone	80.5	93. <i>1</i> 86.1	83.1	77.6	71.8	92.3 82.7	77.3
(5) you have to get along even with stud		56.8	55.7	56.3	50.9	48.8	57.4	53.3
(6) I sometimes wish I were different that	,	29.5	47.4	38.0	35.5		39.5	36.8
(0) I sometimes wish I were different tha	III I AIII	29.5	47.4	36.0	33.3	33.9	39.5	30.0
STUDENT' PERCEPTION OF THEIR OV	NN STATUS WITHIN THE SCHOOL	oo -	00 -	 -		00.5	22.5	66 :
(1) I know that people think a lot of me		69.3	83.6	75.8	70.6	63.2	69.0	66.1
(2) people come to me for help		48.9	61.0	54.5	55.1	42.3	65.2	54.0
(3) I feel important		67.4	65.8	66.7	63.3	60.1	63.4	61.8
(4) people credit me for what I can do		70.8	74.4	72.5	70.8	65.3	73.3	69.3
(5) teachers ask me to help out		56.8	55.8	56.4	48.7	44.9	52.0	48.5
(6) people think I can do a lot of things		77.6	76.6	77.2	71.0	69.2	69.4	69.3
STUDENTS' PERCEPTION OF TEACHE	ERS	92 A	Q9 E	9F F	QO 4	75 º	QE 0	80 O
(1) teachers treat me fairly in class		83.0	88.5 76.0	85.5	83.1	75.8	85.9	80.9
(2) teachers listen to what I have to say(3) teachers are usually fair		79.8	76.9	78.4	77.1 79.1	69.9	79.6	74.8
• • • • • • • • • • • • • • • • • • • •	•	78.4	75.6	77.1	78.1	71.1	78.5	74.9
(4) teachers give me the marks I deserv	U	79.5	75.9	77.8	77.4	73.8	82.8	78.4
(5) teachers help me to do my best		75.0	79.5	77.1	73.5	69.3	78.3	73.9
(6) I like my teachers		84.7	88.5	86.5	81.4	70.9	84.3	77.7
SAFETY AND SECURITY (1) I feel safe from personal harm		87.5	91.0	89.2	82.6	78.8	83.0	80.9
(2) I'm afraid I might be hurt		67.5 7.9	10.4	9.0	9.2	76.6 9.2	8.4	9.0
(3) Students seem to hurt each other a l	ot	30.3	24.4	9.0 27.5	9.2 24.8	9.2 25.5	6.4 24.8	9.0 25.2
(4) Students pick on each other all the ti		36.4	48.1	41.8	40.4	43.7	46.1	45.1
(), Staderile plan on each other all the ti		50.4	70.1	71.0	70.4	₹5.1	70.1	70.1

Schools with 5 or fewer students will not be displayed.

3/30/2004

Modification Date:

9:45:41AM

Modification Time:

Web Site: http://www.education.gov.nf.ca/sch_rep/2000/index.htm



(All values are percent agreeing with statements.)

District 10 - Avalon East

Number of Students

O - b 1 //- 00 4	Haba Oa latt Hilaba Maaasaala				Number of Students			
School #: 304	Holy Spirit High, Manuels		[N=146]		[N=1,793]	1]	N=6,028]	
SCHOOL IS A PLACE WHERE			SCHOOL			Р	ROVINCE	
STUDENT SATISFACTION		Males	Females	<u>Total</u>	DISTRICT	Males	Females	Total
(1) I like to be		60.8	75.0	67.6	61.1	49.1	64.0	56.6
(2) I get enjoyment		48.6	54.4	51.7	54.3	44.8	54.6	49.8
(3) I feel great		46.5	61.8	54.2	54.4	42.6	53.5	48.3
(4) I really like to go		38.6	45.5	42.0	43.2	33.3	43.4	38.5
(5) learning is a lot of fun		39.4	38.2	39.0	44.6	41.2	50.9	46.1
(6) I feel happy		67.6	77.6	72.5	73.7	64.7	76.0	70.4
(7) I feel proud to be a student		60.3	68.2	63.8	70.5	57.3	74.5	66.1
STUDENT DISSATISFACTION								
(1) I feel restless		58.9	47.8	54.5	47.2	52.6	44.9	48.7
(2) there is nothing exciting to do		64.9	29.9	48.6	42.3	52.4	41.2	46.7
(3) I feel bored		74.0	52.2	64.3	58.2	65.3	55.8	60.4
(4) I feel sad		19.2	10.6	15.6	13.9	16.5	14.1	15.3
(5) I feel lonely		18.3	10.8	14.5	13.9	14.7	13.3	14.1
(6) I get upset		22.2	20.9	22.1	22.3	27.7	22.7	25.2
(7) You are bossed around too m	uch	27.0	20.6	23.4	25.1	31.5	23.3	27.4
OPPORTUNITY TO LEARN (1) I am happy with how well I do		72.2	7F 0	72.4	70.2	70.0	70 E	74.2
	woll	72.2 84.9	75.0 91.0	73.4 87.4	70.3 88.0	70.0 85.2	78.5 89.7	74.3 87.4
(2) I know the sorts of things I do								
(3) I know how to cope with the w		70.3	82.4	75.7 65.2	75.1	74.3	79.3	76.9
(4) I get satisfaction from the work	K I do	61.6	67.6	65.3	67.3	60.9	74.5	67.8
(5) I feel good about my work		59.5	74.6	67.1	72.6	66.0	79.4	72.7
(6) I can handle my school work		73.6	74.6	73.8	76.7	75.5	80.5	78.0
(7) the work I do is important to m	e	49.3	74.6	61.3	68.9	61.8	79.6	70.7
EXTENT TO WHICH SCHOOL IS (1) I like to learn new things	USEFUL	78.4	79.1	78.5	87.4	04.0	91.2	07.0
· ·						84.3		87.8
(2) I find my work interesting		41.7	58.8	49.7	53.1	42.9	56.3	49.7
(3) I like all my subjects	v voels	39.7	47.8	43.0	45.8	35.6	48.0	41.8
(4) I am genuinely interested in m	=	37.8	59.7	48.3	56.4	48.4	62.4	55.5
(5) I learn the things I need to kno		62.5	74.6	68.8	69.3	68.5	75.0	71.9
(6) my friends and i get together (on our own time to discuss what we learned in class	12.5	13.4	14.1	15.3	13.2	19.1	16.2
EXTENT TO WHICH STUDENT ID (1) I learn to get along with other		78.1	94.1	86.0	87.6	84.5	89.9	87.2
· · · · · · · · · · · · · · · · · · ·	e students even though they may not be my friends	89.0	95.5	90.9	91.9	87.4	94.1	90.7
(3) I have lots of friends	o diadonio oven inough inoy may not be my menae	90.3	96.9	93.5	89.7	87.9	92.3	90.1
• •	nts in my class helps me get along with everyone	59.5	77.9	68.1	77.6	71.8	82.7	77.3
(5) you have to get along even wi		42.5	50.7	47.2	50.9	48.8	57.4	53.3
(6) I sometimes wish I were different	,	37.0	42.6	40.3	35.5	33.9	39.5	36.8
		00	.2.0	.0.0	55.5	00.0	00.0	00.0
(1) I know that people think a lot of	EIR OWN STATUS WITHIN THE SCHOOL	60.0	74.6	60 F	70.6	62.2	60.0	66.4
	n ne	69.0	71.6	69.5	70.6	63.2	69.0	66.1
(2) Life all introductions		43.5	59.7	51.4	55.1	42.3	65.2	54.0
(3) I feel important		61.1	60.6	60.7	63.3	60.1	63.4	61.8
(4) people credit me for what I can	n ao	64.9	62.7	63.6	70.8	65.3	73.3	69.3
(5) teachers ask me to help out	oinge	37.0	50.0	43.2	48.7	44.9	52.0	48.5
(6) people think I can do a lot of the	iings	68.9	62.1	65.5	71.0	69.2	69.4	69.3
STUDENTS' PERCEPTION OF TE (1) teachers treat me fairly in clas		70.3	86.8	76.6	83.1	75.8	85.9	80.9
(2) teachers listen to what I have		59.5	82.4	70.3	77.1	69.9	79.6	74.8
(3) teachers are usually fair		62.5	84.6	70.3 72.7	77.1 78.1	71.1	79.0 78.5	74.9
(4) teachers give me the marks I	deserve	60.8	79.4	69.4	77.4	73.8	82.8	78.4
(5) teachers help me to do my be		60.3	82.1	70.4	73.5	69.3	78.3	73.9
(6) I like my teachers		68.9	88.2	77.9	81.4	70.9	84.3	77.7
SAFETY AND SECURITY								
(1) I feel safe from personal harm		84.9	87.9	86.5	82.6	78.8	83.0	80.9
(2) I'm afraid I might be hurt		6.8	4.5	6.3	9.2	9.2	8.4	9.0
(3) Students seem to hurt each ot	her a lot	23.3	12.3	18.4	24.8	25.5	24.8	25.2
(4) Students pick on each other a	Il the time	29.7	20.9	25.7	40.4	43.7	46.1	45.1

Schools with 5 or fewer students will not be displayed.

3/30/2004

Modification Date:

9:45:41AM

Modification Time:

Web Site: http://www.education.gov.nf.ca/sch_rep/2000/index.htm



(All values are percent agreeing with statements.)

District 10 - Avalon East


Number of Students

127

O - h l #- 000	Habi Takaki Habi Oahaal Tarkasi				Number of Students			
School #: 368	Holy Trinity High School, Torbay		[N=51]		[N=1,793]	1]	N=6,028]	
SCHOOL IS A PLACE WHERE			SCHOOL			P	ROVINCE	
STUDENT SATISFACTION		Males	Females	<u>Total</u>	DISTRICT	Males	Females	Total
(1) I like to be		43.5	44.4	44.0	61.1	49.1	64.0	56.6
(2) I get enjoyment		43.5	51.9	48.0	54.3	44.8	54.6	49.8
(3) I feel great		45.5	42.9	44.0	54.4	42.6	53.5	48.3
(4) I really like to go		34.8	25.9	30.0	43.2	33.3	43.4	38.5
(5) learning is a lot of fun		36.4	32.1	34.0	44.6	41.2	50.9	46.1
(6) I feel happy		47.8	78.6	64.7	73.7	64.7	76.0	70.4
(7) I feel proud to be a student		31.8	53.6	44.0	70.5	57.3	74.5	66.1
STUDENT DISSATISFACTION								
(1) I feel restless		60.9	60.7	60.8	47.2	52.6	44.9	48.7
(2) there is nothing exciting to do		56.5	60.7	58.8	42.3	52.4	41.2	46.7
(3) I feel bored		65.2	82.1	74.5	58.2	65.3	55.8	60.4
(4) I feel sad		10.0	10.7	10.4	13.9	16.5	14.1	15.3
(5) I feel lonely		13.0	21.4	17.6	13.9	14.7	13.3	14.1
(6) I get upset		18.2	25.0	22.0	22.3	27.7	22.7	25.2
(7) You are bossed around too muc	h	26.1	50.0	39.2	25.1	31.5	23.3	27.4
OPPORTUNITY TO LEARN (1) I am happy with how well I do		56.5	57.1	56.9	70.3	70.0	78.5	74.3
(2) I know the sorts of things I do we	الد	82.6	92.9	88.2	88.0	85.2	89.7	87.4
(3) I know how to cope with the world		78.3	71.4	74.5	75.1	74.3	79.3	76.9
(4) I get satisfaction from the work I		43.5	64.3	54.9	67.3	60.9	79.5 74.5	67.8
· · · =	uo							
(5) I feel good about my work		56.5	70.4	64.0	72.6	66.0	79.4	72.7
(6) I can handle my school work		73.9	82.1	78.4	76.7	75.5	80.5	78.0
(7) the work I do is important to me		45.5	55.6	51.0	68.9	61.8	79.6	70.7
EXTENT TO WHICH SCHOOL IS US (1) I like to learn new things	SEFUL	87.0	75.0	80.4	87.4	84.3	91.2	87.8
(2) I find my work interesting		34.8	53.6	45.1	53.1	42.9	56.3	49.7
(3) I like all my subjects		27.3	50.0	40.0	45.8	35.6	48.0	41.8
(4) I am genuinely interested in my	work	47.8	64.3	56.9	56.4	48.4	62.4	55.5
(5) I learn the things I need to know		59.1	78.6	70.0	69.3	68.5	75.0	71.9
. ,	our own time to discuss what we learned in class	17.4	7.1	11.8	15.3	13.2	19.1	16.2
EXTENT TO WHICH STUDENT IDE	NTIFIES WITH THE SCHOOL							
(1) I learn to get along with other pe	ople	78.3	92.6	86.0	87.6	84.5	89.9	87.2
(2) I can get along with most of the	students even though they may not be my friends	82.6	96.4	90.2	91.9	87.4	94.1	90.7
(3) I have lots of friends		77.3	92.9	86.0	89.7	87.9	92.3	90.1
(4) having different kinds of students	s in my class helps me get along with everyone	47.8	64.3	56.9	77.6	71.8	82.7	77.3
(5) you have to get along even with	students you don't like	30.4	53.6	43.1	50.9	48.8	57.4	53.3
(6) I sometimes wish I were differen	t than I am	43.5	42.9	43.1	35.5	33.9	39.5	36.8
	R OWN STATUS WITHIN THE SCHOOL							
(1) I know that people think a lot of r	me	63.6	50.0	56.0	70.6	63.2	69.0	66.1
(2) people come to me for help		39.1	57.1	49.0	55.1	42.3	65.2	54.0
(3) I feel important		47.8	53.6	51.0	63.3	60.1	63.4	61.8
(4) people credit me for what I can o	do	56.5	57.1	56.9	70.8	65.3	73.3	69.3
(5) teachers ask me to help out		50.0	46.4	48.0	48.7	44.9	52.0	48.5
(6) people think I can do a lot of thin	gs	78.3	57.1	66.7	71.0	69.2	69.4	69.3
STUDENTS' PERCEPTION OF TEA	CHERS		±					
(1) teachers treat me fairly in class		60.9	81.5	72.0	83.1	75.8	85.9	80.9
(2) teachers listen to what I have to	say	56.5	67.9	62.7	77.1	69.9	79.6	74.8
(3) teachers are usually fair		60.9	53.6	56.9	78.1	71.1	78.5	74.9
(4) teachers give me the marks I de	serve	73.9	71.4	72.5	77.4	73.8	82.8	78.4
(5) teachers help me to do my best		65.2	64.3	64.7	73.5	69.3	78.3	73.9
(6) I like my teachers		66.7	71.4	69.4	81.4	70.9	84.3	77.7
SAFETY AND SECURITY (1) I feel safe from personal harm		77.3	75.0	76.0	82.6	78.8	83.0	80 O
(2) I'm afraid I might be hurt								80.9
(2) I'm arraid I might be nurt (3) Students seem to hurt each other	or a lot	13.6	7.1	10.0	9.2	9.2	8.4	9.0
(4) Students pick on each other all t		56.5	28.6	41.2	24.8	25.5 42.7	24.8	25.2
(4) Olduenie plok on each other all t	no une	52.2	67.9	60.8	40.4	43.7	46.1	45.1

Schools with 5 or fewer students will not be displayed.

Modification Time: 3/30/2004 Modification Date: 9:45:41AM Web Site: http://www.education.gov.nf.ca/sch_rep/2000/index.htm



(All values are percent agreeing with statements.)

District 10 - Avalon East

Number of Students

0.11					Number of Students			
School #: 307	Mobile High School, Mobile		[N=27]		[N=1,793]	1]	N=6,028]	
SCHOOL IS A PLACE WHERE			SCHOOL			P	ROVINCE	
STUDENT SATISFACTION		Males	<u>Females</u>	<u>Total</u>	DISTRICT	<u>Males</u>	<u>Females</u>	<u>Total</u>
(1) I like to be		71.4	95.0	88.9	61.1	49.1	64.0	56.6
(2) I get enjoyment		85.7	89.5	88.5	54.3	44.8	54.6	49.8
(3) I feel great		50.0	90.0	80.8	54.4	42.6	53.5	48.3
(4) I really like to go		50.0	85.0	76.9	43.2	33.3	43.4	38.5
(5) learning is a lot of fun		60.0	75.0	72.0	44.6	41.2	50.9	46.1
(6) I feel happy		66.7	90.0	84.6	73.7	64.7	76.0	70.4
(7) I feel proud to be a student		66.7	85.0	80.8	70.5	57.3	74.5	66.1
STUDENT DISSATISFACTION (1) I feel restless		50.0	25.0	30.8	47.2	52.6	44.9	48.7
(2) there is nothing exciting to do		83.3	30.0	42.3	42.3	52.4	44.9	46.7
(3) I feel bored		85.7	20.0	37.0	58.2	65.3	55.8	60.4
(4) I feel sad		42.9	5.0	14.8	13.9	16.5	14.1	15.3
(5) I feel lonely		14.3	10.0	11.1	13.9	14.7	13.3	14.1
(6) I get upset		16.7	25.0	23.1	22.3	27.7	22.7	25.2
(7) You are bossed around too much		33.3	5.0	11.5	25.1	31.5	23.3	27.4
OPPORTUNITY TO LEARN								
(1) I am happy with how well I do		85.7	95.0	92.6	70.3	70.0	78.5	74.3
(2) I know the sorts of things I do well		100.0	95.0	96.3	88.0	85.2	89.7	87.4
(3) I know how to cope with the work		85.7	80.0	81.5	75.1	74.3	79.3	76.9
(4) I get satisfaction from the work I do		66.7	80.0	76.9	67.3	60.9	74.5	67.8
(5) I feel good about my work		71.4	90.0	85.2	72.6	66.0	79.4	72.7
(6) I can handle my school work		83.3	95.0	92.3	76.7	75.5	80.5	78.0
(7) the work I do is important to me		42.9	85.0	74.1	68.9	61.8	79.6	70.7
EXTENT TO WHICH SCHOOL IS USEFU	L							
(1) I like to learn new things		85.7	100.0	96.3	87.4	84.3	91.2	87.8
(2) I find my work interesting		42.9	80.0	70.4	53.1	42.9	56.3	49.7
(3) I like all my subjects		66.7	75.0	73.1	45.8	35.6	48.0	41.8
(4) I am genuinely interested in my work(5) I learn the things I need to know		42.9	65.0	59.3 76.9	56.4	48.4	62.4 75.0	55.5
. ,	wn time to discuss what we learned in class	33.3 50.0	90.0 31.6	76.9 36.0	69.3 15.3	68.5 13.2	75.0 19.1	71.9 16.2
(1) I learn to get along with other people	ES WITH THE SCHOOL	71.4	90.0	85.2	87.6	84.5	89.9	07.2
	nts even though they may not be my friends	71.4 85.7	90.0 95.0	92.6	91.9	64.5 87.4	69.9 94.1	87.2 90.7
(3) I have lots of friends	its even though they may not be my menus	65. <i>1</i> 71.4	95.0 90.0	92.6 85.2	91.9 89.7	87.4 87.9	94.1	90.7
(4) having different kinds of students in m	v class helps me get along with everyone	57.1	90.0	81.5	77.6	71.8	92.3 82.7	77.3
(5) you have to get along even with stude		42.9	40.0	40.7	50.9	48.8	57.4	53.3
(6) I sometimes wish I were different than	· ·	0.0	25.0	18.5	35.5	33.9	39.5	36.8
STUDENT' PERCEPTION OF THEIR OW								
(1) I know that people think a lot of me	V STATUS WITHIN THE SCHOOL	71.4	75.0	74.1	70.6	63.2	69.0	66.1
(2) people come to me for help		57.1	85.0	77.8	55.1	42.3	65.2	54.0
(3) I feel important		57.1	75.0	70.4	63.3	60.1	63.4	61.8
(4) people credit me for what I can do		83.3	73.7	76.0	70.8	65.3	73.3	69.3
(5) teachers ask me to help out		57.1	60.0	59.3	48.7	44.9	52.0	48.5
(6) people think I can do a lot of things		60.0	80.0	76.0	71.0	69.2	69.4	69.3
STUDENTS' PERCEPTION OF TEACHER	RS							
(1) teachers treat me fairly in class		85.7	100.0	96.3	83.1	75.8	85.9	80.9
(2) teachers listen to what I have to say		71.4	90.0	85.2	77.1	69.9	79.6	74.8
(3) teachers are usually fair		100.0	90.0	92.6	78.1	71.1	78.5	74.9
(4) teachers give me the marks I deserve		83.3	85.0	84.6	77.4	73.8	82.8	78.4
(5) teachers help me to do my best		42.9	90.0	77.8	73.5	69.3	78.3	73.9
(6) I like my teachers		83.3	95.0	92.3	81.4	70.9	84.3	77.7
SAFETY AND SECURITY			400.0	00.0	00.0	70.0	00.0	00.0
(1) I feel safe from personal harm		57.1	100.0	88.9	82.6	78.8	83.0	80.9
(2) I'm afraid I might be hurt		16.7	0.0	4.0	9.2	9.2	8.4	9.0
(3) Students seem to hurt each other a lot		28.6	10.0	14.8	24.8	25.5	24.8	25.2
(4) Students pick on each other all the tim	c	40.0	30.0	32.0	40.4	43.7	46.1	45.1

Schools with 5 or fewer students will not be displayed.

Modification Time: Modification Date: 3/30/2004 9:45:41AM



(All values are percent agreeing with statements.)

District 10 - Avalon East

Number of Students

Only and 111 044	Manual Based Carriand link Manual Based				Number of Students			
School #: 311	Mount Pearl Senior High, Mount Pearl		[N=159]		[N=1,793]	1]	N=6,028]	
SCHOOL IS A PLACE WHERE			SCHOOL			P	ROVINCE	
STUDENT SATISFACTION		Males	Females	<u>Total</u>	DISTRICT	Males	Females	Total
(1) I like to be		52.6	58.4	55.5	61.1	49.1	64.0	56.6
(2) I get enjoyment		41.8	57.0	49.4	54.3	44.8	54.6	49.8
(3) I feel great		45.6	60.3	52.9	54.4	42.6	53.5	48.3
(4) I really like to go		31.2	40.0	35.7	43.2	33.3	43.4	38.5
(5) learning is a lot of fun		36.8	50.0	43.5	44.6	41.2	50.9	46.1
(6) I feel happy		65.4	81.0	73.2	73.7	64.7	76.0	70.4
(7) I feel proud to be a student		55.7	82.3	69.0	70.5	57.3	74.5	66.1
STUDENT DISSATISFACTION								
(1) I feel restless		55.7	46.2	51.0	47.2	52.6	44.9	48.7
(2) there is nothing exciting to do		53.8	34.2	43.9	42.3	52.4	41.2	46.7
(3) I feel bored		59.5	62.8	61.1	58.2	65.3	55.8	60.4
(4) I feel sad		14.5	11.8	13.2	13.9	16.5	14.1	15.3
(5) I feel lonely		13.9	12.8	13.4	13.9	14.7	13.3	14.1
(6) I get upset		23.1	16.9	20.0	22.3	27.7	22.7	25.2
(7) You are bossed around too much		27.8	16.5	22.2	25.1	31.5	23.3	27.4
OPPORTUNITY TO LEARN (1) I am happy with how well I do		57.1	59.5	58.3	70.3	70.0	78.5	74.3
(2) I know the sorts of things I do well		82.1	83.8	82.9	88.0	85.2	89.7	87.4
(3) I know how to cope with the work		76.6	74.7	75.6	75.1	74.3	79.3	76.9
(4) I get satisfaction from the work I do			69.6				79.5 74.5	
· · · ·		55.1		62.4	67.3	60.9		67.8
(5) I feel good about my work		53.2	74.7	63.9	72.6	66.0	79.4	72.7
(6) I can handle my school work		70.9	71.4	71.2	76.7	75.5	80.5	78.0
(7) the work I do is important to me		63.3	68.8	66.0	68.9	61.8	79.6	70.7
EXTENT TO WHICH SCHOOL IS USEFU (1) I like to learn new things	L	91.0	93.6	92.3	87.4	84.3	91.2	87.8
(2) I find my work interesting		46.8	51.3	49.0	53.1	42.9	56.3	49.7
(3) I like all my subjects		42.3	48.8	45.6	45.8	35.6	48.0	41.8
(4) I am genuinely interested in my work		53.8	51.3	52.6	56.4	48.4	62.4	55.5
(5) I learn the things I need to know		67.5	67.1	67.3	69.3	68.5	75.0	71.9
. ,	wn time to discuss what we learned in class	11.5	11.4	11.5	15.3	13.2	19.1	16.2
EXTENT TO WHICH STUDENT IDENTIFI	ES WITH THE SCHOOL							
(1) I learn to get along with other people		86.1	89.9	88.0	87.6	84.5	89.9	87.2
(2) I can get along with most of the stude	nts even though they may not be my friends	93.7	96.3	95.0	91.9	87.4	94.1	90.7
(3) I have lots of friends		87.3	89.7	88.5	89.7	87.9	92.3	90.1
(4) having different kinds of students in m	y class helps me get along with everyone	75.9	87.5	81.8	77.6	71.8	82.7	77.3
(5) you have to get along even with stude	ents you don't like	48.1	56.4	52.3	50.9	48.8	57.4	53.3
(6) I sometimes wish I were different than	l am	36.8	35.9	36.4	35.5	33.9	39.5	36.8
STUDENT' PERCEPTION OF THEIR OW	N STATUS WITHIN THE SCHOOL							
(1) I know that people think a lot of me		69.7	74.4	72.1	70.6	63.2	69.0	66.1
(2) people come to me for help		36.4	58.4	47.4	55.1	42.3	65.2	54.0
(3) I feel important		57.7	61.3	59.5	63.3	60.1	63.4	61.8
(4) people credit me for what I can do		65.8	68.8	67.3	70.8	65.3	73.3	69.3
(5) teachers ask me to help out		41.8	41.8	41.8	48.7	44.9	52.0	48.5
(6) people think I can do a lot of things		65.8	66.3	66.0	71.0	69.2	69.4	69.3
STUDENTS' PERCEPTION OF TEACHER	रड							
(1) teachers treat me fairly in class		79.7	83.8	81.8	83.1	75.8	85.9	80.9
(2) teachers listen to what I have to say		70.9	73.8	72.3	77.1	69.9	79.6	74.8
(3) teachers are usually fair		74.7	81.3	78.0	78.1	71.1	78.5	74.9
(4) teachers give me the marks I deserve		74.4	71.3	72.8	77.4	73.8	82.8	78.4
(5) teachers help me to do my best		64.6	69.6	67.1	73.5	69.3	78.3	73.9
(6) I like my teachers		75.3	78.8	77.1	81.4	70.9	84.3	77.7
SAFETY AND SECURITY (1) I feel safe from personal harm		07.0	00.5	040	90.6	70.0	02.0	00.0
(1) I feel safe from personal harm		87.2	82.5	84.8	82.6	78.8	83.0	80.9
(2) I'm afraid I might be hurt	•	6.4	5.0	5.7	9.2	9.2	8.4	9.0
(3) Students seem to hurt each other a lo		18.2	16.3	17.2	24.8	25.5	24.8	25.2
(4) Students pick on each other all the time	ie	35.9	42.5	39.2	40.4	43.7	46.1	45.1

Schools with 5 or fewer students will not be displayed.

Web Site: http://www.education.gov.nf.ca/sch_rep/2000/index.htm

129

Modification Time: 3/30/2004

Modification Date:



W

Grade Twelve, 2000-01

(All values are percent agreeing with statements.)

District 10 - Avalon East

Number of Students

					Number of Students			
School #: 313	O'Donel High, Mount Pearl		[N=172]		[N=1,793]	1]	N=6,028]	
SCHOOL IS A PLACE WHERE			SCHOOL			Р	ROVINCE	
STUDENT SATISFACTION		Males	Females	<u>Total</u>	DISTRICT	Males	Females	<u>Total</u>
(1) I like to be		63.4	91.6	78.0	61.1	49.1	64.0	56.6
(2) I get enjoyment		53.7	82.1	68.5	54.3	44.8	54.6	49.8
(3) I feel great		51.2	81.0	66.9	54.4	42.6	53.5	48.3
(4) I really like to go		43.4	69.0	56.5	43.2	33.3	43.4	38.5
(5) learning is a lot of fun		51.2	59.8	55.7	44.6	41.2	50.9	46.1
(6) I feel happy		69.5	90.2	79.6	73.7	64.7	76.0	70.4
(7) I feel proud to be a student		67.9	89.3	79.0 78.9	70.5	57.3	76.0 74.5	66.1
STUDENT DISSATISFACTION								
(1) I feel restless		47.0	40.5	43.5	47.2	52.6	44.9	48.7
(2) there is nothing exciting to o	do	32.5	20.2	26.5	42.3	52.4	41.2	46.7
(3) I feel bored		59.0	47.0	52.7	58.2	65.3	55.8	60.4
(4) I feel sad		14.3	7.1	11.1	13.9	16.5	14.1	15.3
(5) I feel lonely		8.4	11.9	10.6	13.9	14.7	13.3	14.1
(6) I get upset		22.9	18.3	20.8	22.3	27.7	22.7	25.2
(7) You are bossed around too	much	29.8	13.1	22.2	25.1	31.5	23.3	27.4
OPPORTUNITY TO LEARN								
(1) I am happy with how well I o	do	72.0	85.7	79.2	70.3	70.0	78.5	74.3
(2) I know the sorts of things I of	do well	93.8	98.8	96.4	88.0	85.2	89.7	87.4
(3) I know how to cope with the	work	75.0	79.5	77.6	75.1	74.3	79.3	76.9
(4) I get satisfaction from the w	ork I do	65.9	86.7	76.2	67.3	60.9	74.5	67.8
(5) I feel good about my work		75.9	89.0	82.7	72.6	66.0	79.4	72.7
(6) I can handle my school worl	k	79.8	86.7	82.9	76.7	75.5	80.5	78.0
(7) the work I do is important to		75.9	91.6	83.4	68.9	61.8	79.6	70.7
EXTENT TO WHICH SCHOOL	IS USEFUL							
(1) I like to learn new things		92.9	100.0	95.9	87.4	84.3	91.2	87.8
(2) I find my work interesting		55.4	65.9	60.7	53.1	42.9	56.3	49.7
(3) I like all my subjects		39.8	60.2	49.4	45.8	35.6	48.0	41.8
(4) I am genuinely interested in	my work	63.9	67.9	66.3	56.4	48.4	62.4	55.5
(5) I learn the things I need to k	now	83.1	79.8	81.2	69.3	68.5	75.0	71.9
(6) my friends and I get together	er on our own time to discuss what we learned in class	13.1	16.7	15.2	15.3	13.2	19.1	16.2
EXTENT TO WHICH STUDENT	IDENTIFIES WITH THE SCHOOL							
(1) I learn to get along with other	er people	90.0	94.0	91.6	87.6	84.5	89.9	87.2
(2) I can get along with most of	the students even though they may not be my friends	83.1	97.6	90.6	91.9	87.4	94.1	90.7
(3) I have lots of friends		89.0	86.7	87.5	89.7	87.9	92.3	90.1
(4) having different kinds of stu-	dents in my class helps me get along with everyone	72.6	90.5	81.3	77.6	71.8	82.7	77.3
(5) you have to get along even	with students you don't like	55.4	65.5	60.6	50.9	48.8	57.4	53.3
(6) I sometimes wish I were diff	erent than I am	29.8	34.5	31.6	35.5	33.9	39.5	36.8
	THEIR OWN STATUS WITHIN THE SCHOOL							
(1) I know that people think a lo	ot of me	71.1	74.7	73.2	70.6	63.2	69.0	66.1
(2) people come to me for help		51.9	72.6	62.5	55.1	42.3	65.2	54.0
(3) I feel important		57.1	75.0	66.1	63.3	60.1	63.4	61.8
(4) people credit me for what I		75.9	83.3	79.4	70.8	65.3	73.3	69.3
(5) teachers ask me to help out		52.4	57.1	53.8	48.7	44.9	52.0	48.5
(6) people think I can do a lot o	f things	70.2	82.1	76.6	71.0	69.2	69.4	69.3
STUDENTS' PERCEPTION OF		20.4	04.0	00.0	00.4	75.0	05.0	00.0
(1) teachers treat me fairly in cl		83.1	94.0	88.8	83.1	75.8	85.9	80.9
(2) teachers listen to what I hav	ve to say	81.0	90.5	86.0	77.1	69.9	79.6	74.8
(3) teachers are usually fair	Liver	84.0	85.5	85.0	78.1	71.1	78.5	74.9
(4) teachers give me the marks		81.7	90.5	86.4	77.4	73.8	82.8	78.4
(5) teachers help me to do my l	pest	80.7	85.7	83.5	73.5	69.3	78.3	73.9
(6) I like my teachers		81.0	95.2	88.3	81.4	70.9	84.3	77.7
SAFETY AND SECURITY	rm	00.7	on 2	0E 2	92.6	70.0	92.0	00.0
(1) I feel safe from personal had(2) I'm afraid I might be hurt		80.7	89.3	85.3 7.1	82.6	78.8	83.0	80.9
(3) Students seem to hurt each	other a lot	6.1	8.4 16.0		9.2	9.2 25.5	8.4	9.0
(4) Students pick on each other		29.8	16.9	22.9	24.8	25.5	24.8	25.2 45.1
(+) Students pick on each other	an are and	45.8	41.0	42.6	40.4	43.7	46.1	45.1

Schools with 5 or fewer students will not be displayed.

3/30/2004

Modification Date:

9:45:41AM

Modification Time:

Web Site: http://www.education.gov.nf.ca/sch_rep/2000/index.htm



Grade Twelve, 2000-01

(All values are percent agreeing with statements.)

District 10 - Avalon East

Number of Students

School #: 347	Prince of Wales Collegiate, St. John's				Transor or olddonlo			
			[N=177]		[N=1,793]	1]	N=6,028]	
SCHOOL IS A PLACE WHERE						_		
		Malaa	SCHOOL	Tatal	DICTRICT		ROVINCE	Tatal
STUDENT SATISFACTION (1) I like to be		66.7	Females 72.2	<u>Total</u> 69.4	<u>DISTRICT</u> 61.1	<u>Males</u> 49.1	Females 64.0	<u>Total</u> 56.6
(2) I get enjoyment		62.9	76.9	69.0	54.3	44.8	54.6	49.8
(3) I feel great		65.2	72.2	67.4	54.4	42.6	53.5	48.3
(4) I really like to go		52.8	58.0	55.2	43.2	33.3	43.4	38.5
(5) learning is a lot of fun		59.6	47.4	53.2	44.6	41.2	50.9	46.1
(6) I feel happy		81.8	82.1	80.6	73.7	64.7	76.0	70.4
(7) I feel proud to be a student		73.9	85.0	78.5	70.5	57.3	74.5	66.1
STUDENT DISSATISFACTION								
(1) I feel restless		33.3	41.3	38.6	47.2	52.6	44.9	48.7
(2) there is nothing exciting to do		46.1	32.1	40.2	42.3	52.4	41.2	46.7
(3) I feel bored		47.2	45.0	46.8	58.2	65.3	55.8	60.4
(4) I feel sad		11.2	13.9	12.2	13.9	16.5	14.1	15.3
(5) I feel lonely(6) I get upset		8.0 16.1	10.1 20.5	9.4 18.9	13.9 22.3	14.7 27.7	13.3 22.7	14.1 25.2
(7) You are bossed around too much		16.1	22.5	20.2	25.1	31.5	23.3	27.4
()								
OPPORTUNITY TO LEARN								
(1) I am happy with how well I do		65.2	87.3	75.6	70.3	70.0	78.5	74.3
(2) I know the sorts of things I do well(3) I know how to cope with the work		88.5 78.9	93.8 75.0	91.3 76.4	88.0 75.1	85.2 74.3	89.7 79.3	87.4 76.9
(4) I get satisfaction from the work I do		68.2	86.4	76.3	67.3	60.9	74.5	67.8
(5) I feel good about my work		75.0	86.1	78.9	72.6	66.0	79.4	72.7
(6) I can handle my school work		82.8	76.6	79.2	76.7	75.5	80.5	78.0
(7) the work I do is important to me		73.9	74.7	73.1	68.9	61.8	79.6	70.7
EXTENT TO WHICH SCHOOL IS USEF (1) I like to learn new things	FUL	00.0	00.0	89.0	87.4	04.2	04.0	07.0
(2) I find my work interesting		88.8 63.6	88.8 62.0	62.0	67.4 53.1	84.3 42.9	91.2 56.3	87.8 49.7
(3) I like all my subjects		51.1	55.6	52.6	45.8	35.6	48.0	41.8
(4) I am genuinely interested in my wor	k	67.8	62.8	64.5	56.4	48.4	62.4	55.5
(5) I learn the things I need to know		72.7	71.6	71.1	69.3	68.5	75.0	71.9
(6) my friends and I get together on our	own time to discuss what we learned in class	20.0	12.5	17.2	15.3	13.2	19.1	16.2
EXTENT TO WHICH STUDENT IDENTI	FIES WITH THE SCHOOL							
(1) I learn to get along with other people		92.1	91.4	92.0	87.6	84.5	89.9	87.2
	dents even though they may not be my friends	96.6	96.3	95.4	91.9	87.4	94.1	90.7
(3) I have lots of friends		91.0	92.4	91.3	89.7	87.9	92.3	90.1
· ·	my class helps me get along with everyone	81.1	96.3	87.4	77.6	71.8	82.7	77.3
(5) you have to get along even with stud	•	55.7	53.2	55.0	50.9	48.8	57.4	53.3
(6) I sometimes wish I were different that	an i am	31.1	29.1	31.2	35.5	33.9	39.5	36.8
STUDENT' PERCEPTION OF THEIR O	WN STATUS WITHIN THE SCHOOL							
(1) I know that people think a lot of me		73.0	76.6	74.1	70.6	63.2	69.0	66.1
(2) people come to me for help		53.3	65.8	59.0	55.1	42.3	65.2	54.0
(3) I feel important		73.0	68.8	69.4	63.3	60.1	63.4	61.8
(4) people credit me for what I can do(5) teachers ask me to help out		73.0 54.4	86.3 48.8	78.0 51.1	70.8 48.7	65.3 44.9	73.3 52.0	69.3 48.5
(6) people think I can do a lot of things		78.9	75.6	76.7	71.0	69.2	69.4	69.3
(-,								
STUDENTS' PERCEPTION OF TEACH	ERS		co =	00.0	22.4		0= 6	00 -
(1) teachers treat me fairly in class	,	89.9	88.6	89.0	83.1	75.8	85.9 70.6	80.9
(2) teachers listen to what I have to say(3) teachers are usually fair	,	85.2 83.9	90.0 84.6	86.0 84.0	77.1 78.1	69.9 71.1	79.6 78.5	74.8 74.9
(4) teachers give me the marks I deserve	ve	82.2	85.0	82.8	77.4	73.8	82.8	78.4
(5) teachers help me to do my best		77.3	78.8	76.7	73.5	69.3	78.3	73.9
(6) I like my teachers		85.6	92.5	87.9	81.4	70.9	84.3	77.7
SAFETY AND SECURITY								
(1) I feel safe from personal harm		85.6	90.0	87.4	82.6	78.8	83.0	80.9
(2) I'm afraid I might be hurt		16.7	3.8	11.6	9.2	9.2	8.4	9.0
(3) Students seem to hurt each other a	lot	20.0	19.0	21.4	24.8	25.5	24.8	25.2
(4) Students pick on each other all the t	time	31.1	22.8	28.9	40.4	43.7	46.1	45.1

Schools with 5 or fewer students will not be displayed.

131

Modification Time: 3/30/2004 Modification Date: 9:45:41AM



(All values are percent agreeing with statements.)

District 10 - Avalon East

Number of Students

Oak a al #2 000	Over an Elizabeth Beringel High Footen				Number of Students			
School #: 302	Queen Elizabeth Regional High, Foxtrap		[N=209]		[N=1,793]	[1	N=6,028]	
SCHOOL IS A PLACE WHERE			SCHOOL			F	ROVINCE	
STUDENT SATISFACTION		Males	Females	<u>Total</u>	DISTRICT	Males	Females	Total
(1) I like to be		29.6	53.2	42.0	61.1	49.1	64.0	56.6
(2) I get enjoyment		27.1	38.3	33.0	54.3	44.8	54.6	49.8
(3) I feel great		27.8	48.6	38.8	54.4	42.6	53.5	48.3
(4) I really like to go		22.7	33.0	28.1	43.2	33.3	43.4	38.5
(5) learning is a lot of fun		24.0	40.6	32.7	44.6	41.2	50.9	46.1
(6) I feel happy		53.1	72.2	63.2	73.7	64.7	76.0	70.4
(7) I feel proud to be a student		44.3	77.1	61.7	70.5	57.3	74.5	66.1
STUDENT DISSATISFACTION								
(1) I feel restless		59.2	51.4	55.1	47.2	52.6	44.9	48.7
(2) there is nothing exciting to do		62.6	58.3	60.4	42.3	52.4	41.2	46.7
(3) I feel bored		74.5	65.1	69.6	58.2	65.3	55.8	60.4
(4) I feel sad		11.7	23.4	17.9	13.9	16.5	14.1	15.3
(5) I feel lonely		12.5	22.2	17.6	13.9	14.7	13.3	14.1
(6) I get upset		24.2	30.6	27.6	22.3	27.7	22.7	25.2
(7) You are bossed around too much		28.4	26.6	27.5	25.1	31.5	23.3	27.4
OPPORTUNITY TO LEARN (1) I am happy with how well I do		56.1	68.5	62.6	70.3	70.0	78.5	74.3
(2) I know the sorts of things I do well		77.6	85.3	81.6	88.0	85.2	89.7	87.4
(3) I know how to cope with the work		64.3	77.1	71.0	75.1	74.3	79.3	76.9
(4) I get satisfaction from the work I do		52.0					79.5 74.5	
			64.8	58.6	67.3	60.9		67.8
(5) I feel good about my work		58.3	72.2	65.7	72.6	66.0	79.4	72.7
(6) I can handle my school work		63.8	76.9	70.8	76.7	75.5	80.5	78.0
(7) the work I do is important to me		46.3	74.1	61.1	68.9	61.8	79.6	70.7
EXTENT TO WHICH SCHOOL IS USEFU (1) I like to learn new things	JL	72.6	89.0	81.4	87.4	84.3	91.2	87.8
(2) I find my work interesting		31.6	51.4	42.0	53.1	42.9	56.3	49.7
(3) I like all my subjects		27.8	46.8	37.9	45.8	35.6	48.0	41.8
(4) I am genuinely interested in my work		32.7	59.8	46.8	56.4	48.4	62.4	55.5
(5) I learn the things I need to know		49.5	75.9	63.4	69.3	68.5	75.0	71.9
. ,	own time to discuss what we learned in class	10.2	11.9	11.1	15.3	13.2	19.1	16.2
EXTENT TO WHICH STUDENT IDENTIF	IES WITH THE SCHOOL							
(1) I learn to get along with other people		78.6	79.6	79.1	87.6	84.5	89.9	87.2
(2) I can get along with most of the stude	ents even though they may not be my friends	86.9	91.7	89.4	91.9	87.4	94.1	90.7
(3) I have lots of friends		91.8	88.1	89.9	89.7	87.9	92.3	90.1
(4) having different kinds of students in n	ny class helps me get along with everyone	62.9	81.7	72.8	77.6	71.8	82.7	77.3
(5) you have to get along even with stude	ents you don't like	31.6	57.8	45.6	50.9	48.8	57.4	53.3
(6) I sometimes wish I were different than	n I am	28.7	41.3	35.5	35.5	33.9	39.5	36.8
STUDENT' PERCEPTION OF THEIR OW	N STATUS WITHIN THE SCHOOL							
(1) I know that people think a lot of me		50.5	61.1	56.1	70.6	63.2	69.0	66.1
(2) people come to me for help		32.0	67.6	50.7	55.1	42.3	65.2	54.0
(3) I feel important		49.5	58.7	54.4	63.3	60.1	63.4	61.8
(4) people credit me for what I can do		64.6	60.6	62.4	70.8	65.3	73.3	69.3
(5) teachers ask me to help out		29.5	40.4	35.3	48.7	44.9	52.0	48.5
(6) people think I can do a lot of things		63.8	69.2	66.7	71.0	69.2	69.4	69.3
STUDENTS' PERCEPTION OF TEACHE	RS							
(1) teachers treat me fairly in class		77.3	79.8	78.6	83.1	75.8	85.9	80.9
(2) teachers listen to what I have to say		70.4	72.5	71.5	77.1	69.9	79.6	74.8
(3) teachers are usually fair		71.9	78.0	75.1	78.1	71.1	78.5	74.9
(4) teachers give me the marks I deserve		67.0	81.7	74.8	77.4	73.8	82.8	78.4
(5) teachers help me to do my best		68.8	75.9	72.5	73.5	69.3	78.3	73.9
(6) I like my teachers		61.5	86.1	74.5	81.4	70.9	84.3	77.7
SAFETY AND SECURITY (1) I feel safe from personal harm		67.4	69.7	69 6	92 E	78.8	83.0	80 O
(1) Treef safe from personal narm (2) I'm afraid I might be hurt				68.6	82.6			80.9
(2) I'm arraid I might be nurt (3) Students seem to hurt each other a lo	at the state of th	7.4	12.0	9.9 45.1	9.2	9.2	8.4	9.0
(4) Students seem to numerach other all the tir		43.2	46.8	45.1	24.8	25.5	24.8	25.2
(+) Students plok on each other all the til	ne e	55.8	61.1	58.6	40.4	43.7	46.1	45.1

Schools with 5 or fewer students will not be displayed.

3/30/2004

Modification Date:

9:45:41AM

Modification Time:

Web Site: http://www.education.gov.nf.ca/sch_rep/2000/index.htm



(All values are percent agreeing with statements.)

District 10 - Avalon East

Number of Students

O-h 1 //- 050	Ot Jahra Danasa Ot Jahrah				Number of Students			
School #: 350	St. John Bosco, St. John's		[N=25]		[N=1,793]	1]	N=6,028]	
SCHOOL IS A PLACE WHERE			SCHOOL			P	ROVINCE	
STUDENT SATISFACTION		Males	Females	<u>Total</u>	DISTRICT	Males	Females	Total
(1) I like to be		28.6	47.1	40.0	61.1	49.1	64.0	56.6
(2) I get enjoyment		28.6	35.3	32.0	54.3	44.8	54.6	49.8
(3) I feel great		14.3	47.1	36.0	54.4	42.6	53.5	48.3
(4) I really like to go		14.3	41.2	32.0	43.2	33.3	43.4	38.5
(5) learning is a lot of fun		28.6	41.2	36.0	44.6	41.2	50.9	46.1
(6) I feel happy		33.3	64.7	54.2	73.7	64.7	76.0	70.4
(7) I feel proud to be a student		16.7	76.5	58.3	70.5	57.3	74.5	66.1
STUDENT DISSATISFACTION								
(1) I feel restless		33.3	43.8	39.1	47.2	52.6	44.9	48.7
(2) there is nothing exciting to do		42.9	41.2	40.0	42.3	52.4	41.2	46.7
(3) I feel bored		57.1	52.9	56.0	58.2	65.3	55.8	60.4
(4) I feel sad		14.3	0.0	8.0	13.9	16.5	14.1	15.3
(5) I feel lonely		0.0	11.8	12.0	13.9	14.7	13.3	14.1
(6) I get upset		16.7	23.5	25.0	22.3	27.7	22.7	25.2
(7) You are bossed around too much	1	16.7	11.8	16.7	25.1	31.5	23.3	27.4
OPPORTUNITY TO LEARN (1) I am happy with how well I do		42.9	87.5	75.0	70.3	70.0	78.5	74.3
(2) I know the sorts of things I do well	II.	71.4	82.4	80.0	88.0	85.2	89.7	87.4
(3) I know how to cope with the work		83.3	88.2	83.3	75.1	74.3	79.3	76.9
(4) I get satisfaction from the work I d		14.3	76.5	60.0	67.3	60.9	79.5 74.5	67.8
· · · ·	10							
(5) I feel good about my work		28.6	94.1	76.0	72.6	66.0	79.4	72.7
(6) I can handle my school work		42.9	88.2	72.0	76.7	75.5	80.5	78.0
(7) the work I do is important to me		28.6	76.5	60.0	68.9	61.8	79.6	70.7
EXTENT TO WHICH SCHOOL IS US (1) I like to learn new things	EFUL	57.1	82.4	72.0	87.4	84.3	91.2	87.8
(2) I find my work interesting		28.6	43.8	37.5	53.1	42.9	56.3	49.7
(3) I like all my subjects		28.6	64.7	52.0	45.8	35.6	48.0	41.8
(4) I am genuinely interested in my w	vork	28.6	87.5	66.7	56.4	48.4	62.4	55.5
(5) I learn the things I need to know	NOTICE TO A STATE OF THE STATE	42.9	76.5	68.0	69.3	68.5	75.0	71.9
. ,	our own time to discuss what we learned in class	14.3	5.9	8.0	15.3	13.2	19.1	16.2
EXTENT TO WHICH STUDENT IDEN								
(1) I learn to get along with other peo		57.1	82.4	72.0	87.6	84.5	89.9	87.2
· · · · · · · · · · · · · · · · · · ·	tudents even though they may not be my friends	71.4	82.4	76.0	91.9	87.4	94.1	90.7
(3) I have lots of friends	adding even alleagh alley may her se my mende	85.7	76.5	80.0	89.7	87.9	92.3	90.1
()	in my class helps me get along with everyone	20.0	64.7	52.2	77.6	71.8	82.7	77.3
(5) you have to get along even with s		42.9	52.9	52.0	50.9	48.8	57.4	53.3
(6) I sometimes wish I were different	•	20.0	23.5	26.1	35.5	33.9	39.5	36.8
(1) I know that people think a lot of m	OWN STATUS WITHIN THE SCHOOL	40.0	17 1	44.0	70.6	62.2	60.0	66.4
	ie –	42.9	47.1	44.0	70.6	63.2	69.0	66.1
(2) people come to me for help		16.7	70.6	58.3	55.1	42.3	65.2	54.0
(3) I feel important		16.7	50.0	39.1	63.3	60.1	63.4	61.8
(4) people credit me for what I can do	0	33.3	58.8	52.2	70.8	65.3	73.3	69.3
(5) teachers ask me to help out	70	28.6	70.6	56.0	48.7	44.9	52.0	48.5
(6) people think I can do a lot of thing	gs	40.0	52.9	52.2	71.0	69.2	69.4	69.3
STUDENTS' PERCEPTION OF TEAC (1) teachers treat me fairly in class	CHERS	66.7	76.5	70.8	83.1	75.8	85.9	80.9
(2) teachers listen to what I have to s	eav.	42.9	82.4	68.0	77.1	69.9	79.6	74.8
(3) teachers are usually fair	,	71.4	62.4 75.0	70.8	77.1 78.1	71.1	79.6 78.5	74.6 74.9
(4) teachers give me the marks I des	erve	71.4 42.9	75.0 76.5	70.8 68.0	76.1 77.4	73.8	76.5 82.8	74.9 78.4
(5) teachers help me to do my best	ei ve							
(6) I like my teachers		50.0 57.1	70.6 82.4	66.7 72.0	73.5 81.4	69.3 70.9	78.3 84.3	73.9 77.7
		57.1	02.4	12.0	01.4	10.3	04.3	11.1
SAFETY AND SECURITY (1) I feel safe from personal harm		57.1	82.4	72.0	82.6	78.8	83.0	80.9
(2) I'm afraid I might be hurt		0.0	5.9	8.0	9.2	9.2	8.4	9.0
(3) Students seem to hurt each other	r a lot	14.3	17.6	20.0	24.8	25.5	24.8	25.2
(4) Students pick on each other all th		14.3	47.1	40.0	40.4	43.7	46.1	45.1

Schools with 5 or fewer students will not be displayed.

Modification Time: 3/30/2004 Modification Date: 9:45:41AM Web Site: http://www.education.gov.nf.ca/sch_rep/2000/index.htm



(All values are percent agreeing with statements.)

District 10 - Avalon East

Number of Students

134

School #: 354 St. Kevin's High, St. John's [N=78] [N=1,793] [N=6,028]	
SCHOOL SCHOOL SCHOOL SCHOOL SCHOOL STUDENT SATISFACTION Males Females Total DISTRICT Males Females School Males Females	
(1) I like to be 55.0 70.3 61.5 61.1 49.1 64.0 (2) I get enjoyment 40.0 59.5 48.7 54.3 44.8 54.6 (3) I feel great 38.5 64.9 50.6 54.4 42.6 53.5 (4) I really like to go 35.0 44.4 39.0 43.2 33.3 43.4 (5) learning is a lot of fun 27.5 40.5 33.3 44.6 41.2 50.9 (6) I feel happy 62.5 88.9 75.3 73.7 64.7 76.0 (7) I feel proud to be a student 50.0 91.9 69.2 70.5 57.3 74.5 STUDENT DISSATISFACTION (1) I feel restless 57.5 48.6 53.8 47.2 52.6 44.9 (2) there is nothing exciting to do 50.0 27.8 40.3 42.3 52.4 41.2	
(2) I get enjoyment 40.0 59.5 48.7 54.3 44.8 54.6 (3) I feel great 38.5 64.9 50.6 54.4 42.6 53.5 (4) I really like to go 35.0 44.4 39.0 43.2 33.3 43.4 (5) learning is a lot of fun 27.5 40.5 33.3 44.6 41.2 50.9 (6) I feel happy 62.5 88.9 75.3 73.7 64.7 76.0 (7) I feel proud to be a student 50.0 91.9 69.2 70.5 57.3 74.5 STUDENT DISSATISFACTION (1) I feel restless 57.5 48.6 53.8 47.2 52.6 44.9 (2) there is nothing exciting to do 50.0 27.8 40.3 42.3 52.4 41.2	<u>Total</u>
(3) I feel great (3) I feel great (3) I feel great (4) I really like to go (5) learning is a lot of fun (5) learning is a lot of fun (6) I feel happy (6) I feel happy (7) I feel proud to be a student STUDENT DISSATISFACTION (1) I feel restless (2) there is nothing exciting to do 38.5 64.9 50.6 54.4 42.6 53.5 54.4 42.6 53.5 55.6 44.4 39.0 43.2 33.3 44.6 41.2 50.9 66.7 76.0 76.0 76.0 76.0 76.0 76.0 76.0	56.6
(4) I really like to go 35.0 44.4 39.0 43.2 33.3 43.4 (5) learning is a lot of fun 27.5 40.5 33.3 44.6 41.2 50.9 (6) I feel happy 62.5 88.9 75.3 73.7 64.7 76.0 (7) I feel proud to be a student 50.0 91.9 69.2 70.5 57.3 74.5 STUDENT DISSATISFACTION (1) I feel restless 57.5 48.6 53.8 47.2 52.6 44.9 (2) there is nothing exciting to do 50.0 27.8 40.3 42.3 52.4 41.2	49.8
(5) learning is a lot of fun 27.5 40.5 33.3 44.6 41.2 50.9 (6) I feel happy 62.5 88.9 75.3 73.7 64.7 76.0 (7) I feel proud to be a student 50.0 91.9 69.2 70.5 57.3 74.5 STUDENT DISSATISFACTION (1) I feel restless 57.5 48.6 53.8 47.2 52.6 44.9 (2) there is nothing exciting to do 50.0 27.8 40.3 42.3 52.4 41.2	48.3
(6) I feel happy 62.5 88.9 75.3 73.7 64.7 76.0 (7) I feel proud to be a student 50.0 91.9 69.2 70.5 57.3 74.5 STUDENT DISSATISFACTION (1) I feel restless 57.5 48.6 53.8 47.2 52.6 44.9 (2) there is nothing exciting to do 50.0 27.8 40.3 42.3 52.4 41.2	38.5
(7) I feel proud to be a student 50.0 91.9 69.2 70.5 57.3 74.5 STUDENT DISSATISFACTION (1) I feel restless 57.5 48.6 53.8 47.2 52.6 44.9 (2) there is nothing exciting to do 50.0 27.8 40.3 42.3 52.4 41.2	46.1
STUDENT DISSATISFACTION (1) I feel restless 57.5 48.6 53.8 47.2 52.6 44.9 (2) there is nothing exciting to do 50.0 27.8 40.3 42.3 52.4 41.2	70.4
(1) I feel restless 57.5 48.6 53.8 47.2 52.6 44.9 (2) there is nothing exciting to do 50.0 27.8 40.3 42.3 52.4 41.2	66.1
(2) there is nothing exciting to do 50.0 27.8 40.3 42.3 52.4 41.2	40.7
	48.7 46.7
(3) 1160 160 160 160 160 160 160 160 160 16	60.4
(3) I feel bored 64.9 44.4 55.4 58.2 65.3 55.8 (4) I feel sad 15.0 8.1 11.5 13.9 16.5 14.1	15.3
(5) I feel lonely 7.7 5.4 6.5 13.9 14.7 13.3	14.1
(6) I get upset 20.0 13.5 16.7 22.3 27.7 22.7	25.2
(7) You are bossed around too much 20.5 18.9 19.5 25.1 31.5 23.3	27.4
OPPORTUNITY TO LEARN (1) I am happy with how well I do 55.0 75.7 64.1 70.3 70.0 78.5	74.3
(2) I know the sorts of things I do well 72.5 97.3 84.6 88.0 85.2 89.7	87.4
(3) I know how to cope with the work 65.0 81.1 71.8 75.1 74.3 79.3	76.9
(4) Light satisfaction from the work Lido 53.8 81.1 66.2 67.3 60.9 74.5	67.8
(5) I feel good about my work 50.0 78.4 62.8 72.6 66.0 79.4	72.7
(6) I can handle my school work 71.8 81.1 75.3 76.7 75.5 80.5	78.0
(7) the work I do is important to me 52.5 78.4 65.4 68.9 61.8 79.6	70.7
EXTENT TO WHICH SCHOOL IS USEFUL	
(1) I like to learn new things 77.5 100.0 88.5 87.4 84.3 91.2	87.8
(2) I find my work interesting 48.7 64.9 55.8 53.1 42.9 56.3	49.7
(3) I like all my subjects 27.5 43.2 34.6 45.8 35.6 48.0	41.8
(4) I am genuinely interested in my work 42.5 56.8 48.7 56.4 48.4 62.4	55.5
(5) I learn the things I need to know 62.5 81.1 71.8 69.3 68.5 75.0	71.9
(6) my friends and I get together on our own time to discuss what we learned in class 15.0 11.1 13.0 15.3 13.2 19.1	16.2
EXTENT TO WHICH STUDENT IDENTIFIES WITH THE SCHOOL	07.0
(1) I learn to get along with other people 77.5 91.7 84.4 87.6 84.5 89.9	87.2
(2) I can get along with most of the students even though they may not be my friends 82.5 100.0 91.0 91.9 87.4 94.1 (3) I have lots of friends 87.5 97.3 92.3 89.7 87.9 92.3	90.7
	90.1
(4) having different kinds of students in my class helps me get along with everyone 74.4 78.4 75.3 77.6 71.8 82.7 (5) you have to get along even with students you don't like 35.0 48.6 41.0 50.9 48.8 57.4	77.3 53.3
(6) I sometimes wish I were different than I am 32.5 36.1 33.8 35.5 33.9 39.5	36.8
	00.0
STUDENT' PERCEPTION OF THEIR OWN STATUS WITHIN THE SCHOOL (1) I know that people think a lot of me 65.0 75.7 69.2 70.6 63.2 69.0	66.1
(2) people come to me for help 22.5 73.0 46.2 55.1 42.3 65.2	54.0
(3) I feel important 65.0 63.9 63.6 63.3 60.1 63.4	61.8
(4) people credit me for what I can do 72.5 75.7 74.4 70.8 65.3 73.3	69.3
(5) teachers ask me to help out 37.5 59.5 48.7 48.7 44.9 52.0	48.5
(6) people think I can do a lot of things 72.5 64.9 67.9 71.0 69.2 69.4	69.3
STUDENTS' PERCEPTION OF TEACHERS	
(1) teachers treat me fairly in class 67.5 86.5 76.9 83.1 75.8 85.9	80.9
(2) teachers listen to what I have to say 66.7 86.5 75.3 77.1 69.9 79.6	74.8
(3) teachers are usually fair 70.0 78.4 74.4 78.1 71.1 78.5	74.9
(4) teachers give me the marks I deserve 65.0 83.8 74.4 77.4 73.8 82.8	78.4
(5) teachers help me to do my best 82.1 86.5 84.4 73.5 69.3 78.3	73.9
(6) I like my teachers 72.5 86.5 79.5 81.4 70.9 84.3	77.7
SAFETY AND SECURITY (4) I for location from a constant location and the constant location and t	60 -
(1) I feel safe from personal harm 80.0 97.2 87.0 82.6 78.8 83.0	80.9
(2) I'm afraid I might be hurt 12.5 2.7 7.7 9.2 9.2 8.4	9.0
(3) Students seem to hurt each other a lot 20.0 16.2 17.9 24.8 25.5 24.8	25.2
(4) Students pick on each other all the time 42.5 35.1 38.5 40.4 43.7 46.1	45.1

Schools with 5 or fewer students will not be displayed.

Modification Time: 3/30/2004 Modification Date: 9:45:41AM Web Site: http://www.education.gov.nf.ca/sch_rep/2000/index.htm



(All values are percent agreeing with statements.)

District 10 - Avalon East

Number of Students

					Number of Students			
School #: 370	Stella Maris Central High, Trepassey		[N=24]		[N=1,793]	1]	N=6,028]	
SCHOOL IS A PLACE WHERE			SCHOOL	_		P	ROVINCE	
STUDENT SATISFACTION		Males	Females	<u>Total</u>	DISTRICT	Males	Females	Total
(1) I like to be		8.3	27.3	17.4	61.1	49.1	64.0	56.6
(2) I get enjoyment		27.3	30.0	28.6	54.3	44.8	54.6	49.8
(3) I feel great		25.0	20.0	22.7	54.4	42.6	53.5	48.3
(4) I really like to go		25.0	20.0	22.7	43.2	33.3	43.4	38.5
(5) learning is a lot of fun		36.4	36.4	36.4	44.6	41.2	50.9	46.1
(6) I feel happy		66.7	90.0	77.3	73.7	64.7	76.0	70.4
(7) I feel proud to be a student		72.7	72.7	72.7	70.5	57.3	74.5	66.1
STUDENT DISSATISFACTION								
(1) I feel restless		50.0	60.0	54.5	47.2	52.6	44.9	48.7
(2) there is nothing exciting to do		46.2	77.8	59.1	42.3	52.4	41.2	46.7
(3) I feel bored		91.7	80.0	86.4	58.2	65.3	55.8	60.4
(4) I feel sad		0.0	0.0	0.0	13.9	16.5	14.1	15.3
(5) I feel lonely		0.0	0.0	0.0	13.9	14.7	13.3	14.1
(6) I get upset		25.0	20.0	22.7	22.3	27.7	22.7	25.2
(7) You are bossed around too m	nuch	25.0	45.5	34.8	25.1	31.5	23.3	27.4
OPPORTUNITY TO LEARN								
(1) I am happy with how well I do		83.3	100.0	91.3	70.3	70.0	78.5	74.3
(2) I know the sorts of things I do		92.3	90.9	91.7	88.0	85.2	89.7	87.4
(3) I know how to cope with the w		100.0	54.5	79.2	75.1	74.3	79.3	76.9
(4) I get satisfaction from the wor	K I do	69.2	63.6	66.7	67.3	60.9	74.5	67.8
(5) I feel good about my work		92.3	70.0	82.6	72.6	66.0	79.4	72.7
(6) I can handle my school work		100.0	63.6	83.3	76.7	75.5	80.5	78.0
(7) the work I do is important to n	ne	69.2	72.7	70.8	68.9	61.8	79.6	70.7
EXTENT TO WHICH SCHOOL IS	USEFUL	00.0	00.0	04.7	07.4	04.0	04.0	07.0
(1) I like to learn new things (2) I find my work interesting		92.3	90.9	91.7 52.2	87.4	84.3	91.2	87.8
(3) I like all my subjects		61.5	40.0		53.1	42.9	56.3	49.7
	ay work	16.7	27.3	21.7	45.8	35.6	48.0	41.8
(4) I am genuinely interested in m		61.5	54.5	58.3	56.4	48.4	62.4	55.5
(5) I learn the things I need to kno(6) my friends and I get together	on our own time to discuss what we learned in class	76.9 15.4	50.0 20.0	65.2 17.4	69.3 15.3	68.5 13.2	75.0 19.1	71.9 16.2
EXTENT TO WHICH STUDENT II	DENTIFIES WITH THE SCHOOL							
(1) I learn to get along with other		92.3	72.7	83.3	87.6	84.5	89.9	87.2
	ne students even though they may not be my friends	100.0	100.0	100.0	91.9	87.4	94.1	90.7
(3) I have lots of friends	to diagonia ovon though they may not be my menae	100.0	100.0	100.0	89.7	87.9	92.3	90.1
* *	ents in my class helps me get along with everyone	69.2	90.0	78.3	77.6	71.8	82.7	77.3
(5) you have to get along even wi		50.0	33.3	42.9	50.9	48.8	57.4	53.3
(6) I sometimes wish I were differ	•	15.4	20.0	17.4	35.5	33.9	39.5	36.8
()		15.4	20.0	17.4	33.3	33.9	39.5	30.0
	EIR OWN STATUS WITHIN THE SCHOOL			00.0			00.5	
(1) I know that people think a lot	or me	75.0	50.0	63.6	70.6	63.2	69.0	66.1
(2) people come to me for help		46.2	81.8	62.5	55.1	42.3	65.2	54.0
(3) I feel important		69.2	80.0	73.9	63.3	60.1	63.4	61.8
(4) people credit me for what I ca	n do	84.6	81.8	83.3	70.8	65.3	73.3	69.3
(5) teachers ask me to help out(6) people think I can do a lot of t	hings	41.7 58.3	63.6 30.0	52.2 45.5	48.7 71.0	44.9 69.2	52.0 69.4	48.5 69.3
STUDENTS' PERCEPTION OF T	·							
(1) teachers treat me fairly in class		58.3	81.8	69.6	83.1	75.8	85.9	80.9
(2) teachers listen to what I have							85.9 79.6	
(2) teachers listen to what I have (3) teachers are usually fair	ıo say	76.9	72.7	75.0	77.1	69.9		74.8
(4) teachers give me the marks I	dosonio	53.8	63.6	58.3	78.1	71.1	78.5	74.9
(4) teachers give me the marks (5) teachers help me to do my be		91.7 54.5	72.7	82.6	77.4 73.5	73.8	82.8	78.4
(6) I like my teachers	અ	54.5 66.7	81.8 70.0	68.2 68.2	73.5 81.4	69.3 70.9	78.3 84.3	73.9 77.7
SAFETY AND SECURITY								
(1) I feel safe from personal harm	1	92.3	80.0	87.0	82.6	78.8	83.0	80.9
(2) I'm afraid I might be hurt	•	0.0	20.0	8.7	9.2	9.2	8.4	9.0
(3) Students seem to hurt each o	ther a lot	16.7	18.2	17.4	24.8	25.5	24.8	25.2
(4) Students pick on each other a		53.8	54.5	54.2	40.4	43.7	46.1	45.1
(., p.o., o., odon outlot o	· · · · · · · · · · · ·	55.5	04.0	UT.L	70.7	70.7	70.1	ŦO. I

Schools with 5 or fewer students will not be displayed.

Web Site: http://www.education.gov.nf.ca/sch_rep/2000/index.htm

135

Modification Time:

3/30/2004

Modification Date:



Grade Twelve, 2000-01

(All values are percent agreeing with statements.)

District 803 - Private Schools

Number of Students

136

School #: 453	Frio C. Lambart All Crada, Churchill Falla		Number of Students				
301001 #. 453	Eric G. Lambert All-Grade, Churchill Falls	[N=10]	1	[N=10]	1]	l=6,028]	
SCHOOL IS A PLACE WHERE	School data with 5 or	fewer studer		reasons of conf		ROVINCE	
STUDENT SATISFACTION		Males Femal		DISTRICT	<u>Males</u>	<u>Females</u>	Total
(1) I like to be		33.3	50.0	50.0	49.1	64.0	56.6
(2) I get enjoyment		66.7	50.0	50.0	44.8	54.6	49.8
(3) I feel great		40.0	44.4	44.4	42.6	53.5	48.3
(4) I really like to go		16.7	30.0	30.0	33.3	43.4	38.5
(5) learning is a lot of fun		50.0	40.0	40.0	41.2	50.9	46.1
(6) I feel happy		66.7	80.0	80.0	64.7	76.0	70.4
(7) I feel proud to be a student		50.0	60.0	60.0	57.3	74.5	66.1
STUDENT DISSATISFACTION							
(1) I feel restless		16.7	30.0	30.0	52.6	44.9	48.7
(2) there is nothing exciting to do		83.3	80.0	80.0	52.4	41.2	46.7
(3) I feel bored		60.0	66.7	66.7	65.3	55.8	60.4
(4) I feel sad		33.3	20.0	20.0	16.5	14.1	15.3
(5) I feel lonely		16.7	10.0	10.0	14.7	13.3	14.1
(6) I get upset		33.3	20.0	20.0	27.7	22.7	25.2
(7) You are bossed around too much		33.3	40.0	40.0	31.5	23.3	27.4
OPPORTUNITY TO LEARN							
(1) I am happy with how well I do		50.0	60.0	60.0	70.0	78.5	74.3
(2) I know the sorts of things I do well		83.3	90.0	90.0	85.2	89.7	87.4
(3) I know how to cope with the work		66.7	80.0	80.0	74.3	79.3	76.9
(4) I get satisfaction from the work I do		50.0	70.0	70.0	60.9	74.5	67.8
(5) I feel good about my work		33.3	60.0	60.0	66.0	79.4	72.7
(6) I can handle my school work		66.7	80.0	80.0	75.5	80.5	78.0
(7) the work I do is important to me		100.0	100.0	100.0	61.8	79.6	70.7
EXTENT TO WHICH SCHOOL IS USEFUL							
(1) I like to learn new things		66.7	80.0	80.0	84.3	91.2	87.8
(2) I find my work interesting		50.0	55.6	55.6	42.9	56.3	49.7
(3) I like all my subjects		50.0	40.0	40.0	35.6	48.0	41.8
(4) I am genuinely interested in my work		60.0	77.8	77.8	48.4	62.4	55.5
(5) I learn the things I need to know		33.3	60.0	60.0	68.5	75.0	71.9
(6) my friends and I get together on our ow	n time to discuss what we learned in class	0.0	0.0	0.0	13.2	19.1	16.2
EXTENT TO WHICH STUDENT IDENTIFIE	S WITH THE SCHOOL						
(1) I learn to get along with other people		83.3	80.0	80.0	84.5	89.9	87.2
(2) I can get along with most of the student	ts even though they may not be my friends	100.0	100.0	100.0	87.4	94.1	90.7
(3) I have lots of friends		100.0	100.0	100.0	87.9	92.3	90.1
(4) having different kinds of students in my	class helps me get along with everyone	66.7	70.0	70.0	71.8	82.7	77.3
(5) you have to get along even with studen	its you don't like	83.3	90.0	90.0	48.8	57.4	53.3
(6) I sometimes wish I were different than I	l am	66.7	60.0	60.0	33.9	39.5	36.8
STUDENT' PERCEPTION OF THEIR OWN (1) I know that people think a lot of me	I STATUS WITHIN THE SCHOOL	50.0	60.0	60.0	63.2	69.0	66.1
(2) people come to me for help		16.7	30.0	30.0	42.3	65.2	54.0
(3) I feel important		50.0	60.0	60.0	60.1	63.4	61.8
(4) people credit me for what I can do		66.7	70.0	70.0	65.3	73.3	69.3
(5) teachers ask me to help out		16.7	20.0	20.0	44.9	52.0	48.5
(6) people think I can do a lot of things		50.0	40.0	40.0	69.2	69.4	69.3
STUDENTS' PERCEPTION OF TEACHER	6						
(1) teachers treat me fairly in class	5	50.0	60.0	60.0	75.0	95.0	90.0
(2) teachers listen to what I have to say		66.7	60.0	60.0	75.8	85.9	80.9 74.8
(3) teachers are usually fair		66.7			69.9	79.6 78.5	74.8
(4) teachers give me the marks I deserve		66.7	70.0 70.0	70.0 70.0	71.1 73.8	78.5 82.8	74.9 78.4
(5) teachers help me to do my best		66.7	70.0	70.0	69.3	78.3	73.9
(6) I like my teachers		50.0	70.0	70.0	70.9	84.3	77.7
,		55.0	70.0	7 0.0	. 0.0	51.5	
SAFETY AND SECURITY (1) I feel safe from personal harm		83.3	70.0	70.0	78.8	83.0	80.9
(2) I'm afraid I might be hurt		0.0	0.0	0.0	9.2	8.4	9.0
(3) Students seem to hurt each other a lot		33.3	30.0	30.0	25.5	24.8	25.2
(4) Students pick on each other all the time		50.0	60.0	60.0	43.7	46.1	45.1
(, = 13221112	-	00.0	55.5	30.0	10.7	10.1	10.1

Schools with 5 or fewer students will not be displayed.

Modification Time: Modification Date: Web Site: http://www.education.gov.nf.ca/sch_rep/2000/index.htm 3/30/2004 9:45:41AM



Grade Twelve, 2000-01

(All values are percent agreeing with statements.)

District 804 - Native Federal Schools

Number of Students

School #: 376	St. Anneway Kegnamogwom, Conne River					
		[N=8]	[N=8]	[]	N=6,028]	
SCHOOL IS A PLACE WHERE	School data with 5 o	r fewer students withheld f SCHOOL	or reasons of conf		ROVINCE	
STUDENT SATISFACTION		Males Females Total	DISTRICT	Males	<u>Females</u>	Total
(1) I like to be		37.5	37.5	49.1	64.0	56.6
(2) I get enjoyment		14.3	14.3	44.8	54.6	49.8
(3) I feel great		25.0	25.0	42.6	53.5	48.3
(4) I really like to go		0.0	0.0	33.3	43.4	38.5
(5) learning is a lot of fun		75.0	75.0	41.2	50.9	46.1
(6) I feel happy		37.5	37.5	64.7	76.0	70.4
(7) I feel proud to be a student		50.0	50.0	57.3	74.5	66.1
STUDENT DISSATISFACTION						
(1) I feel restless		62.5	62.5	52.6	44.9	48.7
(2) there is nothing exciting to do		42.9	42.9	52.4	41.2	46.7
(3) I feel bored		50.0	50.0	65.3	55.8	60.4
(4) I feel sad		28.6	28.6	16.5	14.1	15.3
(5) I feel lonely		37.5	37.5	14.7	13.3	14.1
(6) I get upset		28.6	28.6	27.7	22.7	25.2
(7) You are bossed around too much		50.0	50.0	31.5	23.3	27.4
OPPORTUNITY TO LEARN (1) I am happy with how well I do		50.0	50.0	70.0	78.5	74.3
(2) I know the sorts of things I do well		100.0	100.0	85.2	76.5 89.7	87.4
(3) I know how to cope with the work		75.0	75.0	74.3	79.3	76.9
(4) I get satisfaction from the work I do		50.0	50.0	60.9	79.5 74.5	67.8
· · · -						
(5) I feel good about my work(6) I can handle my school work		75.0	75.0	66.0	79.4	72.7
` ,		71.4	71.4	75.5	80.5	78.0
(7) the work I do is important to me		87.5	87.5	61.8	79.6	70.7
EXTENT TO WHICH SCHOOL IS USEF (1) I like to learn new things	UL	07.5	97 F	04.2	01.2	07.0
(2) I find my work interesting		87.5	87.5	84.3	91.2	87.8
(3) I like all my subjects		37.5 0.0	37.5 0.0	42.9	56.3 48.0	49.7 41.8
(4) I am genuinely interested in my work	,	62.5	62.5	35.6 48.4	46.0 62.4	55.5
(5) I learn the things I need to know	· ·	100.0	100.0	68.5	75.0	71.9
. ,	own time to discuss what we learned in class	12.5	12.5	13.2	19.1	16.2
EVIENT TO WILICH STUDENT IDENTIF	FIES WITH THE SCHOOL					
(1) I learn to get along with other people		25.0	25.0	84.5	89.9	97.2
	ents even though they may not be my friends	87.5	87.5	87.4	94.1	87.2 90.7
(3) I have lots of friends	ents even though they may not be my menus	100.0	100.0	87.4 87.9	92.3	90.7
	my class helps me get along with everyone	50.0	50.0	71.8	92.3 82.7	77.3
(5) you have to get along even with stud		50.0	50.0	48.8	57.4	53.3
(6) I sometimes wish I were different that		62.5	62.5	33.9	39.5	36.8
(0) I sometimes wish I were different the	arri carri	02.3	02.5	33.9	39.3	30.0
STUDENT' PERCEPTION OF THEIR OV (1) I know that people think a lot of me	WN STATUS WITHIN THE SCHOOL	25.0	25.0	63.2	69.0	66.1
(2) people come to me for help		50.0	50.0	42.3	65.2	54.0
(3) I feel important		14.3	14.3	60.1	63.4	61.8
(4) people credit me for what I can do		62.5	62.5	65.3	73.3	69.3
(5) teachers ask me to help out		25.0	25.0	44.9	52.0	48.5
(6) people think I can do a lot of things		62.5	62.5	69.2	69.4	69.3
STUDENTS' PERCEPTION OF TEACHE	ERS					
(1) teachers treat me fairly in class	-110	37.5	37.5	75.8	85.9	80.9
(2) teachers listen to what I have to say		25.0	25.0	69.9	79.6	74.8
(3) teachers are usually fair		25.0	25.0	71.1	78.5	74.9
(4) teachers give me the marks I deserv	re	87.5	87.5	73.8	82.8	78.4
(5) teachers help me to do my best		62.5	62.5	69.3	78.3	73.9
(6) I like my teachers		62.5	62.5	70.9	84.3	77.7
SAFETY AND SECURITY						
(1) I feel safe from personal harm		75.0	75.0	78.8	83.0	80.9
(2) I'm afraid I might be hurt		12.5	12.5	9.2	8.4	9.0
(3) Students seem to hurt each other a l	ot	50.0	50.0	25.5	24.8	25.2
(4) Students pick on each other all the ti	me	37.5	37.5	43.7	46.1	45.1

Schools with 5 or fewer students will not be displayed.

137

Modification Time: 3/30/2004 Modification Date: 9:45:41AM



Grade Twelve, 2000-01

(All values are percent agreeing with statements.)

District 902 - Institutional Schools

Number of Students

Cab a al #1 277	NE Cabaal far tha Doof Ct. Jahala			Number of Students			
School #: 377	Nf School for the Deaf, St. John's	 [N=2]		[N=2]	1]	N=6,028]	
SCHOOL IS A PLACE WHERE	School data with 5 c	or fewer students		r reasons of confi		ROVINCE	
STUDENT SATISFACTION		Males Females	Total	DISTRICT	Males	<u>Females</u>	Total
(1) I like to be		<u>iviales</u> <u>i emales</u>	<u>Total</u>	100.0	49.1	64.0	56.6
(2) I get enjoyment				100.0	44.8	54.6	49.8
(3) I feel great				100.0	42.6	53.5	48.3
(4) I really like to go				50.0	33.3	43.4	38.5
(5) learning is a lot of fun				100.0	41.2	50.9	46.1
(6) I feel happy				50.0	64.7	76.0	70.4
(7) I feel proud to be a student				100.0	57.3	74.5	66.1
STUDENT DISSATISFACTION							
(1) I feel restless				100.0	52.6	44.9	48.7
(2) there is nothing exciting to do				0.0	52.4	41.2	46.7
(3) I feel bored				50.0	65.3	55.8	60.4
(4) I feel sad				0.0	16.5	14.1	15.3
(5) I feel lonely				50.0	14.7	13.3	14.1
(6) I get upset(7) You are bossed around too much				50.0 50.0	27.7 31.5	22.7 23.3	25.2 27.4
OPPORTUNITY TO LEARN				55.6	00	20.0	
(1) I am happy with how well I do				100.0	70.0	78.5	74.3
(2) I know the sorts of things I do well				0.0	85.2	89.7	87.4
(3) I know how to cope with the work				100.0	74.3	79.3	76.9
(4) I get satisfaction from the work I do				100.0	60.9	74.5	67.8
(5) I feel good about my work				100.0	66.0	79.4	72.7
(6) I can handle my school work							
(7) the work I do is important to me				100.0 100.0	75.5 61.8	80.5 79.6	78.0 70.7
(7) the work rad is important to me				100.0	01.0	79.0	70.7
EXTENT TO WHICH SCHOOL IS USEF (1) I like to learn new things	UL			100.0	04.2	91.2	07.0
(2) I find my work interesting				100.0 50.0	84.3 42.9	56.3	87.8 49.7
(3) I like all my subjects				50.0	35.6	48.0	41.8
(4) I am genuinely interested in my work	•			50.0	48.4	62.4	55.5
(5) I learn the things I need to know	`			50.0	68.5	75.0	71.9
. ,	own time to discuss what we learned in class			50.0	13.2	19.1	16.2
EXTENT TO WHICH STUDENT IDENTIF	FIES WITH THE SCHOOL						
(1) I learn to get along with other people				100.0	84.5	89.9	87.2
(2) I can get along with most of the stud	ents even though they may not be my friends			100.0	87.4	94.1	90.7
(3) I have lots of friends				50.0	87.9	92.3	90.1
(4) having different kinds of students in	my class helps me get along with everyone			100.0	71.8	82.7	77.3
(5) you have to get along even with stud	dents you don't like			50.0	48.8	57.4	53.3
(6) I sometimes wish I were different that	an Iam			50.0	33.9	39.5	36.8
STUDENT' PERCEPTION OF THEIR OV	WN STATUS WITHIN THE SCHOOL						
(1) I know that people think a lot of me				50.0	63.2	69.0	66.1
(2) people come to me for help				100.0	42.3	65.2	54.0
(3) I feel important				50.0	60.1	63.4	61.8
(4) people credit me for what I can do				100.0	65.3	73.3	69.3
(5) teachers ask me to help out				50.0	44.9	52.0	48.5
(6) people think I can do a lot of things				100.0	69.2	69.4	69.3
STUDENTS' PERCEPTION OF TEACHE	ERS			100.0	75.0	05.0	00.0
(1) teachers treat me fairly in class				100.0	75.8	85.9	80.9
(2) teachers listen to what I have to say(3) teachers are usually fair				100.0 50.0	69.9 71.1	79.6 78.5	74.8 74.9
(4) teachers give me the marks I deserv	7 <u>0</u>			100.0	71.1	78.5 82.8	74.9 78.4
(5) teachers help me to do my best	•			100.0	73.8 69.3	82.8 78.3	78.4 73.9
(6) I like my teachers				100.0	70.9	84.3	73.9 77.7
SAFETY AND SECURITY							
(1) I feel safe from personal harm				50.0	78.8	83.0	80.9
(2) I'm afraid I might be hurt				100.0	9.2	8.4	9.0
(3) Students seem to hurt each other a l	lot			50.0	25.5	24.8	25.2
(4) Students pick on each other all the ti	ime			50.0	43.7	46.1	45.1

Schools with 5 or fewer students will not be displayed.

3/30/2004

Modification Date:

9:45:41AM

Modification Time:

Web Site: http://www.education.gov.nf.ca/sch_rep/2000/index.htm